University of Northern Iowa

UNI ScholarWorks

Athletics Media Guides

Athletics

2007

2007 Panther Volleyball Media Guide

University of Northern Iowa

Let us know how access to this document benefits you

Copyright ©2007 Athletics, University of Northern Iowa

Follow this and additional works at: https://scholarworks.uni.edu/amg




Part of the Higher Education Commons

Recommended Citation

University of Northern Iowa, "2007 Panther Volleyball Media Guide" (2007). Athletics Media Guides. 344. https://scholarworks.uni.edu/amg/344

This Book is brought to you for free and open access by the Athletics at UNI ScholarWorks. It has been accepted for inclusion in Athletics Media Guides by an authorized administrator of UNI ScholarWorks. For more information, please contact scholarworks@uni.edu.

Offensive Materials Statement: Materials located in UNI ScholarWorks come from a broad range of sources and time periods. Some of these materials may contain offensive stereotypes, ideas, visuals, or language.





AMONG THE NATION'S BEST

WINNING PERCENTAGE **ACTIVE DIVISION I VOLLEYBALL COACHES**

Ran	k Name, School	Yrs.	Won	Lost	Pct.
1.	Dave Shoji, Hawai'i	32	926	163	.850
2.	Russ Rose, Penn State	28	891	157	.850
3.	Mary Wise, Florida	20	603	117	.838
4.	John Dunning, Stanford	22	613	132	.823
5.	John Cook, Nebraska	14	381	87	.814
6.	Brian Gimmillaro, Long Beach State	22	604	141	.811
7.	Mick Haley, USC	23	680	164	.806
8.	Andy Banachowski, UCLA	40	1,037	270	.793
9.	Bobbi Petersen, UNI	7	181	50	.783
10.	Leonid Yelin, Louisville	16	395	110	.782



NCAAI

Coach of the Year

Bobbi Petersen University of Northern Iowa

ALL-TIME WINNINGEST WOMEN'S VOLLEYBALL PROGRAMS

VIIA

1.	UCLA1,037	10.	Texas-Arlington	895	19.	UC Santa Barbara	784
2.	Missouri State1,003	11.	Illinois State	871	20.	Eastern Kentucky	762
3.	Nebraska999	12.	Pittsburgh	831	21.	LSU	761
4.	Brigham Young993	13.	Pacific	819	22.	Southern California	755
5.	Long Beach State974	14.	Stanford	812	23.	Memphis	735
6.	Penn State942	15.	Houston	810	24.	Texas Tech	731
7.	Hawaii935	16.	UNI	799	25.	Wisconsin	730
8.	Texas910	17.	Texas A&M	795			
9.	Minnesota899	18.	Ohio State	785			110


her Volleyball Tradition	THE REAL PROPERTY.	SELECTION OF SELEC		
Is Information	Panther Volleyhall Tradition	0.1170		2-3
Is Information	Missouri Valley Conference	1.83		л
COACHES	Madia Information			
COACHES 10 10 10 10 10 10 10 1	iviedia iniormation			
Coach Bobbi Petersen				
DO7 PANTHERS ook 14-15 7 Roster 16 tin Belzung 17 ielle Brazda 18 a Rowen 19 any Bakker 20 issa Schmitz 21 'Sampson/Ashten Stelken 22 sa Benson/Beth Discher 24 Karsten /Sarah Oexmann/Ellie Blankenship 25 nelle Burow/Bre Payton/Chelsea Saunders 26 OOS REVIEW 30 5 Stats 30 6 Results 31 6 Results 32 6 MVC Stats 32 5 State 32 6 Results 33 6 MVC Stats 32 5 State 32 6 Results 33 6 MVC Stats 32 5 State 36 6 PCORDS 42 5 Ser Leaders 36 6 In Season/Match Records 42 5 TORY/HONDRS 45 6 Poy-Year Results 47 6 Tory OPPONENTS 45 6 Or OPPONENTS 54	THE COACHES			
DO7 PANTHERS ook 14-15 7 Roster 16 tin Belzung 17 ielle Brazda 18 a Rowen 19 any Bakker 20 issa Schmitz 21 'Sampson/Ashten Stelken 22 sa Benson/Beth Discher 24 Karsten /Sarah Oexmann/Ellie Blankenship 25 nelle Burow/Bre Payton/Chelsea Saunders 26 OOS REVIEW 30 5 Stats 30 6 Results 31 6 Results 32 6 MVC Stats 32 5 State 32 6 Results 33 6 MVC Stats 32 5 State 32 6 Results 33 6 MVC Stats 32 5 State 36 6 PCORDS 42 5 Ser Leaders 36 6 In Season/Match Records 42 5 TORY/HONDRS 45 6 Poy-Year Results 47 6 Tory OPPONENTS 45 6 Or OPPONENTS 54	Head Coach Bobbi Petersen		· · · · · · · · · · · · · · · · · · ·	8-9
DO7 PANTHERS ook 14-15 7 Roster 16 tin Belzung 17 ielle Brazda 18 a Rowen 19 any Bakker 20 issa Schmitz 21 'Sampson/Ashten Stelken 22 sa Benson/Beth Discher 24 Karsten /Sarah Oexmann/Ellie Blankenship 25 nelle Burow/Bre Payton/Chelsea Saunders 26 OOS REVIEW 30 5 Stats 30 6 Results 31 6 Results 32 6 MVC Stats 32 5 State 32 6 Results 33 6 MVC Stats 32 5 State 32 6 Results 33 6 MVC Stats 32 5 State 36 6 PCORDS 42 5 Ser Leaders 36 6 In Season/Match Records 42 5 TORY/HONDRS 45 6 Poy-Year Results 47 6 Tory OPPONENTS 45 6 Or OPPONENTS 54	Assistant Coaches			10
DO7 PANTHERS ook 14-15 7 Roster 16 tin Belzung 17 ielle Brazda 18 a Rowen 19 any Bakker 20 issa Schmitz 21 'Sampson/Ashten Stelken 22 sa Benson/Beth Discher 24 Karsten /Sarah Oexmann/Ellie Blankenship 25 nelle Burow/Bre Payton/Chelsea Saunders 26 OOS REVIEW 30 5 Stats 30 6 Results 31 6 Results 32 6 MVC Stats 32 5 State 32 6 Results 33 6 MVC Stats 32 5 State 32 6 Results 33 6 MVC Stats 32 5 State 36 6 PCORDS 42 5 Ser Leaders 36 6 In Season/Match Records 42 5 TORY/HONDRS 45 6 Poy-Year Results 47 6 Tory OPPONENTS 45 6 Or OPPONENTS 54	Support Staff			11
In Belzung				
In Belzung	2007 PANTHERS	3		
In Belzung	Outlook			14-15
In Belzung	2007 Roster			16
International Content	Kristin Rolzena			17
a Rowen any Bakker any Bakker 20 sissa Schmitz 21 Sampson/Ashten Stelken 23 a Grunder/Shannon Aschoff 23 as Benson/Beth Discher 24 Karsten /Sarah Oexmann/Ellie Blankenship nelke Burow/Bre Payton/Chelsea Saunders 26 006 PEVIEW son In Review 28-29 3 Stats 3 Results 3 MVC Stats 32-36 SECORDS ser Leaders 38 son Leaders 49 ty Leaders 41 ty Leaders 41 the Season/Match Records 42 STORY/HONDRS -by-Year Stats/Records 45 -by-Year Results 47-53 filme Rosters 46 5007 OPPONENTS onents 58-66 67-66 68-	Daniella Brazda		************	19
any Bakker 20 issa Schmitz 21 sampson/Ashten Stelken 22 a Grunder/Shannon Aschoff 23 as Benson/Beth Discher 24 Karsten /Sarah Oexmann/Ellie Blankenship 25 helle Burow/Bre Payton/Chelsea Saunders 26 DOS PEVIEW son In Review 28-29 3 Stats 30 6 Results 31 6 MVC Stats 32-36 ECORDS ser Leaders 39 ille-Match Leaders 40 illy Leaders 40 i	Laura Paruan			10
issa Schmitz 21 ' Sämpson/Ashten Stelken 22 a Grunder/Shannon Aschoff 23 as Benson/Beth Discher 24 Karsten /Sarah Oexmann/Ellie Blankenship 25 helle Burow/Bre Payton/Chelsea Saunders 26 DOS REVIEW 28-29 son In Review 28-29 3 Stats 30 3 Results 31 3 MVC Stats 32-36 ECORDS 38 ser Leaders 38 ser Leaders 39 ile-Match Leaders 40 ily Leaders 41 in Season/Match Records 42 STORY/HONORS 44 -by-Year Stats/Records 44 morable Milestones 45 -by-Year Results 47-53 Time Rosters 54-55 DOT OPPONENTS 61 onent Match-by-Match 62-66 IE LINIVERSITY	Laura nowerr			 ວດ
Sampson/Ashten Stelken 22 a Grunder/Shannon Aschoff 23 as Benson/Beth Discher 24 Karsten /Sarah Oexmann/Ellie Blankenship 25 heelle Burow/Bre Payton/Chelsea Saunders 26	Brittany Bakker	***************************************	•••••	ZU
a Grunder/Shannon Aschoff 23 sa Benson/Beth Discher 24 Karsten /Sarah Oexmann/Ellie Blankenship 25 helle Burow/Bre Payton/Chelsea Saunders 26 DOB REVIEW Son In Review 88-29 3 Stats 30 6 Results 31 6 MVC Stats 32-36 ECORDS Ber Leaders 38 Ille-Match Leaders 40 Ille-	ivienssa schimiz		,64	۲۱
sa Benson/Beth Discher 24 Karsten /Sarah Oexmann/Ellie Blankenship 25 nelle Burow/Bre Payton/Chelsea Saunders 26 DOB REVIEW 26 son In Review 28-29 Stats 30 6 Results 31 6 MVC Stats 32-36 ECORDS 38 der Leaders 38 son Leaders 40 lje-Match Leaders 40 rly Leaders 41 n Season/Match Records 42 STORY/HONORS 44 rby-Year Stats/Records 44 morable Milestens 45 sird Winners 45 -by-Year Results 47-55 Time Rosters 54-55 DOZ OPPONENTS 61 onents 58-60 filme Opponent Records 61 onent Match-by-Match 62-66 IE LINIVERSITY	Amy Sampson/Ashten Stelke	n <u>:</u>		
Karsten /Sarah Oexmann/Ellie Blankenship 25 helle Burow/Bre Payton/Chelsea Saunders 26 DOB REVIEW 28-29 Son In Review 28-29 5 Stats 30 6 Results 31 6 MVC Stats 32-36 ECORDS eer Leaders 38 son Leaders 40 lg-Match Leaders 41 rly Leaders 41 n Season/Match Records 42 STORY/HONORS 44 r-by-Year Stats/Records 44 norable Milestones 45 ard Winners 45 fime Rosters 54-55 DOZ OPPONENTS 58-60 fime Opponent Records 61 onent Match-by-Match 62-66 IE LINIVERSITY	Kayla Grunder/Shannon Asch	off		23
DOB PEVIEW	Jessa Benson/Beth Discher			Z4
DOG REVIEW 28-29 Son In Review 28-29 3 Stats 30 5 Results 31 6 MVC Stats 32-36 ECORDS 38 Ser Leaders 38 son Leaders 40 rly Leaders 41 rly Leaders 42 STORY/HONORS 42 STORY/HONORS 44 s-by-Year Stats/Records 44 norable Milestones 45 ard Winners 46 -by-Year Results 47-53 Time Rosters 54-55 DOZ OPPONENTS 58-60 Onents 58-60 Time Opponent Records 61 onent Match-by-Match 62-66	Kali Karsten /Sarah Uexmann	/Ellie Blankens	hip	2t
## A STORY HONORS ## A STORY HONORS ## B TORY	Michelle Burow/Bre Payton/C	Chelsea Saunde	rs	26
## A STORY HONORS ## A STORY HONORS ## B TORY	123 243		1 455	
## A STORY HONORS ## A STORY HONORS ## B TORY	2006 REVIEW		200	
## A STORY HONORS ## A STORY HONORS ## B TORY	Season In Review			28-29
## A STORY HONORS ## A STORY HONORS ## B TORY	2006 Stats			30
### AND Carticles				
ECORDS erer Leaders			1,250,000	99 90
son Leaders 38 ile-Match Leaders 40 ily Leaders 41 in Season/Match Records 42 STORY/HONORS -by-Year Stats/Records 44 norable Milestones 45 ard Winners 46 -by-Year Results 47-53 Time Rosters 54-55 DOZ OPPONENTS 58-60 Onents 58-60 Time Opponent Records 61 onent Match-by-Match 62-66 IE LINIVERSITY	2006 MVC Stats			JZ-JD
son Leaders 38 ile-Match Leaders 40 ily Leaders 41 in Season/Match Records 42 STORY/HONORS -by-Year Stats/Records 44 norable Milestones 45 ard Winners 46 -by-Year Results 47-53 Time Rosters 54-55 DOZ OPPONENTS 58-60 Onents 58-60 Time Opponent Records 61 onent Match-by-Match 62-66 IE LINIVERSITY	2006 MVC Stats		1.	ال∙∠ك
son Leaders 38 ile-Match Leaders 40 ily Leaders 41 in Season/Match Records 42 STORY/HONORS -by-Year Stats/Records 44 norable Milestones 45 ard Winners 46 -by-Year Results 47-53 Time Rosters 54-55 DOZ OPPONENTS 58-60 Onents 58-60 Time Opponent Records 61 onent Match-by-Match 62-66 IE LINIVERSITY	A CONTRACTOR OF THE PARTY OF TH		1	1
	A CONTRACTOR OF THE PARTY OF TH		1	1
	RECORDS Career Leaders			38
STORY/HONORS 44 -by-Year Stats/Records 45 norable Milestones 45 ard Winners 46 -by-Year Results 47-53 Time Rosters 54-55 DOZ OPPONENTS 58-60 Onents 58-60 Time Opponent Records 61 onent Match-by-Match 62-66 HE UNIVERSITY	RECORDS Career Leaders Season Leaders			38 39
STORY/HONORS 44 -by-Year Stats/Records 45 norable Milestones 45 ard Winners 46 -by-Year Results 47-53 Time Rosters 54-55 DOZ OPPONENTS 58-60 Onents 58-60 Time Opponent Records 61 onent Match-by-Match 62-66 HE UNIVERSITY	RECORDS Career Leaders Season Leaders Single-Match Leaders			38 39
### STORY/HONORS	RECORDS Career Leaders Season Leaders Single-Match Leaders			38 39
ard Winners 48 -by-Year Results 47-53 Time Rosters 54-55 DOZ OPPONENTS 58-60 onents 58-60 Time Opponent Records 61 onent Match-by-Match 62-60 HE UNIVERSITY	RECORDS Career Leaders Season Leaders Single-Match Leaders			38 39
ard Winners 48 -by-Year Results 47-53 Time Rosters 54-55 DOZ OPPONENTS 58-60 onents 58-60 Time Opponent Records 61 onent Match-by-Match 62-60 HE UNIVERSITY	RECORDS Career Leaders Season Leaders Single-Match Leaders Yearly Leaders Team Season/Match Records			38 39 40 41 42
ard Winners 48 -by-Year Results 47-53 Time Rosters 54-55 DOZ OPPONENTS 58-60 onents 58-60 Time Opponent Records 61 onent Match-by-Match 62-60 HE UNIVERSITY	RECORDS Career Leaders Season Leaders Single-Match Leaders Yearly Leaders Team Season/Match Records			38 39 40 41 42
-by-Year Results 47-33 Fine Rosters 54-55 DOZ OPPONENTS Onents 58-60 Fine Opponent Records 61 Onent Match-by-Match 62-66 HE UNIVERSITY	RECORDS Career Leaders Season Leaders Single-Match Leaders Yearly Leaders Team Season/Match Records			38 39 40 41 42
DOZ OPPONENTS onents 58-60 Time Opponent Records 61 onent Match-by-Match 62-66	RECORDS Career Leaders Season Leaders Single-Match Leaders Yearly Leaders Team Season/Match Records HISTORY/HONO Year-by-Year Stats/Records Memorable Milestones	RS		38 39 40 41 42 42
DOZ OPPONENTS onents 58-60 Time Opponent Records 61 onent Match-by-Match 62-66	RECORDS Career Leaders Season Leaders Single-Match Leaders Yearly Leaders Team Season/Match Records HISTORY/HONO Year-by-Year Stats/Records Memorable Milestones Award Winners	AS		38 39 40 41 42 44 44 45
onents 58-60 Time Opponent Records 61 onent Match-by-Match 62-60	RECORDS Career Leaders Season Leaders Single-Match Leaders Yearly Leaders Team Season/Match Records HISTORY/HONO Year-by-Year Stats/Records Memorable Milestones Award Winners	AS		38 39 40 41 42 44 44 45
onents 58-60 Time Opponent Records 61 onent Match-by-Match 62-60	RECORDS Career Leaders Season Leaders Single-Match Leaders Yearly Leaders Team Season/Match Records HISTORY/HONO Year-by-Year Stats/Records Memorable Milestones Award Winners	AS		38 39 40 41 42 44 44 45
Firme Opponent Records 61 onent Match-by-Match 62-66	RECORDS Career Leaders Season Leaders Single-Match Leaders Yearly Leaders Team Season/Match Records HISTORY/HONOR Year-by-Year Stats/Records Memorable Milestones Award Winners Year-by-Year Results All-Time Rosters	AS.		38 39 40 41 42 44 44 45
onent Match-by-Match 62-66	RECORDS Career Leaders Season Leaders Single-Match Leaders Yearly Leaders Team Season/Match Records HISTORY/HONO Year-by-Year Stats/Records Memorable Milestones Award Winners Year-by-Year Results All-Time Rosters	RS		38 39 40 41 42 44 45 46 47 53 54-55
IE UNIVERSITY	RECORDS Career Leaders Season Leaders Season Leaders Single-Match Leaders Yearly Leaders Team Season/Match Records HISTORY/HONO Year-by-Year Stats/Records Memorable Milestones Award Winners Year-by-Year Results All-Time Rosters	AS TS		38 39 40 41 42 44 45 46 47 53 54 55
IE UNIVERSITY	RECORDS Career Leaders Season Leaders Single-Match Leaders Yearly Leaders Team Season/Match Records HISTORY/HONO Year-by-Year Stats/Records Memorable Milestones Award Winners Year-by-Year Results All-Time Rosters 2007 OPPONEN Opponents All-Time Opponent Records	ns Ts		38 39 40 41 42 44 45 47 53 54 55 58
E UNIVERSITY	RECORDS Career Leaders Season Leaders Single-Match Leaders Yearly Leaders Team Season/Match Records HISTORY/HONO Year-by-Year Stats/Records Memorable Milestones Award Winners Year-by-Year Results All-Time Rosters 2007 OPPONEN Opponents All-Time Opponent Records	ns Ts		38 39 40 41 42 44 45 47 53 54 55 58
	RECORDS Career Leaders Season Leaders Single-Match Leaders Yearly Leaders Team Season/Match Records HISTORY/HONO Year-by-Year Stats/Records Memorable Milestones Award Winners Year-by-Year Results All-Time Rosters 2007 OPPONEN Opponents All-Time Opponent Records Opponent March-by-Match	RS TS		38 39 40 41 42 44 45 47 53 54 55 58
is UNI	RECORDS Career Leaders Season Leaders Season Leaders Yearly Leaders Team Season/Match Records HISTORY/HONO Year-by-Year Stats/Records Memorable Milestones Award Winners Year-by-Year Results All-Time Rosters 2007 OPPONEN Opponents All-Time Opponent Records Opponent Match-by-Match.	RS TS		38 39 41 42 44 45 47 53 54 55 58 61 62 66
ident Benjamin Allen69	RECORDS Career Leaders Season Leaders Season Leaders Season Leaders Yearly Leaders Team Season/Match Records HISTORY/HONO Year-by-Year Stats/Records Memorable Milestones Award Winners Year-by-Year Results All-Time Rosters 2007 OPPONEN Opponents All-Time Opponent Records Opponent Match-by-Match. THE UNIVERSITY This is UNI	AS TS		38 39 41 41 42 44 45 47 53 54 55 58 66 62 66
Taking Disputer Disputer Headard	RECORDS Career Leaders Season Leaders Season Leaders Season Leaders Yearly Leaders Team Season/Match Records HISTORY/HONO Year-by-Year Stats/Records Memorable Milestones Award Winners Year-by-Year Results All-Time Rosters 2007 OPPONEN Opponents All-Time Opponent Records Opponent Match-by-Match. THE UNIVERSITY This is UNI	AS TS		38 39 41 41 42 44 45 47 53 54 55 58 66 62 66
etics Director Rick Hartzell/L	RECORDS Career Leaders Season Leaders Season Leaders Season Leaders Yearly Leaders Team Season/Match Records HISTORY/HONO Year-by-Year Stats/Records Memorable Milestones Award Winners Year-by-Year Results All-Time Rosters 2007 OPPONEN Opponents All-Time Opponent Records Opponent Match-by-Match. THE UNIVERSITY This is UNI. President Benjamin Allen.	AS TS		38 39 41 41 42 44 45 47 53 54 55 65 62 66
etics Director Rick Hartzell 70 ther Head Coaches 71	RECORDS Career Leaders Season Leaders Season Leaders Single-Match Leaders Yearly Leaders Team Season/Match Records HISTORY/HONO Year-by-Year Stats/Records Memorable Milestones Award Winners Year-by-Year Results All-Time Rosters 2007 OPPONEN Opponents All-Time Opponent Records Opponent Match-by-Match THE UNIVERSITY This is UNI. President Benjamin Allen. Athletics Director Rick Hartze	AS		38 39 41 41 42 44 45 47 53 54 55 58 60 61 62 66
ther Head Coaches71	RECORDS Career Leaders Season Leaders Season Leaders Single-Match Leaders Yearly Leaders Team Season/Match Records HISTORY/HONOR Year-by-Year Stats/Records Memorable Milestones Award Winners Year-by-Year Results All-Time Rosters 2007 OPPONEN Opponents All-Time Opponent Records Opponent Match-by-Match THE UNIVERSITY This is UNI President Benjamin Allen Athletics Director Rick Hartze Panther Head Coaches	AS TS		38 39 40 41 42 44 45 46 47 53 54 55 62 66 68 70
is UNI. ident Benjamin Allen.	RECORDS Career Leaders Season Leaders Single-Match Leaders Yearly Leaders Team Season/Match Records HISTORY/HONO Year-by-Year Stats/Records Memorable Milestones Award Winners Year-by-Year Results All-Time Rosters 2007 OPPONEN Opponents All-Time Opponent Records Opponent March-by-Match	RS TS		.47 .54
etics Director Rick Hartzell/U	RECORDS Career Leaders Season Leaders Season Leaders Single-Match Leaders Yearly Leaders Team Season/Match Records HISTORY/HONO Year-by-Year Stats/Records Memorable Milestones Award Winners Year-by-Year Results All-Time Rosters 2007 OPPONEN Opponents All-Time Opponent Records Opponent Match-by-Match THE UNIVERSITY This is UNI. President Benjamin Allen. Athletics Director Rick Hartze	AS		38 39 41 41 42 44 45 47 53 54 55 58 60 61 62 66
ther Head Coaches71	RECORDS Career Leaders Season Leaders Season Leaders Single-Match Leaders Yearly Leaders Team Season/Match Records HISTORY/HONOR Year-by-Year Stats/Records Memorable Milestones Award Winners Year-by-Year Results All-Time Rosters 2007 OPPONEN Opponents All-Time Opponent Records Opponent Match-by-Match THE UNIVERSITY This is UNI President Benjamin Allen Athletics Director Rick Hartze Panther Head Coaches	AS TS		38 39 40 41 42 44 45 46 47 53 54 55 62 66 68 70
etics Director Rick Hartzell 70 ther Head Coaches 71 McLeod Center 72 io/TV Roster IBC	RECORDS Career Leaders Season Leaders Season Leaders Single-Match Leaders Yearly Leaders Team Season/Match Records HISTORY/HONOR Year-by-Year Stats/Records Memorable Milestones Award Winners Year-by-Year Results All-Time Rosters 2007 OPPONEN Opponents All-Time Opponent Records Opponent Match-by-Match THE UNIVERSITY This is UNI President Benjamin Allen Athletics Director Rick Hartze Panther Head Coaches	AS TS		38 39 40 41 42 44 45 46 47 53 54 55 66 68 68 77 71

TABLE OF CONTENTS

Credits: The 2007 UNI Volleyball Media Guide was written and edited by Josh Lehman. Design by Joshua Schneiderman. UNI Marketing and Public Relations. Cover design by Joshua Schneiderman. Photos by UNI Office of Marketing & Public Relations. Printed by Pioneer Graphics.

GENERAL INFORMATION	
Location	AAA COOLUMN AAAA AAAA AAAA AAAAA AAAAA AAAAA AAAAA AAAA
Founded	
Enrollment	
President	
Nickname	
Colors	
Conference	Missouri Valley
ATHLETICS STAFF	
Athletics Director	
NCAA Faculty Representative	Anne Woodrick
Senior Woman Administrator	Bobbi Petersen
Volleyball Athletic Trainer	
Strength and Conditioning Coach	Jed Smith
Athletics Phone	
UNI Athletics Ticket Office	319-273-4TIX
VOLLEYBALL INFORMATION	
Head Coach	Bobbi Petersen
Alma Mater (Year)	UNI ('90)
Career & UNI Record	
Assistant Coaches	
Administrative Assistant	
Volleyball Office Phone	319-273-7170
Best Time to Reach Coach Petersen	Mornings
Home Facility (Capacity)	
2006 Overall Record	28-8
2006 Missouri Valley Conference Record/Finish	
Starters Returning/Lost	5/2

TENTS/QUICK FACTS



PANTHER VOLLEYBALL

TEAM SUCCESS

In 25 years of Gateway and Missouri Valley Conference competition, UNI has posted 20 or more victories 22 times, captured 14 conference titles, and appeared in 12 NCAA Tournaments and three NIVC Tournaments. UNI advanced to the Sweet 16 of the NCAA Tournament three times since 1999. In 2002, the Panthers went in as the number four seed in the entire tournament -- #1 in the East Region -- hosting the first two rounds and defeating Wisconsin-Milwaukee and Missouri. UNI finished the year ranked sixth in the nation by the AVCA. UNI has compiled a 569-129 mark over the last 21 years, 292-41 in conference play, and has been ranked in the nation's top 25 in 1995, 1998, 1999, 2000, 2001, 2002, 2003 and 2004, with a high ranking of sixth in both 2002 and 2003. UNI's streak of 66 consecutive conference wins from 1997-2001 is the fourth-best in NCAA history.



HOME COURT DOMINANCE


The Panthers moved into their new on-campus home, the McLeod Center, in their final regular season match of 2006. A record crowd of 5,522 saw UNI post a 3-0 win over Bradley on Nov. 18 of last year, marking the first athletic event in the new facility. UNI's former home court, the West Gym, was retired on Nov., 7, 2006, with the Panthers compiling an overall record of 284-37 in 27 seasons - including a phenomenal 189-12 record since 1990, with 10 undefeated home seasons. UNI has posted two of the 10 longest home court winning streaks in NCAA volleyball history - a 50-match streak from 1992-96 that is tied for ninth, and a 74-match streak from 1997-2004 that is the second-longest ever. In addition, the Panthers consistently have ranked among the national leaders in attendance, including averaging more than 1,700 fans per match in 2006.

EXCELLENCE IN THE CLASSROOM

Five UNI players have been named Academic All-Americans a total of nine times. Mary Bernhardt was a three-time First Team CoSIDA Academic All-American from 1985-87, while Kate Galer was a first team pick in 1996 after earning third team honors the previous season. Jill Arganbright earned second team accolades in 2002 and was a first team choice in 2003, and teammate Molly O'Brien was a second-team selection in 2003. Kris Schroeder was honored on the second team in 1989. Since the Missouri Valley Conference instituted its academic all-conference squad in 1992, UNI has had 37 selections to the first team, including 19 in the last seven years.

INDIVIDUAL HONORS

Conference, region and national honors have become commonplace for UNI players. During the past 22 years, the Panthers have had 83 allconference selections -- including 50 first-team choices - and nine league Players of the Year. Molly O'Brien was the first ever Missouri Valley Conference player to earn MVC Player of the Year honors three straight seasons, from 2001-2003. Sixteen Panthers have been voted to the all-district or all-region team. Setter Shannon Perry became UNI's first ever all-American in 1999 when she was voted to the AVCA's second team, while Molly O'Brien earned the same honor in 2002. Head coach Bobbi Petersen was named National Coach of the Year by her peers in 2002, while former head coach Iradge Ahrabi-Fard earned the award in 1999. Petersen also was named Central Region Coach of the Year in 2001 and 2002.



POSTSEASON PLAY

The Panthers have played in the NCAA tournament 12 times of the past 21 seasons, with three NIVC appearances during that stretch, as well. UNI has advanced as far as the NCAA's Sweet 16 three times since 1999. In 2002, the Panthers went into the NCAA tournament as the #1 seed in the East Region. In its 12 trips to the NCAA tournament, UNI has posted 11 wins, advancing to at least the second round eight times.

NATIONAL RANKINGS

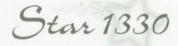
The Panthers have become a steady fixture in the NCAA Top 25 during recent years. In fact, UNI was ranked at least one week in the AVCA national rankings from 1998 through 2004, and have been ranked in the organization's preseason poll four of the past seven years. The Panthers were ranked as high as sixth in the nation in both 2002 and 2003.

CENTENNIAL SUCCESS

The Missouri Valley Conference celebrated its 100th year of existence in 2006, and eight people with UNI ties were named to the MVC All-Centennial Volleyball Team. Players named to the team were setter Jill Arganbright (2000-03), setter Kara Galer (1992-95), outside hitter Kate Galer (1993-96), outside hitter and current UNI assistant coach Kim McCaffrey Davis (1997-2001), middle blocker Molly O'Brien (2000-03), and setter Shannon Perry (1996-99). In addition, former UNI coach Iradge Ahrabi-Fard (1981-96, 1998-2000) was voted as the team's coach. With seven players on the 21-person team, UNI had the most members of any Valley school, and O'Brien was the leading votegetter in online fan voting.




Television and Fox Sports Midwest have televised Missouri Valley Conference matches live from Cedar









MISSOURI VALLEY CONFERENCE

Fresh off a centennial celebration in 2006-07. the Missouri Valley Conference begins its second centennial as a leader in college athletics and is the nation's second-oldest NCAA Division I conference.

In the league's first 100 seasons, 32 members combined for 27 national championships, while 56 Valley student-athletes captured NCAA individual titles. In addition, Valley student-athletes and coaches earned 50 National Player or Coach of the Year honors in their respective sports. And the league had a myriad of student-athletes who collected All-America honors and earned national academic distinction in The Valley's first century.

The Missouri Valley Conference continues to lead by example as one of college athletics' most progressive conferences. The Valley emphasizes the importance of the student-athlete and is aggressive in its approach to provide opportunities for its member institutions.

While the success of men's basketball has received the greatest attention, the overall performance of league teams in virtually every sport continues to raise the national profile of the

In volleyball, for the first time in league history, two teams advanced to the second round of the NCAA Volleyball Tournament in the same year as conference champ UNI and tournament runnerup Missouri State advanced with 3-1 victories in opening-round play. The Panthers defeated Big South champion Winthrop and Missouri State defeated Arkansas of the Southeastern Conference.

Based in St. Louis since 1985, the league is assertive in its approach to hosting NCAA basketball championship events, operating a revenue-producing in-house television network, bidding out the right to play host to sport championships and landing title sponsorships for those events.

The seeds for this vision were planted by eight administrators representing five institutions, who met at the Midland Hotel in Kansas City, Mo., on Jan. 12, 1907. The five schools which formed the Missouri Valley Intercollegiate Athletic Association were Washington University of St. Louis, and the state universities of Iowa, Kansas, Missouri and Nebraska. Two months after the initial meeting, two more schools -- Drake University and Iowa State College -- were admitted.

Indeed, the inclusion of women's programs under The Valley banner has provided a boost. The Gateway Collegiate Athletic Conference -- which began in 1982 -- merged with the Missouri Valley Conference and was unveiled as part of the new conference on July 1, 1992.

And while the inclusion of women's sports under a comprehensive athletic umbrella is a recent development in the league's storied history, over the years, Valley student-athletes and coaches have become household names during the league's illustrious history, both during their collegiate careers and, for some, professional careers.

In fact, The Valley began honoring that tradition in the summer of 1997, when the conference began its athletics Hall of Fame. Hersey Hawkins of Bradley, Larry Bird of Indiana State, Wes Unseld of Louisville, Coach Henry Iba of Oklahoma State, Dave Stallworth of Wichita State, Ed Macauley of Saint Louis, and Oscar Robertson of Cincinnati were members of the initial induction class. Currently, more than 30 former players, coaches and alums dot the league's Hall of Fame.

Men's basketball, perhaps, has the league's most storied tradition with the likes of Hall of Famers Bird and Robertson, but The Valley has also produced national-caliber student-athletes in its other sponsored sports. In 2001, Missouri State's Jackie Stiles became the first Valley woman to earn the Honda-Broderick Cup, given to the nation's top female collegiate student-athlete. In the sport of track and field, Indiana State's Holli Hyche captured seven national sprint titles in the early 1990s, Southern Illinois' Darrin Plab won back-toback NCAA outdoor high jump titles in 1991 and 1992, and SIU's Brittany Riley became the World record holder in the weight throw in 2007. In the fall of 1997, Creighton's Johnny Torres was named the collegiate male soccer player of the year for a second-straight year, while SMU's Luchi Gonzalez (2001) and Tulsa's Ryan Pore (2004) have also earned a National Player of the Year honor in men's soccer. Meanwhile league member Wichita State has produced three national collegiate players of the year in baseball, including Joe Carter (1981), Phil Stephenson (1982) and Darren Dreifort (1993).

From its early beginning to its current standing on the map of college athletics, The Valley will always continue to be proactive in its approach.

League members include Bradley University, Creighton University, Drake University, the University of Evansville, Illinois State University, Indiana State University, Missouri State University, the University of Northern Iowa, Southern Illinois University, and Wichita State University. Affiliate men's soccer members include Eastern Illinois University and Western Kentucky University.

MVC STAFF



Doug Elgin Commissioner



Patty Viverito Senior Associate Commissioner



Joe Mitch Associate Commissioner

Jack Watkins

Mike Kern

Associate Commissioner/ Marketing and Television Associate Commissioner/

Communications

David Biancamano Associate Commissioner/

Operations

Mary Mulvenna

Assistant Commissioner/ Compliance and Community Relations

Erica Stelling

Assistant Commissioner/

Communications

Mark McNamara Rich Steed Jeremiah Ingram **Director of Corporate Sales** Chief Financial Officer Assistant Director of Communications

Maxine Day Carla Fight

Executive Assistant Assistant to the

Commissioner Receptionist

Terri Heiges Mary Naeger Lauren Venarchik

Administrative Assistant Assistant Director/Women's

Basketball Tournaments



ATHLETICS MEDIA RELATIONS

Mailing Address

UNI-Dome NW Upper Cedar Falls, IA 50614-0314 319-273-3100

Phone Fax **Email** Web Site

319-273-3602 sportsinfo@uni.edu www.unipanthers.com



Assistant Athletics Director/ Media Relations (Volleyball Contact) Josh Lehman

(319) 273-3642 Office Phone Email josh.lehman@uni.edu (319) 415-1703 Cell Home (319) 266-5701



Associate Athletics Media Relations Director Colin McDonough

Office Phone (319) 273-5456 Email colin.mcdonough@uni.edu (319) 415-4059 Cell (319) 277-7132 Home



Asistant Athletics Media Relations Director Kara Moran

Office Phone (319) 273-5455 kara.moran@uni.edu Email Cell (319) 415-0991

PANTHERS ON THE RADIO

Once again this season, UNI volleyball will be broadcast on KWLO 1330 AM (Star 1330). KWLO, with a coverage area of most of eastern and northeastern lowa, will air at least 12 UNI volleyball matches, plus any postseason action the Panthers participate in. This is the fifth straight year that UNI volleyball can be heard live on the air, making Panther volleyball one of the few teams in the Midwest to have a live commercial radio home.

WIRE SERVICE

• Associated Press: Luke Meredith, P.O. Box 1741, Des Moines, IA 50306...1-800-453-2113, 515-243-3281, Fax 515-243-1550...Email: Imeredith@ap.org

PRINT

- Cedar Rapids Gazette: J.R. Ogden, Sports Editor, 500 3rd Ave. S.E., Cedar Rapids, IA 52401...319-398-8257, 1-800-397-8258, Fax 319-398-5846...Email: sports@gazettecommunications.com
- Des Moines Register: Bryce Miller, Executive Sports Editor, P.O. Box 957, Des Moines, IA 50304...1-800-532-1455 (IA Only), 1-800-247-5346 (Out of state), Fax 515-286-2504...Email: brmiller@dmreg.com
- Northern Iowan: Sports Editor, University of Northern Iowa, Cedar Falls, IA 50614... 319-273-2157, Fax 319-273-5931
- Quad City Times: Sports Editor, P.O. Box 3828. 124 E. 2nd St., Davenport, IA 52801... 319-383-2220. Fax 319-383-2370...Email: sports@actimes.com
- · Waterloo Courier: Doug Newhoff, Sports Editor, P.O. Box 540, Waterloo, IA 50704...319-291-1466, Fax 319-291-2069...Email: doug.newhoff@wcfcourier.com

TELEVISION

- FOX 28 (KFXA Cedar Rapids): Greg Stuart, Production, 605 Boyson Rd., Cedar Rapids, IA 52402...319-393-2800, Fax 319-395-7028... Email: gstuart@fox2840.com
- . KCRG-TV: John Campbell, Sports Director, 2nd Ave. at 5th St. S.E., Cedar Rapids, IA 52401...319-398-8391. Fax 319-368-8505... Email: john.campbell@kcrg.com
- KGAN-TV: Kevin Hall, P.O. Box 3131, Cedar Rapids, IA 52406...319-395-9081...Fax 319-395-0113... Email: khall@sbanet.com
- KWWL-TV: Rick Coleman, Sports Director, KWWL Bldg., 500 E. 4th St., Waterloo, IA 50703...319-291-1246, Fax 319-291-1233 ... Email: rcoleman@kwwl.com

RADIO

- Cumulus Radio (KCRR, KKHQ, KOEL-A/FM): Elwin Huffman, Sports Director, 501 Sycamore St., Suite 300, Waterloo, IA 50703... 319-833-4800, Fax 319-833-4866...Email: elwin.huffman@cumulus.com
- KCNZ: Scott Fenzloff, Sports Director, 721 Shirley St., P.O. Box 248, Cedar Falls, IA 50613...319-277-1918, Fax 319-277-5202... Email: scott@1650thefan.com
- KXEL: Chris Rueber, Sports Director, 514 Jefferson St., Waterloo, IA 50701...319-234-2200. Fax 319-354-9504...Email: chris@kxel.com


LOCAL LODGINGS

- Country Inn & Suites: 2910 S. Main St., Cedar Falls, Iowa 50613...319-268-1800
- Days Inn-University Plaza: 5826 University, Ave., Cedar Falls, Iowa 50613...319-266-1222
- Heartland Inn: 3052 Marine Rd. Waterloo, Iowa. 50701...319-232-7467
- Heartland Inn: 1809 LaPorte Rd. Waterloo, Iowa. 50702...319-235-4461
- Holiday Inn-University Plaza: 5826 University Ave., Cedar Falls, Iowa 50613...319-277-2230
- Midway Inn: 4117 University Ave. Cedar Falls, lowa 50613...319-277-6931
- Ramada Inn Convention Center: 4th & Commercial, Waterloo, Iowa 50701...319-233-7560
- Red Fox Inn-Waverly: Highway 3 West, Waverly, Iowa 50607...319-353-5330
- University Inn: 4711 University Ave., Cedar Falls, Iowa 50613...319-277-1412

CAR RENTALS/TAXIS (Waterloo Airport)

- Avis: 1-800-831-2847, 319-233-1111
- Hertz Rent A Car: 1-800-654-3131, 319-287-5189
- National Car Rental: 288-6838
- Bill Colwell Ford, Inc: 1-800-300-6950. 319-988-4153
- Dan Deery Rental Leasing: 319-277-1148
- Enterprise Rent-A-Car: 1-800-736-8222, 319-266-8600
- Kip's Yellow Cab: 319-234-3535
- Metro Taxi, Inc: 391-234-8294







Official Volleyball of the Missouri Valley Conference

Official NCAA® Championship Volleyball NCAA is a trademark of the National Collegiate Athletic Association

molten For the real game

moltenusa.com

Trademarks owned by Molten Corporation or Molten USA, Inc. © 2007 Molten USA, Inc.





BOBBI PETERSEN Head Coach Eighth Year

When thinking about the traditionfilled history of UNI volleyball, few names jump out like Bobbi Petersen's. A former standout on the court for UNI and arguably the greatest player in the school's history - she has continued her connection with the purple and old gold as both an assistant coach, and as head coach. Under her guidance, she has taken UNI volleyball from its usual standard of excellence to a tier with the

nation's elite programs.

Now in her eighth year as the Panthers head coach, Petersen has posted an impressive 181-50 record (.784) at the helm of UNI's program, with four Missouri Valley Conference titles and two NCAA Sweet 16 appearances to her credit. She ranks in the top 10 of Division I coaches in winning percentage (.784), with the Panthers winning 20 or more matches in six of her seven seasons at the helm. Last year, she was honored as Missouri Valley Conference coach of the year, after piloting the Panthers to a 28-8 mark (16-2 in MVC matches) and the second round of the NCAA tournament.

Last year marked a return to the top of the Missouri Valley Conference standings, which is a familiar location for UNI. The Panthers have claimed seven of the last nine MVC conference tournament championships - and accompanying NCAA tournament bids - while winning more than 20 matches

for nine straight seasons. UNI reeled off a stretch of 19 wins in 20 matches at one point during last year. UNI defeated Winthrop in the first round of the NCAA tournament, marking the sixth straight time the Panthers have won at least their first-round NCAA match. UNI's season ended with a loss at topranked and eventual national champion Nebraska.

Last year was not the first time Petersen had been honored with coaching accolades by her peers. She was named the AVCA National Coach of the Year in 2002 along with earning her second consecutive AVCA Central Region Coach of the Year award, after leading the Panthers to a 34-3 mark and a top four national seed in the NCAA tournament.

Injuries and inexperience did not stop the 2005 Panthers from posting their eighth straight season of 20 or more wins. Three players expected to be key contributors each saw time on the sideline due to various ailments. However, with just one senior on the roster, UNI continued to grow and mature with each match. The Panthers also posted wins against a pair of NCAA tournament teams.

In 2004, with a young squad, Petersen guided UNI to its seventh consecutive season of 20+ victories, and a second-place tie in the Missouri Valley Conference standings. Playing its usual rigorous schedule, Petersen saw UNI post a season-best nine-match winning streak midway through the season, which marked the 12th consecutive season that Panther volleyball has won at least nine matches in a row during the season.

Petersen led UNI to its sixth consecutive MVC championship in 2003, as the Panthers defeated Missouri State on the Bears' home court to win the title. UNI finished with a 28-6 record and was ranked as high as sixth in the nation during the 2003 campaign. The Panthers advanced to the NCAA tournament's second round, dropping a close decision at eventual Final Four participant Minnesota.

Petersen took the Panthers to new heights in 2002 as they were ranked

THE PETERSEN FILE

Education

- UNI (1990) Bachelor's Therapeutic Recreation
- UNI (1992) Master's Physical Education

College Coaching Experience

- · UNI Head Coach, 2001-present
- UNI Interim Head Coach, 1997
- UNI Assistant Coach, 1995-96, 1998-2000
- · UNI Graduate Assistant Coach, 1990

College Coaching Honors

- · MVC Coach of the Year, 2006
- AVCA National Coach of the Year, 2002
- AVCA Central Region Coach of the Year, 2002
- AVCA Central Region Coach of the Year, 2001

College Volleyball Experience

UNI, 1986-89

College Volleyball Honors

- Missouri Valley Conference All-Centennial Team, 2006
- · UNI's Gateway Conference Player of the Decade, 1992
- · First Team All-Gateway Conference, 1987, '88, '89
- · Owns MVC/Gateway record for kills in a match with 40
- · Four-time Gateway Conference Player of the Week

Professional Volleyball Experience

Iowa Blizzard, 1996-97

Professional Volleyball Honors

All-Pro Team, 1996-97

		0ve	rall		Con	ferei	nce		
Year	School	W	L	Pct.	W	L	Pct.	MVC Tourn.	Post Season
1997	UNI	18	9	.667	13	5	.722	2nd	
2001	UNI	31	2	.939	17	1	.944	1st	NCAA Regional
2002	UNI	34	3	.919	17	1	.944	1st	NCAA Regional
2003	UNI	28	6	.824	16	2	.889	1st	NCAA Second Round
2004	UNI	22	10	.688	13	5	.722	T3rd	-
2005	UNI	20	12	.625	12	6	.667	4th	-
2006	UNI	28	8	.778	16	2	.889	1st	NCAA Second Round
Total		181	50	.784	104	22	.825		







sixth in the nation — the highest ranking in school history — while entering into the NCAA Tournament as the number four seed. Along the way, UNI faced some of the toughest teams in the country, including Stanford, the defending national champion in the first match of the season. The Panthers came up big with wins over #3 Florida, #7 UCLA, #8 Pepperdine, #20 Minnesota and #20 Missouri.

In 2001, Petersen led UNI to a 31-2 mark, as the Panthers knocked off third-ranked Wisconsin, #19 Notre Dame and downed Minnesota in an epic five-game marathon in the second round of the NCAA Tournament. The Panthers eventually fell to #1 Long Beach State in the NCAA regional semi-finals. She also became the first person in conference history to win a league championship as a player (1986 and '87) and head coach when UNI beat Missouri State in the 2001 Valley Tournament final and Southern Illinois in 2002.

As a player at UNI from 1986-89, the former Bobbi Becker was a three-time first team all-conference selection and two-time first team all-region pick. Although it has been more than 15 years since she last donned a Panther uniform, her name still appears on UNI's top 10 lists in numerous statistical categories.

Her 40 kills in a 1989 match against Illinois State not only is tops in UNI history, but also stands as the all-time Missouri Valley/Gateway Conference record. A native of Dike, lowa, Petersen compiled 1,611 career kills and 1,457 digs during her career. In 1992, she was voted UNI's Gateway Conference Volleyball Athlete of the Decade. In 2006, she was further honored by being voted to the Missouri Valley Conference All-Centennial volleyball team.

Petersen replaced the legendary Iradge Ahrabi-Fard as head coach when he retired in 2001. It marked the second time she had replaced Ahrabi-Fard; she served as interim head coach in 1997, going 18-9 while he was serving as a consultant to USA Volleyball.

Petersen spent six seasons as a Panther assistant prior to her appointment as permanent head coach. In that capacity, she was responsible for nearly all aspects of the Panther program, including recruiting, camps, scheduling, fund-raising and scouting.


Petersen earned her bachelor's degree in therapeutic recreation in 1990 and her master's from UNI in physical education in 1992. She served as a graduate assistant with the Panthers in 1990 and, after completing her master's, was employed as a therapeutic recreation specialist in Fort Smith, Ark., and Fort Dodge, Iowa.

Petersen and her husband, Duane, reside in Dike with their two sets of twin daughters, Baylee and Sydney (7), and Jadyn and Payton (1).



Rank	Name, S	chool		
	Yrs.	Won	Lost	Pct.
	Dave Sho	ji, Hawai'i		
45	32	926	163	.850
· E	Russ Rose	e, Penn State		
程	28	891	157	.850
	Mary Wis	e, Florida		
3	20	603	117	.838
	John Dun	ning, Stanfo	rid	
100	22	613	132	823
	John Cool	k, Nebraska		
	14	381	87	.814
	Brian Gim	millaro, Lon	g Beach St	ate
	22	604	141	.811
	Mick Hale	ey, USC		
	23	680	164	.806
	Andy Ban	achowski, U	CLA	SAL :
	40	1,037	270	793
	Bobbi Pe	tersen, UN		18.6
	7	181	50	.784
0.	Leonid Ye	lin, Louisvilli	е	
	16	395	110	.782

ASSISTANT COACHES



KALANI MAHI

In his fourth year on Bobbi Petersen's coaching staff is Kalani Mahi. Mahi has a wealth of collegiate and international coaching experience. Prior to joining the Panthers staff in 2004, Mahi served as head coach at the University of Oklahoma in the rugged Big 12 Conference, and improved the Sooners' record each of his final three years.

He also has previous experience in the Missouri Valley Conference, serving as head coach at Bradley University (1995-98), where he guided the Braves to three consecutive Missouri Valley Conference tournament appearances and posted the school's most ever wins for a rookie coach. Mahi has also served as an assistant coach at Bradley (1992-95) and Illinois State (1998-2000).



A graduate of Graceland University in Lamoni, Iowa, Mahi was a collegiate club All-American, as well as team captain for the Yellowjackets. He later played and coached professionally overseas. Since 1986, Mahi has worked for USA Volleyball National Development Camps in Lamoni, Iowa. He has a USA Volleyball Coaching Accreditation (CAP) Level II Certification.

Mahi received his bachelor's degree from Graceland in 1987 in business administration and computer information systems. He received his master's in health, physical education and recreation from the University of Mississippi in 1990.

A native of Kaneohe, Hawaii, Mahi and his wife, Chris, have three children, Tayah Kealohilani'ikamahinala'ila'i (7), Halia aloha'onapuamaeole (4), and Nohea Henohea'makama'ikawaileiula (2).



KIM DAVIS

Former Panther standout Kim Davis is in her sixth year on head coach Bobbi Petersen's coaching staff.

A native of Carroll, lowa, the former Kim McCaffrey was one of the best players in UNI history, having been named to the Missouri Valley Conference All-Centennial Volleyball Team in 2006. She helped lead UNI to its second NCAA Sweet 16 appearance as a senior in 2001, earning first team allconference honors for the third time and being selected to the All-Central Region squad.

A team captain, Davis was one of three Panthers to collect 400 kills in 2001 with 410. She also led the team in digs with 379. Davis ranked in the top 10 in the Missouri Valley Conference in kill average (3.50), dig average (3.24) and service ace average (0.39).

She finished her career with 1,272 kills, at that time good for fifth on UNI's career chart, and 1,015 digs, placing her sixth. She also was only the fourth person in school history to go over the 1,000 mark in both career categories.

In the classroom, Davis was a two-time first team MVC scholar-athlete selection. She and her husband, Shane, have a son, Camden, born March 24, 2006.







MICHELLE COULTER

Michelle Coulter is in her sixth year as an administrative assistant to the volleyball program. Coulter coordinates team travel, match personnel, merchandise, and other behind the scenes duties.

She was a four-year letterwinner for the Panthers as a defensive specialist from 1992-95. She racked up 430 digs over her career, and UNI posted a cumulative record of 98-19 during her career, with two NCAA tournament appearances.

Coulter is a 1996 graduate of UNI with a degree in Therapeutic Recreation. A native of Dike, Iowa, she and her husband, Todd, have three children, Broden (8), Avery (6) and Brielle (2), and live in Dike.





STEPH GERMANN

Former UNI standout middle blocker Stephanie Germann is in her second season as a volunteer assistant for the Panthers.

Germann played for the Panthers from 2001-05. Her senior season, she earned first-team All-Missouri Valley Conference honors, averaging 2.62 kills and 1.20 blocks per game, while hitting .281. She ended her career ranked in the top 20 all-time at UNI in both block assists, total blocks and blocks per game.

A native of LeMars, Iowa, Germann received her bachelor's degree from UNI in 2005 in psychology, and is currently pursuing a master's degree in mental health counseling. In addition to her work with the volleyball team, she also works at the Cedar Falls Recreation Center. She plans to become a licensed counselor upon graduation and hopes to work at a university counseling center.




MEGAN BRADY

Megan Brady is the women's volleyball athletic trainer for UNI. She joined the UNI athletic staff in 2001.

Prior to coming to Cedar Falls, Brady was an assistant athletic trainer at Morningside College during the 2000-01 athletic year, responsible for athletic training coverage of all women's sports.

Brady graduated in 1998 with a bachelor's degree in Health, Physical Education and Recreation from Briar Cliff College in Sioux City, Iowa. She received her master's in athletic administration from Idaho State University in 2000.

asics.com It divides teams. It unites them. It teaches lessons in triumph and educates in humility. It creates rivalries that extend for decades and friendships that extend even further.



Heading into fall camp in 2005 and 2006, the University of Northern lowa volleyball team had major question marks. Whether it was heavy graduation losses, a variety of illnesses and injuries, or unproven players having to step into the lineup — UNI found itself having to remake its team on the fly.

Things look different this season.

With five starters returning, as well as five fifth-year seniors on the roster, UNI has high hopes of defending its 2006 Missouri Valley Conference championship. After a two-year absence from the top of the conference standings – and accompanying NCAA tournament bids – the Panthers were back on top of the league a year ago. And there's good reason to think UNI will be one of the favorites to repeat as Valley champs.

Eighth-year head coach Bobbi Petersen, who ranks ninth in the NCAA among active coaches for winning percentage, thinks the experience of this year's team — and particularly, what the group has gone through to get to this point — is the team's biggest asset.

"This group has been through a lot," Petersen said.
"They have been through the grind and they know what it takes to be successful. It hasn't always come easy, and I think that is a huge motivating factor for this group. They are willing to do what it takes, and I know they're very excited about getting this season underway to see what we can achieve."

By posting 28 wins a year ago, the Panthers won at least 20 matches for the ninth straight year (and 20th in the last 22 seasons). In addition, UNI advanced to the second round of the NCAA tournament before losing to eventual national champion Nebraska. That was the team's seventh NCAA berth in the past nine seasons, and marked the sixth straight time that the team has won at least its opening match.

"Winning the conference is always our goal,"
Petersen said. "We want to play in the NCAA tournament again. After missing it for two years, last year's team — particularly our upperclassmen — really had an appreciation for how hard you have to work to make that happen. It was rewarding for them to get there, and I know they want to get back again this season."

Below is a breakdown of the team's returning players as well as the newcomers that will make up the 2007 edition of the UNI volleyball team.

MIDDLE BLOCKERS

The past few years, the Panthers have been one of the top blocking teams in the country, and last year was no exception. In addition to leading the Missouri Valley Conference in blocking, UNI ended 2006 ranked 13th nationally with 3.30 blocks per game. Four players averaged near or above 1.00 blocks per game, with three of them returning.

"We are returning two starters, both with a wealth of experience," Petersen said. "We lose an all-conference player in Trista Humpal, but with Brazy and Ashten back, we feel very good about their ability to produce. We also have a couple younger players that we think can develop into outstanding middles."

The "Brazy" that Petersen referred to is second-team All-Missouri Valley Conference selection Danielle Brazda. A four-year starter, Brazda led the Valley and ranked 20th in the nation in blocking a year ago with 1.54 bpg. Brazda

enters her senior season with 500 career block assists, and needs just 154 more to pass former All-American Molly O'Brien for both UNI and Missouri Valley Conference records in that category. She was also voted one of the team's captains for the upcoming season.



"Brazy has been a wall up there for us blocking-wise for three years," Petersen said. "She's one of the best in the country in that. Where I'm so pleased with her, though, is her continued improvement. She continues to work on her offensive game and her decision making with her shots. She's always been an emotional leader for us, and with her being a captain, she'll need to lead by example both on and off the court. I know she can't wait to get started."

Stelken, a junior, has played a variety of positions for the Panthers her first two seasons, including quite a bit at right side. This year, with the graduation of Humpal, she steps into the middle blocker role full time. She averaged 2.32 kills and 0.97 blocks per game a year ago, while hitting .251.

"Ashten is the player I'm most excited about seeing perform," Petersen said. "She was our MVP for the spring, both in her conditioning level and her improvement in the middle. She's the best offensive middle we have and has the potential to be one of the best middles in the league. She's poised for a big year."

Two freshmen will vie for playing time behind the two veterans, in Sarah Oexmann and Michelle Burow. Oexmann redshirted last year, after suffering a torn ACL in preseason camp last year, but has been cleared to play. In addition to missing all of last fall, she missed much of spring practice. Burow is a true freshman from Lincoln, Neb. Petersen sees both players with the potential to contribute.

"Sarah is extremely physical, and has the potential to be a very good player, but will just need time to adjust to the pace of the game after her injury. Michelle is a great pure athlete and is the quickest and smoothest moving middle we have," Petersen said.

PIN HITTERS

If middle blocker is a position of strength for UNI, then the pin hitter position is one of strength, depth and experience. The three players that saw the majority of swings on the outside all return, and that trio — Laura Rowen, Amy Sampson and Shannon Aschoff — combined for nearly 900 kills a year ago.

"The thing I like about our pin hitters is their versatility," Petersen said. "Each of them can hit from either of the pins, right or left. We can move people around and not lose much if anything offensively. I really like our options here."



Leading the way is 2006 first team all-conference performer Rowen. She led the team in kills (457) and attacks (1274 – a UNI record), while also averaging 0.37 service aces and 3.02 digs per game. She posted 11 double-doubles a year ago (kills-digs), including a match with 23 kills and 23 digs (vs. Clemson, Aug. 26). She also posted a career-best 26 kills against Alabama Sept. 9.

"Row is a tremendous all-around player," Petersen said.
"Her biggest weapon is her big arm and physical presence
at the net. She's battled some physical problems during her
career, but when she's healthy, she's one of the best hitters
in the league. I look for her to help bring our younger
hitters along."

Sampson, a junior, finished second on the team a year ago, averaging 2.66 kills per game. She had eight matches of double-digit kills, including a career-high 18 against Clemson Aug. 26.

"Amy has always had a very powerful attack," Petersen said. "She has a big arm and the best variety of shots of anyone on our team. I look for her to take on a bigger role for us this season. She has to continue to improve in the back row so she can be an all-around player for us."

Aschoff, who was named to the Valley's all-freshman team in 2006, averaged 2.51 kills a year ago. She was playing some of her best volleyball at the end of the year, including recording 12 kills with just one hitting error against Nebraska in the second round of the NCAA tournament.

"Shannon made big contributions as a true freshmen,"
Petersen said. "She made great strides physically in the
spring, and I look for her role to expand even more this

year. She is very coachable and very smart, and is willing to do what it takes to improve."

A pair of redshirt freshmen also have the potential to see the floor, according to Petersen. Beth Discher and Kali Karsten each sat out last year to learn the UNI volleyball system and each benefited from that experience.

"Both Beth and Kali have come a long way in the last year," Petersen said. "Beth is one of the best jumpers on the team, and her arm swing has gotten so much better. She also has made great strides in the backcourt. Kali is very, very quick and a great natural athlete. She continues to get better all the time."

SETTERS

Back for her third season as the Panthers starting setter is the team's other captain, senior Kristin Belzung. A first-team All-Missouri Valley Conference selection a year ago, she averaged 11.83 assists per game, 2.30 digs per game, and a team-best 0.40 aces per game. She also posted a .321 attack percentage.



Against Clemson last year (Aug. 26), Belzung became just the 12th UNI player ever to record a triple-double, with 11 kills, 20 digs and a career-best 64 assists. She could move into as high as third place on UNI's all-time assist list by the time her career is over. She missed spring practice after having shoulder surgery in January, but has been fully cleared to play for fall camp.

"Belz is the best all-around player on our team,"
Petersen said. "She takes control out there and runs
our team, like a good setter should. As far as running
an offense, I truly believe Belz is one of the best in the
conference. She makes great reads and gets the ball where
it needs to be. I wouldn't trade her for anyone."

Backing up Belzung is redshirt freshman Jessa Benson. At 6-2, Benson's height allows her the ability to be an effective attacker and blocker. The redshirt year, and especially the spring, were keys for Benson's development.

"With Belz out in the spring with the shoulder, Jessa was the only setter we had, and she got almost all the reps," Petersen said. "She learned a lot about the game and herself. She also made huge strides physically and continues to improve all the time."

True freshman Bre Payton, from Columbus High School

in nearby Waterloo, will also be training in the setter position and Petersen is excited to see what she can do.

"Bre was a great multi-sport athlete in high school, and now that she can concentrate solely on volleyball, I'm really excited about her potential," Petersen said. "She has a bright future."

DEFENSIVE SPECIALISTS

The one position that has yet to be set entering fall camp is libero. Gone to graduation is the team's all-time dig leader, four-year starter Stephanie May (1570 digs), along with reserve Patricia Dietz, who holds the school's single-game dig record (45).

Three other players return and UNI welcomes a pair of newcomers, each of whom has the potential to see the floor, according to Petersen. "This position is wide open," Petersen said. "I look for great competition from all our players. Everyone has the potential to see the floor. It's all going to be based on what we see and how they progress as time goes on."

Seniors Brittany Bakker and Melissa Schmitz are the veterans of the group. As an on the court contribution in 2006, Bakker saw action in all 128 games, averaging 1.78 digs per game. She reached double-digits in digs six times, with a high of 12 on several occasions. Schmitz, who has also trained as an outside hitter during her time at UNI, will move exclusively to the back row. She saw action in 25 games a year ago.

"Britt is the most experienced player we have in the back row, and you can't make up for what experience gives you," Petersen said. "She saw a lot of action as a junior. Mel is one of the best passers on the team. If she concentrates and dedicates herself to being a good back row player she can help us."

Also returning for UNI, after a redshirt season a year ago, is sophomore Kayla Grunder. Grunder played in 35 games as a freshman, averaging 1.54 digs per game, before sitting out last year due to injury.

"Kayla has an unbelievable defensive attitude, and goes and gets balls," Petersen said. "Her key is to whether she can stay fully healthy. If she can, she'll compete to be on the court."

A pair of newcomers dot the roster, in Chelsea Saunders and Ellie Blankenship. Saunders was the state of Texas 5A Defensive Player of the Year a year ago, averaging 4.5 digs per game. Blankenship was a multi-sport star at Cedar Rapids (Iowa) Kennedy High School.

"We're looking for Chelsea to come in and make an impact on our team," Petersen said. "She's a very quick and fast athlete and played for an outstanding club team. We see the ability for her to become a very good player, it's just a matter of how quickly she can adjust to the speed of the college game. Ellie understands the game of volleyball and has great instincts and reactions on the court. She has a great deal of potential."

SCHEDULE

Petersen annually puts together a national-caliber schedule, and this year is no exception. In the first three weeks of the season, the Panthers will face no less than seven teams that qualified for the 2006 NCAA tournament.

For the first time since 1990, UNI opens its season at home, hosting the UNI Invitational in the McLeod Center. Wright State, Western Michigan and Kentucky come to the Cedar Valley Aug. 24-25.

The Panthers then hit the road for consecutive tough tournaments. At the BYU tournament Aug. 31-Sept. 1, UNI will face three 2006 NCAA tournament teams in American, Wisconsin and the host Cougars. After returning home to face instrastate rival and NCAA qualifier lowa State, UNI travels to Kansas State's tournament (Sept. 7-8) where it will face KSU, Arkansas and Fresno State.

This all leads up to an 18-game Missouri Valley Conference schedule, which kicks off Sept. 14 with a match at Missouri State. Last year, both UNI and MSU qualified for the NCAA tournament, and Wichita State and Creighton each won at least 20 matches. Petersen says the Valley will be even tougher this year.

"I think this will be the toughest Valley season I've ever been associated with," she says. "There are at least five teams that could win the league, and every team has the ability to knock off anyone else on a given night. You have to be ready to compete each time out or you're going to get beat."

This year's State Farm Missouri Valley Conference tournament, with the winner receiving an automatic bid to the 2007 NCAA tournament, will be hosted by Missouri State Nov. 23-24.



2007 PR		
ALL-CONFEREN	VCET	EAM
Kelly Goc, Creighton	Sr.	MB
Abby Harsh, Wichita State	Sr.	S
Angela Jakubov, Wichita State	Jr.	MB
Erin Lindsey, Illinois State	Sr.	S
Sara Lungren, Wichita State	Sr.	OH
Katelyn Panzau, Missouri State	Sr.	S
M.C. Richmond, Illinois State	Jr.	MB
Laura Rowen, UNI	Sr.	ОН

2007 ROSTER

2007 UNI VOLLEYBALL ROSTER

No.	Name	Yr.	Pos.	Ht.	Hometown/High School
1	Ellie Blankenship	Fr.	DS	5-10	Cedar Rapids, Iowa/Kennedy
2	Bre Payton	Fr.	S/DS	5-9	Waterloo, Iowa/Columbus
3	Kristin Belzung	Sr.	S	5-9	Ankeny, Iowa/Ankeny
4	Ashten Stelken	Jr.	MB	6-3	Manchester, Iowa/West Delaware
5	Kali Karsten	Fr.	OH	6-0	Cedar Falls, lowa/Cedar Falls
6	Brittany Bakker	Sr.	DS	5-8	Dike, lowa/Dike-New Hartford
8	Laura Rowen	Sr.	OH	6-0	Hansell, Iowa/Hampton-Dumont
9	Kayla Grunder	So.	DS	5-8	Wilton, Iowa/Wilton
11	Amy Sampson	Jr.	OH	5-11	Brooklyn Park, Minn./Champlin Park
12	Sarah Oexmann	Fr.	MB	6-2	Ankeny, Iowa/Ankeny
13	Chelsea Saunders	Fr.	DS	5-11	Flower Mound, Texas/Marcus
14	Shannon Aschoff	So.	OH	6-2	Ankeny, Iowa/Ankeny
15	Jessa Benson	Fr.	S	6-2	Spring Green, Wis./River Valley
16	Michelle Burow	Fr.	MB	6-1	Lincoln, Neb./Norris
17	Beth Discher	Fr.	ОН	6-0	Grimes, Iowa/Dallas Center-Grimes
18	Danielle Brazda	Sr.	MB	6-1	Omaha, Neb./Millard West
19	Melissa Schmitz	Sr.	DS/OH	5-10	Elk Run Heights, Iowa/Don Bosco



PRONUNCIA	ATION GUIDE
Brittany Bakker	Baker
Danielle Brazda	BRAHZ-da
Kristin Belzung	BELL-zung
Kali Karsten	KAY-lee
Sarah Oexmann	OX-man
Bre Payton	BREE

Head Coach: Bobbi Petersen (UNI '90) Assistant Coaches: Kalani Mahi, Kim Davis



Back Row: Assistant Coach, Kim Davis; Volunteer Assistant, Steph Germann; Head Coach, Bobbi Petersen; Administrative Assistant, Michelle Coulter; Assistant Coach, Kalani Mahi. **Middle Row:** Ellie Blankenship; Jessa Benson; Kali Karsten; Shannon Aschoff; Kristin Belzung; Brittany Bakker; Laura Rowen; Ashten Stelken; Danielle Brazda. **Front Row:** Bre Payton; Michelle Burow; Sarah Oexmann; Beth Discher; Chelsea Saunders; Kayla Grunder; Amy Sampson; Melissa Schmitz.

PANTHERS BY CLASS

Seniors (5)
Brittany Bakker
Kristin Belzung
Danielle Brazda
Laura Rowen
Melissa Schmitz
Juniors (2)
Amy Sampson
Ashten Stelken

Sophomores (2) Shannon Aschoff Kayla Grunder

Freshmen (8)
Jessa Benson
Ellie Blankenship
Michelle Burow
Beth Discher
Kali Karsten
Sarah Oexmann
Bre Payton
Chelsea Saunders

6-3	6-0	5-10
Ashten Stelken	Beth Discher	Melissa Schmitz
	Kali Karsten	Ellie Blankenship
6-2	Laura Rowen	
Shannon Aschoff		5-9
Jessa Benson	5-11	Kristin Belzung
Sarah Oexmann	Amy Sampson	Bre Payton
	Chelsea Saunders	
6-1		5-8
Danielle Brazda		Brittany Bakker
Michelle Burow		Kayla Grunder



KRISTIN BELZUNG

3

2006: First team All-Missouri Valley Conference pick also was named MVP of the State Farm MVC Tournament, after averaging 12.33 assists and 3.67 digs per game ... was named to the Missouri Valley Conference All-Academic team ... posted a triple-double Aug. 26 against Clemson, with 11 kills, 64 assists and 20 digs that made her just the 12th player in UNI history to record a triple-double, and the first since former All-American Molly O'Brien in 2003 earned all-tournament honors at the Regency Midtown Suites Invitational (Sept. 1-2) and the Purdue Mortar Board Classic (Aug. 25-26) ... recorded 1,514 assists, the third-highest total in UNI history had seven matches of 50 or more assists, including a career-high 64 against Clemson Aug. 26 had double-figure digs 12 times posting a 321 hitting percentage (148-44-324) and had a team-high 51 service aces


2005: Stepped into starting setter role ... played in all 32 matches and all 117 games recorded 1,284 assists on the season (10,97 apg) ... had 63 assists against Missouri State Oct. 14 recorded 62 assists versus UW-Milwaukee Sept. 9 recorded double-figure digs nine times, including a career-best 21 at lowa Sept. 27 ... averaged 2.05 digs per game ... posted a hitting percentage of .265 (87-27-226) on the season are recorded eight kills against Wichita State Nov. 25.

2004: Team's reserve setter ... also saw time as a back-row specialist ... saw action in 12 matches and 16 games ... had 18 assists and 10 digs on the season ... six assists and three digs at Drake Nov. 13

2003: Redshirted

High School: Honored to the state all-tournament team and selected as an Elite All-State athlete __named first team all-state, all-district and a two-time all-conference __in 2002, her team was the state tournament runner-up... played in the Senior All-Star Classic ... three-time conference all-academic team member and named all-state for academics as a senior ... received two academic letters.

Personal: Full name is Kristin Marie Belzung ... daughter of Steve and Jolee Belzung ... majoring in health promotion/environmental health ... has two siblings, Trina and Casie



CAREER	HIGHS
Kills:	
Aces:	5 at Georgia Tech (9/2/06)
Blocks:	6, twice
Digs:	
Assists:	
Points:	12.5, twice
1 Omto	12.5, twice

Year	MP	GP	K	KPG	E	TA	PCT	AST	APG	SA	SA/G	DIG	DPG	BS	BA	TOT	BPG
2003									Redshirted								
2004	12	16	1	0.06	0	2	500	18	1.12	4	0.25	10	0.62	0	0	0	0.00
2005	32	117	87	0.74	27	226	265	1284	10.97	31	0.26	240	2.05	4	54	58	0.50
2006	36	128	148	1.16	44	324	.321	1514	11.83	51	0.40	295	2.30	1	65	66	0.52
Career	80	261	236	0.90	71	552	.299	2816	10.79	86	0.33	545	2.09	5	119	124	0.48



DANIELLE BRAZDA

18

2006: Was named second-team All-Missouri Valley Conference for the second straight year ... earned MVC All-Tournament honors ... averaged 2.30 kills and 1.54 blocks per game ... led the Valley and ranked 20th in the nation in blocking ... her 173 block assists and 198 total blocks were each second most in UNI history ... enters the year with 500 block assists, second all-time in Panther annals ... named to the Regency Suites Midtown Invitational, hosted by Georgia Tech Sept. 1-2 ... had 11 matches of double-figure kills, with season high 16 against Kansas State 9/8 ... posted a double-double with 11 kills and 11 blocks against Georgia 9/2 ... tied her season high with 11 blocks versus Bradley 9/16 ... hit .667 (10-0-15) versus Bradley 11/18.

2005: A second-team All-Missouri Valley Conference selection ... averaged 2.52 kills and 1.56 blocks per game ... her blocks per game average ranked her 17th in the NCAA ... ended the year with 162 block assists and 178 total blocks ... recorded two double-doubles on the season . recorded double-digit blocks on four occasions, including a career-best 14 against Illinois-Chicago Aug. 27 ... third on the team with 287 kills ... recorded double-figure kills 14 times ... seasonbest 16 kills twice, against UW-Milwaukee (Sept. 9) and Evansville (Oct. 21) ... hit season-best .579 (13-2-19) against Southern Illinois (Sept. 23) ... recorded .545 (7-1-11) hitting percentage against Bradley Sept. 30.

2004: Was named the Missouri Valley Conference Freshman of the Year ... finished third on the team with 243 kills ... was among the MVC and national leaders in blocks per game (1.63 bpg) ... named MVC freshman of the week three straight weeks, Oct. 11, 18 and 25 ... set a UNI freshman record with 179 total blocks ...her 165 block assists were the second-most in UNI history ... had seven matches of 10 or more kills ... career-best 22 kills against Indiana State Oct. 23 ... hit .613 against the Sycamores (22-3-31) ... hit a career-best .714 (15-0-21) against #15 Kansas State Sept. 11 ... posted double-digit blocks against Bradley (10, Sept. 17) and South Florida (12, Sept. 18) ... had seven or more blocks 11 times during the season.

2003: Redshirted.

High School: Ranked in Nebraska's top 10 for Class A in blocks per game and hitting efficiency ... finished her career with 407 kills and 168 blocks ... had 231 kills, 69 blocks and a .259 hitting percentage after sitting out four weeks with a back injury in 2002 ... voted as one of the Top 100 volleyball players in the nation by Student Sports Magazine ... named second team all-Metro along with being honorable mention all-state as a junior and senior... a member of the Nebraska Elite Volleyball Club and was named to Who's Who in Sports in 2002 ... team captain.


Personal: Full name is Danielle Marie Brazda ... daughter of Jim and Darla Brazda ... majoring in early childhood and elementary education ... has two brothers, Jim and Derek

CAREER HIGHS

Digs: 6 at Southern Illinois (10/27/06)



Year	MP	GP	K	KPG	E	TA	PCT	AST	APG	SA	SA/G	DIG	DPG	BS	BA	TOT	BPG
2003									Redshirted								
2004	32	110	243	2.21	103	570	246	4	0.04	2	0.02	16	0.15	14	165	179	1.63
2005	32	114	287	2.52	127	697	230	7	0.06	1	0.01	18	0.16	16	162	178	1.56
2006	36	125	288	2.30	117	655	261	9	0.07	3	0.02	34	0.27	20	173	193	1.54
Career	100	349	818	2.34	347	1922	.245	20	0.06	6	0.02	68	0.19	50	500	550	1.58



LAURA ROWEN

8



2006: First-team All-Missouri Valley Conference selection ... recorded a team-best 457 kills ... led the Panthers and ranked sixth in the Valley with 3.57 kills per game ... was second on UNI's team with 387 digs (3.02 dpg) ... recorded 23 kills and added 23 digs against Clemson 8/26 that made her just the ninth UNI player ever to have 20 or more kills and digs in the same match , , racked up a career-high 26 kills against Alabama 9/9 . . , recorded 11 double-doubles (kills-digs) ... set a UNI single-season record with 1,274 attacks ... enters senior season needing just 1,055 attacks to become UNI's career leader in that category named to UNI Invitational All-Tournament team ... earned MVC Player of the Week honors twice, on Sept. 11 and Nov. 6.

2005: Was team's top threat on the outside ... appeared in 27 matches and 99 games for the Panthers ... missed five matches during the season due to a severe ankle sprain ... led the team in kills (358) and kills per game (3.62) ... recorded double-figure kills in 20 matches on the season, with three matches of 20 or more ... had 24 kills against Cal State Northridge Sept. 3 ... also a standout defensively, with 319 digs (3.22 dpg) had 16 matches of 10 or more digs ... had 12 double-doubles on the year ... career-best 26 digs against Northern Illinois Aug. 27.

2004: Saw action in all 32 matches for the Panthers, playing in 95 games ... was one of the top freshmen in the MVC, recording 230 kills and 2.42 kills per game ... had 10 matches with double-figures kills ... was playing her best volleyball at the end of the season ... had double-digit kills in four of her final six matches ... posted 21 kills at Notre Dame Nov. 16 ... hit .341 against the Irish (21-6-44) ... hit .542 at Creighton Nov. 12 (14-1-24) ... was named MVC freshman of the week Nov. 8


2003: Redshirted

High School: First team all-conference as a junior and senior and a unanimous selection in 2002 two-time first team all-state and all-district, while earning fourth team all-state honors as a junior ... earned academic achievement recognition and second team all-conference honors as a sophomore ... completed in volleyball, basketball, track and softball ... two-time first team allconference and all-state honorable mention in basketball ... two-time state qualifier in the high jump and once in the shot put ... two-time first team all-conference selection and all-district and fifth team all-state member as a junior in softball.

Personal: Full name is Laura Sue Rowen ... daughter of Dave and Sue Rowen ... has two sisters, Kristi Meyer and Kaylynn, and a brother-in-law, Cory Meyer majoring in physical education teaching with a coaching minor

Year	MP	GP	K	KPG	E	TA	PCT	AST	APG	SA	SA/G	DIG	DPG	BS	BA	TOT	BPG
2003									Redshirted								
2004	32	95	230	2.42	124	563	.188	2	0.02	0	0.00	46	0.48	7	46	53	0.56
2005	27	99	358	3.62	160	925	.214	26	0.26	26	0.26	319	3.22	9	67	76	0.77
2006	36	128	457	3.57	168	1274	.227	56	0.44	47	0.37	387	3.02	10	117	127	0.99
Career	95	322	1045	3.25	452	2762	.215	84	0.26	73	0.23	752	2.34	26	230	256	0.80

-IS
26 vs. Alabama (9/9/06)
4, several times
8, twice
t Northern Illinois (8/27/05)
5 vs. Albany (8/25/06)
29.0, twice





BRITTANY BAKKER

2006: Appeared in all 128 games for UNI as a defensive specialist ..., recorded 228 digs ..., had six matches of double-figure digs ... had season-best 12 digs on four different occasions: 8/26 vs. Clemson, 9/23 at Missouri State, 11/24 vs. Creighton and 11/25 vs. Missouri State ... had career-best three service aces against Western Illinois 11/7.

2005: Played in 53 games for the Panthers in the back row had a career-best 14 digs against Cal State Northridge Sept. 3 ... had nine digs against both Northern Illinois (Aug. 27) and Missouri State (Nov. 12).


2004: Reserve back row player for the Panthers saw action in 22 games ... had 19 digs on the season season-best of five digs against Evansville Nov. 5 ... had four digs at Drake Nov. 13.

2003: Redshirted.

High School: Four-year starter ... named first team all-state in 2002 and as a sophomore and junior, she was selected second team all-state ... selected to play in the 2002 Senior All-Star Classic... three-time first team all-conference and all-district ... two-time state qualifier, including state runner-up in 1999 ... competed in basketball and track at Dike-New Hartford ... earned allconference honors in basketball twice and qualified for state three times in track


Personal: Full name is Brittany Leigh Bakker ... daughter of Barb and Chuck Bakker ... majoring in elementary education ... has two siblings, Gabe and Tigh ... majoring in elementary education and early childhood development

CARE	ER HIGHS
Kills:	1, several time
Aces	3 vs. Western Illinois (11/7/06
Blocks:	
Digs:	14 vs. Cal State Northridge (9/3/05
Acciete	Eve Clamean (9/26/06



Year	MP	GP	K	KPG	E	TA	PCT	AST	APG	SA	SA/G	DIG	DPG	BS	BA	TOT	BPG
2003									Redshirted								
2004	15	22	1	0.05	0	2	.500	1	0.05	0	0.00	19	0.86	0	0	0	0.00
2005	23	53	1	0.02	2	10	100	12	0.23	3	0.06	82	1.55	0	0	0	0.00
2006	36	128	1	0.01	7	21	286	47	0.37	33	0.26	228	1.78	0	0	0	0.00
Career	74	203	3	0.01	9	33	182	60	0.30	36	0.18	329	1.62	0	0	0	0.00





MELISSA SCHMITZ

19

2006: Appeared in 19 matches and 25 games for the Panthers ... had season-best four digs against Kansas State 9/8.

2005: Played in 15 matches and 47 games, primarily in the back row ... averaged 1.77 digs per game ... had a career-high seven kills at Bradley Sept. 30 ... also had a career-best 15 digs versus the Braves that night ... had nine digs in thee straight matches, against Indiana State (Oct. 8), Missouri State (Oct. 14) and Wichita State (Oct. 15).

2004: Did not see any action as a redshirt freshman.

2003: Redshirted.


High School: Two-time first team all-conference ... named fifth team all-state and to the all-district team ... two-time team MVP and Metro Senior MVP ... second team all-conference in basketball as a senior and honorable mention as a junior ... qualified for the state track meet in the 400 as a junior and senior and was a member of the sprint medley team and the 4x400 ... received Prep-of-the-Week accolades for winning 11 first place medals out of 12 possible events in three track meets ... named Outstanding Female Athlete and received Distinguished Athlete Award ... a member of the National Honor Society.

Personal: Full name is Melissa Ann Schmitz ... daughter of Debra Schmitz ... has already received her bachelor's degree in exercise science ... enrolled in graduate school, pursing a master's degree in exercise science

CAREEF	RHIGHS
Kills:	7 at Bradley (9/30/05)
Aces:	3, twice
Blocks:	1 vs. Alabama (9/10/05)
Digs:	15 at Bradley (9/30/05)
Assists:	5 vs. Indiana State (11/4/05)
Points:	7.0 at Bradley (9/30/05)

Year	MP	GP	K	KPG	E	TA	PCT	AST	APG	SA	SA/G	DIG	DPG	BS	BA	TOT	BPG
2003									Redshirted								
2004								Did	not see act	ion							
2005	15	47	11	0.23	10	61	016	13	0.28	8	0.17	83	1.77	0	1	1	0.02
2006	19	25	0	0.00	3	9	333	2	0.08	0	0.00	14	0.56	0	0	0	0.00
Totals	34	72	11	0.15	13	70	029	15	0.21	8	0.11	97	1.35	0	1	1	0.01





AMY SAMPSON

11

2006: Played in 33 matches and 90 games for UNI at outside hitter ... finished second on the team, averaging 2.66 kills per game ... had eight matches of double-figure kills ... tied career high with 18 kills against Clemson 8/26 ... had 16 kills versus Alabama 9/9 ... racked up 15 kills against Georgia Tech 9/2 ... recorded career high seven blocks against Georgia 9/2, while also putting away 11 kills against the Bulldogs ... had 14 kills against Missouri State (11/25) in the championship of the Missouri Valley Conference tournament.

2005: Sat out the first seven matches of the season after suffering an injury during preseason drills ... from the mid-point of the season on, was a key member in UNI's left-side attack ...


averaged 2.80 kills per game on the season ... had double-digit kills eight times ... during one stretch, reached 10 or more kills in seven of nine matches ... had a career-high 18 kills twice, against Missouri State (Oct. 14) and Bradley (Oct. 28) ... hit .359 (17-3-39) against Wichita State in the MVC tournament semifinals.

High School: First-team all-state pick as a senior in 2004 at Champlin Park High School prep volleyball high school All-American in 2004 ... all-conference selection in 2003 and 2004 team finished 27-2 her senior year ... holds Champlin Park record for single-season hitting percentage (.417) 987 career kills, 312 career blocks and 542 career digs in high school kills rank second all-time and blocks rank third all-time in Champlin Park history ... also a standout in basketball and track ... academic all-state in both volleyball and basketball in 2004.

Personal: Daughter of John and Dawn Sampson ... majoring in elementary education and social studies ... chose UNI because of the coaches, players, campus and academic curriculum ... born in Robbinsdale, Minn.

Kills:	18, several times
Aces::	1 vs. Albany (8/25/06)
Blocks:.,	7.0 vs. Georgia (9/2/06)
	7 at Southern Illinois (10/22/05)
Assists:	2 at Illinois State (11/12/06)
Points:	20.5 vs. Missouri State (10/14/05)

CARE	ERST	ATS	1						- 2								
Year	MP	GP	K	KPG	E	TA	PCT	AST	APG	SA	SA/G	DIG	DPG	BS	BA	TOT	BPG
2005	21	59	165	2.80	101	490	.131	1	0.02	0	0.00	45	0.76	5	23	28	0.47
2006	33	90	239	2.66	121	710	166	14	0.16	1	0.01	57	0.63	5	39	44	0.49
Totals	54	149	404	2.71	222	1200	.152	15	0.10	1	0.01	102	0.68	10	62	72	0.48



ASHTEN STELKEN

2006: Appeared in 117 games and all 36 matches for the Panthers ... racked up 272 kills (2.72 kpg) and 113 blocks (0.97) on the year ... hit .251 (272-106-661) for the season ... had 11 matches of double-digit kills, including four of the last six matches of the season ... had career-high 16 kills at Illinois State 11/12 ... racked up a total of 26 kills in the two matches of the Missouri Valley Conference tournament, hitting 392 (26-6-51) ... posted her first career double-double with 10 kills and 10 blocks at Missouri State 9/23.

CAREER	HIGHS	
	The state of the s	

Assists: 4 vs. Missouri State (10/14/05)

2005: Named to the Missouri Valley Conference all-freshman team ... played both in the middle, on the left side and on the right side at some point during the year ... averaged 2.31 kills and 1.08 blocks per game ... her 245 kills were fourth most on the Panthers, while her 114 total blocks were third best ... had 14 matches of double-digit kills ... career-best 14 kills on three occasions ... season-best seven blocks three times.

High School: A three-year starter at West Delaware, helping the Hawks to consecutive state runner-up finishes ... earned second team all-state honors in 2003 and first-team all-state accolades in 2004 ... helped lead West Delaware to a 44-3 record in 2004 ... was the state high jump champion as a junior, with a personal best of 5'5" ... qualified for Drake Relays as a sophomore and junior ... also played basketball, with team qualifying for state her sophomore season.

Personal: Daughter of Dan and Sandi Stelken ... has a brother, Nic, and a sister, Jess majoring in elementary education ... born in Manchester.

Year	MP	GP	K	KPG	E	TA	PCT	AST	APG	SA	SA/G	DIG	DPG	BS	BA	TOT	BPG
2005	32	106	245	2.31	101	659	.219	22	0.21	1	0.01	35	0.33	5	109	114	1.08
2006	36	117	272	2.32	106	661	.251	33	0.28	0	0.00	44	0.38	4	109	113	0.97
Totals	68	223	517	2.32	207	1320	.235	55	0.25	1	0.01	79	0.35	9	218	227	1.02



team all-state selection as a senior ... second team all-state as a junior ... first-team All-Des Moines Register as a senior ... led team to state volleyball tournament twice ... conference champions in both her junior and senior seasons, going undefeated in league in 2004 academic all-state in both volleyball and basketball ... member of National Honor Society.

Personal: Daughter of Dick and Brenda Grunder ... majoring in art/graphic design ... chose UNI because she felt comfortable with the coaches and players ... born in Wilton.

KAYLA GRUNDER

9

2006: Redshirted.

2005: As a true freshman, saw action in 12 matches and 35 games ... was primarily used as a second setter during the middle part of the season, when UNI was running a 6-2 attack ... had a career high 29 assists at Iowa Sept. 27 career best in digs was eight, against both Creighton (Sept. 17) and Illinois State (Oct. 7) had three service aces against UW-Milwaukee Sept. 9.

High School: Earned varsity letters in four sports at Wilton High School: volleyball, softball, basketball and golf ... three-time first-team all-conference selection in volleyball ... second-

CAREER	HIGHS
Kills:	0
Aces::	3 at UW-Milwaukee (9/9/05)
Blocks:	0
Digs:	8, twice
Assists:	
Points:	3.0 at UW-Milwaukee (9/9/05)

Year	MP	GP	K	KPG	E	TA	PCT	AST	APG	SA	SA/G	DIG	DPG	BS	BA	TOT	BPG
2005	12	35	0	0.00	1	5	- 200	128	3.66	9	0.26	54	1.54	0	0	0	0.00
2006									Redshirted								
Totals	12	35	0	0.00	1	5	200	128	3.66	9	0.26	54	1.54	0	0	0	0.00



SHANNON ASCHOFF

CAREERSTATE

14

2006: Named to the Missouri Valley Conference All-Freshman Team ... averaged 2.51 kills per game ... hitting percentage of 283 (196-54-502) was second-best of all UNI's attackers ... named MVC Freshman of the Week Oct. 2 had six matches of double-digit kills career best 15 kills at Creighton 10/6 recorded 14 kills against Wichita State 10/21 recorded double-figure kills in both of UNI's NCAA tournament matches, with 11 against Winthrop (12/1) and 12 versus top-ranked and eventual national champion Nebraska (12/2) ... hit .317 over those two matches (23-4-60).

High School: Two-time state of lowa 4A Player of the Year, in 2004 and 2005 Ankeny won the state championship both seasons, and she was named to the all-tournament team both times named to PrepVolleyball.com Senior Aces list of top 100 recruits of 2006 named to the Fab 50 recruits in Volleyball Magazine ... four time Central Iowa Metro League all-academic

Personal: Daughter of Dave and Bonnie Aschoff ... majoring in health promotion ... hobbies include rollerblading and water skiing ... favorite quote is "It takes courage to push yourself to places that you have never been before" ... born in Des Moines, Iowa.

Year	MP	GP	K	KPG	F	TΔ	PCT	AST	APG	SA	SA/G	nic	DPG	RS	RΔ	TOT	RPG
2006	29																



JESSA BENSON

15

2006: Redshirted

High School: Four-year starter in both basketball and volleyball four-time first-team allconference selection in both sports ... in volleyball, first-team all state as a senior ... team posted a combined record of 126-24 over four years, with three conference championships senior year, team finished as state runners-up ... PrepVolleyball.com Senior Aces list of top 100 recruits of 2006 holds state of Wisconsin Division II match record with a .595 hitting percentage ... had 1,571 kills, 374 blocks and 186 aces for her career ... Scored more than 1,000 career points in basketball and was team captain her senior year named to honor roll all four

Personal: Daughter of James and Jan Benson ... double major in elementary and middle school education... chose to attend UNI because of the family atmosphere at the school and the coaching staff ... enjoys scrapbooking, reading, swimming and playing the piano ... born in Madison, Wis.




BETH DISCHER

17

2006: Redshirted.

High School: A three-sport star at Dallas Center-Grimes High School, in volleyball, basketball and track ... school's career leader in both kills and blocks ... a four-year All-Raccoon River Conference selection ..., first-team all-state honoree as a senior played in the 2005 lowa Girls Coaches Senior All-Star Volleyball Classic ... member of lowa Power Volleyball Alliance club volleyball team ... IPVA placed ninth at junior Olympic Nationals in summer 2005 ... named to PrepVolleyball.com Senior Aces list of top 250 recruits of 2006 ... was student body president and salutatorian as a senior ... made honor roll eight consecutive semester.

Personal: Daughter of Ken and Lori Discher majoring in accounting ... chose UNI because of the outstanding business and volleyball programs, and the beautiful campus ... enjoys spending time with friends and family ... parents have been biggest influence because of their encouragement and support ... born





5

2006: Redshirted.

High School: Was a four-sport standout at Cedar Falls High School ... earned letters in volleyball, track, soccer and basketball ... volleyball first team all-stater as both a junior and senior ... co-captain of her team as a senior ... team advanced to state semifinals in both 2004 and 2005, with a combined record of 61-23 ... holds seven CFHS season records, including kills (344), kill average (2.94), blocks (106), and service aces (0.68 per game) ... in track, was a member of the state champion 4x200 relay team in 2006, running state meet record in the process also qualified for state in the 4x100 relay, distance medley relay and spring medley relay ... selected to Cedar Falls High School Hall of Fame for her track performances.

Personal: Daughter of Rex and Laurie Karsten ... father is a professor in the department of management at UNI majoring in communications/electronic media ... chose UNI because of the coaching staff, combination of athletics and academics, and the family environment. enjoys reading, listening to music and video editing in her spare time ... born Cheyenne, Wyo.




SARAH DEXMANN

12

2006: Redshirted.

High School: Named first-team all-state as a junior and second team all-state selection as a senior ... named to the Central Iowa Metro League All-Elite team as a senior ... Ankeny won back-to-back state championships under coach Dave Whims in 2004 and 2005 ... earned state all-tournament honors both years ... two-time all-district selection ... named to PrepVolleyball. com Senior Aces list of top 100 recruits of 2006 ... also lettered three years in track ... earned academic excellence honors all four years.

Personal: Daughter of Dennis and Jacqulyn Oexmann ... majoring in elementary education ... favorite quote is "There are no shortcuts to any place worth going" ... enjoys scrapbooking and taking pictures ... born in Hammond, Ind.



ELLIE BLANKENSHIP

High School: Earned eight letters in three sports at Kennedy: volleyball (3), tennis (3) and basketball (2) ... three-year starter in volleyball ... first-team all-conference in volleyball and second-team all-state as a senior ... was team co-captain in 2006 ... played in IGCA Senior All-Star Volleyball Classic ... four-year honor roll student ... in tennis, team was state runner up in 2004 and 2006 and state champion in 2007.

Personal: Daughter of David and Lois Blankenship full name is Danielle ZoAnne Blankenship has an older sister, Carrie, and an older brother, Troy ... sister, Carrie, played college volleyball at Northern Illinois; brother, Troy, played college football at lowa State; and mother, Lois, played college basketball at lowa ... born in Cedar Rapids.

PLAYER BIOS



High School: A three-time first team All-Eastern Midland Conference selection ... earned second team Class B All-State honors as a junior, and first-team all-state accolades her senior season ... named 1st team Super State as a senior ... played in Nebraska Coaches Association All-Star Game ... named female co-athlete of the year at Norris High School ... racked up 374 kills and a 384 hitting percentage her senior season ... was a two-time academic all-state selection ... was her high school's Salutorian with a 4.0 GPA

Personal: Daughter of Lorain and Carol Burow ... full name is Michelle Linn Burow ... majoring in finance ... enjoys listening to music and playing guitar and piano in her spare time ... biggest influence on her life has been her mother born in Lincoln, Neb.



High School: Four-time first-team all-conference selection ... three-time first-team all-metro and all-district as second team all-state as a sophomore and first team all-state as both a junior and senior ... elite all-state and state all-tournament team in 2006 ... also a standout in basketball, softball and track and field ... named to Waterloo Columbus honor roll.

Personal: Daughter of Bill and Barb Payton ... full name is Breann ... has two older siblings, Brett and Lindsey ... major is undecided ... enjoys listing to music and hanging out with friends in Waterloo horn



CHELSEA SAUNDERS 13 High School: Two-year starter and three-year letterwinner at Marcus High School ass was named the state of Texas 2006 District 6 Class 5A Defensive Player of the Year ... team MVP as a senior ... averaged 4.5 digs per game as a senior ... played club volleyball on Texas Advantage, which finished 11th at the USA junior volleyball championships in 2006 named her club team's best all-around player in both 2005 and 2006 ... named to Prep Volleyball.com Senior Aces List as one of top 250 players in the nation.

Personal: Daughter of Kurt and Becky Saunders ... full name is Chelsea Lane Saunders majoring in international marketing ... enjoys photography, art and going to movies in her spare time ... chose to attend UNI because of the coaching staff and outstanding volleyball program favorite quote is "If I have given my all and still to not win, I haven't lost. Others may remember winning or losing, I remember the journey." - Apolo Anton Ohno ... born in San Antonio, Texas.

CREIGHTON (S) 2006 REVIEW Season in Review .28-29 2006 Stats . .30 2006 Results .31 2006 MVC Stats. .32-36

STA STEEL



Entering the 2006 season, UNI was anxious to get back to the event that it had missed the previous two years - the NCAA tournament.

With the return of five starters (plus the team's libero) from the 2005 squad - and the addition of a top 25 recruiting class - hopes were high for the Panthers to return to the top of the Missouri Valley Conference standings.

Despite not making the NCAA tournament field, the team was not short on talent and had posted a successful season in 2005. The Panthers were coming off their eighth straight season of at least 20 victories, and the preseason coaches poll picked UNI to win the league.

As preseason camp broke, the Panthers headed to Purdue's tournament to start the season, posting a pair of wins. Included was a 3-2 victory over Clemson, in which Kristin Belzung posted a triple double. After a road loss to lowa State, UNI headed to Georgia Tech's tournament for four matches in two days. The Panthers posted wins over Georgia State, Mississippi State and Georgia, before suffering a 3-2 loss to the host Yellowjackets.

The Panthers opened their home season the next weekend with the UNI Invitational. After a tough 3-1 loss to Kansas State, the Panthers came back with back-to-back 3-2 wins over Alabama and 23ranked Notre Dame. Against the Crimson Tide, UNI came back from 2-0 down to claim the victory, and rallied from a 2-1 deficit versus the Fighting Irish.

UNI then traveled to Rochester, Minn., for the "Border Battle" with the University of Minnesota. The Panthers played hard, but suffered a 3-1 loss to the Golden Gophers, and entered Missouri Valley Conference play with a 7-5 record.


After sweeping Bradley and posting a nonconference sweep of North Dakota State, UNI hit the road where it suffered a loss at Wichita State The next night, at Missouri State, may have been the turning point for the Panthers season. After falling down in a 2-0 hole against the Bears, UNI won the last three games - 15-13 in the fifth - to rally from a two games to none deficit for the second time in two weeks.

The victory over Missouri State started a string of eight straight wins, five of them by 3-0 counts. in MVC action. Wichita State stopped the winning streak with a 3-1 victory in the West Gym, but UNI then reeled off 11 straight wins, nine of them by 3-0 counts. The last regular season match was a 3-0 win over Bradley in UNI's new on-campus home, the McLeod Center, in front of 5,522 fans.

Included in that 11-match winning streak were a pair of 3-0 victories over Creighton and Missouri State in the 2006 State Farm Missouri Valley Conference tournament. That gave UNI its eighth MVC tournament title in the past eight seasons, and the corresponding berth in the NCAA tournament.

UNI was shipped to Lincoln, Neb., to face Winthrop in the first round. Winthrop came in with an 18-match winning streak of its own, but UNI was able to pull out the 3-1 win. The Panthers season came to an end the next night, as top-ranked and eventual national champion Nebraska won 3-0.

In addition to the conference championship. NCAA tournament berth, and a host of individual honors, the season was also marked by the closing of the West Gym as UNI's volleyball home. Over the past 27 seasons, the Panthers posted a 284-37 record in the venerable building, including 188-12 since 1990.






2006 TEAM NOTES

- Three UNI players -- junior setter Kristin Belzung, senior middle blocker Trista Humpal and junior outside hitter Laura Rowen -- earned first-team All-MVC honors, while junior middle blocker Danielle Brazda was a second-team all-conference pick. In addition, outside hitter Shannon Aschoff was named to the MVC All-Freshman team.
- The Panthers ended the season having won 11 of their last 12 matches and 19 of their last 21. Fourteen of those 19 wins, including both matches in the 2006 State Farm Missouri Valley

- Conference tournament, were by 3-0 counts.
- 2006 marked UNI's 12th appearance in the NCAA tournament, and first since 2003. The Panthers have an overall NCAA tournament record of 11-12. With the win over Winthrop in the first round. UNI has now won its NCAA first round match. the last six times it has made the tournament, advancing to the NCAA Sweet 16 in 1999, 2001 and 2002. The Panthers have lost their first round match just four times in their history.
- Since making its first NCAA tournament appearance in 1986, the Panthers have failed to make the NCAA tournament field just nine times. Three of those years UNI was selected to play in the now defunct National Invitational Volleyball Classic (NIVC), meaning that only six times in the last 21 years have the Panthers failed to make some sort of postseason play.
- 2006 was the second time UNI was sent to play in Lincoln, Neb., for the NCAA tournament. In 1987, the Panthers fell to the Huskers, 3-0 (15-9, 15-1, 15-6) in the first round. Current UNI head coach Bobbi (Becker) Petersen was an outside hitter on that UNI team.
- With its win over Drake Nov. 3, UNI reached the 20 win plateau for the ninth straight season. In fact, the Panthers have won at least 20 matches 20 of the last 22 years, having won 30 or more matches five times during that span. UNI's 28 wins this year are the most in a season since the 2003 team finished 28-6
- . UNI ranked 13th in the NCAA in blocking, averaging 3.30 blocks per game. UNI has ranked in the top 15 nationally each of the past four seasons in blocks per game. Junior Danielle Brazda ranked 20th in the NCAA in individual blocking, averaging 1.54 bpg., while senior Trista Humpal was 33rd in blocking at 1.47 bpg



2006 INDIVIDUAL HONORS AND AWARDS

Stephanie May

- State Farm Missouri Valley Conference All-Tournament Team
- **UNI Invitational All-Tournament Team**

#3 **Kristin Belzung**

- First Team All-Missouri Valley Conference
- State Farm Missouri Valley Conference All-Tournament Team
- Missouri Valley Conference All-Academic Team
- Regency Suites Midtown Invitational All-Tournament Team
- Purdue Mortar Board Classic All-Tournament Team

Laura Rowen

- First Team All-Missouri Valley Conference
- State Farm Missouri Valley Conference Player of the Week - Sept. 11
- State Farm Missouri Valley Conference Player of the Week - Nov. 6
- **UNI Invitational All-Tournament Team**

#13 Trista Humpal

- First Team All-Missouri Valley Conference
- Honorable Mention Missouri Valley Conference All-Academic
- State Farm Missouri Valley Conference Player of the Week - Oct. 30
- Purdue Mortar Board Classic All-Tournament Team

#14 Shannon Aschoff

- Missouri Valley Conference All-Freshman Team
- State Farm Missouri Valley Conference Freshman of the Week - Oct. 2

#18 Danielle Brazda

- Second Team All-Missouri Valley Conference
- State Farm Missouri Valley Conference All-Tournament Team
- Regency Suites Midtown Invitational All-Tournament Team

Bobbi Petersen

Missouri Valley Conference Coach of the Year

2006 STATS

Record:	Overall	Home	Away	Neutral
All Matches	28-8	12-2	8-5	8-1
Conference	16-2	8-1	8-1	0-0
Non-Conference	12-6	4-1	0-4	8-1

ALL MATCHES (28-8)

		(20	-0)																		
			ATTAC	CK		SET		SERVE		DIG		BLO	CKING	3							
o. Name	G	K	KPG	E	TA	Pct	A	APG	SA	SE	SA/G	RE	DIG	DPG	BS	BA	TB	BPG	BE	BHE	Points
Rowen, Laura	128	457	3.57	168	1274	227	56	0.44	47	30	0.37	62	387	3.02	10	117	127	0.99	14	6	572.5
Sampson, Amy	90	239	2.66	121	710	.166	14	0.16	1	0	0.01	2	57	0.63	5	39	44	0.49	5	4	264.5
Humpal, Trista	127	333	2.62	117	742	291	15	0.12	22	31	0.17	0	84	0.66	24	163	187	1.47	8	3	460.5
Aschoff, Shannon	78	196	2.51	54	502	.283	7	0.09	0	1	0.00	5	27	0.35	4	43	47	0.60	6	1	221.5
Stelken, Ashten	117	272	2.32	106	661	.251	33	0.28	0	2	0.00	4	44	0.38	4	109	113	0.97	17	3	330.5
Brazda, Danielle	125	288	2.30	117	655	261	9	0.07	3	8	0.02	3	34	0.27	20	173	193	1.54	17	4	397.5
Belzung, Kristin	128	148	1.16	44	324	.321	1514	11.83	51	38	0.40	3	295	2.30	1	65	66	0.52	11	45	232.5
May, Stephanie	128	4	0.03	4	26	.000	59	0.46	38	31	0.30	52	521	4.07	0	0	0	0.00	0	0	42.0
Dietz, Patricia	128	2	0.02	6	29	138	28	0.22	21	17	0.16	22	313	2.45	0	0	0	0.00	0	5	23.0
Bakker, Brittany	128	1	0.01	7	21	- 286	47	0.37	33	20	0.26	16	228	1.78	0	0	0	0.00	0	6	34.0
Schmitz, Melissa	25	0	0.00	3	9	333	2	0.08	0	2	0.00	4	14	0.56	0	0	0	0.00	1	1	0.0
Varley, Courtney	5	0	0.00	0	0	.000	0	0.00	1	2	0.20	0	2	0.40	0	0	0	0.00	0	0	1.0
am												14									
orthern lowa	128	1940	15.16	747	4953	.241	1784	13.94	217	182	1.70	187	2007	15.68	68	709	422.5	3.30	79	78	2579.5
ponents	128	1805	14.10	955	5241	.162	1675	13.09	187	257	1.46	216	1945	15.20	71	414	278.0	2.17	62	89	2270.0
	Rowen, Laura Sampson, Amy Humpal, Trista Aschoff, Shannon Stelken, Ashten Brazda, Danielle Belzung, Kristin May, Stephanie Dietz, Patricia Bakker, Brittany Schmitz, Melissa	Rowen, Laura 128 Sampson, Amy 90 Humpal, Trista 127 Aschoff, Shannon 78 Stelken, Ashten 117 Brazda, Danielle 125 Belzung, Kristin 128 May, Stephanie 128 Dietz, Patricia 128 Bakker, Brittany 128 Schmitz, Melissa 25 Varley, Courtney 5 am orthern Iowa 128	D. Name G K Rowen, Laura 128 457 Sampson, Amy 90 239 Humpal, Trista 127 333 Aschoff, Shannon 78 196 Stelken, Ashten 117 272 Brazda, Danielle 125 288 Belzung, Kristin 128 148 May, Stephanie 128 4 Dietz, Patricia 128 2 Bakker, Brittany 128 1 Schmitz, Melissa 25 0 Varley, Courtney 5 0 am orthern lowa 128 1940	D. Name G K KPG Rowen, Laura 128 457 3.57 Sampson, Amy 90 239 2.66 Humpal, Trista 127 333 2.62 Aschoff, Shannon 78 196 2.51 Stelken, Ashten 117 272 2.32 Brazda, Danielle 125 288 2.30 Belzung, Kristin 128 148 1.16 May, Stephanie 128 4 0.03 Dietz, Patricia 128 2 0.02 Bakker, Brittany 128 1 0.01 Schmitz, Melissa 25 0 0.00 Varley, Courtney 5 0 0.00 therror lowa 128 1940 15.16	Name G K KPG E Rowen, Laura 128 457 3.57 168 Sampson, Amy 90 239 2.66 121 Humpal, Trista 127 333 2.62 117 Aschoff, Shannon 78 196 2.51 54 Stelken, Ashten 117 272 2.32 106 Brazda, Danielle 125 288 2.30 117 Belzung, Kristin 128 148 1.16 44 May, Stephanie 128 4 0.03 4 Dietz, Patricia 128 4 0.03 4 Dietz, Patricia 128 2 0.02 6 Bakker, Brittany 128 1 0.01 7 Schmitz, Melissa 25 0 0.00 3 Varley, Courtney 5 0 0.00 0	ATTACK D. Name G K KPG E TA Rowen, Laura Sampson, Amy 90 239 2.66 121 710 Humpal, Trista Aschoff, Shannon Stelken, Ashten Brazda, Danielle Belzung, Kristin May, Stephanie Dietz, Patricia Sampson, Amy 128 1940 15.16 747 4953	ATTACK Name G K KPG E TA Pct Rowen, Laura 128 457 3.57 168 1274 227 Sampson, Amy 90 239 2.66 121 710 .166 Humpal, Trista 127 333 2.62 117 742 .291 Aschoff, Shannon 78 196 2.51 54 502 .283 Stelken, Ashten 117 272 2.32 106 661 .251 Brazda, Danielle 125 288 2.30 117 655 .261 Belzung, Kristin 128 148 1.16 44 324 .321 May, Stephanie 128 4 0.03 4 26 .000 Dietz, Patricia 128 2 0.02 6 29 .138 Bakker, Brittany 128 1 0.01 7 21 .286 Schmitz, Melissa Varley, Courtney 5 0 0.00 3 9 .333 Varley, Courtney 5 0 0.00 0 0 0.000 am orthern lowa 128 1940 15.16 747 4953 .241	ATTACK SET D. Name G K KPG E TA Pct A Rowen, Laura 128 457 3.57 168 1274 .227 56 Sampson, Amy 90 239 2.66 121 710 .166 14 Humpal, Trista 127 333 2.62 117 742 .291 15 Aschoff, Shannon 78 196 2.51 54 502 .283 7 Stelken, Ashten 117 272 2.32 106 661 .251 33 Brazda, Danielle 125 288 2.30 117 655 .261 9 Belzung, Kristin 128 148 1.16 44 324 .321 1514 May, Stephanie 128 4 0.03 4 26 .000 59 Dietz, Patricia 128 2 0.02 6 29 .138 28 Bakker, Brittany 128 1 0.01 7 21 .286 47 Schmitz, Melissa Varley, Courtney 5 0 0.00 3 9 .333 2 Varley, Courtney 5 0 0.00 0 0 0.000 0 Dietzer Triber I 1000 1516 747 4953 .241 1784	ATTACK SET SERVE D. Name G K KPG E TA Pct A APG Rowen, Laura 128 457 3.57 168 1274 .227 56 0.44 Sampson, Amy 90 239 2.66 121 710 .166 14 0.16 Humpal, Trista 127 333 2.62 117 742 .291 15 0.12 Aschoff, Shannon 78 196 2.51 54 502 .283 7 0.09 Stelken, Ashten 117 272 2.32 106 661 .251 33 0.28 Brazda, Danielle 125 288 2.30 117 655 .261 9 0.07 Belzung, Kristin 128 148 1.16 44 324 .321 1514 11.83 May, Stephanie 128 4 0.03 4 26 .000 59 0.46 Dietz, Patricia 128 2 0.02 6 29 .138 28 0.22 Bakker, Brittany 128 1 0.01 7 21 .286 47 0.37 Schmitz, Melissa 25 0 0.00 3 9 .333 2 0.08 Varley, Courtney 5 0 0.00 0 0 0.000 0 0.000 am Orthern lowa 128 1940 15.16 747 4953 .241 1784 13.94	ATTACK SET SERVE D. Name G K KPG E TA Pct APG SA Rowen, Laura 128 457 3.57 168 1274 227 56 0.44 47 Sampson, Amy 90 239 2.66 121 710 .166 14 0.16 1 Humpal, Trista 127 333 2.62 117 742 .291 15 0.12 22 Aschoff, Shannon 78 196 2.51 54 502 .283 7 0.09 0 Stelken, Ashten 117 272 2.32 106 661 .251 33 0.28 0 Brazda, Danielle 125 288 2.30 117 655 .261 9 0.07 3 Belzung, Kristin 128 148 1.16 44 324 .321 1514 11.83 51 May, Stephanie 128 4 0.03 4 26 .000 59 0.46 38 Dietz, Patricia 128 2 0.02 6 29 .138 28 0.22 21 Bakker, Brittany 128 1 0.01 7 21 .286 47 0.37 33 Schmitz, Melissa 25 0 0.00 3 9 .333 2 0.08 0 Varley, Courtney 5 0 0.00 0 0 0.00 0 0.00 1 am Drthern lowa 128 1940 15.16 747 4953 .241 1784 13.94 217	ATTACK SET SERVE DIG D. Name G K KPG E TA Pct A APG SA SE Rowen, Laura 128 457 3.57 168 1274 .227 56 0.44 47 30 Sampson, Amy 90 239 2.66 121 710 .166 14 0.16 1 0 Humpal, Trista 127 333 2.62 117 742 .291 15 0.12 22 31 Aschoff, Shannon 78 196 2.51 54 502 .283 7 0.09 0 1 Stelken, Ashten 117 272 2.32 106 661 .251 33 0.28 0 2 Brazda, Danielle 125 288 2.30 117 655 .261 9 0.07 3 8 Belzung, Kristin 128 148 1.16 44 324 .321 1514 11.83 51 38 May, Stephanie 128 4 0.03 4 26 0.00 59 0.46 38 31 Dietz, Patricia 128 2 0.02 6 29 -138 28 0.22 21 17 Bakker, Brittany 128 1 0.01 7 21 -286 47 0.37 33 20 Schmitz, Melissa 25 0 0.00 3 9333 2 0.08 0 2 Varley, Courtney 5 0 0.00 0 0 0.00 0 0.00 1 2 am Orthern lowa 128 1940 15.16 747 4953 .241 1784 13.94 217 182	ATTACK SET SERVE DIG Name G K KPG E TA Pct A APG SA SE SA/G Rowen, Laura 128 457 3.57 168 1274 .227 56 0.44 47 30 0.37 Sampson, Amy 90 239 2.66 121 710 166 14 0.16 1 0 0.01 Humpal, Trista 127 333 2.62 117 742 .291 15 0.12 22 31 0.17 Aschoff, Shannon 78 196 2.51 54 502 2.83 7 0.09 0 1 0.00 Stelken, Ashten 117 272 2.32 106 661 251 33 0.28 0 2 0.00 Brazda, Danielle 125 288 2.30 117 655 261 9 0.07 3 8 0.02 Belzung, Kristin 128 148 1.16 44 324 .321 1514 11.83 51 38 0.40 May, Stephanie 128 4 0.03 4 26 .000 59 0.46 38 31 0.30 Dietz, Patricia 128 2 0.02 6 29 .138 28 0.22 21 17 0.16 Bakker, Brittany 128 1 0.01 7 21 .286 47 0.37 33 20 0.26 Schmitz, Melissa 25 0 0.00 3 9 .333 2 0.00 1 2 0.00 Varley, Courtney 5 0 0.00 0 0 0.00 0 0.00 1 2 0.20 There in them lowa 128 1940 15.16 747 4953 .241 1784 13.94 217 182 1.70	ATTACK SET SERVE DIG BLO D. Name G K KPG E TA Pct A APG SA SE SA/G RE Rowen, Laura 128 457 3.57 168 1274 .227 56 0.44 47 30 0.37 62 Sampson, Amy 90 239 2.66 121 710 .166 14 0.16 1 0 0.01 2 Humpal, Trista 127 333 2.62 117 742 .291 15 0.12 22 31 0.17 0 Aschoff, Shannon 78 196 2.51 54 502 .283 7 0.09 0 1 0.00 5 Stelken, Ashten 117 272 2.32 106 661 .251 33 0.28 0 2 0.00 4 Brazda, Danielle 125 288 2.30 117 655 .261 9 0.07 3 8 0.02 3 Belzung, Kristin 128 148 1.16 44 324 .321 1514 11.83 51 38 0.40 3 May, Stephanie 128 4 0.03 4 26 0.00 59 0.46 38 31 0.30 52 Dietz, Patricia 128 2 0.02 6 29 .138 28 0.22 21 17 0.16 22 Bakker, Brittany 128 1 0.01 7 21 .286 47 0.37 33 20 0.26 16 Schmitz, Melissa 25 0 0.00 3 9 .333 2 0.08 0 2 0.00 4 Varley, Courtney 5 0 0.00 0 0 0.00 0 0.00 1 2 0.20 0 am 14 Orthern lowa 128 1940 15.16 747 4953 .241 1784 13.94 217 182 1.70 187	ATTACK SET SERVE DIG BLOCKING BLOCKING BROWEN, Laura 128 457 3.57 168 1274 .227 56 0.44 47 30 0.37 62 387 Sampson, Amy 90 239 2.66 121 710 166 14 0.16 1 0 0.01 2 57 Humpal, Trista 127 333 2.62 117 742 .291 15 0.12 22 31 0.17 0 84 Aschoff, Shannon 78 196 2.51 54 502 .283 7 0.09 0 1 0.00 5 27 Stelken, Ashten 117 272 2.32 106 661 .251 33 0.28 0 2 0.00 4 44 Brazda, Danielle 125 288 2.30 117 655 .261 9 0.07 3 8 0.02 3 34 Belzung, Kristin 128 148 1.16 44 324 .321 1514 11.83 51 38 0.40 3 295 May, Stephanie 128 4 0.03 4 26 0.00 59 0.46 38 31 0.30 52 521 Dietz, Patricia 128 2 0.02 6 29138 28 0.22 21 17 0.16 22 313 Bakker, Brittany 128 1 0.01 7 21286 47 0.37 33 20 0.26 16 228 Schmitz, Melissa 25 0 0.00 3 9333 2 0.08 0 2 0.00 4 14 Varley, Courtney 5 0 0.00 0 0 0.00 0 0.00 1 2 0.20 0 2 am 14 brithern lowa 128 1940 15.16 747 4953 .241 1784 13.94 217 182 1.70 187 2007	Name G K KPG E TA Pct A APG SA SE SA/G RE DIG DPG	Name G K KPG E TA Pct A APG SA SE SA/G RE DIG DPG BS	Name G K KPG E TA Pct A APG SA SE SA/G RE DIG DPG BS BA Rowen, Laura 128 457 3.57 168 1274 .227 56 0.44 47 30 0.37 62 387 3.02 10 117 Sampson, Amy 90 239 2.66 121 710 1.66 14 0.16 1 0 0.01 2 57 0.63 5 39 Humpal, Trista 127 333 2.62 117 742 .291 15 0.12 22 31 0.17 0 84 0.66 24 163 Aschoff, Shannon 78 196 2.51 54 502 2.83 7 0.09 0 1 0.00 5 27 0.35 4 43 Stelken, Ashten 117 272 2.32 106 661 251 33 0.28 0 2 0.00 4 44 0.38 4 109 Brazda, Danielle 125 288 2.30 117 655 2.61 9 0.07 3 8 0.02 3 34 0.27 20 173 Belzung, Kristin 128 148 1.16 44 324 321 1514 11.83 51 38 0.40 3 295 2.30 1 65 May, Stephanie 128 4 0.03 4 26 0.00 59 0.46 38 31 0.30 52 521 4.07 0 0 Dietz, Patricia 128 2 0.02 6 29 1.38 28 0.22 21 17 0.16 22 313 2.45 0 0 Bakker, Brittany 128 1 0.01 7 21 -286 47 0.37 33 20 0.26 16 228 1.78 0 0 Schmitz, Melissa 25 0 0.00 3 9 -333 2 0.08 0 2 0.00 4 14 0.56 0 0 Varley, Courtney 5 0 0.00 0 0 0.00 0 0.00 1 2 0.20 0 2 0.40 0 0 Varley, Courtney 5 0 0.00 0 0 0.00 0 0.00 1 2 0.20 0 2 0.40 0 0 Varley, Courtney 5 15.16 747 4953 .241 1784 13.94 217 182 1.70 187 2007 15.68 68 709	D. Name G K KPG E TA Pct A APG SA SE SA/G RE DIG DPG BS BA TB Rowen, Laura 128 457 3.57 168 1274 227 56 0.44 47 30 0.37 62 387 3.02 10 117 127 Sampson, Amy 90 239 2.66 121 710 1.66 14 0.16 1 0 0.01 2 57 0.63 5 39 44 Humpal, Trista 127 333 2.62 117 742 291 15 0.12 22 31 0.17 0 84 0.66 24 163 187 Aschoff, Shannon 78 196 2.51 54 502 283 7 0.09 0 1 0.00 5 27 0.35 4 43 47 Stelken, Ashten 117 272 2.32 106 661 251 33 0.28 0 2 0.00 4 44 0.38 4 109 113 Brazda, Danielle 125 288 2.30 117 655 2.61 9 0.07 3 8 0.02 3 34 0.27 20 173 193 Belzung, Kristin 128 148 1.16 44 324 321 1514 11.83 51 38 0.40 3 295 2.30 1 65 66 May, Stephanie 128 4 0.03 4 26 0.00 59 0.46 38 31 0.30 52 521 4.07 0 0 0 D Dietz, Patricia 128 2 0.02 6 29 1.38 28 0.22 21 17 0.16 22 313 2.45 0 0 0 D Bakker, Brittany 128 1 0.01 7 21 -286 47 0.37 33 20 0.26 16 228 1.78 0 0 0 D Schmitz, Melissa 25 0 0.00 3 9 -333 2 0.08 0 2 0.00 4 14 0.56 0 0 0 D Schmitz, Melissa 25 0 0.00 0 0 0.00 0 0.00 1 2 0.00 1 2 0.20 0 2 0.40 0 0 0 0 C 0 0 0 0 0 0 0 0 0 0 0 0 0 0	D. Name G K KPG E TA Pct A APG SA SE SA/G RE DIG DPG BS BA TB BPG Rowen, Laura 128 457 3.57 168 1274 227 56 0.44 47 30 0.37 62 387 3.02 10 117 127 0.99 Sampson, Amy 90 239 2.66 121 710 1.66 14 0.16 1 0 0.01 2 57 0.63 5 39 44 0.49 Humpal, Trista 127 333 2.62 117 742 291 15 0.12 22 31 0.17 0 84 0.66 24 163 187 1.47 Aschoff, Shannon 78 196 2.51 54 502 283 7 0.09 0 1 0.00 5 27 0.35 4 43 47 0.60 Stelken, Ashten 117 272 2.32 106 661 251 33 0.28 0 2 0.00 4 44 0.38 4 109 113 0.97 Brazda, Danielle 125 288 2.30 117 655 261 9 0.07 3 8 0.02 3 34 0.27 20 173 193 1.54 Belzung, Kristin 128 148 1.16 44 324 321 1514 11.83 51 38 0.40 3 295 2.30 1 65 66 0.52 May, Stephanie 128 4 0.03 4 26 0.00 59 0.46 38 31 0.30 52 521 4.07 0 0 0 0.00 Dietz, Patricia 128 2 0.02 6 29 1.38 28 0.22 21 17 0.16 22 313 2.45 0 0 0 0 0.00 Schmitz, Melissa 25 0 0.00 3 9 -333 2 0.08 0 2 0.00 4 14 0.56 0 0 0 0 0.00 Schmitz, Melissa 25 0 0.00 3 9 -333 2 0.08 0 2 0.00 4 14 0.56 0 0 0 0 0.00 Condamn.	ATTACK SET SERVE DIG BLOCKING NAME G K KPG E TA Pct A APG SA SE SA/G RE DIG DPG BS BA TB BPG BE Rowen, Laura 128 457 3.57 168 1274 227 56 0.44 47 30 0.37 62 387 3.02 10 117 127 0.99 14 Sampson, Amy 90 239 2.66 121 710 .166 14 0.16 1 0 0.01 2 57 0.63 5 39 44 0.49 5 Humpal, Trista 127 333 2.62 117 742 291 15 0.12 22 31 0.17 0 84 0.66 24 163 187 1.47 8 Aschoff, Shannon 78 196 2.51 54 502 283 7 0.09 0 1 0.00 5 27 0.35 4 43 47 0.60 6 Stelken, Ashten 117 272 2.32 106 661 251 33 0.28 0 2 0.00 4 44 0.38 4 109 113 0.97 17 Brazda, Danielle 125 288 2.30 117 655 261 9 0.07 3 8 0.02 3 34 0.27 20 173 193 1.54 17 Belzung, Kristin 128 148 1.16 44 324 321 1514 11.83 51 38 0.40 3 295 2.30 1 65 66 0.52 11 May, Stephanie 128 4 0.03 4 26 0.00 59 0.46 38 31 0.30 52 521 4.07 0 0 0 0 0.00 0 Dietz, Patricia 128 2 0.02 6 29 1.38 28 0.22 21 17 0.16 22 313 2.45 0 0 0 0 0.00 0 Bakker, Brittany 128 1 0.01 7 21 -286 47 0.37 33 20 0.26 16 228 1.78 0 0 0 0 0 0.00 0 Schmitz, Melissa 25 0 0.00 3 9 -333 2 0.08 0 2 0.00 4 14 0.56 0 0 0 0 0 0.00 0 Schmitz, Melissa 25 0 0.00 0 0 0.00 0 0.00 1 2 0.00 1 2 0.00 15.66 68 709 422.5 3.30 79 Tothern lowa 128 1940 15.16 747 4953 241 1784 13.94 217 182 1.70 187 2007 15.68 68 709 422.5 3.30 79	Name G K KPG E TA Pct A APG SA SE SA/G RE DIG DPG BS BA TB BPG BE BHE Rowen, Laura 128 457 3.57 168 1274 227 56 0.44 47 30 0.37 62 387 3.02 10 117 127 0.99 14 6 Sampson, Amy 90 239 2.66 121 710 1.66 14 0.16 1 0 0.01 2 57 0.63 5 39 44 0.49 5 4 Humpal, Trista 127 333 2.62 117 742 2.91 15 0.12 22 31 0.17 0 84 0.66 24 163 187 1.47 8 3 Aschoff, Shannon 78 196 2.51 54 502 2.83 7 0.09 0 1 0.00 5 27 0.35 4 43 47 0.60 6 1 Stelken, Ashten 117 272 2.32 106 661 2.51 33 0.28 0 2 0.00 4 44 0.38 4 109 113 0.97 17 3 Brazda, Danielle 125 288 2.30 117 655 261 9 0.07 3 8 0.02 3 34 0.27 20 173 193 1.54 17 4 Belzung, Kristin 128 148 1.16 44 324 3.21 1514 11.83 51 38 0.40 3 295 2.30 1 65 66 0.52 11 45 May, Stephanie 128 4 0.03 4 26 0.00 59 0.46 38 31 0.30 52 521 4.07 0 0 0 0 0 0.00 0 0 0 0 0 0 0 0 0 0 0



			ATTAC	CK		SET		SERVE		DIG		BLO	CKING	3							
lo. Name	G	K	KPG	E	TA	Pct	A	APG	SA	SE	SA/G	RE	DIG	DPG	BS	BA	TB	BPG	BE	BHE	Points
Rowen, Laura	61	214	3.51	88	608	.207	21	0.34	21	13	0.34	19	199	3.26	7	63	70	1.15	7	2	273.5
3 Humpal, Trista	61	176	2.89	53	373	.330	7	0.11	13	13	0.21	0	51	0.84	14	74	88	1.44	5	2	240.0
4 Aschoff, Shannon	42	118	2.81	31	297	293	2	0.05	0	1	0.00	4	20	0.48	2	18	20	0.48	5	1	129.0
1 Sampson, Amy	30	76	2.53	31	211	.213	7	0.23	0	0	0.00	1	20	0.67	4	11	15	0.50	2	1	85.5
Stelken, Ashten	60	143	2.38	48	330	.288	18	0.30	0	0	0.00	2	22	0.37	2	67	69	1.15	9	1	178.5
8 Brazda, Danielle	60	136	2.27	48	296	.297	4	0.07	0	0	0.00	1	17	0.28	10	94	104	1.73	7	0	193.0
Belzung, Kristin	61	74	1.21	22	159	.327	733	12.02	24	21	0.39	0	126	2.07	0	26	26	0.43	6	22	111.0
O Dietz, Patricia	61	2	0.03	3	17	059	17	0.28	6	6	0.10	8	162	2.66	0	0	0	0.00	0	1	8.0
May, Stephanie	61	2	0.03	3	17	059	33	0.54	15	10	0.25	25	263	4.31	0	0	0	0.00	0	0	17.0
Bakker, Brittany	61	1	0.02	1	8	.000	20	0.33	19	9	0.31	8	112	1.84	0	0	0	0.00	0	4	20.0
9 Schmitz, Melissa	15	0	0.00	3	5	600	2	0.13	0	0	0.00	3	9	0.60	0	0	0	0.00	1	0	0.0
Varley, Courtney	4	0	0.00	0	0	.000	0	0.00	1	2	0.25	0	2	0.50	0	0	0	0.00	0	0	1.0
eam												8									
lorthern lowa	61	942	15.44	331	2321	.263	864	14.16	99	75	1.62	79	1004	16.46	39	353	215.5	3.53	42	34	1256.5
pponents	61	819	13.43	498	2552	.126	761	12.48	79	115	1.30	99	908	14.89	30	170	115.0	1.89	31	36	1013.0

	Date	Opponent		Score		Score-by-game	Overall	Conf	Time	Attend
	08/25/06	vs Albany	W	3-1		27-30,30-23,30-19,30-21	1-0	0-0		1717
	08/25/06	at #16 Purdue		0-3	L	32-34,21-30,23-30	1-1	0-0	1:50	1717
	08/26/06	vs Clemson	W	3-2		36-38,30-15,30-21,29-31,15-13	2-1	0-0	2:24	1818
	08/30/06	at Iowa State		1-3	L	19-30,30-28,23-30,23-30	2-2	0-0	1:39	2225
	09/01/06	vs Georgia State	W	3-0		30-26,30-25,30-20	3-2	0-0	1:17	100
	09/01/06	vs Mississippi State	W	3-0		30-28,30-26,30-26	4-2	0-0	1:22	103
	09/02/06	vs Georgia	W	3-0		30-19,30-26,30-16	5-2	0-0	1:17	102
	09/02/06	at Georgia Tech		2-3	L	30-24,27-30,22-30,30-17,8-15	5-3	0-0	1:58	407
	09/08/06	KANSAS STATE		1-3	L	27-30,27-30,30-28,29-31	5-4	0-0	2:03	1650
	09/09/06	ALABAMA	W	3-2		32-34,27-30,30-13,30-24,15-11	6-4	0-0	2:25	1042
	09/09/06	#23 NOTRE DAME	W	3-2		30-28,20-30,32-34,30-20,15-11	7-4	0-0	2:17	1248
	09/13/06	vs Minnesota		1-3	L	16-30,22-30,30-25,21-30	7-5	0-0	1:47	1250
*	09/16/06	at Bradley	W	3-0		30-22,30-24,30-20	8-5	1-0	1:21	487
	09/17/06	NORTH DAKOTA STATE	W	3-0		30-24,30-21,30-27	9-5	1-0	1:27	1109
*	09/22/06	at Wichita State		0-3	L	13-30,27-30,20-30	9-6	1-1	1:27	3326
*	09/23/06	at Missouri State	W	3-2		26-30,25-30,30-16,30-22,15-13	10-6	2-1	2:23	987
*	09/29/06	EVANSVILLE	W	3-0		30-13,30-19,30-24	11-6	3-1	1:19	1018
*	09/30/06	SOUTHERN ILLINOIS	W	3-0		30-20,30-16,30-18	12-6	4-1	1:15	873
*	10/06/06	at Creighton	W	3-2		23-30,30-22,22-30,30-22,15-13	13-6	5-1	2:14	1319
*	10/07/06	at Drake	W	3-0		30-26,30-20,30-24	14-6	6-1	1:23	458
*	10/13/06	INDIANA STATE	W	3-0		30-16,30-16,31-29	15-6	7-1	1:20	1077
*	10/14/06	ILLINOIS STATE	W	3-0		30-25,30-24,30-24	16-6	8-1	1:32	1523
*	10/20/06	MISSOURI STATE	W	3-1		30-16,30-26,18-30,30-19	17-6	9-1	1:46	2052
*	10/21/06	WICHITA STATE		1-3	L	29-31,30-28,22-30,20-30	17-7	9-2	1:59	2052
*	10/27/06	at Southern Illinois	W	3-0		30-13,30-25,30-21	18-7	10-2	1:29	187
*	10/28/06	at Evansville	W	3-0		30-24,30-17,30-28	19-7	11-2	1:25	217
*	11/03/06	DRAKE	W	3-0		30-11,30-13,30-22	20-7	12-2	1:08	1312
*	11/04/06	CREIGHTON	W	3-0		30-23,30-23,30-27	21-7	13-2	1:25	2052
	11/07/06	WESTERN ILLINOIS	W	3-0		30-17,30-17,30-18	22-7	13-2	1:06	1379
*	11/10/06	at Indiana State	W	3-0		30-10,30-18,30-20	23-7	14-2	1:20	119
*	11/12/06	at Illinois State	W	3-1		34-36,30-26,30-19,30-26	24-7	15-2	2:01	1715
*	11/18/06	BRADLEY	W	3-0		30-25,30-16,30-24	25-7	16-2	1:16	5522
	11/24/06	vs Creighton	W	3-0		30-28,33-31,30-24	26-7	16-2	1:36	200
	11/25/06	vs Missouri State	W	3-0		30-26,30-24,30-19	27-7	16-2	1:36	412
	12/01/06	vs Winthrop	W	3-1		27-30,30-27,30-23,30-28	28-7	16-2	2:00	4178
	12/02/06	at #1 Nebraska		0-3	L	16-30,16-30,14-30	28-8	16-2	1:15	4094

TEAM RECORD	
	W-L
Overall	
Conference	
Home	12-2
Away	8-5
Neutral	8-1
3 Games	19-3
4 Games	4-4
5 Games	5-1

	/	ATTEN	DANCE
Attend	Dates	Total	Average
Total	36	51047	1418
Home	14	23909	1708
Away	13	17258	1328
Neutral	9	9880	1098



2006 MVC STATS

HITTINGP			E			Team	G	No.	Avg/
Team	G	K	E	Total	Pct.	1. Creighton	116	1908	16.45
1. UNI	128	1941	747	4954	.241	2. Wichita State	115	1747	15.19
2. Wichita State	115	1747	633	4980	.224	3. UNI	128	1941	15.16
3. Missouri State	127	1907	877	5290	.195	4. Illinois State	117	1765	15.09
4. Creighton	116	1908	894	5210	.195	5. Missouri State	127	1907	15.02
5. Illinois State	117	1765	817	5212	.182	6. Evansville	119	1676	14.08
6. Evansville	119	1676	830	5133	.165	7. Bradley	104	1435	13.80
7. Southern Illinois	99	1290	650	4236	.151	8. Southern Illinois	99	1290	13.03
8. Bradley	104	1435	762	4492	.150	9. Drake	99	1246	12.59
9. Indiana State	102	1215	764	4016	.112	10. Indiana State	102	1215	11.91
10. Drake	99	1246	805	4172	.106	To. Indiana otato	102	1210	11.51
						BLOCKS			
OPPONEN					E	Team	G	Solo	Asst.
Team	G	K	E	Total	Pct.	1. UNI	128	68	709
1. Missouri State	127	1603	969	5187	.122	2. Missouri State	127	57	674
2. Creighton	116	1438	792	4804	.134	3. Creighton	116	70	475
3. Wichita State	115	1542	852	4984	.138	4. Southern Illinois	99	70	374
I. UNI	128	1805	955	5241	.162	5. Illinois State	117	34	491
5. Illinois State	117	1651	809	5159	.163	6. Evansville	119	70	421
6. Evansville	119	1742	804	5134	.183	7. Wichita State	115	46	438
7. Southern Illinois	99	1519	713	4296	.188	8. Bradley	104	35	327
B. Bradley	104	1598	696	4525	.199	9. Indiana State	102	52	269
9. Drake	99	1459	612	3945	.215	10. Drake	99	50	218
0. Indiana State	102	1624	642	4260	.231	TO. DIGKO	33	30	210
						SERVICE	CES		
ASSISTS						Team	G	No.	Avg/0
Team .	G	No.	Avg/G			1. Wichita State	115	224	1.95
I. Creighton	116	1747	15.06			2. UNI	128	217	1.70
2. Illinois State	117	1640	14.02			3. Creighton	116	184	1.59
3. Missouri State	127	1771	13.94			4. Southern Illinois	99	148	1.49
I. UNI	128	1784	13.94			5. Illinois State	117	174	1.49
5. Wichita State	115	1589	13.82			6. Drake	99	141	1.42
6. Evansville	119	1552	13.04			7. Missouri State	127	178	1.40
. Bradley	104	1330	12.79			8. Indiana State	102	124	1.22
B. Southern Illinois	99	1175	11.87			9. Bradley	104	125	1.20
). Drake	99	1147	11.59			10. Evansville	119	133	
O. Indiana State	102	1122	11.00			IU. EVAIISVIIIE	119	133	1.12
						DIGS			

1. Wichita State

2. Illinois State

5. Southern Illinois 99

7. Missouri State

8. Indiana State

3. Creighton

4. Evansville

6. Bradley

9. Drake

10. UNI

115

117

116

119

104

127

102

99

128

2291

2291

2253

2187

1793

1871

2234

1726

1574

2007

19.92

19.58

19.42

18.38

18.11

17.99

17.59

16.92

15.90

15.68

Total

422.5

394.0

307.5

257.0

279.5

280.5

265.0

198.5

186.5

159.0

Avg/G

3.30

3.10

2.65

2.60

2.39

2.36

2.30

1.91

1.83

1.61

INDIVIDUAL -				S			
HITTING PERC	Yr.	I A G E	= Kil	lo E	rrs	Total	Pct.
1. Stephanie Tokarz, WSU	Fr.	105	26		63	612	335
2. Shanda Harper, MSU	Fr.	124	33	_	05	757	.301
	Sr.	99	32		106	744	293
3. Johannah Yutzy, SIU 4. Trista Humpal, UNI	Sr.	127	33		117	741	.290
		-					100000
5. Kelly Goc, CU	Jr.	111	43	1	37	1050	.286
6. Shannon Aschoff, UN		80	19		54	503	.284
7. Kari Staehlin, ILS	Jr.	115	41		50	985	.266
8. Danielle Brazda, UNI	Jr.	125	28	700	17	655	.261
9. Ashten Stelken, UNI	So.	117	27		06	661	.251
10. M.C. Richmond, ILS	So.	116	36	7 1	41	918	.246
KILLS							
Player	Yr.	G	No.	Avg	/G		
1. Sara Lungren, WSU	Jr.	114	467	4.10			
2. Kelly Goc, CU	Jr.	111	437	3.94			
3. Erin O'Connor, MSU	Sr.	124	458	3.69			
4. Kari Staehlin, ILS	Jr.	115	412	3.58			
5. Amanda Cvejdlik, CU	So.	116	415	3.58			
6. Kelly Niemeyer, BU	Sr.	87	310	3.56			
7. Laura Rowen, UNI	Jr.	128	456	3.56			
8. Amber DeBroux, BU	Sr.	102	361	3.54			
9. Jessica Houts, CU	So.	116	386	3.33			
	_						

ASSISTS				
Player	Yr.	G	No.	Avg/G
1. Korie Lebeda, CU	So.	116	1,484	12.79
2. Erin Lindsey, ILS	So.	117	1,399	11.96
3. Abby Harsh, WSU	Jr.	111	1,320	11.89
4. Katelyn Panzau, MSU	Jr.	127	1,502	11.83
5. Kristin Belzung, UNI	Jr.	128	1,513	11.82
6. Whitney Nichols, INS	So.	76	755	9.93
7. Sam Black, BU	So.	96	825	8.59
8. Erika Bartruff, SIU	So.	84	672	8.00
9. Holly Marita, SIU	Sr.	52	374	7.19
10. Chelsea Lauersdorf, DU	Fr.	116	698	6.02

Sr.

99

324

3.27

10. Johannah Yutzy, SIU

SERVICE ACES						
Player	Yr.	G	No.	Avg/G		
1. Sara Lungren, WSU	Jr.	114	49	0.43		
2. Kristin Belzung, UNI	Jr.	128	51	0.40		
3. Amanda Cvejdlik, CU	So.	116	45	0.39		
4. Laura Rowen, UNI	Jr.	128	47	0.37		
5. Holly Marita, SIU	Sr.	52	18	0.35		
6. Angela Jakubov, WSU	So.	115	36	0.31		
7. Sam Black, BU	So.	96	29	0.30		
8. Katelyn Panzau, MSU	Jr.	127	38	0.30		
9. Stephanie May, UNI	Sr.	128	38	0.30		
10. Stephanie Meyer, INS	So.	92	27	0.29		
BLOCKS						
Player	Yr.	G	Solo	Asst.	Total	Avg/G
1. Danielle Brazda, UNI	Jr.	125	20	173	193.0	1.54
2. Trista Humpal, UNI	Sr.	127	24	163	187.0	1.47
3. Sara Lansing, MSU	Sr.	127	10	167	177.0	1.39
4. Shanda Harper, MSU	Fr.	124	10	156	166.0	1.34
5. Chandra Roberson, SIU	Fr.	99	26	105	131.0	1.32
6. Jessica Houts, CU	So.	116	23	123	146.0	1.26
7. Kerry Sylvester, UE	So.	116	21	111	132.0	1.14
8. Katie Seyller, ILS	Fr.	88	6	94	100.0	1.14
9. Katelyn Panzau, MSU	Jr.	127	10	127	137.0	1.08
10. Stephanie Tokarz, WSU	Fr.	105	16	95	111.0	1.06
DIGS						

Yr.

So.

Jr.

Sr.

G

99

116

127

No.

569

634

654

Avg/G

5.75

5.47

5.15



Player

1. Kristy Elswick, SIU

2. Julie Walroth, UE

3. Adeanna McAfee, MSU

2006 MVC STATS

HITTING PE	G		Kills	Errs	Total	Pct.
1. UNI	61		942	331	2321	.263
2. Wichita State	64		970	356	2811	.218
3. Missouri State	68		1042	468	2849	.201
4. Illinois State	65		1026	457	2993	.190
5. Creighton	67		1109	546	3087	.182
6. Bradley	59		818	423	2620	.151
7. Evansville	66		915	492	2955	.143
8. Southern Illinois	64		809	420	2842	.137
9. Indiana State	60		694	454	2355	.102
10. Drake	60		741	520	2598	.085
OPPONEN	тн	П	INGP	FRCE	NITAG	iF.
Team	G		Kills	Errs	Total	Pct.
1. Missouri State	68		830	499	2763	.120
2. UNI	61		819	498	2552	.126
3. Creighton	67		816	454	2851	.127
4. Illinois State	65		891	486	2980	.136
5. Wichita State	64		889	492	2864	.139
6. Evansville	66		960	450	2916	.175
7. Bradley	59		933	417	2671	.193
8. Southern Illinois	64		1042	441	2882	.209
9. Drake	60		906	360	2430	.225
10. Indiana State	60		980	370	2522	.242
ASSISTS						
Team		G	No.	Avg/G		
1. Creighton		67	1027	15.33		
2. Illinois State		65	957	14.72		
3. Missouri State		68	966	14.21		
4. UNI		61	864	14.16		
5. Wichita State		64	885	13.83		
6. Evansville		66	860	13.03		
7. Bradley		59	7.66	12.98		
8. Southern Illinois		64	740	11.56		
9. Drake		60	678	11.30		

60

10. Indiana State

652

10.87

VILLO				
KILLS	G	No.	A (C	
Team		No.	Avg/G	
1. Creighton	67	1109	16.55	
2. Illinois State	65	1026	15.78	
3. UNI	61	942	15.44	
4. Missouri State	68	1042	15.32	
5. Wichita State	64	970	15.16	
6. Bradley	59	818	13.86	
7. Evansville	66	915	13.86	
8. Southern Illinois	64	809	12.64	
9. Drake	60	741	12.35	
10. Indiana State	60	694	11.57	
BLOCKS				
Team	G	Solo	Asst	Total
1. UNI	61	39	353	215.5
2. Missouri State	68	28	348	202.0
3. Creighton	67	34	268	168.0
4. Illinois State	65	21	277	159.5
5. Evansville	66	37	242	158.0
6. Wichita State	64	21	264	153.0
7. Southern Illinois	64	45	210	150.0
8. Bradley	59	21	208	125.0
9. Indiana State	60	33	154	110.0
10. Drake	60	29	122	90.0
SERVICE			27 12	
Team	G	No.	Avg/G	
Team 1. Wichita State	G 64	132	2.06	
Team	G			
Team 1. Wichita State 2. Creighton 3. UNI	G 64	132	2.06	
Team 1. Wichita State 2. Creighton	G 64 67	132 116	2.06 1.73	
Team 1. Wichita State 2. Creighton 3. UNI	G 64 67 61	132 116 99	2.06 1.73 1.62	
Team 1. Wichita State 2. Creighton 3. UNI 4. Southern Illinois	G 64 67 61 64	132 116 99 99	2.06 1.73 1.62 1.55	
Team 1. Wichita State 2. Creighton 3. UNI 4. Southern Illinois 5. Missouri State	G 64 67 61 64 68	132 116 99 99 104	2.06 1.73 1.62 1.55 1.53	
Team 1. Wichita State 2. Creighton 3. UNI 4. Southern Illinois 5. Missouri State 6. Illinois State	G 64 67 61 64 68 65	132 116 99 99 104 97	2.06 1.73 1.62 1.55 1.53 1.49	
Team 1. Wichita State 2. Creighton 3. UNI 4. Southern Illinois 5. Missouri State 6. Illinois State 7. Drake	64 67 61 64 68 65 60	132 116 99 99 104 97 73	2.06 1.73 1.62 1.55 1.53 1.49 1.22	
Team 1. Wichita State 2. Creighton 3. UNI 4. Southern Illinois 5. Missouri State 6. Illinois State 7. Drake 8. Indiana State	G 64 67 61 64 68 65 60 60	132 116 99 99 104 97 73 70	2.06 1.73 1.62 1.55 1.53 1.49 1.22 1.17	
Team 1. Wichita State 2. Creighton 3. UNI 4. Southern Illinois 5. Missouri State 6. Illinois State 7. Drake 8. Indiana State 9. Evansville	G 64 67 61 64 68 65 60 60 66	132 116 99 99 104 97 73 70 71	2.06 1.73 1.62 1.55 1.53 1.49 1.22 1.17	
Team 1. Wichita State 2. Creighton 3. UNI 4. Southern Illinois 5. Missouri State 6. Illinois State 7. Drake 8. Indiana State 9. Evansville 10. Bradley	G 64 67 61 64 68 65 60 60 66	132 116 99 99 104 97 73 70 71 63	2.06 1.73 1.62 1.55 1.53 1.49 1.22 1.17 1.08	
Team 1. Wichita State 2. Creighton 3. UNI 4. Southern Illinois 5. Missouri State 6. Illinois State 7. Drake 8. Indiana State 9. Evansville 10. Bradley	G 64 67 61 64 68 65 60 60 66 59	132 116 99 99 104 97 73 70 71 63	2.06 1.73 1.62 1.55 1.53 1.49 1.22 1.17 1.08 1.07	
Team 1. Wichita State 2. Creighton 3. UNI 4. Southern Illinois 5. Missouri State 6. Illinois State 7. Drake 8. Indiana State 9. Evansville 10. Bradley DIGS Team 1. Illinois State	G 64 67 61 64 68 65 60 60 66 59	132 116 99 99 104 97 73 70 71 63	2.06 1.73 1.62 1.55 1.53 1.49 1.22 1.17 1.08 1.07	
Team 1. Wichita State 2. Creighton 3. UNI 4. Southern Illinois 5. Missouri State 6. Illinois State 7. Drake 8. Indiana State 9. Evansville 10. Bradley DIGS Team 1. Illinois State 2. Creighton	G 64 67 61 64 68 65 60 60 66 59 G 65 67	132 116 99 99 104 97 73 70 71 63 No. 1358 1386	2.06 1.73 1.62 1.55 1.53 1.49 1.22 1.17 1.08 1.07	
Team 1. Wichita State 2. Creighton 3. UNI 4. Southern Illinois 5. Missouri State 6. Illinois State 7. Drake 8. Indiana State 9. Evansville 10. Bradley DIGS Team 1. Illinois State 2. Creighton 3. Wichita State	G 64 67 61 64 68 65 60 60 66 59 G 65 67 64	132 116 99 99 104 97 73 70 71 63 No. 1358 1386 1308	2.06 1.73 1.62 1.55 1.53 1.49 1.22 1.17 1.08 1.07 Avg/G 20.89 20.69 20.44	
Team 1. Wichita State 2. Creighton 3. UNI 4. Southern Illinois 5. Missouri State 6. Illinois State 7. Drake 8. Indiana State 9. Evansville 10. Bradley DIGS Team 1. Illinois State 2. Creighton 3. Wichita State 4. Evansville	G 64 67 61 64 68 65 60 60 66 59 G 65 67 64 66	132 116 99 99 104 97 73 70 71 63 No. 1358 1386 1308 1276	2.06 1.73 1.62 1.55 1.53 1.49 1.22 1.17 1.08 1.07 Avg/G 20.89 20.69 20.44 19.33	
Team 1. Wichita State 2. Creighton 3. UNI 4. Southern Illinois 5. Missouri State 6. Illinois State 7. Drake 8. Indiana State 9. Evansville 10. Bradley DIGS Team 1. Illinois State 2. Creighton 3. Wichita State 4. Evansville 5. Bradley	G 64 67 61 64 68 65 60 60 66 59 G 65 67 64 66 59	132 116 99 99 104 97 73 70 71 63 No. 1358 1386 1308 1276 1124	2.06 1.73 1.62 1.55 1.53 1.49 1.22 1.17 1.08 1.07 Avg/G 20.89 20.69 20.44 19.33 19.05	
Team 1. Wichita State 2. Creighton 3. UNI 4. Southern Illinois 5. Missouri State 6. Illinois State 7. Drake 8. Indiana State 9. Evansville 10. Bradley DIGS Team 1. Illinois State 2. Creighton 3. Wichita State 4. Evansville 5. Bradley 6. Southern Illinois	G 64 67 61 64 68 65 60 60 66 59 G 65 67 64 66 59 64	132 116 99 99 104 97 73 70 71 63 No. 1358 1386 1308 1276 1124 1214	2.06 1.73 1.62 1.55 1.53 1.49 1.22 1.17 1.08 1.07 Avg/G 20.89 20.69 20.44 19.33 19.05 18.97	
Team 1. Wichita State 2. Creighton 3. UNI 4. Southern Illinois 5. Missouri State 6. Illinois State 7. Drake 8. Indiana State 9. Evansville 10. Bradley DIGS Team 1. Illinois State 2. Creighton 3. Wichita State 4. Evansville 5. Bradley 6. Southern Illinois 7. Missouri State	G 64 67 61 64 68 65 60 60 66 59 G 65 67 64 66 59 64	132 116 99 99 104 97 73 70 71 63 No. 1358 1386 1308 1276 1124 1214 1237	2.06 1.73 1.62 1.55 1.53 1.49 1.22 1.17 1.08 1.07 Avg/G 20.89 20.69 20.44 19.33 19.05 18.97 18.19	
Team 1. Wichita State 2. Creighton 3. UNI 4. Southern Illinois 5. Missouri State 6. Illinois State 7. Drake 8. Indiana State 9. Evansville 10. Bradley DIGS Team 1. Illinois State 2. Creighton 3. Wichita State 4. Evansville 5. Bradley 6. Southern Illinois 7. Missouri State 8. Indiana State	G 64 67 61 64 68 65 60 66 59 64 68 60 60	132 116 99 99 104 97 73 70 71 63 No. 1358 1386 1308 1276 1124 1214 1237 1013	2.06 1.73 1.62 1.55 1.53 1.49 1.22 1.17 1.08 1.07 Avg/G 20.89 20.69 20.44 19.33 19.05 18.97 18.19 16.88	
Team 1. Wichita State 2. Creighton 3. UNI 4. Southern Illinois 5. Missouri State 6. Illinois State 7. Drake 8. Indiana State 9. Evansville 10. Bradley DIGS Team 1. Illinois State 2. Creighton 3. Wichita State 4. Evansville 5. Bradley 6. Southern Illinois 7. Missouri State	G 64 67 61 64 68 65 60 60 66 59 G 65 67 64 66 59 64	132 116 99 99 104 97 73 70 71 63 No. 1358 1386 1308 1276 1124 1214 1237	2.06 1.73 1.62 1.55 1.53 1.49 1.22 1.17 1.08 1.07 Avg/G 20.89 20.69 20.44 19.33 19.05 18.97 18.19	

Avg/G

3.53

2.97

2.51

2.45

2.39

2.39

2.34

2.12

1.83

1.50

INDIVIDUAL — (CON	EF	RENC	EMA	ТСНЕ	S
HITTING PERC				_		
Player	Yr.	G	Kills		Total	Pct.
1. Trista Humpal, UNI	Sr. Fr.	61	176 141	53	373	.330
 Stephanie Tokarz, WSU Danielle Brazda, UNI 	Jr.	56 60	136	40	330 296	.306 . 297
4. Shannon Aschoff, UNI	Fr.	42	118	31	297	.293
5. Shanda Harper, MSU	Fr.	68	179	60	410	.290
6. Ashten Stelken, UNI	So.	60	143	48	330	.288
7. Angela Jakubov, WSU	So.	64	154	31	437	.281
8. Kelly Goc, CU	Jr.	67	266	86	647	.278
9. Johannah Yutzy, SIU	Sr.	64	207	66	511	276
10. Kari Staehlin, ILS	Jr.	64	231	82	556	268
To: Nati Otaoiiiii, iEO	01.	0.	201	02	000	.200
KILLS						
Player	Yr.		G	No.	Avg/	'G
1. Kelly Goc, CU	Jr.		67	266	3.97	
2. Sara Lungren, WSU	Jr.		64	242	3.78	
3. Erin O'Connor, MSU	Sr.		65	239	3.68	
4. Jessica Houts, CU	So.		67	246	3.67	
5. Kari Staehlin, ILS	Jr.		64	231	3.61	
6. Amanda Cvejdlik, CU	So.		67	237	3.54	
7. Laura Rowen, UNI	Jr.		61	214	3.51	
8. Amber DeBroux, BU	Sr.		59	205	3.47	
9. Kelly Niemeyer, BU	Sr.		49	167	3.41	
10. Lindley McDavid, ILS	Sr.		63	211	3.35	
ASSISTS						
Player	Yr.	G	No.	Avg/G		
1. Korie Lebeda, CU	So.	67	888	13.25		
2. Erin Lindsey, ILS	So.	65	801	12.32		
3. Katelyn Panzau, MSU	Jr.	68	824	12.12		
4. Kristin Belzung, UNI	Jr.	61	733	12.02		
5. Abby Harsh, WSU	Jr.	64	750	11.72		
6. Whitney Nichols, INS	Fr.	38	376	9.89		
7.0 01 1 011	0		470	0.00		

So.

Fr.

So.

Sr.

Yr.

Jr.

So.

Jr.

Jr.

Sr.

Fr.

Jr.

So.

Jr.

Jr.

55

43

50

42

G

64

67

68

61

42

64

61

64

67

64

478

323

364

301

No.

33

34

29

24

16

24

21

22

22

21

8.69

7.51

7.28

7.17

Avg/G

0.52

0.51

0.43

0.39

0.38

0.38

0.34

0.34

0.33

0.33

7. Sam Black, BU

9. Erika Bartruff, SIU

10. Holly Marita, SIU

1. Sara Lungren, WSU

2. Amanda Cvejdlik, CU

3. Katelyn Panzau, MSU

4. Kristin Belzung, UNI

6. Melissa Granville, WSU

7. Laura Rowen, UNI

10. Kari Staehlin, ILS

8. Angela Jakubov, WSU

5. Holly Marita, SIU

9. Kelly Goc, CU

Player

8. Chelsea Lauersdorf, DU

SERVICE ACES





BLOCKS						
Player	Yr.	G	Solo	Asst	Total	Avg/G
1. Danielle Brazda, UNI	Jr.	60	10	94	104.0	1.73
2. Sara Lansing, MSU	Sr.	68	6	103	109.0	1.60
3. Trista Humpal, UNI	Sr.	61	14	74	88.0	1.44
4. Chandra Roberson, SIU	Fr.	64	18	64	82.0	1.28
5. Kerry Sylvester, UE	So.	66	9	71	80.0	1.21
6. Jessica Houts, CU	So.	67	10	70	80.0	1.19
7. Ashten Stelken, UNI	So.	60	2	67	69.0	1.15
8. Amy McFarland, BU	Sr.	47	7	47	54.0	1.15
9. Laura Rowen, UNI	Jr.	61	7	63	70.0	1.15
10. Katie Seyller, ILS	Fr.	59	4	62	66.0	1.12
DIGS						
Player	Yr.	G	- 1	Vo.	Avg/G	
1. Kristy Elswick, SIU	So.	64	3	382	5.97	
2 Julia Walroth LIE	le.	cc	,	76	E 70	

DIGS				
Player	Yr.	G	No.	Avg/G
1. Kristy Elswick, SIU	So.	64	382	5.97
2. Julie Walroth, UE	Jr.	66	376	5.70
3. Kristy Cox, INS	So.	60	333	5.55
4. Adeana McAfee, MSU	Sr.	68	368	5.41
5. Kasey Mollerus, ILS	Fr.	65	343	5.28
6. Katie Mehal, CU	Jr.	67	317	4.73
7. Jennifer Bohan, BU	Sr.	53	234	4.42
8. Kelly Broussard, WSU	So.	64	282	4.41
9. Stephanie May, UNI	Sr.	61	263	4.31
10. Abby Baumann, CU	Jr.	67	277	4.13

2006 MVC STATS

INDIVIDUAL MATCH HIGHS FITTING PERCENTAGE (K-E-TA) 750 (161-20) 750 (161-							
Total Communication							
17.27 16.9-0.27 Anne Tesgardin, UE at Drake 9.16-06 A39 (89-12-06) UNI vs. Drake 11-3-06 A58 (12-1-16) Kari Stabelini, Lis at Drake 10-26-06 A10 (498-103) Wickins State vs. UMKC 9.1-06 A56 (13-1-18) Amanda Moore, WSU vs. Rodaley 9.2-3-06 A39 (498-103) Wickins State vs. UMKC 10-3-06 A38 (55-16-101) Creighton at Florida Atlantic 8-26-06 A10 (498-103) Wickins State vs. Wicki						(K-E-TA)	
10-28-06 3-106 3						-	
867 (13-1-18) Amanda Monre, WSU vs. Bradley 9-23-06 380 (49-8-105) Wichita State at UMKC 10-3-06 826-06 10-3-0		The state of the s					
Sept Company Sept							
KILLS K—TA 32 (321-173) Eve Johnson, Du at Southern Illinois 11-18-06 82 (88-27-216) Linux Roven, UNI vs. Alabama 94-06 80 (88-27-216) Unit vs. Clemson 92-06 10-27-06 80 (88-27-216) Unit vs. Clemson 92-06 10-27-06 80 (88-27-216) Unit vs. Clemson 92-06 10-27-06 10-2							
Section Sect	.650 (14-1-20)	M.C. Richmond, ILS vs. Indiana State	11-3-06	.386 (55-16	6-101) Creighton at Florida Atla	ntic	8-26-06
Section Sect	KILLEIK	E-TA)		VILLE	(VETA)		
27 (27-10-72) Kelly Niemeyer, BU vs. Western Illinois 91-06 82 (82-37-247) Evansvilla et Butler 92-06 10-27-08 26 (28-2-82) Laura Rowen, UNI vs. Alabama 93-06 10-13-06 10-20-08 10-13-06 10-20-08 10-20-			11_18_06				9.26.06
27 (27-11-57) Jessica Houts, CU vs. Illinois State 10-27-06 80 (80-32-250 Missouri State vs. Wichita State 10-27-06 10-13-06 10							
26 (262-542) Laura Rowen, UNI vs. Alabama 9-9-06 80 (80.39-218) Creighton at Wichita State 10-3-06 10-20-06 11-18-06 79 (79-48-238) Evanswille at Indiana State 10-20-06 10-2						ta State	
15/25/9-54 Jessica Houts, CU at Evanswille 11-18-06 8-31-							
TOTAL ATTEMPTS [K-E-TA] Saturgen, WSU at North Carolina 9-9-06 256 [80-43-250] Wichita State at North Carolina 9-9-06 257 [76-27-257] Wichita State at Worth Carolina 9-9-06 258 [80-43-250] Wichita State at Wichita State 10-27-06 257 [76-27-257] Wichita State at Wichita State 10-27-06 248 [74-39-249] Wichita State at Wichita State 10-27-06 248 [74-39-249] Wichita State 11-4-06 248 [74-39-249] Wichita State 10-13-06 248 [74-39-249] Wichita State Wichita State 11-4-06 248 [74-39-249] Wichita State Wichita State 11-4-06 248 [74-39-249] Wichita State 10-13-06 248 [74-39-249] Wichita State Wichita State 11-4-06 248 [74-39-249] Wichita State Wichita State 10-13-06 248 [74-39-249] Wichita State Wichita State 10-27-06 258 [74-39-249] Wichita State Wichita State 10-27-06 258 [74-39-249] Wichita State Wichita State Wichita State 10-27-06 259 [74-39-249] Wichita State Wichita State Wichita S							
TOTAL ATTEMPTS [K-E-TA] Sara Lungren, WSU vs. Missouri State 9-29-06 257 (76-27-257) Winhits State at North Carolina 9-9-06 249 (74-39-249) Missouri State vs. Wichita State 11-17-06 249 (83-49-246) Evansville 9-2-06 249				70 (70 102	eso, Evanovino at maiana ota		10 20 00
26 24-7-82 Sara Lungren, WSU vs. Missouri State 9-29-06 250 (80-42-250) Missouri State vs. Wichita State 10-27-06 249 (74-39-249) Illinois State at w. Wichita State 11-7-06 249 (74-39-249) Illinois State at w. Wichita State 11-7-06 249 (74-39-249) Illinois State at w. Wichita State 11-7-06 249 (74-39-249) Illinois State at w. Wichita State 11-7-06 249 (74-39-249) Illinois State at w. Wichita State 11-4-06 249 (83-49-246) Evansville at Wichita State 11-4-06 249 (83-49-246)				TOTAL	ATTEMPTS (K-E	-TA]	
1-17-06 1-17							9-9-06
247 (82-37-247) Evansville at Butler 9-2-06 246 (63-49-246) Evansville at Wichita State 9-2-06 11-4-06 246 (63-49-246) Evansville at Wichita State 1-14-06 247 (82-37-247) Evansville at Wichita State 10-13-06 246 (63-49-246) Evansville 11-14-06 247 (82-37-247) Evansville at Wichita State 10-13-06 247 (82-37-247) Evansville at Wichita State 10-13-06 248 (63-49-246) Evansville 11-14-06 248 (63-49-246) 248 (6			9-29-06	250 (80-43-	-250) Missouri State vs. Wichi	ta State	10-27-06
17-4-06 246 (63-49-246) Evansville at Wichita State 11-4-06 246 (63-49-246) Evansville at Wichita State 11-4-06 247 (19-18-72) Eva Johnson, DU at Evansville 11-17-06 248 (63-49-246) Evansville at Wichita State 10-13-06 248 (63-49-246) Evansville at Wichita State 11-14-06 248 (63-49-246) 249 (63	75 (20-2-75)	Angela Jakubov, WSU at North Carolina	9-9-06	249 (74-39-	-249) Illinois State at Wichita	State	11-17-06
72 (19-13-72)			11-18-06				9-2-06
ASSISTS Amber DeBroux, BU at Rice 9-9-06 ASSISTS 79 Creighton at Wichita State 10-13-06 8-26-06 11-18-06 75 Missouri State at Wichita State 11-24-06 11-18-06 75 Missouri State at Wichita State 11-24-06 11-18-				246 (63-49-	-246) Evansville at Wichita Sta	ite	11-4-06
ASSISTS 79 Creighton at Wichita State 10-13-06 8-26-06 11-18-06				ACCIC	eTC		
Norie Lebeda, CU at Evansville	72 (16-13-72)	Amber DeBroux, BU at Rice	9-9-06			10 12 06	
71 Korie Lebeda, CU at Evansville Abby Harsh, WSU at North Carolina 9.9-06 Kristin Belzung, UNI vs. Clemson Korie Lebeda, CU vs. Illinois State 10-28-06 Korie Lebeda, CU vs. Illinois State 10-28-06 Korie Lebeda, CU vs. Illinois State 10-28-06 Kristin Belzung, UNI vs. Clemson Korie Lebeda, CU vs. Illinois State 10-28-06 Korie Lebeda, CU vs. Illinois State 10-28-06 Erin Lindsey, ILS vs. UNI 11-12-06 Erin Lindsey, ILS at UT-San Antonio 9-1-06 Wichita State at Wichita State 10-27-06 123 Wichita State vs. Wichita State 11-17-06 124 Wichita State vs. Wichita State 11-18-06 125 Missouri State vs. Wichita State 11-17-06 126 Wissouri State vs. Wichita State 11-17-06 127-06 128 Wichita State vs. Wichita State 11-18-06 129 Wichita State vs. Wichita State 11-18-06 120 Creighton at Evansville 11-18-06 120 Wichita State vs. Evansville 11-18-06 120 Wichita State vs. Evansville 11-4-06 120 Wichita State vs. Evansville 11-18-06 120 Wichita State vs. Wichita State 120 Wichita State vs. Wichita State 120 Wichita State vs. Wichita State	ACCICTO						
Abby Harsh, WSU at North Carolina 99-06 75 Creighton at Evansville 11-18-06 11-18-06 10-27-06			11 10 00				
Kristin Belzung, UMI vs. Clemson 10-13-06 10-28-				1			
Risting Belzung, UNI vs. Clemson 8-26-06							
Note Lebeda, CÜ vs. Illinois State 10-28-06 130 Illinois State at Wichita State 11-17-06 130 Illinois State at Wichita State 11-17-06 130 Illinois State at Wichita State 10-27-06 120 Wichita State 10-27-06 121 Wichita State 10-27-06 122 Wichita State 11-17-06 123 Wichita State 10-27-06 124 Wichita State 10-27-06 125 Wichita State 10-27-06 126 Wichita State 10-27-06 127 Wichita State 10-27-06 128 Wichita State 10-27-06 129 Wichita State 10-27-06 129 Wichita State 10-27-06 129 Wichita State 10-27-06 129 Wichita State 10-27-06 130 Wichita State 10-2				70 1411330	our state vs. vvicinta state	10-27-00	
13				DIGS			
125 Missouri State vs. Wichita State 10-27-06 123 Wichita State vs. Illinois State 11-17-06 123 Wichita State vs. Illinois State 11-17-06 124 Wichita State vs. Illinois State 11-17-06 124 Wichita State vs. Illinois State 11-18-06 125 Wichita State vs. Illinois State 11-18-06 126 Wichita State vs. Illinois State 11-18-06 126 Wichita State vs. Vorthern Illinois 11-18-06 126 Wichita State vs. Vorthern Illinois 11-4-06 126 Wichita State vs. Vorthern Illinois 10-27-06 126 Wichita State vs. Vorthern Illinois 10-27-06 127 Wichita State vs. Vorthern Illinois 10-27-06 128 Wichita State vs. Indiana State 11-18-06 128 Wichita State vs. Vorthern Illinois 10-27-06 128 Wichita State vs. Bradley 10-28-06 128 Vichita State vs. Bradle				130 Illinoi	s State at Wichita State	11-17-06	
123 Wichita State vs. Illinois State 11-17-06				125 Misso	ouri State vs. Wichita State		
Melissa Granville, WSU at North Carolina 9-9-06 120 Creighton at Evansville 11-18-06 11-4-06 120 Wichita State vs. Evansville 11-4-06 11-4-06 120 Wichita State vs. Northern Illinois 10-27-06 13 Creighton vs. Drake 9-22-06 13 Creighton vs. Drake 9-22-06 14 Wissouri State vs. Bradley 9-22-06 12 Wichita State vs. Bradley 9-22-06 12 Wichita State vs. Indiana State 11-18-06 12 Southern Illinois vs. Bradley 10-28-06 12 Southern Illinois vs. Bradley 10-28-06 12 Southern Illinois vs. Bradley 10-28-06 13 Creighton at Indiana State 10-21-06 14 Wichita State vs. Indiana State 10-21-06 14 Southern Illinois vs. Bradley 10-28-06 15 Drake at UMKC 11-08-06 12 Drake at UMKC 11-08-06 12 Drake at UMKC 11-08-06 12 Drake at UMKC 11-08-06 13 Urichita State vs. Bradley 9-23-06 14 Urichita State vs. Bradley 9-23-06 15 Urichita State vs. Bradley 10	04 LIII LIIIUS	ey, its at 01-3ail Antonio	3-1-00	123 Wich	ita State vs. Illinois State	11-17-06	
Melissa Granville, WSU at North Carolina 9-9-06 120 Creighton at Evansville 11-18-06 11-18-06 120 Wichita State vs. Evansville 11-18-06 11-18-06 120 Wichita State vs. Evansville 11-18-06 120 Wichita State vs. Northern Illinois state vs. Drake 9-22-06 130 Creighton vs. Drake 9-22-06 120 Missouri State vs. Indiana State 11-18-06 11-18-06 12-19-06 12-19-06 12-19-06 12-19-06 12-19-06 12-19-06 12-19-06 12-19-06 12-19-06 130 Creighton 10-18-06 130 Creighton 130 Creighton 130 UNI vs. Bradley 9-23-06 130 UNI vs. Alabama 9-9-06 130 UNI vs. Bradley 9-23-06 130 UNI vs. Bradley 9	DIGS			121 Wichi	ita State at North Carolina	9-9-06	
38 Adeana McAfee, MSU vs. Wichita State 10-27-06 120 Wichita State vs. Evansville 11-4-06 11-4-06 120 Wichita State vs. Evansville 11-4-06 120 Wichita State vs. Northern Illinois 10-27-06 130 Creighton vs. Drake 9-22-06 130 Creighton vs. Drake 9-22-06 130 Creighton vs. Drake 9-22-06 130 Creighton vs. Bradley 9-22-06 130 Wichita State vs. Bradley 9-22-06 130 Wichita State vs. Indiana State 11-18-06 130 Wichita State vs. Bradley 10-28-06 130 Wichita State vs. Bradley 10-28-06 130 Wichita State vs. Bradley 9-30-06 130 Wichita State vs. Bradley 9-23-06 130 Wichita State vs. Bradley 9-23-06 130 Wichita State vs. Bradley 9-23-06 130 Wichita State vs. Bradley 9-30-06 130		Granville, WSU at North Carolina	9-9-06	120 Creigl	hton at Evansville	11-18-06	
Second S				120 Wich	ita State vs. Evansville	11-4-06	
Second S	37 Kelly Brou	issard, WSU at Missouri State	10-27-06				
13 Creighton vs. Drake 9-22-06 14 Missouri State vs. Bradley 9-22-06 15 Missouri State vs. Bradley 9-22-06 16 Missouri State vs. Indiana State 9-16-06 17 (1-11) Sara Lansing, MSU at Indiana State 9-16-06 18 (1-12) Sara Lansing, MSU vs. Wichita State 10-27-06 19 Chandra Roberson, SIU vs. Bradley 10-28-06 10 Clark at UMKC 11-08-06 11 (1-10) Danielle Brazda, UNI at Georgia 9-2-06 11 (0-11) Danielle Brazda, UNI at Bradley 9-16-06 12 Southern Illinois at Indiana State 10-21-06 13 Creighton vs. Drake 9-22-06 14 Wichita State vs. Indiana State 11-18-06 15 Southern Illinois vs. Bradley 10-28-06 16 Drake at UMKC 11-08-06 17 Creighton at Indiana State 9-30-06 18 Outleast Victorial State 9-16-06 19 Outleast Victorial State 9-16-06 10 Outleast Victorial State 9-16-06 11 Outleast Victorial State 9-16-06 12 Wichita State vs. Bradley 9-23-06 13 Creighton vs. Drake 9-22-06 14 Wichita State vs. Indiana State 10-21-06 15 Outleast Victorial State 9-30-06 16 Outleast Victorial State 9-30-06 17 Outleast Victorial State 9-30-06 18 Outleast Victorial State 9-23-06 18 Outleast Victorial State 9-23-06 18 Outleast Victorial State 9-23-06 19 Outleast Victorial State 9-23-06 10 Outleast Victorial State 9-23-06 10 Outleast Victorial State 9-23-06 10 Outleast Victorial State 9-23-06 11 Outleast Victorial State 9-23-06 12 Outleast Victorial State 9-23-06 19 Outleast Victorial State 9-23-06 19 Outleast Victorial State 9-23-06 10 Outleast Victorial State 9-23-06 10 Outleast Victorial State 9-23-06 17 Outleast Victorial State 9-23-06 18 Outleast Victorial State 9-23-06 19 Outleast Victorial State 9-23-06 19 Outleast Victorial State 9-23-06 10 Outleast Victorial State 9-23-06 10 Outleast	37 Kristy Cox	, INS at Oakland					
12 Missouri State vs. Bradley 9-22-06	37 Adeana M	AcAfee, MSU at Wichita State	9-29-06				
13							
12							
12 (0-12) Sara Lansing, MSU vs. Wichita State 10-27-06 12 Southern Illinois vs. Bradley 10-28-06 11-08-06 12 Drake at UMKC 11-08-06 11-08-06 12 Drake at UMKC 11-08-06 13 Drake at UMKC 11-08-06 14 Drake at UMKC 11-08-06 15 Drake at UMKC 11-08-06 16 Drake at UMKC 11-08-06 17 Drake at UMKC 11-08-06 18 Drake at UMKC 11-08-06 12 Drake at UMKC 11-08-06 12 Southern Illinois at Evansville 10-12-06 10-12-06 12 Wichita State vs. Bradley 9-23-06 12 Wichita State vs. Bradley 9-23-06 13-06 13-06 Drake at UMKC 11-08-06 13-06 Drake at UMKC 13-06 Drake at UMKC 13-							
11 (2-9) Chandra Roberson, SIU vs. Bradley 10-28-06 12 Drake at UMKC 11-08-06 11 (1-10) Danielle Brazda, UNI at Georgia 9-2-06 12 Creighton at Indiana State 9-30-06 10-12-06 11 (0-11) Sara Lansing, MSU at Illinois State 9-17-06 12 Wichita State vs. Bradley 9-23-06 11-10-06							
11 (1-10) Danielle Brazda, UNI at Georgia 9-2-06 12 Creighton at Indiana State 9-30-06 10-12-06 11 (0-11) Sara Lansing, MSU at Illinois State 9-17-06 12 Wichita State vs. Bradley 9-23-06 11-10-06 12 Wichita State vs. Bradley 9-23-06 13-10-06 14-10-06 15-10-							
11 (0-11)							
11 (0-11) Sara Lansing, MSU at Illinois State 9-17-06 11 (0-11) Sara Lansing, MSU at Creighton 12 Wichita State vs. Bradley 9-23-06 BLOCKS 20.0 Missouri State at Creighton 11-10-06 19.0 UNI vs. Alabama 9-9-06 19.0 Missouri State at Indiana State 9-16-06 19.0 UNI at Creighton 10-6-06 19.0 UNI at Missouri State 9-23-06 19.0 UNI at Missouri Sta				-			
11 (0-11) Sara Lansing, MSU at Creighton 11-10-06 20.0 Missouri State at Creighton 11-10-06 19.0 UNI vs. Alabama 9-9-06 19.0 Missouri State at Indiana State 9-16-06 19.0 UNI at Creighton 10-6-06 18.0 UNI at Missouri State 9-23-06	-11						
20.0 Missouri State at Creighton 11-10-06 19.0 UNI vs. Alabama 9-9-06 19.0 Missouri State at Indiana State 9-16-06 19.0 UNI at Creighton 10-6-06 18.0 UNI at Missouri State 9-23-06				12 VVICII	ita state vs. Diadicy	3-23-00	
20.0 Missouri State at Creighton 11-10-06 19.0 UNI vs. Alabama 9-9-06 19.0 Missouri State at Indiana State 9-16-06 19.0 UNI at Creighton 10-6-06 18.0 UNI at Missouri State 9-23-06	11 (0-11)	Sala Lansing, IVISO at Creighton	11-10-00	BLOC	KS		
19.0 UNI vs. Alabama 9-9-06 19.0 Missouri State at Indiana State 9-16-06 19.0 UNI at Creighton 10-6-06 18.0 UNI at Missouri State 9-23-06						1	11-10-06
19.0 Missouri State at Indiana State 9-16-06 19.0 UNI at Creighton 10-6-06 18.0 UNI at Missouri State 9-23-06					9		
19.0 UNI at Creighton 10-6-06 18.0 UNI at Missouri State 9-23-06				19.0	Missouri State at Indiana S	tate	
				19.0	UNI at Creighton		10-6-06
18.0 Missouri State vs. Northwestern State 9-2-06				18.0			
				18.0	Missouri State vs. Northwe	estern State	9-2-06

RECORDS

.39 .40 .41

.42

Career Leaders..

Season Leaders...... Single-Match Leaders..... Yearly Leaders.....

Team Season Match Records ..

CAREER LEADERS

KILLS

1,779 Molly O'Brien (2000-03)

1,720 Kate Galer (1993-96)

1.611 Bobbi Becker (1986-89)

1.439 Kim Kester (1999-2002)

1,360 Alex Auker (1997-2000)

1,272 Kim McCaffrey (1997, 99-2001)

1,226 Maryellen McCann (1984-87)

1,220 Rachael Tink (2002-04)

1,133 Shari Vermeer (2001-04)

1,111 Lisa Meeker (1983-86)



KILL AVERAGE

(min. 1,000 attempts)

4.35 Kate Galer (1993-96)

3.71 Molly O'Brien (2000-03)

3.52 Rachael Tink (2002-04)

3.49 Kim Kester (1999-2002)

3.41 Bobbi Becker (1986-89)

3.28 Alex Auker (1997-2000)

3.25 Laura Rowen (2004-present)

3.16 Kim McCaffrey (1997, 99-2001)

Natalie Walters (1991-93) 3.13

2.93 Kerri Eich (1994, 96-98)

KILL ATTEMPTS

3,817 Kate Galer (1993-96)

3,786 Molly O'Brien (2000-03)

3,756 Bobbi Becker (1986-89)

3,753 Alex Auker (1997-00)

3,321 Kim Kester (1999-2002)

3,144 Kim McCaffrey (1997, 99-2001)

2,950 Maryellen McCann (1984-87)

2,858 Rachael Tink (2002-04)

2,812 Lisa Meeker (1983-86)

2,762 Laura Rowen (2004-present)

HITTING PERCENTAGE

(min. 1,000 attempts)

.318 Jill Arganbright (2000-03)

Molly O'Brien (2000-03) 315

.308 Chris Less (1988-91)

306 Jill Sprague (1985-88)

.302 Kara Galer (1992-95)

.301 Shari Vermeer (2001-04)

298 Jodi DeVries (1997-99) .297 Stephanie Germann (2002-05)

294 Kate Marovich (1993-96)

292 Kate Galer (1993-96)

DIGS

1,570 Stephanie May (2003-2006)

1.457 Bobbi Becker (1986-89)

1.368 Kate Galer (1993-96)

1.303 Alex Auker (1997-2000)

1,202 Mary Bernhardt (1984-87)

1.148 Miranda Weber (1999-2002)

1,025 Jill Arganbright (2000-03)

1.015 Kim McCaffrey (1997, 99-2001)

1,013 Kim Kester (1999-2002)

Molly O'Brien (2000-03)

DIGS PER GAME

(150 games min.)

3.46 Kate Galer (1993-96)

3.31 Stephanie May (2003-06)

Jill Wolf (1995-96) 3.17

3.14 Alex Auker (1997-00)

3.08 Bobbi Becker (1986-89)

2.59 Mary Bernhardt (1984-87)

2.52 Kim McCaffrey (1997, 99-01)

2.50 Kara Galer (1992-95)

2.47 Miranda Weber (1999-2002)

2.46 Kim Kester (1999-2002)

ASSISTS

6,064 Jill Arganbright (2000-03)

4,881 Shannon Perry (1996-99)

4,265 Kara Galer (1992-95)

3,977 Mary Bernhardt (1984-87)

2,816 Kristin Belzung (2004-present)

2,780 Bobbie Kreple (1987-90)

1,895 Katie Crowley (1988-91)

1,555 Erin Hirsch (2000-02, '04)

ASSISTS PER GAME

(min. 200 assists)

12.63 Jill Arganbright (2000-03)

12.08 Shannon Perry (1996-99)

11.78 Erin Hirsch (2000-02, '04)

10.94 Kara Galer (1992-95)

10.79 Kristin Belzung (2004-present)

8.57 Mary Bernhardt (1984-87)

Bobbie Kreple (1987-90) 6.39

6.07

Katie Crowley (1988-91)

SERVICE ACES

321 Dawn Meester (1989-92)

234 Bobbi Becker (1986-89)

183 Kari Warren (1983-86)

169 Mary Bernhardt (1984-87)

166 Sylvia Eder (1982-85)


149 Jill Arganbright (2000-03)

146 Maryellen McCann (1984-87)

143 Bobbie Kreple (1987-90)

141 Jill Sprague (1985-88)

128 Kate Galer (1993-96)



SERVICE ACES PER GAME

(min. 50 aces)

0.76 Dawn Meester (1989-92)

0.49 Bobbi Becker (1986-89)

0.49 Sylvia Eder (1982-85)

Jill Sprague (1985-88) 0.44

0.44 Kari Warren (1983-86)

0.43 Sandy Jensen (1983-84)

0.40 Jill Wolf (1995-96)

0.38 Katie Crowley (1988-91)

0.36 Mary Bernhardt (1984-87)

0.36 Michelle Becker (1992-95)

TOTAL BLOCKS

711 Molly O'Brien (2000-03)

550 Danielle Brazda (2004-present)

550 Holly VanHofwegen (1996-99)

536 Chris Less (1988-91)

506 Shari Vermeer (2001-04)

497 Denise Cuttell (1987-90)

468 Michelle Burvee (2000-03)

429 Trista Humpal (2003-06) 401 Carrie Shurr (1991-94)

400 Tricia Mills (1990-93)

BLOCK AVERAGE

(min. 150 games)

1.58 Danielle Brazda (2004-present)

1.48 Molly O'Brien (2000-03)

1.40 Carrie Shurr (1991-94) 1.38 Trista Humpal (2003-06)

1.38 Holly VanHofwegen (1996-99)

1.26 Chris Less (1988-91)

1.22 Jodi DeVries (1997-99)

1.11 Stephanie Germann (2002-05)

1.10 Tricia Mills (1990-93)

1.07 Shari Vermeer (2001-04)

1.07 Michelle Burvee (2000-03)

BLOCK SOLOS

90 Denise Cuttell (1987-90)

Holly VanHofwegen (1996-99)

83 Kari Warren (1983-86)

86

74 Lisa Meeker (1983-86)

73 Carrie Shurr (1991-94) 71 Jill Sprague (1985-88)

65 Tricia Mills (1990-93)

60 Chris Less (1988-91) 58 Molly O'Brien (2000-03)

57 Maryellen McCann (1984-87)

BLOCK ASSISTS

653 Molly O'Brien (2000-03)

500 Danielle Brazda (2004-present)

489 Shari Vermeer (2001-04)

476 Chris Less (1988-91)

464 Holly VanHofwegen (1996-99)

428 Michelle Burvee (2000-03)

407 Denise Cuttell (1987-90)

388 Trista Humpal (2003-06)

335 Tricia Mills (1990-93)

328 Carrie Shurr (1991-94)



POINTS

2,264.5 Molly O'Brien (2000-03)

1,975.5 Bobbi Becker (1986-89)

1.927.0 Kate Galer (1993-96)

1,704.5 Kim Kester (1999-2002)

1,614.0 Alex Auker (1997-2000)

1,521.0 Maryellen McCann (1984-87)

1,520.5 Shari Vermeer (2001-04) 1,499.0 Holly VanHofwegen (1996-99)

1,487.5 Kim McCaffrey (1997, 99-2001) 1,425.5 Rachael Tink (2002-04)

MATCHES PLAYED

138 Molly O'Brien (2000-03)

138 Jill Arganbright (2000-03)

136 Denise Cuttell (1987-90)

Bobbi Becker (1986-89) 136 135

Shari Vermeer (2001-04) 135 Miranda Weber (1999-2002)

134 Stephanie May (2003-06)

134 Michelle Burvee (2000-03) 133 Abby Lemek (2001-04)

133 Mary Bernhardt (1984-87)

Kim Kester (1999-2002)

GAMES PLAYED

129

Molly O'Brien (2000-03)

480 Jill Arganbright (2000-03)

478 Denise Cuttell (1987-90)

475 Stephanie May (2003-06) 473 Bobbi Becker (1986-89)

472 Shari Vermeer (2001-04)

464 Miranda Weber (1999-2002) 464 Mary Bernhardt (1984-87)

449 Abby Lemek (2001-04)

Lisa Meeker (1983-86)

KILI	LS	
595	Molly O'Brien	2002
535	Kate Galer	1996
534	Bobbi Becker	1989
521	Kim Kester	2002
501	Kerri Eich	1997
497	Denise Cuttell	1990
494	Maryellen McCann	1987
479	Kim Kester	2001
475	Molly O'Brien	2003
457	Laura Rowen	2006
457	Rachael Tink	2004
457	Rachael Tink	2003
457	Molly O'Brien	2001
KILI	LS PER GAME	
5.57	Kate Galer	1996


KILLS PER GAIVIE				
	5.57	Kate Galer	1996	
	4.90	Bobbi Becker	1989	
	4.77	Kerri Eich	1997	
	4.54	Molly O'Brien	2002	
	4.35	Kate Galer	1995	
	4.35	Stacy Makoben	1992	
	4.14	Denise Cuttell	1990	
	4.09	Kim Kester	2001	
	4.09	Natalie Walters	1993	
	4.04	Rachael Tink	2004	
	LUT	TINIO		

HITTING PERCENTAGE (min. 300 attempts) .393 Kara Galer 1994 2002 .360 Jill Arganbright Maryellen McCann .352 1986 .349 Molly O'Brien 2001 .346 Jill Sprague 1986 Jill Arganbright 2001 .345 Shari Vermeer .341 2003 340 Lisa Meeker 1986 .335 Molly O'Brien 2002

Jill Arganbright

2003

.333



KILLATTEMPTS				
1,274	Laura Rowen	2006		
1,233	Molly O'Brien	2002		
1,224	Kerri Eich	1997		
1,201	Kate Galer	1996		
1,199	Kim Kester	2002		
1,195	Bobbi Becker	1989		
1,135	Denise Cuttell	1990		
1,132	Rachael Tink	1132		
1,117	Maryellen McCann	1987		
1,114	Kim Kester	2001		

DIC	SS	
521	Stephanie May	2006
471	Bobbi Becker	1987
440	Stephanie May	2004
433	Mary Bernhardt	1987
413	Kim Kester	2002
398	Stephanie May	2005
395	Patricia Dietz	2005
387	Laura Rowen	2006
384	Kerri Eich	1997
379	Kim McCaffrey	2001

DIC	S PER GAN	1E
4.07	Stephanie May	2006
3.89	Stephanie May	2004
3.74	Jill Wolf	1996
3.66	Kerri Eich	1997
3.53	Kate Galer	1993
3.51	Kate Galer	1994
3.48	Natalie Walters	1993
3.48	Alex Auker	1999
3.45	Kate Galer	1995
3.43	Bobbi Becker	1989
^0	CICTO	

ASS	SISTS	
1,689	Jill Arganbright	2002
1,613	Jill Arganbright	2003
1,514	Kristin Belzung	2006
1,472	Erin Hirsch	2004
1,415	Jill Arganbright	2001
1,347	Jill Arganbright	2000
1,339	Shannon Perry	1997
1,297	Bobbie Kreple	1990
1,284	Kristin Belzung	2005
1,249	Mary Bernhardt	1987

A C	CICTO DEE	000
ASSISTS PER GAME		
(min. 1	100)	
13.11	Jill Arganbright	2003
13.03	Erin Hirsch	2004
12.89	Jill Arganbright	2002
12.75	Shannon Perry	1997
12.30	Jill Arganbright	2001
12.14	Jill Arganbright	2000
12.05	Shannon Perry	1998
11.86	Shannon Perry	1999
11.83	Kristin Belzung	2006
11.63	Shannon Perry	1996
ACI	ES	
70		

11.63	Shannon Perry	1996
ACI	ES	
104	Dawn Meester	1991
98	Dawn Meester	1992
86	Dawn Meester	1990
83	Sylvia Eder	1984
73	Maryellen McCann	1986
66	Bobbi Becker	1988
65	Bobbi Becker	1989
60	Jill Sprague	1985
59	Mary Bernhardt	1987
59	Bobbi Becker	1987

(min.	25 aces)	
1.09	Dawn Meester	1992
0.92	Dawn Meester	1991
0.76	Sylvia Eder	1984
0.71	Dawn Meester	1990
0.70	Maryellen McCann	1986
0.60	Bobbi Becker	1989
0.57	Jill Sprague	1985
0.56	Bobbi Becker	1988

TO	TAL BLOCKS	
199	Molly O'Brien	2001
193	Danielle Brazda	2006
187	Trista Humpal	2006
180	Molly O'Brien	2003
180	Jane Witt	1983
179	Danielle Brazda	2004
178	Danielle Brazda	2005
168	Chris Less	1991
166	Molly O'Brien	2002
166	Molly O'Brien	2000
	001400100	

48	Michelle Schaab	1983
36	Carrie Shurr	1993
35	Kari Warren	1986
30	Tina Parkin	1995
30	Tricia Mills	1993
30	Jane Witt	1983
29	Lisa Meeker	1986
28	Carrie Schurr	1994
27	Jill Sprague	1988
27	Maryellen McCann	1986

BL	OCK ASSIST	S
186	Molly O'Brien	2001
173	Danielle Brazda	2006
165	Danielle Brazda	2004
163	Trista Humpal	2006
162	Danielle Brazda	2005
162	Molly O'Brien	2003
158	Molly O'Brien	2002
150	Jane Witt	1983
147	Molly O'Brien	2000
147	Chris Less	1991
		200 45

BL	OCKS PER	SAME
1.70	Molly O'Brien	2001
1.65	Carrie Shurr	1994
1.65	Jane Witt	1983
1.63	Danielle Brazda	2004
1.60	Holly VanHofwegen	1998
1.57	Carrie Shurr	1993
1.56	Danielle Brazda	2005
1.54	Danielle Brazda	2006
1.52	Holly VanHofwegen	1999
1.51	Tina Parkin	1995

	SEASON CORDS
Matches	58 (1982)
Games	181 (1982)
Wins	
Losses	20 (1983)
Winning Percentage	968
	(30-1; 1999)
Winning Streak	30
(Sept.	1-Dec. 3, 1999)
Losing Streak	7
(Se	pt. 13-23, 1983)
Home Winning Stream	ık74
	Sept. 18, 2004)
Home Attendance Av	verage 1,932
	(2002)
Consecutive Games	
(Twice, last Oct. 11	
Kills Total Attempts	2,175 (2002)
Total Attempts	4,953 (2006)
Hitting Percentage	
Service Aces	
Block Solos	
Block Assists	
Team Blocks	
Digs	2,462 (1987)
Assists	1,961 (2002)

138	MES PLAYEI Bobbi Becker	1987
138	Kris Schroeder	1987
138	Shawna Hutchins	1987
138	Mary Bernhardt	1987
137	Bobbie Kreple	1987
136	Denise Cuttell	1987
134	Lauren Lawrence	1987
MA	TCHES PLAY	YED
20	Dalehi Daalaa	4007

MA	TCHES PLA	YED
39	Bobbi Becker	1987
39	Kris Schroeder	1987
39	Bobbie Kreple	1987
39	Denise Cuttell	1987
39	Shawna Hutchins	1987
39	Mary Bernhardt	1987
37	Molly O'Brien	2002
37	Jill Arganbright	2002
37	Miranda Weber	2002
37	Kim Kester	2002
37	Shari Vermeer	2002
37	Abby Lemek	2002

According to available records. Records before 1983 are incomplete.

SINGLE-MATCH LEADERS

KILLS-3 GAMES

- 27 Bobbi Becker vs. Missouri (9/15/89)
- 25 Rachael Tink vs. Western Illinois (11/9/04)
- 24 Kate Galer vs. Indiana State (10/15/95)
- 22 Molly O'Brien vs. Creighton (10/13/01)
- 21 Molly O'Brien vs. Indiana State (9/19/03)
- 21 Molly O'Brien vs. Rice (8/31/02)
- 21 Kate Galer vs. Southern Illinois (11/16/96)
- 21 Kate Galer vs. Bradley (10/20/95)

KILLS-4 GAMES

- 34 Maryellen McCann vs. Iowa (11/3/87)
- 29 Molly O'Brien vs. Creighton (9/21/02)
- 29 Kate Galer vs. Missouri State (10/30/93)
- 28 Molly O'Brien vs. UW-Milwaukee (12/6/02)
- 28 Kate Galer vs. Drake (10/11/96)
- 28 Natalie Walters vs. Missouri State (10/30/93)

KILLS-5 GAMES

- 40 Bobbi Becker vs. Illinois St. (11/11/89)
- 35 Bobbi Becker vs. Missouri State (11/18/89)
- 33 Denise Cuttell vs. lowa (11/6/90)

KILL ATTEMPTS-3 GAMES

- 50 Kim Kester vs. Creighton (10/13/01)
- 47 Rachael Tink vs. Western Illinois (11/9/04)
- 47 Natalie Walters vs. Illinois State (9/11/93)
- 46 Laura Rowen vs. Illinois State (10/14/06)
- 43 Natalie Walters vs. Eastern Illinois (9/3/93)

LATTEMPTS-4 GAMES

- 79 Kate Galer vs. Missouri State (10/30/93)
- 76 Natalie Walters vs. Illinois State (11/19/93)

KILL ATTEMPTS-5 GAMES

- 88 Bobbi Becker vs. Illinois State (11/11/89)
- 86 Bobbi Becker vs. Missouri State (11/18/89)

HITTING PERCENTAGE-3 GAMES

- (min. 10 att.)
- Shari Vermeer vs. Southern Illinois (11/6/04) .875
- 846 Kate Galer vs. Tulsa (10/2/93)
- Kim McCaffrey vs. Iowa State (9/14/99) .818
- Kara Galer vs. Drake (11/4/93) .818
- .818 Jill Sprague vs. Valparaiso (9/5/87)
- Maryellen McCann vs. .818
 - Northeast Missouri State (9/26/86)

HITTING PERCENTAGE-4 GAMES

- (min. 10 att.)
- Allison Metz vs. Drake (11/22/96) .692
- 692 Kara Galer vs. Gonzaga (9/2/94)
- Molly O'Brien at Indiana State (11/22/03) 690
- .647 Kara Galer vs. Indiana State (9/15/94)

HITTING PERCENTAGE-5 GAMES

- (min. 10 att.)
- Shannon Perry vs. Indiana State (11/7/98) .577
- Shannon Perry vs. Oregon State (9/4/99) .556
- Shari Vermeer vs. Missouri State (11/24/01) .545
- 500 Jill Arganbright vs. UW-Milwaukee (9/18/01)
- .500 Danielle Brazda at Georgia Tech (9/2/06)

ASSISTS-3 GAMES

- 58 Erin Hirsch vs. Western Illinois (11/9/04)
- 56 Jill Arganbright vs. Indiana State (11/18/00)
- Jill Arganbright vs. Missouri State (10/26/01) 54
- 53 Jill Arganbright vs. Creighton (10/13/01)
- 52 Kristin Belzung vs. Drake (11/19/05)

ASSISTS-4 GAMES

- 77 Shannon Perry vs. Missouri State (10/11/97)
- 75 Jill Arganbright vs. Creighton (10/27/00)
- Jill Arganbright vs. Drake (10/28/00) 71

ASSISTS-5 GAMES

- 74 Erin Hirsch at Notre Dame (11/16/04)
- 72 Jill Arganbright vs. Bradley (10/25/02)
- Mary Bernhardt vs. Western Illinois (9/25/87) 72
- Jill Arganbright vs. 71
 - UC-Santa Barbara (12/5/03)
- 69 Jill Arganbright vs. Missouri State (11/24/01)
- Shannon Perry vs. Southern Illinois (11/15/97) 69

SERVICE ACES-3 GAMES

- Dawn Meester vs. Indiana State (10/26/91) 10
- 10 Dawn Meester vs. Tulsa (10/2/92)

SERVICE ACES-4 GAMES

- 13 Dawn Meester vs. Winona State (11/6/91)
- 12 Dawn Meester vs. St. Ambrose (9/18/90)

SERVICE ACES-5 GAMES

- Dawn Meester vs. Iowa State (11/3/92) 10
- 7 Alex Auker vs. Minnesota (9/15/99)

TEAM MATCH RECORDS

Kills104	vs. Missouri State, 11/22/86
Total Attempts	275 vs. Baylor, 12/5/93
Hitting Percentage	
Service Aces	26 vs. Winona State, 11/6/91
Block Solos	17 vs. Bradley, 10/22/83
	and Iowa State, 11/4/86
Block Assists	52 at Creighton, 9/17/05
Total Team Blocks	28

vs. Southern Illinois, 10/18/85;

vs. Creighton, 9/17/05 Digs125 vs. Washington State, 9/11/87

Home Attendance 5,522 vs. Bradley, 11/18/06

DIGS-3 GAMES

- 25 Bobbi Becker vs. Eastern Illinois (10/30/97)
- 23 Patricia Dietz vs. Southern Illinois (9/23/05)
- 23 Sandee Brandt vs. Murray State (9/23/89)
- 22 Kris Schroeder vs. Missouri (9/15/89)
- 22 Stephanie May at Bradley (9/16/06)

DIGS-4 GAMES

- Jeni Schneckloth vs. Creighton (10/27/00) 29
- 29 Patricia Dietz vs.
 - Cal State Northridge (9/3/05)
- 29 Stephanie May at Southern Illinois (10/22/05)
- 29 Stephanie May vs. Minnesota (9/13/06)
- Kate Galer vs. Missouri State (10/30/93) 28
- Natalie Walters vs. Missouri State (11/19/93)
- 28 28 Mary Bernhardt vs. Iowa (11/6/84)

DIGS-5 GAMES

- 45 Patricia Dietz at Iowa (9/27/05)
- 39 Mary Bernhardt vs.
 - Washington State (9/11/87)
- Bobbi Becker vs. William & Mary (12/1/89) 30
- 30 Maryellen McCann vs. Western Illinois (9/25/87)

TOTAL BLOCKS-3 GAMES

- 14 Danielle Brazda vs. Illinois-Chicago (8/27/05)
- 12 Danielle Brazda vs. South Florida (9/18/04)
- 11 Danielle Brazda vs. Bradley (9/17/04)
- Danielle Brazda vs. Georgia (9/2/06) 11
- Danielle Brazda at Bradley (9/16/06) 11

TOTAL BLOCKS-4 GAMES

- 15 Molly O'Brien vs. Wichita State (11/28/03)
- 15 Trista Humpal at Creighton (9/17/05)
- Danielle Brazda at Creighton (9/27/05) 13
- Molly O'Brien vs. UTEP (9/1/01) 13
- 13 Holly VanHofwegen vs. Illinois State (11/20/99)
- Carrie Shurr vs. Wichita State (9/17/93) 13

TOTAL BLOCKS-5 GAMES

- 17 Jill Warren vs. Southern Illinois (10/18/85)
- 16 Chris Less vs. Illinois State (10/25/91)

BLOCK SOLOS-3 GAMES

- 5 Lisa Meeker vs. Western Illinois (11/15/86)
- 4 Carrie Shurr vs. Bradley (11/13/93)

BLOCK SOLOS-4 GAMES

- 8 Kari Warren vs. Iowa State (11/4/86)
- 6 Michelle Schaab vs. Loras (9/27/83)

Freshman

Kate Galer (1993)

BLOCK SOLOS-5 GAMES

7	Maryellen McCann vs.
	Missouri State (11/22/86)
144	

Michelle Schaab vs. Bradley (10/22/83)

BLOCK ASSISTS-3 GAMES

	D: 11 1.120
11	Danielle Brazda vs. South Florida (9/18/04)
11	Danielle Brazda at Bradley (9/16/06)
10	Danielle Brazda vs. Bradley (9/17/04)
10	Molly O'Brien vs. Evansville (10/25/03)
10	Molly O'Brien at Wichita State (11/9/02)
10	Molly O'Brien vs. Evansville (10/6/00)
10	Carrie Shurr vs. Southern Illinois (9/9/94)
10	Danielle Brazda vs. Georgia (9/2/06)

BLOCK ASSISTS-4 GAMES

15	Trista Humpal at Creighton (9/17/05)
13	Molly O'Brien vs. UTEP (9/1/01)
40	D 1 H D 1 HH 1 OLI 10

- Danielle Brazda vs. Illinois-Chicago (8/27/05) 12
- 12 Danielle Brazda at Creighton (9/17/05)
- 12 Molly O'Brien vs. Wichita State (11/28/03)
- Shari Vermeer vs. Wichita State (11/28/03) 12 Jodi DeVries vs. Illinois State (11/20/99) 12

BLOCK ASSISTS-5 GAMES

Kari Warren vs. Southern Illinois (10/18/85) 15 Chris Less vs. Illinois St. (10/25/91)

RECORDS BY CLASS

Kills

riesiiiiaii	330	Kale Galer (1993)
Sophomore	457	Rachael Tink (2003)
Junior	595	Molly O'Brien (2002)
Senior	535	Kate Galer (1996)
Kill Attempts		
Freshman	1,081	Alex Auker (1997)
Sophomore	1,029	Rachael Tink (2003)
Junior	1,274	Laura Rowen (2006)
Senior	1,201	Kate Galer (1996)
Hitting Percer	ntage	
(min. 300 att.)		
Freshman	.313	Jill Sprague (1985)
Conhomoro	240	Mally O'Drian (2001)

Freshman	.313	Jill Sprague (1985)
Sophomore	.349	Molly O'Brien (2001)
Junior	.393	Kara Galer (1994)
Senior	.340	Lisa Meeker (1986)

Assists		
Freshman	1,347	Jill Arganbright (2000)
Sophomore	1,415	Jill Arganbright (2001)
Junior	1,689	Jill Arganbright (2002)
Senior	1,614	Jill Arganbright (2003)

Aces

Liegilliali	00	Jili Sprayue (1903)
Sophomore	86	Dawn Meester (1990)
Junior	104	Dawn Meester (1991)
Senior	98	Dawn Meester (1992)
Dias		

Sophomore 471 Bobbi Becker (1987) Junior 398 Stephanie May (2005) Senior 521 Stephanie May (2006)

349


Block Solos		
Freshman	48	Michelle Schaab (1983)
Sophomore	26	Holly VanHofwegen (1997)
Junior	36	Carrie Shurr (1993)
Senior	35	Kari Warren (1986)

Block Assists		
Freshman	165	Danielle Brazda (2004)
Sophomore	186	Molly O'Brien (2001)
Junior	173	Danielle Brazda (2006)
Senior	163	Trista Humpal (2006)

Total Blocks		
Freshman	180	Jane Witt (1983)
Sophomore	199	Molly O'Brien (2001)
Junior	166	Molly O'Brien (2002)
Senior	180	Molly O'Brien (2003)

YEARLY RECORDS


				THE DESIGNATION OF THE PERSON	-
Kills			Hittin	g Percentage	
1983	Michelle Schaab	305	1983	Sylvia Eder	.202
1984	Sylvia Eder	251	1984	Kari Warren	.211
1985	Sylvia Eder	395	1985	Sylvia Eder	.332
1986	Lisa Meeker	382	1986	Maryellen McCann	.352
1987	Maryellen McCann	494	1987	Mary Bernhardt	.326
1988	Bobbi Becker	385	1988	Bobbi Becker	.277
1989	Bobbi Becker	534	1989	Bobbi Becker	315
1990	Denise Cuttell	497	1990	Chris Less	324
1991	Kristie Oleen	379	1991	Chris Less	.287
1992	Stacy Makoben	400	1992	Stacy Makoben	.285
1993	Natalie Walters	425	1993	Kara Galer	.283
1994	Kate Galer	396	1994	Kara Galer	.393
1995	Kate Galer	431	1995	Jill Schoeberl	320
1996	Kate Galer	535	1996	Kate Marovich	.304
1997	Kerri Eich	501	1997	Shannon Perry	.258
1998	Alexandra Auker	363	1998	Jodi DeVries	325
1999	Kim McCaffrey	380	1999	Jodi DeVries	.313
2000	Kim McCaffrey	423	2000	Jeni Schneckloth	313
2001	Kim Kester	479	2001	Molly O'Brien	.349
2002	Molly O'Brien	595	2002	Molly O'Brien	335
2003	Molly O'Brien	475	2003	Shari Vermeer	.341
2004	Rachael Tink	457	2004	Shari Vermeer	257
2005	Laura Rowen	358	2005	Stephanie Germann	.282
2006	Laura Rowen	457	2006	Kristin Belzung	321
OT WIND					



SEASON LEADERS

AS	SISTS		DIG	SS		SEI	RVICE ACES		TO	TAL BLOCKS	
1984	Mary Bernhardt	652	1983	Amy Dall	297	1983	Kari Warren	59	1983	Jane Witt	180
1985	Mary Bernhardt	987	1984	Mary Bernhardt	232	1984	Sylvia Eder	83	1984	Kari Warren	116
1986	Mary Bernhardt	1,089	1985	Lisa Meeker	300	1985	Jill Sprague	60	1985	Jill Sprague	114
1987	Mary Bernhardt	1,249	1986	Mary Bernhardt	316	1986	Maryellen McCann	73	1986	Jill Sprague	102
1988	Katie Crowley	741	1987	Bobbi Becker	471	1987	Mary Bernhardt	59	1987	Denise Cuttell	120
1989	Bobbie Kreple	1,080	1988	Bobbi Becker	345		Bobbi Becker	59	1988	Jill Sprague	102
1990	Bobbie Kreple	1,297	1989	Bobbi Becker	374	1988	Bobbi Becker	66	1989	Chris Less	132
1991	Katie Crowley	1,021	1990	Bobbie Kreple	311	1989	Bobbi Becker	65	1990	Denise Cuttell	162
1992	Kara Galer	868	1991	Kristie Oleen	283	1990	Dawn Meester	86	1991	Chris Less	168
1993	Kara Galer	1,149	1992	Stacy Makoben	223	1991	Dawn Meester	104	1992	Tricia Mills	115
1994	Kara Galer	1,134	1993	Natalie Walters	362	1992	Dawn Meester	98	1993	Carrie Shurr	119
1995	Kara Galer	1,114	1994	Kate Galer	355	1993	Natalie Walters	42	1994	Carrie Shurr	167
1996	Shannon Perry	1,116	1995	Kate Galer	342	1994	Michelle Becker	38	1995	Tina Parkin	137
1997	Shannon Perry	1,339	1996	Jill Wolf	359		Kate Galer	38	1996	Holly VanHofwegen	108
1998	Shannon Perry	1,181	1997	Kerri Eich	384	1995	Kate Marovich	55	1997	Holly VanHofwegen	125
1999	Shannon Perry	1,245	1998	Alexandra Auker	293	1996	Kate Marovich	41	1998	Holly VanHofwegen	157
2000	Jill Arganbright	1,347	1999	Alexandra Auker	365	1997	Kerri Eich	39	1999	Holly VanHofwegen	160
2001	Jill Arganbright	1,415	2000	Kim McCaffrey	324	1998	Holly VanHofwegen	30	2000	Molly O'Brien	166
2002	Jill Arganbright	1,689	2001	Kim McCaffrey	379	1999	Alexandra Auker	37	2001	Molly O'Brien	199
2003	Jill Arganbright	1,613	2002	Kim Kester	413	2000	Jill Arganbright	39	2002	Molly O'Brien	166
2004	Erin Hirsch	1,472	2003	Jessi Worrell	351	2001	Jill Arganbright	47	2003	Molly O'Brien	180
2005	Kristin Belzung	1,284	2004	Stephanie May	440	2002	Michelle Burvee	40	2004	Danielle Brazda	179
2006	Kristin Belzung	1,514	2005	Stephanie May	398	2003	Jessi Worrell	36	2005	Danielle Brazda	178
			2006	Stephanie May	521	2004	Shari Vermeer	48	2006	Danielle Brazda	193
						2005	Stephanie May	37			
						2006	Kristin Belzung	51			







Outlook	14-15
2007 Roster	16
Kristin Belzung	17
Danielle Brazda	18
Laura Rowen	19
Brittany Bakker	20
Melisaa Schmitz	21
Amy Sampson	22
Ashten Stelken	22
Kayla Grunder	23
Shannon Aschoff	23
Jessa Benson	24
Beth Discher	24
Kali Karsten	25
Sarah Oexmann	25
Ellie Blankenship	25
Michelle Burow	
Breann Payton	26
Chelsea Saunders	26

YEAR-BY-YEAR STATS/RECORDS

YEA	RLYTEA	AM STAT	TISTICS	3								
Year	M/G	K	E	TA	PCT	KPG	DIGS	AST	BS	BA	TB	SA
1983	41/126	1232	701	3834	.138	9.78	1540	**	138	284	280	284
1984	32/109	1266	687	3659	.158	11.61	1405	933	79	341	249.5	262
1985	29/105	1553	456	3772	.291	14.79	1602	1223	93	375	280.5	251
1986	33/113	1637	489	3542	.324	14.49	1755	1300	157	292	303	274
1987	39/138	1937	634	4545	.287	14.04	2462	1577	112	387	305.5	326
1988	33/117	1373	470	3445	.262	11.74	1504	1205	88	419	297.5	268
1989	31/110	1553	506	3723	.281	14.12	1650	1277	65	438	284	252
1990	33/121	1764	646	4428	.253	14.58	1886	1470	72	565	354.5	274
1991	31/113	1450	601	3833	.222	12.83	1441	1207	72	472	308	287
1992	26/92	1175	485	3118	.221	12.77	1137	968	59	428	273	227
1993	30/104	1638	615	4139	.247	15.75	1732	1373	109	396	307	203
1994	30/101	1572	514	3490	.303	15.56	1486	1268	82	451	307.5	180
1995	31/99	1542	531	3535	.286	15.58	1510	1242	87	454	314	254
1996	28/96	1479	564	3613	.253	15.41	1398	1208	50	374	237	202
1997	27/105	1747	834	4597	.199	16.64	1887	1463	87	403	288.5	147
1998	28/98	1569	620	3765	.252	16.01	1468	1336	63	447	286.5	170
1999	31/105	1673	630	4115	.253	15.93	1644	1463	65	550	340	199
2000	34/111	1738	664	4329	.248	15.66	1804	1535	56	547	329.5	183
2001	33/117	1914	687	4349	.282	16.36	1744	1716	38	612	344	223
2002	37/131	2175	788	4812	288	16.60	1811	1961	43	681	383.5	208
2003	34/123	2030	737	4658	.278	16.50	1874	1872	43	710	398.0	165
2004	32/113	1733	755	4359	.224	15.34	1656	1631	51	652	377.0	193
2005	32/117	1763	754	4721	.214	13.89	1864	1625	55	662	386.0	149
2006	36/128	1940	747	4953	.241	15.16	2007	1784	68	709	422.5	217

Year	Record	Coach	Conf. Record/FinishTourn	ament	Post-Season
1975	13-0-2	Sharon Huddleston			
1976	16-14-1	Sharon Huddleston			
1977	13-15-5	Sharon Huddleston			
1978	15-17-5	Carol Gruber			
1979	28-20-2	Carol Gruber			
1980	30-16-3	Carol Gruber			
1981	40-8-3	Iradge Ahrabi-Fard			
1982	38-19-1	Iradge Ahrabi-Fard	2-2/T3rd		
1983	21-20	Iradge Ahrabi-Fard	4-5/T5th		
1984	16-16	Iradge Ahrabi-Fard	4-5/6th		
1985	23-6	Iradge Ahrabi-Fard	7-2/3rd	T3rd	
1986	30-3	Iradge Ahrabi-Fard	8-1/T1st	1st	NCAA (0-1)
1987	34-5	Iradge Ahrabi-Fard	9-0/1st	1st	NCAA (0-1)
1988	23-10	Iradge Ahrabi-Fard	8-1/T1st	T3rd	
1989	25-6	Iradge Ahrabi-Fard	8-1/2nd	2nd	NIVC (2-1)
1990	28-5	Iradge Ahrabi-Fard	9-0/1st	2nd	NIVC (1-3)
1991	23-8	Iradge Ahrabi-Fard	8-1/T1st	1st	NCAA (0-1)
1992	17-9	Iradge Ahrabi-Fard	11-5/T3rd	T3rd	
1993	24-6	Iradge Ahrabi-Fard	13-3/3rd	2nd	NIVC (4-1)
1994	28-2	Iradge Ahrabi-Fard	19-1/1st	1st	NCAA (1-1)
1995	29-2	Iradge Ahrabi-Fard	20-0/1st	1st	NCAA (1-1)
1996	20-8	Iradge Ahrabi-Fard	14-4/3rd	T3rd	
1997	18-9	Bobbi Petersen (Interim)	13-5/2nd	2nd	
1998	25-3	Iradge Ahrabi-Fard	18-0/1st	1st	NCAA (0-1)
1999	30-1	Iradge Ahrabi-Fard	18-0/1st	1st	NCAA Sweet 16 (2-1)
2000	29-5	Iradge Ahrabi-Fard	18-0/1st	1st	NCAA (1-1)
2001	31-2	Bobbi Petersen	17-1/1st	1st	NCAA Sweet 16 (2-1)
2002	34-3	Bobbi Petersen	17-1/1st	1st	NCAA Sweet 16 (2-1)
2003	28-6	Bobbi Petersen	16-2/2nd	1st	NCAA (1-1)
2004	22-10	Bobbi Petersen	13-5/T2nd	T3rd	
2005	20-12	Bobbi Petersen	12-6/4th	T3rd	
2006	28-8	Bobbi Petersen	16-2/1st	1st	NCAA (1-1)



ALL-TIM WII	E COA	CHING			
Name	Years	W-L-T			
Years as UNI Head Coach					
Iradge Ahrabi-Fard 1981-96, 98-00	19 years	503-142-4			
Bobbi Petersen 1997, 2001-Present	7 years	181-50			
Carol Gruber 1978-80	3 years	73-52-10			
Sharon Huddleston 1975-77	3 years	42-29-8			
Total	32 years	799-273-22			

UNI'S TRIPLE-DOUBLE CLUB

UNIS IRIPLE-DUUBL		
Name, Opponent	Date	Stats
Kristin Belzung vs. Clemson	8/26/06	11 kills, 64 assists, 20 digs
Molly O'Brien vs. Wichita State (MVC)	11/28/03	10 kills, 11 digs, 15 blocks
Molly O'Brien at Wichita State	11/9/02	13 kills, 12 digs, 10 blocks
Molly O'Brien vs. Creighton	10/27/00	14 kills, 11 digs, 12 blocks
Shannon Perry vs. Indiana (NCAA)	12/3/99	11 kills, 17 digs, 55 assists
Alex Auker vs. Illinois State	11/20/99	15 kills, 16 digs, 11 blocks
Holly VanHofwegen vs. Illinois State	11/20/99	14 kills, 15 digs, 13 blocks
Holly VanHofwegen vs. Minnesota	9/15/99	15 kills, 11 digs, 12 blocks
Shannon Perry vs. Minnesota	9/15/99	58 assists, 12 digs, 11 blocks
Shannon Perry vs. Oregon State	9/4/99	11 kills, 10 digs, 58 assists
Shannon Perry vs. Texas Christian	9/3/99	10 kills, 11 digs, 38 assists
Shannon Perry vs. Illinois State	11/7/98	15 kills, 21 digs, 56 assists
Kate Marovich vs. Northern Arizona	8/30/96	21 kills, 13 digs, 10 blocks
Kara Galer vs. Drake	11/19/95	10 kills, 12 digs, 54 assists
Kara Galer vs. Indiana State	9/15/94	11 kills, 14 digs, 36 assists
Kara Galer vs. Drake	10/25/94	10 kills, 13 digs, 40 assists
Kara Galer vs. Baylor (NIVC)	12/5/93	10 kills, 16 digs, 60 assists
Kara Galer vs. Illinois State	11/6/92	12 kills, 13 digs, 39 assists
Kara Galer vs. Drake	10/13/92	19 kills, 11 digs, 48 assists
Chris Less vs. Wichita State	11/2/91	21 kills, 17 digs, 11 blocks
Mary Bernhardt vs. Northwestern	10/23/87	10 kills, 12 digs, 42 assists
Mary Bernhardt vs. Kansas	9/27/87	13 kills, 20 digs, 35 assists
Mary Bernhardt vs. Western Illinois	9/25/87	12 kills, 11 digs, 72 assists
Mary Bernhardt vs. Washington State	9/11/87	11 kills, 39 digs, 49 assists
Mary Bernhardt vs. Southern Illinois	10/18/85	67 assists, 12 digs, 10 blocks
Jill Sprague vs. Eastern Illinois	9/14/85	18 kills, 12 digs, 18 blocks
Lisa Meeker vs. Eastern Illinois	9/14/85	15 kills, 26 digs, 11 blocks
Sylvia Eder vs. Eastern Illinois	9/14/85	24 kills, 14 digs, 16 blocks

LINI'S 20-20 CLUB (Kills-Dins)

UNI'S	20-20 CLUB (Kills-Digs)
34-25	Maryellen McCann vs. Iowa (11/3/87)
29-30	Maryellen McCann vs. Western Illinois (9/25/87
29-28	Kate Galer vs. Southwest Missouri (10/30/93)
29-20	Kerri Eich vs. Bradley (10/25/97)
28-21	Natalie Walters vs. Missouri State (10/30/93)
27-28	Natalie Walters vs. Missouri State (11/19/93)
26-21	Kate Galer vs. Drake (11/9/96)
25-23	Lisa Meeker vs. Missouri State (11/1/86)
25-20	Kerri Eich vs. Evansville (9/13/97)
25-20	Kate Galer vs. Drake (11/22/96)
24-23	Kate Galer vs. Baylor (12/5/93)
24-21	Kerri Eich vs. Drake (9/19/97)
23-24	Kerri Eich vs. Drake (10/18/97)
23-23	Laura Rowen vs. Clemson (8/26/06)
22-23	Kerri Eich vs. Missouri State (10/11/97)
22-23	Maryellen McCann vs. Idaho State (9/11/87)
22-22	Stacy Makoben vs. Virginia (9/4/92)
22-21	Kate Galer vs. Drake (10/11/95)
21-24	Alex Auker vs. Iowa (9/26/00)
21-21	Kerri Eich vs. Creighton (10/17/97)
21-20	Alexandra Auker vs. Drake (10/18/97)

Kate Galer vs. Sacramento State (12/4/93) Bobbi Becker vs. Missouri State (11/22/86)

20-24

CONSECUTIVE HOME WINS

Rank	Wins	School	Years	Conference
1	87	Penn State	1995-2000	Big Ten
2.	74	UNI	1997-2004	Missouri Valley
3.	63	Nebraska	1999-2002	Big 12
4.	58	Florida	1990-94	SEC
5.	57	Long Beach State	1996-99	Big West
6.	55	Hawai'i	1986-89	Big West
7.	52	Oral Roberts	1993-99	Mid-Continent
	52	UCLA	1987-91	Pac-10
9.	50	UNI	1992-96	Missouri Valley
	50	Stanford	1993-97	Pac-10

CONSECUTIVE CONFERENCE WINS

(Regular-season only)

Rank	Wins	School	Years	Conference
1.	102	Florida	1995-2004	Southeastern
2.	99	Western Michigan	1982-89	Mid-American
3.	67	Texas	1984-91	Southwest
4.	66	UNI	1997-2001	Missouri Valley
5.	62	Notre Dame	1991-98	Midwestern Collegiate/Big East
6.	61	Nebraska	1988-93	Big Eight
7.	58	Texas-Arlington	1982-91	Southland
8.	54	Arkansas State	1990-97	American South/Sun Belt
9.	53	Hawaii	1994-98	Big West/WAC
10.	52	Nebraska	1983-87	Big Eight

CONSECUTIVE CONFERENCE WINS

(All matches vs. conference teams)

	Wins	School	Years	Conference
1	106	Western Michigan	1982-89	Mid-American
2.	79	Notre Dame	1991-98	Midwestern Collegiate/
				Big East
3.	72	Florida	1998-2004	Southeastern
4.	71	Nebraska	1982-87	Big Eight
5.	69	UNI	1998-2001	Missouri Valley
6.	68	Nebraska	1988-92	Big Eight
7.	67	Texas	1984-91	Southwest
8.	65	Central Florida	1992-98	Trans America
9.	63	Texas Arlington	1985-91	Southland
10.	53	Florida	1994-97	Southeastern
	2. 3. 4. 5. 6. 7. 8. 9.	1. 106 2. 79 3. 72 4. 71 5. 69 6. 68 7. 67 8. 65 9. 63	 1. 106 Western Michigan 2. 79 Notre Dame 3. 72 Florida 4. 71 Nebraska 5. 69 UNI 6. 68 Nebraska 7. 67 Texas 8. 65 Central Florida 9. 63 Texas Arlington 	1. 106 Western Michigan 1982-89 2. 79 Notre Dame 1991-98 3. 72 Florida 1998-2004 4. 71 Nebraska 1982-87 5. 69 UNI 1998-2001 6. 68 Nebraska 1988-92 7. 67 Texas 1984-91 8. 65 Central Florida 1992-98 9. 63 Texas Arlington 1985-91

ALL-TIME WINNINGEST WOMEN'S VOLLEYBALL PROGRAMS

1	UCLA	1,037	14.	Stanford	812
2.	Missouri State	1,003	15.	Houston	810
3.	Nebraska	999	16.	UNI	799
4.	Brigham Young	993	17.	Texas A&M	795
5.	Long Beach State	974	18.	Ohio State	785
6.	Penn State	942	19.	UC Santa Barbara	784
7.	Hawaii	935	20.	Eastern Kentucky	762
8.	Texas	910	21.	LSU	761
9.	Minnesota	899	22.	Southern California	755
10.	Texas-Arlington	895	23.	Memphis	735
11.	Illinois State	871	24.	Texas Tech	731
12.	Pittsburgh	831	25.	Wisconsin	730
13.	Pacific	819	26.	Illinois	714

AWARD WINNERS

AI	WARD VVII	NIN	ERS T		1 3 40 30 30 30 30		
MIS	SOURI	1996	Kate Galer (1st Team)	MV	C FRESHMAN/	ΔVſ	CA ALL-AMERICA
VAL	LEY/GATEWAY		Kate Marovich (2nd Team)		WCOMER	2002	Molly O'Brien (3rd Team)
CO	NFERENCE		Jill Wolf (HM)	OF	THE YEAR	1999	Shannon Perry (2nd Team)
	YYER	1995	Kara Galer (1st Team)	2004	Danielle Brazda - MVC	1000	chamber ony (zha ream)
	THE YEAR	1000	Kate Galer (1st Team)	2000	Molly O'Brien - MVC	AVO	CA ALL-DISTRICT
2003	Molly O'Brien - MVC		Jill Schoeberl (1st Team)	1999	Kim Kester - MVC	2003	Molly O'Brien
2002	Molly O'Brien - MVC		Kate Marovich (2nd Team)	1993	Kate Galer - MVC	2000	Jill Arganbright
2001	Molly O'Brien - MVC	1994	Kara Galer (1st Team)	1991	Chris Less - Gateway	2002	Molly O'Brien
1999	Shannon Perry - MVC	1334	Kate Galer (1st Team)	1987	Kris Schroeder- Gateway	2002	Kim Kester
1998	Shannon Perry - MVC		Carrie Shurr (1st Team)				Jill Arganbright
1995	Kara Galer - MVC		Jill Schoeberl (2nd Team)		C/GATEWAY	2001	Kim McCaffrey
1994	Kara Galer - MVC	1002			-TOURNAMENT	2001	Molly O'Brien
1990	Denise Cuttell - Gateway	1993	Natalie Walters (1st Team)	2006	Kristin Belzung (MVP)	1999	Shannon Perry
1987	Mary Bernhardt - Gateway		Kara Galer (2nd Team)		Danielle Brazda	1333	Alexandra Auker
			Kate Galer (HM)		Stephanie May	1995	Kara Galer
	-MISSOURI	4000	Carrie Shurr (HM)	2005	Stephanie Germann	1333	Kate Galer
TEA	LEY/GATEWAY	1992	Stacy Makoben (1st Team)	2004	Rachael Tink	1994	Kara Galer (2nd Team)
2006	Kristin Belzung (1st Team)		Dawn Meester (2nd Team)	2003	Molly O'Brien (MVP)	1991	Chris Less (2nd Team)
2000	Trista Humpal (1st Team)		Natalie Walters (HM)		Jill Arganbright	1990	
	Laura Rowen (1st Team)	4004	Kara Galer (HM)		Rachael Tink		Denise Cuttell (2nd Team)
	Danielle Brazda (2nd Team)	1991	Chris Less (1st Team)	2002	Kim Kester (MVP)	1989	Bobbi Becker (1st Team) Bobbi Becker (1st Team)
2005	Stephanie Germann		Kristie Oleen (1st Team)		Molly O'Brien	1988	Bobbi Becker (1st leam)
2005	(1st Team)		Dawn Meester (HM)		Jill Arganbright	FAG	ST-WEST
	Danielle Brazda (2nd Team)	1990	Denise Cuttell (1st Team)	2001	Molly O'Brien (MVP)	ALL	-STAR CLASSIC
2004			Bobbie Kreple (1st Team)		Jill Arganbright	1987	Mary Bernhardt
2004	Rachael Tink (1st Team)		Chris Less (2nd Team)		Kim McCaffrey	1007	mary borniarat
2002	Shari Vermeer (1st Team)	1989	Bobbi Becker (1st Team)	2000	Alexandra Auker (MVP)	MIS	SOURIVALLEY
2003	Molly O'Brien (1st Team)		Denise Cuttell (2nd Team)		Molly O'Brien		HOLAR-ATHLETE
	Jill Arganbright (1st Team)		Kris Schroeder (2nd Team)		Jeni Schneckloth	2006	Kristin Belzung (1st Team)
	Shari Vermeer (1st Team)	1988	Bobbi Becker (1st Team)	1999	Alexandra Auker (MVP)		Trista Humpal (HM)
2002	Rachael Tink (1st Team)		Jill Sprague (1st Team)		Shannon Perry	2005	Stephanie Germann
2002	Molly O'Brien (1st Team)		Denise Cuttell (HM)		Holly VanHofwegen		(1st Team)
	Jill Arganbright (1st Team)		Kris Schroeder (HM)	1998	Holly VanHofwegen (MVP)	2004	Abby Lemek (1st Team)
	Kim Kester (1st Team)	1987	Bobbi Becker (1st Team)		Shannon Perry		Shari Vermeer (HM)
	Michelle Burvee (2nd Team)		Mary Bernhardt (1st Team)		Alexandra Auker	2003	Jill Arganbright (1st Team)
0004	Shari Vermeer (2nd Team)		Maryellen McCann (1st Team)	1997	Kerri Eich		Molly O'Brien (1st Team)
2001	Molly O'Brien (1st Team)		Kris Schroeder (HM)		Shannon Perry		Jessi Worrell (1st Team)
	Jill Arganbright (1st Team)	1986	Mary Bernhardt (1st Team)	1996	Kate Galer	2002	Jill Arganbright (1st Team)
	Kim Kester (1st Team)		Lisa Meeker (1st Team)	1995	Kara Galer (MVP)		Kim Kester (1st Team)
2000	Kim McCaffrey (1st Team)		Maryellen McCann		Kate Galer		Molly O'Brien (1st Team)
2000	Kim McCaffrey (1st Team)		(2nd Team)		Jill Schoeberl	2001	Jill Arganbright (1st Team)
	Molly O'Brien (1st Team)		Jill Sprague (2nd Team)	1994	Kara Galer (MVP)		Kim Kester (1st Team)
	Jill Arganbright (1st Team)	1985	Sylvia Eder (1st Team)		Kate Galer		Kim McCaffrey (1st Team)
	Jeni Schneckloth (1st Team)		Lisa Meeker (2nd Team)		Jill Schoeberl		Molly O'Brien (1st Team)
	Kim Kester (2nd Team)		Mary Bernhardt (HM)		Carrie Shurr	2000	Alex Auker (1st Team)
4000	Alex Auker (2nd Team)		Jill Sprague (HM)	1993	Kara Galer		Kim McCaffrey (1st Team)
1999	Shannon Perry (1st Team)				Kate Galer		Kim Kester (2nd Team)
	Holly VanHofwegen	MIS	SOURIVALLEY		Natalie Walters	1999	Alex Auker (1st Team)
	(1st Team)	TEZ	-FRESHMAN	1992	Stacy Makoben		Jodi DeVries (1st Team)
	Alexandra Auker (1st Team)	2006	Shannon Aschoff		Dawn Meester		Shannon Perry (1st Team)
	Kim McCaffrey (1st Team)	2005	Ashten Stelken	1991	Chris Less (MVP)		Holly VanHofwegen
	Jodi DeVries (2nd Team)	2003	Danielle Brazda	1001	Kristie Oleen		(1st Team)
	Kim Kester (2nd Team)	2004	Rachael Tink	1990	Bobbie Kreple	1998	Alex Auker (1st Team)
1998	Shannon Perry (1st Team)	2002	Shari Vermeer	1000	Kristie Oleen	7.5	Kerri Eich (1st Team)
	Holly VanHofwegen	2000	Molly O'Brien				Shannon Perry (1st Team)
	(1st Team)	2000	Jill Arganbright	MV	CALL-		Holly VanHofwegen
	Alexandra Auker (1st Team)	1999	Kim Kester		NTENNIAL TEAM		(1st Team)
	Kerri Eich (HM)	1999	Alexandra Auker	Bobbi	Becker Petersen		Shishonee Weber (1st Team)
1997	Kerri Eich (1st Team)		Shannon Perry	Kim N	IcCaffrey Davis		(100.1001)
	Shannon Perry (1st Team)	1996	Holly VanHofwegen	Shann	on Perry		
			nony vannotwegen	Kara (Galer		
				Kata (Color		

Kate Galer Molly O'Brien Jill Argenbright

Coach: Iradge Ahrabi-Fard

1997	Kerri Eich (1st Team)	1975 (13-0-2)
	Shannon Perry (1st Team)	Coach: Sharon Huddleston
	Holly VanHofwegen	W Coe
	(1st Team)	W lowa State
		W lowa
	Shishonee Weber (HM)	Graceland Invitational
	Mindy Workman (HM)	T Drake
1996	Kate Galer (1st Team)	T William Penn
	Kate Marovich (1st Team)	W Dordt W at lowa
	Jill Wolf (1st Team)	W at lowa State
	Shishonee Weber (HM)	Upper lowa Invitational
	Mindy Workman (HM)	W Upper Iowa
1995	Kara Galer (1st Team)	W Dubuque
1000	Kate Galer (1st Team)	W St. Ambrose
		W Comell
	Kate Marovich (1st Team)	W Wartburg
	Michelle Becker (HM)	W at Coe
	Tina Parkin (HM)	W Upper Iowa
	Jill Wolf (HM)	
1994	Kara Galer (1st Team)	1976 (16-14-1)
	Kate Galer (1st Team)	Coach: Sharon Huddleston
	Carrie Shurr (1st Team)	Wisconsin Invitational
	Michelle Becker (HM)	L St. Cloud State L Wisconsin
	Kate Marovich (HM)	L Northeastern Illinois
1993		L DePaul
	Kara Galer (1st Team)	UNI Invitational
1992	Tricia Mills (HM)	W lowa
0-6	NEA AGADENAIG	W Grand View
	SIDA ACADEMIC -AMERICA	W Iowa State
CANADA PARA		L lowa
2003	Jill Arganbright (1st Team)	W at Upper Iowa
	Molly O'Brien (2nd Team)	Graceland Invitational
2002	Jill Arganbright (2nd Team)	W Mid-America Nazarene
1996	Kate Galer (1st Team)	L Missouri
1995	Kate Galer (3rd Team)	W Baker

AVCA NATIONAL COACH OF THE YEAR 2002 Bobbi Petersen

Kris Schroeder (2nd Team)

Mary Bernhardt (2nd Team)

Mary Bernhardt (2nd Team)

Mary Bernhardt (1st Team)

2002 Bobbi Petersen 1999 Iradge Ahrabi-Fard

1989

1987

1986

1985

DISTRICT COACH OF THE YEAR

2002 Bobbi Petersen
2001 Bobbi Petersen
1999 Iradge Ahrabi-Fard
1985 Iradge Ahrabi-Fard

MISSOURI VALLEY/ GATEWAY COACH OF THE YEAR

2006 Bobbi Petersen 2000 Iradge Ahrabi-Fard 1999 Iradge Ahrabi-Fard 1998 Iradge Ahrabi-Fard 1995 Iradge Ahrabi-Fard 1994 Iradge Ahrabi-Fard 1987 Iradge Ahrabi-Fard Iradge Ahrabi-Fard 1985

	(13-0-2) ch: Sharon Huddleston	
W	Coe	15.7.15.0
W	lowa State	15-7,15-0 15-9, 9-15, 15-1
W	lowa	
-	eland Invitational	15-8, 10-15, 15-12
T		2.4E.4E.40
Ť	Drake	3-15, 15-10
	William Penn	5-15, 17-15
W	Dordt	15-10, 15-6
W	at lowa	16-14, 15-
W	at Iowa State	15-10, 15-9
	er lowa Invitational	
W	Upper Iowa	15-3, 15-
W	Dubuque	15-12, 15-1
W	St. Ambrose	15-3, 15-2
W	Comell	15-9, 15-7
W	Wartburg	15-12, 15-2
W	at Coe	15-8, 15-7
W	Upper Iowa	15-8, 15-10
	(16-14-1)	
	ch: Sharon Huddleston consin Invitational	
		15 17 14 1
L	St. Cloud State	15-17, 14-19
L	Wisconsin	5-15, 17-15, 2-19
L	Northeastern Illinois	8-15, 9-15
L	DePaul	11-15, 6-1
	Invitational	
W	lowa	15-13, 15-1
W	Grand View	15-7, 15-2
W	Iowa State	15-9, 13-15, 15-3
L	lowa	10-15, 15-6, 5-19
W	at Upper Iowa	15-1, 13-15, 15-
	eland Invitational	
W	Mid-America Nazarene	15-1, 15-5
L	Missouri	6-15, 5-1
W	Baker	15-3, 15-9
L	lowa	6-13, 6-10
T	Tarkio	15-5, 8-19
W	Wartburg	15-5, 15-3
W	Upper lowa	15-5, 15-5
W	at Wartburg	15-7, 15-9
W	vs. South Dakota State	12-15, 15-6, 15-13
L	at UW-La Crosse	12-15, 15-10, 10-19
W	Iowa State	15-5, 15-3, 15-3
W	at Luther	15-13, 15-9
	V Division II Tournament (2nd)	
W	Luther	15-7, 15-6
Ĺ	lowa	12-15, 16-14, 8-1
W	Drake	15-3, 14-16, 15-
W	William Penn	15-8, 9-15, 15-7
W	lowa State	15-1, 7-15, 15-13
	V Division II Regional	15-1, 7-15, 15-13
		7 15 15 10 2 11
L	Missouri	7-15, 15-10, 3-15
L	Nebraska	8-15, 5-15
L	Mankato State	13-15, 11-19
L	Kansas	14-16, 9-15
L	Minnesota	11-15, 11-19



1978 Volleyball

2000	(13-15-5) ch: Sharon Huddleston	
W	Luther	15-10, 15-1, 15-9
13.	as State Invitational (3rd)	13-10, 13-1, 13-9
L	Emporia State	10-15, 4-15
W	Missouri	
W	Graceland	15-9, 15-3 15-7, 15-11
W	Missouri Southern	
		15-11, 15-11
L	Kansas State	8-15, 6-15
L	Emporia State	12-15, 4-15
W	Coe	15-7, 15-8, 15-6
	consin Invitational	
L	Illinois-Chicago	7-15, 2-15
T	Nebraska	1-15, 15-9
L	Minnesota	8-15, 11-15
L	Minnesota	8-15, 6-15
T	Missouri	15-7, 11-15
L	Wisconsin	8-15, 6-15
L	Illinois	10-15, 10-15
T	UW-La Crosse	7-15, 15-8
L	Iowa State	15-6, 8-15, 18-16, 10-15, 10-15
UNI	Invitational (3rd)	
L	Drake	7-15, 6-15
W	lowa	15-7, 15-10
L	Loras	8-15, 15-7, 14-16
W	Grand View	15-1, 15-12
W	at Wartburg	15-3, 10-15, 15-7, 15-6
	eland Invitational (3rd)	100, 10 10, 107, 100
T	Briar Cliff	15-8, 9-15
Ĺ	UMKC	3-15, 6-15
W	Mid-America Nazarene	15-7, 15-0
T	Wichita State	10-15, 15-7
	The state of the s	10-15, 15-7
	Invitational (3rd)	11 F 11 C
W	St. Ambrose	11-5, 11-6
L	Loras	6-11, 4-11
W	Coe	15-3, 15-1
L	Iowa State	15-12, 3-15, 12-15, 15-7, 5-15
	N Division II Tournament (3)	,
W	lowa	7-15, 16-14, 15-8
L	Drake	9-15, 2-15
W	Iowa State	14-16, 15-13, 15-1
	(15-17-5)	
	ch: Carol Gruber	
W	at Iowa State	8-15, 15-10, 3-15, 15-10, 15-13
W		15-7, 15-6, 15-4
Wisc	consin Invitational	
T	Illinois	3-15, 15-10
T	UW-La Crosse	8-15, 15-7
T	Missouri	13-15, 15-11
L	Northwestern	2-15, 8-15
L	Western Illinois	6-15, 8-15
L	Wisconsin-La Crosse	6-15, 5-15
W	at Luther	15-6, 15-8, 15-9
Graci	eland Invitational	
L	Dordt	12-14, 10-13
W	Stephens	15-0, 15-2
T	Kansas	10-12, 15-8
T	Augsburg	15-4, 8-10
W		
	lowa State	18-16, 16-14, 15-12
	Invitational	45.0.45.40
W	Loras	15-8, 15-12
W	Northeast Missouri State	
L	lowa	13-15, 15-12, 0-15
W	lowa	15-8, 15-9, 5-15, 15-6
Donle	e Invitational	
DIAK	o invitational	

Central Missouri State

Western Michigan

Drake

at lowa

W

Iowa State

8-9, 11-12

7-14, 7-14

12-15, 7-15

15-6, 15-5 11-15, 15-9, 8-15, 9-15

YEAR-BY-YEAR RESULTS

Winona State Invitational (3-4)			State Invitational
IAIAW Division II Tournament (2nd			V UMKC 15-8, 15-5, 15-8
W Drake	12-15, 17-15, 15-11, 15-12	11/15 L Central Missouri State 7-15, 3-15 9/11 V	V Missouri 15-10, 15-10
W lowa State	15-10, 15-12, 13-15, 15-7	9/12 V	V Emporia State 15-3, 15-8
L lowa	15-5, 10-15, 11-15, 5-15	1980 (32-16-3) 9/12 T	Kansas State 6-15, 15-13
AIAW Division II Regional		Coach: Carol Gruber 9/12 V	V Iowa 11-15, 15-4, 15-11
L Central Missouri State	8-15, 11-15	3/9 L at Iowa State 16-14, 11-15, 12-15, 15-9, 7-15 9/12 L	
L Nebraska-Omaha	4-15, 15-9, 7-15		V at lowa 15-12, 7-15, 13-15, 16-14, 15-11
L Missouri	8-15, 15-13, 10-15		State Invitational (2nd)
W Kansas State	3-15, 15-12, 15-8	3/12 W Wichita State 15-3, 15-9 9/18 T	
	6-15. 7-15	9/12 W Wayne State 15-6, 15-13 9/18 V	
L Minnesota	6-15, 7-15		
			V St. Cloud State 15-1, 15-9
1979 (28-20-2)		9/13 L Kansas 9-15, 15-7, 4-15 9/19 V	
Coach: Carol Gruber		3/16 W lowa 15-13, 10-15, 15-11, 16-14 9/19 V	V St. Cloud State 15-12, 15-4
9/19 W Luther	15-3, 15-6, 15-5	3/23 W Clarke 15-1, 15-4, 15-3 9/19 L	Minnesota-Duluth 14-16, 11-15, 12-15
9/22 W William Penn	13-15, 15-13, 15-4	3/23 W Loras 15-8, 15-9, 15-10 9/21 V	V Marycrest 15-4, 15-11, 12-15, 15-4
9/22 L at Loras	3-15, 15-11, 13-15		ational (1st)
	1-15, 15-3, 14-16, 15-11, 15-12		V St. Cloud State 15-0, 15-6
Wisconsin Invitational	10, 10 0, 11 10, 10 11, 10 12		V Loras 15-7, 15-0
	11 15 11 15		
9/28 L UW-La Crosse	11-15, 11-15		V Minnesota-Duluth 6-15, 15-12, 15-10
9/28 L lowa	13-15, 9-15		V Nebraska-Omaha 15-7, 5-15, 16-14, 15-9
9/28 L Wisconsin	2-15, 14-16	9/25 W Regina 15-9, 15-5, 15-3 <i>lowa Invi</i>	
9/28 W Missouri	15-9, 15-8	9/25 L Winnipeg 6-15, 11-15, 7-15 10/2 T	
9/28 L Wisconsin	0-15, 6-15	3/30 L at Drake 15-13, 8-15, 15-4, 10-15, 12-15 10/2 V	
9/28 W UW-Stevens Point	6-15, 15-10, 15-11	Hawkeye Invitational 10/2 V	V North Dakota State 15-5, 15-13
	15-9, 8-15, 15-12, 13-15, 15-10	10/3 T Drake 9-15, 15-9 10/2 L	
Hawkeye Invitational	0 0,0 10, 10 12, 10 10, 10 10		V Marycrest 15-3, 15-10, 15-5
10/5 W Drake	15-3, 15-7		Aissouri State Invitational (1st)
10/5 T William Penn	15-10, 13-15		V Missouri Southern 12-15, 15-4, 15-6
10/5 L Lewis	11-15, 7-15	10/9 W St. Ambrose 15-3, 15-10, 15-4 10/9 V	
10/5 L Wisconsin	7-15, 8-15	10/14 W Loras 15-10, 15-5, 13-15, 15-11 10/9 V	The second secon
10/9 W at lowa	11-15, 15-13, 15-12, 15-6	Mankato State Invitational 10/10 V	
Minnesota Invitational		10/17 W Gustavus-Adolphus 15-7, 15-9 10/10 V	V College of St. Mary 15-7, 15-9
10/12 L Minnesota	10-15, 15-13, 8-15	10/17 L UW-La Crosse 12-15, 9-15 10/10 V	V Kansas 15-3, 15-4
10/12 W Missouri	15-9, 15-4		V at Loras 15-3, 15-4, 15-3
10/12 W Drake	10-15, 15-12, 15-7		V at Drake 15-6, 15-3, 9-15, 15-13
10/12 L Minnesota	3-15, 8-15		Illinois Invitational (2nd)
10/12 W Northern Michigan	15-12, 7-15, 15-8		V Minnesota-Duluth 15-5, 15-9
10/12 L Marquette	3-15, 15-7, 13-15	10/24 W Jefferson C.C. 15-9, 15-7 10/23 L	
Missouri Invitational			V Western Illinois 15-10, 15-6
10/19 L Memphis	9-15, 10-15	10/24 W Northwest Missouri State JV 15-1, 15-9 10/24 L	
10/19 T Missouri JV	9-15, 15-7	10/25 W Doane 10-15, 15-6, 16-14, 15-3 10/24 V	V Northern Illinois 15-12, 15-8
10/19 T UMKC	12-15, 15-12	10/25 W Northwest Missouri State 15-11, 15-17, 13-15, IAIAW St	tate Championships (Des Moines)
10/19 L Kansas State	11-15, 4-15	19-17, 15-8 10/30 V	V Loras 15-4, 15-0
10/19 L Jefferson State	15-8, 10-15, 13-15	AIAW State Tournament (1st) 10/30 V	V William Penn 15-4, 15-4
10/23 L at Iowa State	15-7, 10-15, 8-15, 10-15		V Northwestern 15-2, 15-8
	15-9, 15-13, 9-15, 12-15, 15-9		V Grand View 15-1, 15-3, 15-9
Winona State Invitational (1st)	10 0, 10 10, 0 10, 12 10, 10 0		V St. Ambrose 15-7, 15-3, 15-6
10/27 W Southwest State	15-6, 15-8		
			V Drake 15-5, 14-16, 12-15, 15-10, 15-13
10/27 W St. Benedict	15-3, 15-8		V St. Ambrose 15-0, 15-10, 7-15, 15-13
10/27 W St. Mary's	15-11, 15-8	1/4 L lowa State 15-12, 6-15, 13-15, 6-15 11/13 V	
10/27 W Winona State	15-8, 15-0	Minnesota Invitational AIAW Re	egion 6 Championships, Maryville, Mo.
10/27 W St. Olaf	15-11, 15-0		V Minnesota-Duluth 10-15, 15-3, 15-4
10/27 W Winona State	15-5, 15-11	11/7 L Minnesota 6-15, 6-15 11/20 V	V St. Ambrose 15-7, 15-6
IAIAW Division II Tournament (1st,		11/7 W North Dakota 15-11, 15-2 11/20 L	
11/2 W William Penn	15-7, 15-7		V St. Cloud State 15-13, 15-5
11/2 W St. Ambrose	15-7, 15-7	11/8 L Minnesota JV 9-15, 15-6, 13-15 11/21 L	
11/2 W William Penn	15-11, 15-4, 15-11		
			V Minnesota-Duluth 15-10, 15-8, 17-15
11/2 W Loras	15-11, 15-8, 15-6	1/20 W St. Mary's of the Plains 15-8, 15-7	40.4.0.00-4
Minnesota Invitational			-19-1, 2-2 GatewayT 3rd)
11/9 L Minnesota	6-15, 8-15		radge Ahrabi-Fard
11/9 W Wayne State	15-13, 15-8		at Illinois State 1-15, 15-17, 15-9
	15-12, 15-2	11/21 L Central Missouri 8-15, 15-5, 7-15 Eastern II	llinois Quadrangular
11/9 W North Dakota	11-15, 11-15		V Northern Illinois 15-12, 13-15, 15-9
11/9 W North Dakota 11/9 L Iowa	11-13, 11-13		
11/9 L lowa		11/22 L IVIIIIIIESUUG-DUIUUI 10-13, 13-13, 0-13 3/4 1	Edstelli IIIIIIUS I I-13 III-13
11/9 L lowa 11/9 W North Dakota State	15-8, 15-12	1/22 L Minnesota-Duluth	
11/9 L lowa 11/9 W North Dakota State 11/9 L lowa State		1/22 L Bethel 9-15, 15-17, 13-15 9/5 V	V Bradley 15-6, 15-9
11/9 L lowa 11/9 W North Dakota State 11/9 L lowa State AIAW Division II Regional	15-8, 15-12 10-15, 1-15	1/22 L Bethel 9-15, 15-17, 13-15 9/5 V 9/5 L	V Bradley 15-6, 15-9 Eastern Illinois 15-6, 16-18, 15-9, 13-15, 9-15
11/9 L lowa 11/9 W North Dakota State 11/9 L lowa State AIAW Division II Regional 11/15 L Minnesota-Duluth	15-8, 15-12 10-15, 1-15 15-7, 7-15, 13-15	11/22 L Bethel 9-15, 15-17, 13-15 9/5 V 9/5 L 1981 (40-8-3) 9/8 V	V Bradley 15-6, 15-9
11/9 L lowa 11/9 W North Dakota State 11/9 L lowa State AIAW Division II Regional	15-8, 15-12 10-15, 1-15 15-7, 7-15, 13-15	1/22 L Bethel 9-15, 15-17, 13-15 9/5 V 9/5 L	V Bradley 15-6, 15-5 Eastern Illinois 15-6, 16-18, 15-9, 13-15, 9-15

		e Invitational (3rd)	
9/10		Northwest Missouri	15-4, 15-1
9/10		Oral Roberts	15-6, 12-15, 16-14
9/11		McPherson	15-2, 15-7
9/11		North Dakota State	15-2, 15-2
9/11	L	Missouri	8-15, 8-15
9/15	W	at lowa	15-1, 15-6, 15-8
		ate Invitational (1st)	45.40.45.0
9/17	W	St. Catherine	15-12, 15-9
9/17	W	Mankato State	15-2, 15-0
9/17	T	Minnesota-Duluth	12-15, 15-10
9/18	W	South Dakota	15-6, 15-10
9/18	W	St. Cloud State North Dakota	16-14, 15-9 15-7, 8-15, 15-7, 15-8
9/18		nnal (1st)	13-7, 0-13, 13-7, 13-0
	W	Northeast Missouri State	15-6, 15-1
9/24	W	South Dakota	15-11, 15-8
		Northwest Missouri State	15-6, 15-1
9/25		Minnesota-Duluth	15-12, 15-7
9/25	W	Northwest Missouri State	15-13, 15-6
		Missouri State Invitational (1:	
10/1	W	South Dakota	15-8, 15-11
10/1		Northwest Missouri State	15-5, 5-15, 5-10
10/2		Pittsburg State	15-8, 15-11
10/2		Pittsburg State	15-4, 15-6
10/2	W	Northwest Missouri State	15-13, 15-6
10/6	L		15, 15-13, 15-12, 12-15
Centra	Mis	souri State Invitational (2nd)	
10/8	W	Kansas	15-1, 15-3
10/9	W	UMKC	15-1, 15-3
10/9	W	Central Missouri State	15-3, 7-15, 15-7
10/9	L	Nebraska-Omaha	15-10, 8-15, 7-15
10/12	W	St. Ambrose	15-6, 15-5, 15-8
10/13		at Loras	15-3, 15-5, 15-10
		ta Invitational (1st)	
	W	Augustana (SD)	15-3, 15-5
10/15	W	Morningside	15-7, 15-6
10/16	W	South Dakota	15-13, 15-6
10/16	W	St. Cloud State	15-13, 15-10
10/18 Northa	L ///i	Drake nois Invitational (4th)	11-15, 3-15, 14-16
10/22		Northern Illinois	2-15, 15-6, 11-15, 4-15
		Eastern Michigan 15-13, 11-	
10/23			
10/23			3-15, 10-15, 15-9, 10-15
10/26		Loras	15-6, 15-6, 15-5
11/1			1-15, 15-3, 14-16, 17-19
		maha Invitational	
11/5		Lewis	15-10, 15-10
11/5	W	South Dakota	15-8, 15-12
11/5	W	Kansas	17-15, 15-13
11/6	L	Nebraska-Omaha	15-5, 13-15, 12-15
11/6	W	Bradley	15-7, 15-7
11/6	L	Missouri-St. Louis	12-15, 11-15
11/6	L	Central Missouri State	14-16, 15-2, 14-16
11/10		lowa	15-5, 15-8, 15-10
		inference Tournament (T5th)	
11/19	L	Southern Illinois	7-15, 8-15, 10-15
11/20			11-15, 6-15, 15-3, 15-6
11/20		Indiana State 1	11-15, 15-13, 15-8, 15-9
11/21	L		2-15, 10-15, 15-3, 3-15
VVINS	ıater	forfeited for using an ineligib	ne player

Coac	h: Ira	D, 4-5 Gateway- T 5th) dge Ahrabi-Fard itational	
9/9	W	Augustana (S.D.)	15-8, 15-13
9/9	L	College of St. Mary's	8-15, 3-15
9/10	W	Northeast Missouri State	15-9, 15-10, 15-5

9/10 W College of St. Mary's

15-8, 15-13, 15-17, 15-2

9/13	L	at Iowa State	8-15, 14-16, 15-10, 15-8, 12-15
Hawke	eye Ir	nvitational	
9/16	L	Eastern Illinois	1-15, 10-15, 3-15
9/16	L	Lewis	6-15, 10-15, 14-16
9/17	L	lowa	6-15, 15-10, 4-15, 1-15
9/17	L	lowa	12-15, 5-15, 10-15
9/21	L	lowa	2-15, 5-15, 14-16
	ud S	tate Invitational	
9/23	L	Nebraska-Omaha	7-15, 13-15
9/23	W	Bemidii State	15-8. 15-9
9/23	L	St. Cloud State	15-8, 13-15, 9-15
9/24	L	North Dakota	8-15, 6-15
9/24	W	South Dakota	15-12, 15-6
9/24	W	Bemidji State	15-1, 15-5
9/27	W	at Loras	15-4, 11-15, 16-14, 15-9
9/28	W	at Drake	15-12, 15-13, 6-15, 8-15, 15-12
UNI In			
9/30	W	South Dakota	15-5, 15-10
9/30	W	St. Cloud State	14-16, 15-1, 15-12
10/1	L	Western Illinois	15-6, 15-17, 10-15
10/1	L	Wisconsin	4-15, 5-15
10/4	W	Central	15-3, 15-12, 15-3
10/12	W	Winona State	15-7, 15-6, 15-11
10/14	L	*Illinois State	7-15, 1-15, 15-13, 5-15
10/15	W	*Indiana State	8-15, 17-15, 15-8, 15-9
10/18	L	*Drake	13-15, 5-15, 13-15
10/19	L	at Iowa State	7-15, 11-15, 12-15
10/21	L	*at Western Illinois	
10/22	W	*at Bradley	15-9, 16-14, 14-16, 11-15, 15-8
10/25	W	Loras	15-8, 15-12, 15-11
South	Dako	nta Invitational	
10/28	W	North Dakota	15-2, 15-6, 15-7
10/28	W	College of St. Mary	
10/29	W	Augustana (S.D.)	2-15, 10-15, 15-9, 16-14, 15-9
10/29	W	at South Dakota	15-13, 15-3, 8-15, 6-15, 15-12
11/2	W	at Winona State	4-15, 15-6, 15-2, 15-11
11/4	L	*Eastern Illinois	15-7, 8-15, 10-15, 9-15
11/5	L	*Southern Illinois	10-15, 11-15, 12-15
11/8	L	lowa	13-15, 7-15, 1-15
11/11	L	*at Missouri State	2-15, 9-15, 5-15
11/12	W	*at Wichita State	15-9, 9-15, 15-9, 17-15
			The second second second
1984 (16-10	6, 4-5 Gateway-T 6t	h)

Coach: Iradge Ahrabi-Fard

9/11	L	Iowa State	11-1	5, 6-15, 16-14, 8-	15
Wisco	nsin-	Milwaukee Invitation	nal		
9/14	W	vs. Indiana State		16-14, 6-15, 16-	14
9/14	L	vs. Bradley		14-16, 15-8, 12-	15
9/15	W	vs. Valparaiso		15-13, 15-	13
9/15	L	at UW-Milwaukee		1-15, 11-	15
9/19	L	vs. Iowa (at Cedar F	lapids)	10-15, 6-15, 13-	15
Hawk	eye li	nvitational			
9/21	L	at lowa		10-15, 14-16, 4	15
9/21	L	vs. Western Illinois	15-9, 5-15,	15-6, 11-15, 14	16
9/22	W	vs. Bradley	8-15, 16-18,	15-10, 15-9, 16-	14
9/22	L	vs. Bradley		6-15, 8-15, 8	15
1					



Bobbi Becker, Maryellen McCann, Angie Homan, Jill Sprague, Lauren Lawrence, Dana Tonn(top), Shawna Hutchins, Mary Bernhardt.



Lauren Lawrence, Mary Bernhardt, Angie Homan, Maryellen McCann 0/27 I at Droke

9/27	L	at Drake	5-15, 14-16, 1-15
UNI In	vitati	onal	
9/28	W	Western Illinois	19-17, 15-8, 15-13
9/28	W	St. Cloud State	15-10, 15-6
9/29	L	UW-Milwaukee	13-15, 11-15
9/29	L	Western Illinois	3-15, 15-10, 14-16, 7-15
10/4	W	at Loras	15-6, 15-6, 15-4
10/10	W	at Winona State	15-5, 15-1, 15-9
10/12	L	*Missouri State	10-15, 4-15, 7-15
10/13	W	*Wichita State	8-15, 15-7, 15-3, 15-10
10/16	W	*Drake	15-7, 15-6, 4-15, 6-15, 15-11
10/19	L	*at Illinois State	7-15, 3-15, 10-15
10/20	W	*at Indiana State	15-6, 15-9, 15-9
10/23	W	Loras	15-2, 16-14, 15-5
10/24	L	at Iowa State	7-15, 5-15, 8-15
10/26	L	*Western Illinois	11-15, 15-12, 1-15, 15-7, 13-15
10/27	L	*Bradley	11-15, 8-15, 7-15
Illinois	-Chic	ago Quadrangular	
11/2	W	at Illinois-Chicago	15-1, 12-15, 15-10, 15-11
11/3	W	vs. Cleveland State	14-16, 15-12, 6-15, 15-12, 16-14
11/3	W	vs. Butler	15-12, 15-9, 17-15
11/6	W	lowa	15-11, 15-7, 11-15, 15-11
11/9	W	*at Eastern Illinois	10-15, 15-10, 15-9, 10-15, 15-11
11/10	L	*at Southern Illinois	s 5-15, 10-15, 10-15


Coact	ı: Ira	7-2 Gateway-T3rd) dge Ahrabi-Fard itational (2nd)	
9/13	W	vs. DePaul	15-10, 13-15, 15-9, 15-8
9/13	L	at Bradley	8-15, 4-15, 15-9, 7-15
9/14	W	vs. Eastern Michigan	n 12-15, 13-15, 16-14,
			15-12, 15-2
9/14	W	vs. Western Illinois	15-10, 15-10, 15-1
9/17	W	Winona State	15-1, 15-3, 15-4
9/24	W	Drake	15-13, 15-9, 15-8
9/25	W	at Mankato State	11-15, 15-12, 17-15, 15-2
9/27	L	at Arizona State	15-17, 6-15, 8-15
9/28	W	vs. Northern Arizona	(Tempe, Ariz.) 15-13, 15-11,
			14-16, 15-10
10/1	W	at Iowa State	15-9, 15-13, 15-9
Loyola	Invit	ational (1st)	
10/4	W	at Loyola (III.)	15-4, 15-1, 15-6
10/4	W	vs. Illinois-Chicago	13-15, 15-5, 15-11, 15-4
10/5	W	vs. Bradley	15-5, 15-9, 15-13
10/5	L	vs. Western Illinois	12-15, 15-4, 2-15, 10-15
Illinois	-Chic	ago Invitational (1st)	
10/11	W	vs. Rice	15-6, 15-5, 15-6
10/12	W	vs. Drake	15-2, 15-9, 15-10
10/12	W	at Illinois-Chicago	15-11, 15-7, 7-15, 15-5
10/18	L	*Southern Illinois 1	1-15, 16-14, 16-14, 5-15, 13-15
10/19	W	*Eastern Illinois	15-9, 15-4, 15-4
10/22	W	*at Drake	15-10, 15-5, 15-7
10/23	W	Mankato State	15-7, 15-10, 15-2
10/25	W	*at Wichita State	15-10, 15-4, 15-7
10/26	L	*at Missouri State	15-10, 15-9, 10-15, 7-15, 15-17
11/1	W	*Indiana State	9-15, 15-7, 16-14, 15-7
11/2	W	*Illinois State	15-13, 15-5, 9-15, 15-8

YEAR-BY-YEAR RESULTS

1966 (30-3, 8-1 Gateway-T 1st) 10/10 W at Memphis State 15-3, 15-4, 15-3 15-4, 15-3 15-4, 15-3 15-4, 15-5 19/5 W Varantaso 15-1, 15-7, 15-7 10/10 W *at Western Illinois 15-1, 15-5, 15-9 9/8 L at lowa 10-15, 15-9 10/15 15-4, 15-3 15-4, 15-5 10/16 W *at Western Illinois 15-1, 15-6, 12-15, 15-13 15-4, 15-5 15-4, 15-5 15-4, 15-5 15-6, 12-15, 15-13 15-6, 12-15, 15-13 15-6, 12-15, 15-13 15-6, 12-15, 15-13 15-6, 12-15, 15-13 15-6, 12-15, 15-13 15-6, 12-15, 15-13 15-6, 12-15, 15-13 15-6, 12-15, 15-13 10/10 W *at Microphis State 15-2, 15-6, 12-15, 15-13 15-6, 12-15, 15-13 10/10 W *at Western Illinois 15-1, 15-6, 12-15, 15-13 10/10 W *at Western Illinois 15-1, 15-6, 12-15, 15-13 10/10 W *at Western Illinois 15-1, 15-6, 12-15, 15-13 10/10 W *at Western Illinois 15-1, 15-6, 12-15, 15-13 10/10 W *at Western Illinois 15-1, 15-6, 12-15, 15-13 10/10 W *at Western Illinois 15-1, 1	9-15, 10-15, 9-15 15-4, 15-9, 15-3 9-15, 15-6, 17-15 15-13, 15-2, 15-3 3-14, 13-15, 10-15 15-2, 15-11, 15-11 15-4, 15-4, 15-1 15-7, 15-12, 15-5 15-4, 15-4, 15-7 15-1, 15-0, 15-7 15-10, 15-4, 17-15 15-4, 15-1, 15-8 15-4, 15-2, 15-12 11-15, 9-15, 14-16 15-3, 15-10, 15-15 15-3, 15-10, 15-15 15-3, 15-10, 15-2 15-3, 15-10, 15-2 15-3, 15-10, 15-2 15-3, 15-10, 15-2 15-3, 15-10, 15-2 15-3, 15-10, 15-2 15-3, 15-10, 15-2 15-3, 15-10, 15-2 15-3, 15-10, 15-2 15-3, 15-10, 15-2 15-3, 15-3, 15-3, 15-3 15-13, 15-8, 15-1 5, 9-15, 15-5, 15-4
11/8 W *at Boadley 16-14, 11-16, 15-5, 15-12 9/7 W Kansas 11-15, 15-4, 15-13 15-13, 15-15 15-3, 15-14, 4-15, 15-13 15-14, 4-15, 15-14, 4-15, 15-14, 4-15, 15-14, 4-15, 15-14, 4-15, 15-14, 4-15, 15-14, 4-15, 15-14, 4-15, 15-14, 4-15, 15-14, 4-15, 15-14, 4-15, 15-14, 4-15, 15-14, 4-15, 15-14, 4-15, 15-14, 4-15, 15-14, 4-15, 15-14, 4-15, 15-14, 4-15, 15-15, 4-1	9-15, 10-15, 9-15 15-4, 15-9, 15-3 9-15, 15-6, 17-15 15-13, 15-2, 15-3 3-14, 13-15, 10-15 15-2, 15-11, 15-11 15-4, 15-4, 15-1 15-7, 15-12, 15-5 15-4, 15-4, 15-7 15-1, 15-0, 15-7 15-10, 15-4, 17-15 15-4, 15-1, 15-8 15-4, 15-2, 15-12 11-15, 9-15, 14-16 15-3, 15-10, 15-15 15-3, 15-10, 15-15 15-3, 15-10, 15-2 15-3, 15-10, 15-2 15-3, 15-10, 15-2 15-3, 15-10, 15-2 15-3, 15-10, 15-2 15-3, 15-10, 15-2 15-3, 15-10, 15-2 15-3, 15-10, 15-2 15-3, 15-10, 15-2 15-3, 15-10, 15-2 15-3, 15-3, 15-3, 15-3 15-13, 15-8, 15-1 5, 9-15, 15-5, 15-4
Duke 11-15, 12-15, 4-15 10/8 W at Use 15-4, 15-10, 15-8 9/2 W at George Washington 15-9, 15-15, 15-15 10/8 W at Virginia Commonwealth 15-4, 15-0, 15-5 9/2 W vs. Duke 15-9, 15-15, 15-15 10/10 W at Wirginia Commonwealth 15-4, 15-0, 15-5 9/2 W vs. Duke 15-9, 15-15, 15-15 10/10 W at Wirginia Commonwealth 15-4, 15-0, 15-5 9/2 W vs. Duke 15-9, 15-15, 15-15 10/10 W at Wirginia Commonwealth 15-4, 15-0, 15-5 9/2 W vs. Duke 15-9, 15-15 10/10 W at Wirginia Commonwealth 15-4, 15-0, 15-5 9/2 W vs. Duke 15-9, 15-15 10/10 W at Wirginia Commonwealth 15-4, 15-0, 15-5 9/2 W vs. Duke 15-9, 15-15 10/10 W at Wirginia Commonwealth 15-4, 15-0, 15-5 9/2 W vs. Duke 15-9, 15-15 10/10 W at Wirginia Commonwealth 15-4, 15-0, 15-5 9/2 W vs. Duke 15-9, 15-15 10/10 W at Wirginia Commonwealth 15-4, 15-0, 15-5 9/2 W vs. Duke 15-9, 15-15 10/10 W at Wirginia Commonwealth 15-4, 15-0, 15-5 9/2 W vs. Duke 15-9, 15-15 10/10 W at Wirginia Commonwealth 15-4, 15-0, 15-5 9/2 W vs. Duke 15-9, 15-15 10/10 W at Wirginia Commonwealth 15-4, 15-10, 15-15 9/2 W vs. Duke 15-9, 15-15 10/10 W at Wirginia Commonwealth 15-4, 15-10, 15-15 9/2 W vs. Duke 15-9, 15-15 9/2 W vs. Duke	9-15, 10-15, 9-15 15-4, 15-9, 15-3 9-15, 15-6, 17-15 15-13, 15-2, 15-3 3-14, 13-15, 10-15 15-2, 15-11, 15-11 15-4, 15-4, 15-1 15-7, 15-12, 15-5 15-4, 15-4, 15-7 15-1, 15-0, 15-7 15-10, 15-4, 17-15 15-4, 15-1, 15-8 15-4, 15-2, 15-12 11-15, 9-15, 14-16 15-3, 15-10, 15-15 15-3, 15-10, 15-15 15-3, 15-10, 15-2 15-3, 15-10, 15-2 15-3, 15-10, 15-2 15-3, 15-10, 15-2 15-3, 15-10, 15-2 15-3, 15-10, 15-2 15-3, 15-10, 15-2 15-3, 15-10, 15-2 15-3, 15-10, 15-2 15-3, 15-10, 15-2 15-3, 15-3, 15-3, 15-3 15-13, 15-8, 15-1 5, 9-15, 15-5, 15-4
11/22 L at Southern Illinois 11-15, 12-15, 4-15 10/9 W at Virginia Commonwealth 15-4, 15-0, 15-5 9/2 W vs. Duke 15-9, 15-9, 15-9, 15-9, 16-10, 15-8 10/9 W at Memphis State 15-2, 15-4, 15-3 9/2 W vs. Duke 15-3, 15-1, 15-6 10/13 W Vinona State 15-2, 15-4, 15-3 9/3 W vs. Northern Arizona All-lowae Classic Lowae City (2nd) Anather Classic (1st) 10/14 W at Memphis State 15-2, 15-4, 15-3 9/3 W vs. Duke 11-15, 15-15 9/3 W vs.	15-4, 15-9, 15-3 9-15, 15-6, 17-15 15-13, 15-2, 15-3 3-14, 13-15, 10-15 15-2, 15-11, 15-11 15-4, 15-4, 15-1, 15-7 15-3, 15-1, 15-7 15-1, 15-0, 15-7 15-10, 15-4, 17-15 15-4, 15-1, 15-8 15-4, 15-1, 15-10 15-3, 15-10, 15-10 15-2, 11-15, 15-10 15-2, 15-10, 15-10 15-3, 15-10, 15-10 15-2, 15-10, 15-10 15-2, 15-10, 15-10 15-3, 15-9, 15-9 15-3, 15-9, 15-9 15-3, 15-9, 15-9 15-13, 15-8, 15-1 5, 9-15, 15-5, 15-4
1966 (30-3, 8-1 Gateway-T 1st)	9-15, 15-6, 17-15 15-13, 15-2, 15-3 3-14, 13-15, 10-15 15-2, 15-11, 15-11 15-4, 15-4, 15-11 15-7, 15-12, 15-5 15-3, 15-1, 15-7 15-1, 15-0, 15-7 15-10, 15-4, 17-15 15-4, 15-1, 15-8 15-4, 15-1, 15-12 11-15, 9-15, 14-16 15-2, 15-10, 15-10 15-2, 15-10, 15-10 15-2, 15-10, 15-2 15-3, 15-9, 15-9 15-3, 15-9, 15-9 15-13, 15-8, 15-15 5, 9-15, 15-5, 15-4
1986 [30-3, 8-1 Gateway-T1st) 10/10 W at Microphis State 15-9, 15-5, 15-8 9/3 W vs. Northem Arizona 11-15, 15-8 10/15 W at Western Illinois 15-1, 15-15 15-9, 15-1 10/15 W at Western Illinois 15-1, 15-15 15-9, 15-1 10/16 W at Western Illinois 15-1, 15-15 15-9, 15-1 10/16 W at Microphis State 15-9, 15-1, 15-15 15-9, 15-1 10/16 W at Western Illinois 15-1, 15-15 15-9, 15-1 10/16 W at Oracle 15-1, 15-15 15-9, 15-1 10/17 W at Drake 15-1, 15-15 10/17 W at Drake 15-1, 15-15 10/17 W at Microphis State 15-1, 15-15 10/17 W at Drake 15-1, 15-15 10/16 W at Western Illinois 15-1, 15-15 10/16 W at Western Illinois 15-1, 15-15 10/16 W at Microphis State 15-1, 15-15 10/16 W at Drake 15-1, 15-15 10/16 W at Drake 15-1, 15-15 10/16 W at Drake 15-1, 15-15 10/16 W at Microphis State 15-1, 15-15 10/16 W at Drake 15-1, 15-15 10/16 W at Drake 15-1, 15-15 10/16 W at Microphis State 15-1, 15-15 10/16 W at Drake 15-1, 15-15 10/16 W at Microphis State 15-1, 15-15 10/16 W at Drake 15-1, 15-15 10/16 W at Drake 15-1, 15-15 10/16 W at Microphis State 15-1, 15-15 10/16 W at Drake 15-1, 15-15 10/16 W at Dr	15-13, 15-2, 15-3 3-14, 13-15, 10-15 15-2, 15-11, 15-11 15-4, 15-4, 15-11 15-7, 15-12, 15-5 15-3, 15-1, 15-7 15-4, 15-4, 15-7 15-10, 15-4, 17-15 15-4, 15-1, 15-8 15-4, 15-1, 15-8 15-4, 15-1, 15-10 15-2, 15-10, 15-10 15-2, 15-10, 15-10 15-2, 15-10, 15-10 15-2, 15-10, 15-2 15-3, 15-9, 15-9 15-2, 16-14, 15-5 15-13, 15-8, 15-1 5, 9-15, 15-5, 15-4
Coach: tradge Ahrabi-Fard 10/13 W Winona State 15-2, 15-4, 15-3 All-lova Classic, lova City (3rd) 9/5 W Drake 15-1, 15-1, 15-6 10/17 W *at Bradley 15-5, 15-4, 15-5 15-4, 15-5 15-4, 15-5 10/20 W *at Drake 15-1, 15-1, 15-8 15-1 10/20 W *at Drake 15-1, 15-8, 15-10 10/23 L at Northwestem 8-15, 13-15, 15-8, 15-10, 7-15 10/24 W Loyola (III.) 15-0, 15-0, 15-1, 15-1, 15-1, 15-2 10/24 W Loyola (III.) 15-0, 15-0, 15-1, 15-1, 15-1, 15-2 10/24 W Loyola (III.) 15-0, 15-0, 15-1, 15-1, 15-1, 15-2 10/24 W Loyola (III.) 15-0, 15-0, 15-1, 15-1, 15-1, 15-2 10/24 W Loyola (III.) 15-0, 15-0, 15-1, 15-1, 15-1, 15-2 10/24 W Loyola (III.) 15-0, 15-0, 15-1, 15-1, 15-1, 15-2 10/24 W Loyola (III.) 15-0, 15-0, 15-1, 15-1, 15-1, 15-2 10/24 W Loyola (III.) 15-0, 15-0, 15-1, 15-1, 15-1, 15-2 10/24 W Loyola (III.) 15-0, 15-0, 15-1, 15-1, 15-1, 15-2 10/24 W Loyola (III.) 15-0, 15-0, 15-1, 15-1, 15-1, 15-2 10/24 W Loyola (III.) 15-0, 15-0, 15-1, 15-1, 15-1, 15-2 10/24 W Loyola (III.) 15-0,	3-14, 13-15, 10-15 15-2, 15-11, 15-11 15-4, 15-4, 15-1 15-7, 15-12, 15-5 15-3, 15-1, 15-7 15-4, 15-4, 15-7 15-10, 15-4, 17-15 15-4, 15-1, 15-8 15-4, 15-1, 15-8 15-4, 15-1, 15-1 15-4, 15-1, 15-1 15-4, 15-1, 15-1 15-3, 15-10, 15-1 15-2, 16-14, 15-5 15-3, 15-9, 15-9 15-2, 16-14, 15-5 15-13, 15-8, 15-1 5, 9-15, 15-5, 15-4
10/16 W *at Western Illinois 15-11, 15-5, 15-9 9/8 L at lowa 10-15, 16 9/6 W Dake 15-3, 15-1, 15-6 10/17 W *at Bradley 15-4, 15-5 10/18 W *at Bradley 15-4, 15-5 10/18 W *at Bradley 15-4, 15-5 10/18 W *at Bradley 15-4, 15-5, 15-7 10/20 W *at Bradley 15-4, 15-5, 15-7 15	15-2, 15-11, 15-11 15-4, 15-4, 15-11 15-7, 15-12, 15-5 15-3, 15-1, 15-7 15-4, 15-4, 15-7 15-10, 15-4, 17-15 15-4, 15-1, 15-8 15-4, 15-1, 15-8 15-4, 15-2, 15-12 15-3, 15-10, 15-10 15-2, 11-15, 15-5 15-5, 15-10, 15-2 15-3, 15-9, 15-9 15-2, 16-14, 15-5 15-13, 15-8, 15-1 5, 9-15, 15-5, 15-4
976 W Valparaiso 15-3, 15-1, 15-6 10/17 W *at Bradley 15-6, 15-4, 15-5 9/9 W vs. Drake 19/6 W Missouri State 15-1, 15-7, 15-7 10/20 W *at Univational (1st) 15-1, 15-8, 15-10, 15-6 10/12 W Loras 15-10, 15-6 15-10, 15-6 15-10, 15-8 11-10, 15-10, 15-10 11-10, 15-10,	15-2, 15-11, 15-11 15-4, 15-4, 15-11 15-7, 15-12, 15-5 15-3, 15-1, 15-7 15-4, 15-4, 15-7 15-10, 15-4, 17-15 15-4, 15-1, 15-8 15-4, 15-1, 15-8 15-4, 15-2, 15-12 15-3, 15-10, 15-10 15-2, 11-15, 15-5 15-5, 15-10, 15-2 15-3, 15-9, 15-9 15-2, 16-14, 15-5 15-13, 15-8, 15-1 5, 9-15, 15-5, 15-4
9/6 W Valparaiso 15-1, 15-7, 15-7 10/20 W *at Drake 15-6, 15-6, 12-15, 15-13 9/16 W Missouri 9/17 W Central Michigan 9/16 W Missouri 9/16 W St.Ambrose 9/16 W	15-4, 15-4, 15-11 15-7, 15-12, 15-5 15-3, 15-1, 15-7 15-4, 15-4, 15-7 15-10, 15-4, 17-15 15-4, 15-1, 15-8 15-4, 15-1, 15-10 15-3, 15-10, 15-10 15-2, 11-15, 15-5 15-5, 15-10, 15-2 15-3, 15-9, 15-9 15-2, 16-14, 15-5 15-13, 15-8, 15-1 5, 9-15, 15-5, 15-4
9/8 W Central 15-2, 15-8, 15-3 15-1, 15-8, 15-10 15-1, 15-8, 15-10 15-1, 15-8, 15-10 15-1, 15-8, 15-10 15-1, 15-8, 15-10, 15-10 10/23 L at Northwesterm B-15, 13-15, 15-8, 15-10, 7-15 9/19 W S.t. Ambrose 9/15 S.t.	15-7, 15-12, 15-5 15-3, 15-1, 15-7 15-4, 15-4, 15-7 15-10, 15-4, 17-15 15-4, 15-1, 15-8 15-4, 15-2, 15-12 11-15, 9-15, 14-16 15-3, 15-10, 15-10 15-2, 11-15, 15-5 15-3, 15-10, 15-2 15-3, 15-9, 15-9 15-2, 16-14, 15-5 15-13, 15-8, 15-1 5, 9-15, 15-5, 15-4
10/23 L 2 L L L L L L L L	15-3, 15-1, 15-7 15-4, 15-4, 15-7 15-10, 15-4, 17-15 15-4, 15-1, 15-8 15-4, 15-2, 15-12 11-15, 9-15, 14-16 15-3, 15-10, 15-10 15-2, 11-15, 15-5 15-3, 15-10, 15-2 15-3, 15-9, 15-9 15-2, 16-14, 15-5 15-13, 15-8, 15-1 5, 9-15, 15-5, 15-4
10/24 W Second State 15-6, 15-10, 15-6 10/30 W Eastern Illinois 15-10, 15-1	15-4, 15-4, 15-7 15-1, 15-0, 15-7 15-10, 15-4, 17-15 15-4, 15-1, 15-8 15-4, 15-2, 15-12 11-15, 9-15, 14-16 15-3, 15-10, 15-10 15-2, 11-15, 15-5 15-5, 15-10, 15-2 15-3, 15-9, 15-9 15-2, 16-14, 15-5 15-13, 15-8, 15-1 5, 9-15, 15-5, 15-4
10/12 W Loyola (III.) 15-10, 15-0, 14-16, 15-3 Saint Louis Invitational, Saint Louis Invitational Saint Louis Invita	15-1, 15-0, 15-7 15-10, 15-4, 17-15 15-4, 15-1, 15-8 15-4, 15-2, 15-12 11-15, 9-15, 14-16 15-3, 15-10, 15-10 15-2, 11-15, 15-5 15-5, 15-10, 15-2 15-3, 15-9, 15-9 15-2, 16-14, 15-5 15-13, 15-8, 15-1 5, 9-15, 15-5, 15-4
9/12 W Cleveland State	15-10, 15-4, 17-15 15-4, 15-1, 15-8 15-4, 15-2, 15-12 11-15, 9-15, 14-16 (5-3, 15-10, 15-10 15-2, 11-15, 15-5 15-5, 15-10, 15-2 15-3, 15-9, 15-9 15-2, 16-14, 15-5 15-13, 15-8, 15-1 5, 9-15, 15-5, 15-4
9/13 W Illinois-Chicago 15-8, 15-1, 15-2 10/31 W "Southern Illinois 15-6, 15-5, 15-7 9/22 W at Saint Louis 15-9, 15-9 17-9 17-9 W at Rice 15-10, 15-6, 15-13 17/6 W "at Missouri State 15-1, 15-	15-10, 15-4, 17-15 15-4, 15-1, 15-8 15-4, 15-2, 15-12 11-15, 9-15, 14-16 (5-3, 15-10, 15-10 15-2, 11-15, 15-5 15-5, 15-10, 15-2 15-3, 15-9, 15-9 15-2, 16-14, 15-5 15-13, 15-8, 15-1 5, 9-15, 15-5, 15-4
9/15 W Loras 15-0, 15-4, 15-2 11/3 W lowa 15-6, 11-15, 15-6, 15-12 9/23 W vs. Louisville 9/15, 16-14, 15-10, 15-12 11/6 W *at Missouri State 9-15, 16-14, 15-10, 15-12 9/23 W vs. Murray State 9/20 L vs. Lamar (at Houston, Texas) 15-3, 12-15, 15-8, 11/7 W *at Wichita State 15-2, 15-2, 15-11 10/3 L Minnesota 15-9, 11/15, 13-15 11/17 W *at Wichita State 15-15, 15-2, 15-2 10/3 L Minnesota 15-9, 11/15 W *illinois State 15-15, 15-1, 15-17, 15-7, 15-10 10/3 W *at Wichita State 15-15, 15-1, 15-17, 15-7, 15-10 10/3 W *at Wichita State 15-15, 15-8, 15-2 15-2 10/14 W *at Missouri State 15-10, 15-11, 15-17, 15-7, 15-10 10/3 W *at Wichita State 15-10, 15-11, 15-12, 15-9, 15-10 10/3 W *at Wichita State 15-10, 15-11, 15-12, 15-9, 15-10 10/3 W *at Wichita State 15-10, 15-11, 15-12, 15-9, 15-10 10/3 W *at Wichita State 15-10, 1	15-4, 15-1, 15-8 15-4, 15-2, 15-12 11-15, 9-15, 14-16 5-3, 15-10, 15-10 15-2, 11-15, 15-5 15-5, 15-10, 15-2 15-3, 15-9, 15-9 15-2, 16-14, 15-5 15-13, 15-8, 15-1 5, 9-15, 15-5, 15-4
9/19 W at Rice 15-10, 15-6, 15-13 9/20 L vs. Lamar (at Houston, Texas) 15-3, 12-15, 15-8, 11-15, 13-15 9/20 W at Houston 15-8, 15-2, 15-7 11-15, 13-15 9/24 W at Drake 15-2, 15-3, 15-2 11/17 L at lowa State 5-15, 15-1, 15-17, 15-7, 7-15 9/26 W Northwest Missouri State 15-4, 15-1, 15-4 9/27 W Seint Louis 15-4, 15-2, 15-0 19/28 W at Loras 15-3, 15-4, 15-6 10/8 W at Loras 15-5, 15-7, 15-10 10/10 W vs. Xavier 15-5, 15-7, 15-10 10/11 W at Indiana State 15-1, 15-1, 15-15, 15-15 10/14 W "This state 15-1, 15-10, 15-10 10/15 W at Eastern Illinois 15-1, 15-15, 15-15 10/16 W at State 15-1, 15-15, 15-15 10/17 W "This state 15-13, 15-17, 15-15 10/18 W at Loras 15-10, 15-15 10/19 W vs. Valparaiso 15-11, 15-15, 15-15 10/19 W vs. Valparaiso 15-11, 15-15, 15-15 10/19 W "This state 15-13, 15-17, 15-15 10/19 W "This state 15-13, 15-17, 15-14 10/19 W "Wichita State 15-13, 15-17, 15-14 10/19 W "This state 15-13, 15-11, 15-15, 15-15 10/19 W "Wichita State 15-13, 15-11, 15-15, 15-15 10/19 W vs. Valparaiso 15-15, 15-15, 15-16 10/19 W "Wichita State 15-13, 15-11, 15-15, 15-15 10/19 W "This state 15-13, 15-11, 15-15, 15-15 10/19 W "Wichita State 15-13, 15-11, 15-15, 15-15 10/19 W "This state 15-13, 15-11, 15-15, 15-15 10/19 W "Wichita State 15-13, 15-11, 15-15, 15-15 10/19 W "This state 15-13, 15-11, 15-15, 15-15 10/19 W "Wichita State 15-13, 15-11, 15-15, 15-15	15-4, 15-2, 15-12 11-15, 9-15, 14-16 15-3, 15-10, 15-10 15-2, 11-15, 15-5 15-5, 15-10, 15-2 15-3, 15-9, 15-9 15-2, 16-14, 15-5 15-13, 15-8, 15-1 5, 9-15, 15-5, 15-4
11/7 W *at Wichita State 15-2, 15-2, 15-11 10/3 L Minnesota 15-9, 15-9, 15-9, 15-11, 15-15 11/13 W *Illinois State 15-3, 15-4, 15-6 10/13 W *at Wichita State 15-10, 15-4, 15-6 10/13 W *at Wichita State 15-10, 15-1, 15-15 10/20 W *at Missouri State 15-10, 15-1, 15-10, 15-4 10/20 W *at Missouri State 15-10, 15-1, 15-10, 15-4 10/20 W *at Drake 15-2, 15-3, 15-2 11/17 L at lowa State 5-15, 15-1, 15-17, 15-7, 7-15 10/20 W *Southern Illinois 10/21 W *Eastern Illinois 10/27 W *at Bradley W *at Windiana State 15-12, 15-9, 15-5 10/28 W *at Windiana State 15-4, 15-2, 15-0 10/20 W *southern Illinois 10/27 W *at Bradley W *at Windiana State 15-10, 15-10, 15-6 10/28 W *at Windiana State 15-10, 15-11, 15-15, 15-10 10/20 W *at Drake 15-10, 15-10, 15-10 10/20 W *at Drake 10/20 W	11-15, 9-15, 14-16 15-3, 15-10, 15-10 15-2, 11-15, 15-5 15-5, 15-10, 15-2 15-3, 15-9, 15-9 15-2, 16-14, 15-5 15-13, 15-8, 15-1 5, 9-15, 15-5, 15-4
11-15, 13-15 11/13 W *Illinois State 15-3, 15-4, 15-6 10/13 W *at Wichita State 15-9, 15-2, 15-2 10/14 W *at Missouri State 15-15, 15-2, 15-2 10/14 W *at Missouri State 15-15, 15-2, 15-2 10/14 W *at Missouri State 15-17, 15-17, 15-7 10/20 W *Southern Illinois 10/21 W *at Missouri State 15-17, 15-18, 15-1 10/20 W *at Missouri State 15-17, 15-18, 15-1 10/20 W *at Missouri State 15-17, 15-18, 15-1 10/21 W *at Missouri State 15-17, 15-18,	15-3, 15-10, 15-10 15-2, 11-15, 15-5 15-5, 15-10, 15-2 15-3, 15-9, 15-9 15-2, 16-14, 15-5 15-13, 15-8, 15-1 5, 9-15, 15-5, 15-4
9/20 W at Drake 15-8, 15-2, 15-7 15-10 11/14 W "Indiana State 15-5, 15-2, 15-2 10/14 W *at Missouri State 6-15, 15-8, 15-9, 15-9 10/20 W *Southern Illinois 10/21 W *Eastern Illinois 10/21 W *At Bradley W *At Western Illinois 10/21 W *At Western Illinois 10/21 W *It Nois	15-2, 11-15, 15-5 15-5, 15-10, 15-2 15-3, 15-9, 15-9 15-2, 16-14, 15-5 15-13, 15-8, 15-1 5, 9-15, 15-5, 15-4
9/24 W at Drake 15-2, 15-3, 15-2	15-5, 15-10, 15-2 15-3, 15-9, 15-9 15-2, 16-14, 15-5 15-13, 15-8, 15-1 5, 9-15, 15-5, 15-4
## Coach: Iradge Ahrabi-Fard ## Indiana State 15-4, 15-1, 15-4 10/11 W 15-12, 15-8 15-12, 15-15 10/14 W 15-12, 15-9 15-1, 15-1, 15-1 10/12 W 15-12, 15-9 15-1, 15-1, 15-1 10/13 W 15-12, 15-9 15-1, 15-1, 15-1 10/13 W 15-12, 15-9 15-1, 15-1, 15-1 10/13 W 15-12, 15-9 15-1, 15-1, 15-1 10/14 W 15-12, 15-9 15-1, 15-1, 15-1 10/15 W 15-12, 15-9 15-1, 15-1, 15-1 10/16 W 15-12, 15-9 15-1, 15-1, 15-1 10/16 W 15-12, 15-9 15-1, 15-1, 15-1 10/16 W 15-12, 15-9 15-12, 15-9 15-12, 15-9 15-12, 15-9 15-12, 15-13, 3-15, 15-17, 6-15 10/16 W 15-12, 15-13, 15-17, 6-15 10/16 W 15-12, 15-13, 15-17, 6-15 10/17 W 15-12, 15-13, 15-17, 6-15 10/18 W 15-12, 15-13, 15-17, 6-15 10/19 W 15-12, 15-13, 15-17, 6-15 10/19 W 15-12, 15-13, 15-17, 6-15 15-12, 15-13, 15-17, 6-15 10/19 W 15-12, 15-13, 15-17, 6-15 15-12, 15-13, 15-17, 6-15 15-12, 15-13, 15-17, 6-15 15-12, 15-13, 15-17, 6-15 15-12, 15-13, 15-17, 6-15 15-12, 15-13, 1	15-3, 15-9, 15-9 15-2, 16-14, 15-5 15-13, 15-8, 15-1 5, 9-15, 15-5, 15-4
9/26 W Northwest Missouri State 15-4, 15-1, 15-4 11/20 W Southern Illinois 15-12, 15-8, 15-10 10/27 W *at Bradley 11/21 W Missouri State 15-12, 15-9, 15-5 10/28 W *at Western Illinois 15-4, 15-2, 15-0 NCAA Tournament 10/31 W at lowa State 15-6, 15-7, 15-9, 15-6 12/3 L at Nebraska 9-15, 1-15, 6-15 11/3 W *at Drake 15-6, 15-7, 15-10 NCAA Tournament 11/10 W *at Drake 15-12, 15-3, 15-10 NCAA Tournament 11/10 W *at Drake 15-12, 15-3, 15-10 NCAA Tournament 11/10 W *at Drake 15-13, 15-15, 15-5 NCAA Tournament 11/10 W *at Drake 15-14, 15-15, 15-5 NCAA Tournament 11/10 W *at Drake 15-14, 15-15, 15-5 NCAA Tournament 11/10 W *at Drake 15-14, 15-15, 15-5 NCAA Tournament 11/10 W *at Drake 15-15, 15-15 NCAA Tournament 11/10 W *at Drake 15-15, 15-15 NCAA Tournament 11/10 W *at Drake 15-15, 15-15 NCAA Tournament 11/10 W *Indiana State 11/10 W *Indiana State 11/10 W *Indiana State 11/10 W *Indiana State 15-13, 3-15, 15-15 NCAA Tournament 11/10 W *Indiana State 11/10 W *Indiana State 15-15, 15-15 NCAA Tournament 11/10 W *Indiana State 1	15-2, 16-14, 15-5 15-13, 15-8, 15-1 5, 9-15, 15-5, 15-4
9/27 W Western Illinois 9/27 W Saint Louis 15-5, 15-3, 9-15, 15-1 9/30 W at Winona State 15-7, 15-9, 15-6 10/8 W at Loras 15-2, 15-3, 15-3 Sycamore Classic (1st) 10/10 W vs. Xavier 10/11 W at Indiana State 15-10, 15-4, 15-2, 15-3 10/12 W Missouri State 15-7, 15-9, 15-6 11/21 W Missouri State 15-12, 15-9, 15-5 10/28 W *at Western Illinois 10/31 W at Iowa State 15-8, 15-9, 15-6 11/3 W *at Iowa State 15-16, 15-17, 15-10 11/10 W *Indiana State 11/11 Unit Indiana State 11/11 W *Indiana State 11/11 Unit Indiana State 11/11 W *Indiana State 11/11 Unit Indiana State 11/11 Uni	15-13, 15-8, 15-1 5, 9-15, 15-5, 15-4
9/27 W Saint Louis 15-4, 15-2, 15-0 NCAA Tournament 10/31 W at lows State 15-8, 15-9, 15-6 15/9, 15-6 15/9, 15-6 15/9, 15-6 15/9, 15-6 15/9, 15-6 15/9, 15-6 15/9, 15-6 15/9, 15-6 15/9, 15-6 15/9, 15-7, 15-10 10/10 W vs. Xavier 15-5, 15-7, 15-10 10/11 W at Indiana State 15-11, 15-12, 15-3 15/10/14 W *Drake 15-11, 15-5, 15-5 10/14 W *Drake 15-11, 15-5, 15-5 10/24 L *at Southern Illinois 15-1, 15-7, 15-10 10/25 W *at Eastern Illinois 15-1, 15-10, 15-8, 15-5 11/1 W *Missouri State 15-13, 15-11, 7-15, 12-15, 16-14 11/1 W *Missouri State 15-13, 15-11, 7-15, 12-15, 16-14 11/1 W *Missouri State 15-13, 15-11, 7-15, 12-15, 16-14 11/1 W *Missouri State 15-13, 15-	5, 9-15, 15-5, 15-4
9/30 W at Winona State 15-7, 15-9, 15-6 15/8	
10/8 W at Loras 15-2, 15-3, 15-3	15-5, 15-1, 15-6
Sycamore Classic (1st) 1988 (23-10, 8-1 Gateway-T1st) 11/10 W *Indiana State 10/10 W vs. Xavier 15-5, 15-7, 15-10 Coach: Iradge Ahrabi-Fard 11/10 W *Indiana State 11/11 L *Illinois State 8-15, 13-15, 3-15,	15-4, 13-15, 15-7
10/10 W vs. Xavier 15-5, 15-7, 15-10	15-7, 15-7, 15-6
10/11 W at Indiana State 15-1, 15-12, 15-3	
10/11 W vs. Valparaiso 15-11, 15-5, 15-5 10/14 W *Drake 15-1, 15-0, 15-4 10/24 L *at Southern Illinois 10/25 W *at Eastern Illinois 10/31 W *Wichita State 10-15, 15-10, 15-8, 15-5 11/1 W *Missouri State 15-13, 15-15, 15-10 10/31 W *Missouri State 15-13, 15-13, 15-15 10/31 W *Missouri State 10-15, 15-10, 15-8, 15-5 10-15, 15-7, 16-14 10/31 W *Missouri State 15-13, 15-13, 15-13 10-15, 15-10, 15-8, 15-5 10-15, 15-7, 16-18, 15-4 10-15, 15-10, 15-8, 15-5 11/1 W *Missouri State 15-13, 15-11, 7-15, 12-15, 16-14 11/3 W *Missouri State 15-13, 15-13, 15-13 11/3 W vs. Missouri State 15-10, 15-11, 11-15, 15-10 11/1 Nv vs. Fairleigh-Dickinson 14-16 11/1 Nv vs. Gonzaga 15-11, 5-11, 15-11 11/1 V vs. William & Mary 6-15, 11-15, 11/1 V vs. William & Mary 6-15, 11-15, 11/1 V vs. William & Mary 6-15, 11-15, 11/1 V vs. At Indiana State 15-12, 15-3, 15-1 11/1 Nv vs. Alissouri State 15-10, 15-11, 11-15, 15-10 11/19 L at Illinois State 15-10, 15-11, 11-15, 15-10 11/19 L at Illinois State 15-10, 15-11, 11-15, 15-10 11/19 L at Illinois State 15-10, 15-11, 11-15, 15-10 11/19 L at Illinois State 15-10, 15	
10/14 W *Drake 15-1, 15-0, 15-4 9/3 L vs. lowa State 15-12, 13-15, 15-17, 6-15 11/19 L at Illinois State 15-10, 10/24 L *at Southern Illinois 6-15, 15-7, 11-15, 13-15 9/3 W vs. Drake 15-10, 15-11, 11-15, 15-10 National Invitational Volleyball Championship, 10/25 W *at Eastern Illinois 15-1, 15-7, 15-4 Jayhawk Classic, Lawrence, Kan. (1st) 12/1 W vs. Fairleigh-Dickinson 14-16 11/1 W *Missouri State 15-13, 15-11, 7-15, 12-15, 16-14 9/9 W vs. George Washington 15-5, 15-7, 16-18, 15-4 12/1 W vs. Gonzaga 15-11, 9/9 W at Kansas 15-5, 11-15, 15-11, 15-4 12/1 L vs. William & Mary 6-15, 11-15, 11/10 W vs. William & Mary 6-15, 11-15, 15-11 17/10 W vs. Halidiana State 15-4, 15-3, 15-1 9/10 W vs. Aubum 15-12, 2-15, 13-15, 15-13, 15-9 1990 (28-5, 9-0 Gateway1st)	
10/24 L *at Southern Illinois 6-15, 15-7, 11-15, 13-15 9/3 W vs. Drake 15-10, 15-11, 11-15, 15-10 National Invitational Volleyball Championship, 10/25 W *at Eastern Illinois 15-1, 15-7, 15-4 Jayhawk Classic, Lawrence, Kan. (1st) 12/1 W vs. Fairleigh-Dickinson 14-16 10/31 W *Missouri State 15-13, 15-10, 15-8, 15-5 9/9 W vs. George Washington 15-5, 15-7, 16-18, 15-4 12/1 W vs. Gonzaga 15-11, 5-1	3-15, 13-15, 7-15
10/25 W *at Eastern Illinois 15-1, 15-7, 15-4	
10/31 W *Wichita State 10-15, 15-10, 15-8, 15-5 9/9 W vs. George Washington 15-5, 15-7, 16-18, 15-4 12/1 W vs. Gonzaga 15-11, 9/10 W *Missouri State 15-13, 15-11, 7-15, 12-15, 16-14 9/9 W at Kansas 15-5, 11-15, 15-11, 15-4 12/1 L vs. William & Mary 6-15, 11-15, 15-11, 17-15,	6, 15-1, 15-7, 15-5
11/1 W *Missouri State 15-13, 15-11, 7-15, 12-15, 16-14 9/9 W at Kansas 15-5, 11-15, 15-11, 15-4 12/1 L vs. William & Mary 6-15, 11-15, 15-11, 15-4 11/4 W lowa State 15-12, 15-9, 11-15, 15-13 9/10 W vs. Wichita State 15-8, 15-5, 7-15, 15-6 11/7 W *at Indiana State 15-4, 15-3, 15-1 9/10 W vs. Aubum 15-12, 2-15, 13-15, 15-13, 15-9 1990 (28-5, 9-0 Gateway1st)	1-15, 15-12, 15-10
11/4 W lowa State 15-12, 15-9, 11-15, 15-13 9/10 W vs. Wichita State 15-8, 15-5, 7-15, 15-6 11/7 W *at Indiana State 15-4, 15-3, 15-1 9/10 W vs. Aubum 15-12, 2-15, 13-15, 15-13, 15-9 1990 (28-5, 9-0 Gateway1st)	
11/7 W *at Indiana State 15-4, 15-3, 15-1 9/10 W vs. Aubum 15-12, 2-15, 13-15, 15-13, 15-9 1990 (28-5, 9-0 Gateway1st)	
to to, to,	
11/11 W at lowa 15-13, 16-14, 4-15, 15-9 9/16 L lowa 15-13, 3-15, 14-16, 10-15 UNI Invitational (1st)	
	15-4, 15-10, 15-6
11/15 W *Western Illinois 15-3, 15-4, 15-10 Georgetown Invitational, Washington, D.C. (3rd) 9/2 W Illinois-Chicago	16-14, 15-6, 15-6
	15-11, 15-1, 15-6
11/21 W Southern Illinois 15-13, 9-15, 15-7, 15-4 9/24 L vs. Loyola Marymount 7-15, 15-11, 11-15, 15-12, All-lowa Classic, Ames (1st)	
11/22 W Missouri State 11-15, 15-9, 11-15, 15-4, 15-9 15-17 9/8 W vs. Drake	15-3, 15-9, 15-8
	6, 15-4, 15-6, 15-5
12/6 L at Illinois 15-9, 1-15, 6-15, 10-15 9/27 W St. Ambrose 15-6, 15-3, 15-1 UC-Irvine Anteater Invitational, Irvine, Calif. (1st.)	
Tulane Invitational, New Orleans, La. (1st) 9/14 W vs. U.S. International	15-5, 15-3, 15-5
	15-9, 15-10, 15-7
	15-6, 10-15, 15-4
0.0 111 01 1 10	13-15, 15-3, 15-0
	15-11, 15-1, 15-3
9/5 W Valparaiso 15-10, 15-3, 15-6 10/7 W Kansas 15-4, 15-10, 15-7 9/22 W UW-Milwaukee	15-2, 15-8, 15-7
	14-16, 15-9, 15-1
	15-13, 15-9, 15-2
	2-15, 15-1, 15-11
	5-15, 12-15
	5-10, 15-6, 15-12
0//0 1// 10.1	15-8, 15-12, 15-2
0//0 14/ 14/ 12 . 0 . 45/4 45/0 44/5 45/4	
	15-7, 10-15, 15-7
	5-11, 15-2, 15-10
	5-11, 15-2, 15-10 i, 15-6, 15-6, 15-4
	5-11, 15-2, 15-10 5, 15-6, 15-6, 15-4 15-13, 15-2, 15-5
	5-11, 15-2, 15-10 i, 15-6, 15-6, 15-4 15-13, 15-2, 15-5 5-7, 13-15, 16-14
	5-11, 15-2, 15-10 i, 15-6, 15-6, 15-4 15-13, 15-2, 15-5 5-7, 13-15, 16-14 5-10, 15-8, 15-11
0.005 14/ 14/ 14/ 14/ 14/ 14/ 14/ 14/ 14/ 14/	5-11, 15-2, 15-10 6, 15-6, 15-6, 15-4 15-13, 15-2, 15-5 5-7, 13-15, 16-14 5-10, 15-8, 15-11 15-2, 15-9, 15-11
11/0 VV GLOGGISH HIIIIOIS	5-11, 15-2, 15-10 i, 15-6, 15-6, 15-4 15-13, 15-2, 15-5 5-7, 13-15, 16-14 5-10, 15-8, 15-11

11/10	W	*at Eastern Illinois	15-4, 15-8, 15-7
Gatew	ay C	onference Tourname	ent, Cedar Falls (2nd)
11/16	W	Illinois State	16-14, 15-4, 15-5
11/17	L	Missouri State	13-15, 15-11, 13-15, 10-15
Nation	al In	vitational Volleyball	Championship, Knoxville, Tenn.
11/29	W	vs. Akron	15-10, 15-10, 15-8
11/29	L	vs. Boise State	15-10, 15-7, 14-16, 10-15, 12-15
11/30	L	vs. Arkansas State	15-8, 7-15, 11-15, 7-15
11/30	L	vs. Georgia	15-7, 8-15, 15-17, 12-15

1991 (2	23-8,	8-1 Gateway-T1st)	
Coach	ı: Ira	dge Ahrabi-Fard	
Boise 3	State	Labor Day Classic, B	loise, Idaho (2nd)
8/30	W	vs. Utah	15-6, 16-17, 17-16, 15-8
8/30	L	vs. Brigham Young	4-15, 13-15, 5-15
8/31	W	at Boise State	15-11, 13-15, 15-8, 15-5
8/31	W	vs. Idaho State	16-14, 15-3, 15-11
9/4	W	Kansas State	15-1, 15-5, 15-8
All-low	va Cla	assic, Des Moines (3r	d)
9/8	L	vs. Iowa State	15-9, 11-15, 15-10, 3-15, 13-15
9/8	W	at Drake	15-8, 15-3, 13-15, 15-4
Huskie	Invit	ational, DeKalb, III. (2	?nd)
9/13	W	vs. Central Michigan	n 15-11, 15-3, 15-8
9/14	W	vs. Dayton	15-1, 10-15, 15-7, 15-7
9/14	L	at Northern Illinois	15-7, 10-15, 14-16, 11-15
Northy	veste	em/Sheraton Classic,	Evanston, III. (4th)
9/20	L	vs. Louisiana State	4-15, 10-15, 8-15
9/21	L	at Northwestern	6-15, 13-15, 15-6, 15-12, 12-15
Wisco	nsin-	Milwaukee Invitation	al, Milwaukee, Wis. (1st)
9/27	W	vs. Valparaiso	15-9, 15-8, 12-15, 15-12
9/28	W	at UW-Milwaukee	15-12, 15-3, 15-11
10/1	W	*at Drake	15-10, 16-14, 15-4
10/12		at Iowa State	15-8, 11-15, 15-8, 5-15, 12-15
10/15		Minnesota	15-9, 9-15, 15-6, 15-4
10/19		Missouri	15-4, 15-11, 15-10
10/20		lowa	15-0, 15-5, 15-5
10/25			15-12, 15-8, 13-15, 9-15, 15-9
10/26			15-4, 15-9, 15-3
11/1	L	*at Missouri State	
11/2	W	*at Wichita State	8-15, 15-4, 15-10, 15-10
11/6	W	Winona State	15-2, 15-6, 14-16, 15-3
	W	*Eastern Illinois	15-3, 15-8, 15-7
0.00	W	*Southern Illinois	15-9, 15-9, 15-6
11/15		*at Western Illinois	
11/16		*at Bradley	15-13, 15-3, 15-4
			nt, Springfield, Mo. (1st)
11/22		vs. Illinois State	15-10, 15-10, 15-12
11/23		vs. Wichita State	15-11, 5-15, 15-4, 15-8
NCAA	Tour	nament	



7-15, 3-15, 6-15

at Long Beach State

1992 (17-9, 11-5 MVC--T3rd)

Coach: Iradge Ahrabi-Fard Syracuse Invitational, Syracuse, N.Y. (T2nd) L vs. Virginia 15-9, 15-11, 6-15, 6-15, 10-15 9/5 L vs. Michigan 15-7, 15-17, 12-15, 4-15 9/5 W at Syracuse 15-5, 15-7, 15-2 All-lowa Classic, Cedar Falls (2nd) 9/12 W lowa 15-12, 15-3, 16-14 9/12 Iowa State 9-15, 8-15, 15-13, 15-13, 13-15 9/18 W *at Southern Illinois 15-7, 15-9, 15-4 9/19 *at Indiana State 13-15, 12-15, 4-15 9/25 W *Wichita State 15-9, 15-4, 12-15, 15-5 15-3, 15-6, 15-7 10/2 W *at Tulsa *at Missouri State 10/3 1 6-15, 8-15, 3-15 10/9 W *Bradlev 15-5, 15-13, 15-8 10/10 L *Illinois State 14-16, 13-15, 10-15 10/13 W *at Drake 15-9, 15-2, 9-15, 15-7 10/16 W *Indiana State 15-4, 15-9, 15-12 10/17 W *Southern Illinois 15-5, 8-15, 15-3, 15-8 10/20 W Loyola (III.) 15-8, 15-9, 15-13 10/23 W at Kansas State 14-16, 15-9, 15-12, 15-11 *at Wichita State 15-12, 11-15, 12-15, 15-11, 8-15 10/24 10/30 W *Missouri State 15-12, 15-11, 15-11 10/31 W *Tulsa 15-2, 15-6, 15-0 Iowa State 11/3 W 6-15, 15-5, 15-9, 12-15, 22-20 *at Illinois State 4-15, 15-5, 12-15, 7-15 11/6 L W *at Bradley 11/7 15-9, 15-11, 15-12 11/13 W *Drake 15-6, 15-1, 15-1 11/14 W UW-Milwaukee 15-0, 15-8, 15-6

1993 (24-6, 13-3 MVC--3rd) Coach: Iradge Ahrabi-Fard

11/20 L vs. Missouri State

San Diego Invitational, San Diego, Calif. (2nd) W vs. Eastern Illinois 15-9, 15-12, 15-5 9/3 W vs. Texas-San Antonio 15-11, 15-6, 15-13 9/4 W vs. Weber State 13-15, 15-10, 15-8, 15-9 9/4 at San Diego 10-15, 10-15, 13-15 1

Missouri Valley Conference Tournament, Normal, III. (T3rd)

16-18, 9-15, 7-15

W Winona State 9/8 15-8, 15-1, 15-4 9/10 W *at Bradley 15-2, 15-5, 15-12 9/11 1 *at Illinois State 11-15, 12-15, 8-15 9/17 W *Wichita State 15-13, 11-15, 15-6, 15-12 9/21 W Iowa State 15-2, 15-8, 12-15, 15-8 *at Southern Illinois 9/24 1 7-15, 13-15, 8-15 9/25 W *at Indiana State 16-14, 15-5, 13-15, 12-15, 15-7 * Missouri State 10/1 W 15-8, 15-10, 15-11 10/2 W *Tulsa 15-4, 15-1, 15-6 *Drake 10/6 W 15-7, 15-6, 15-7 10/12 W at Iowa State 15-9, 15-13, 15-4

10/16 W *at Wichita State 15-5, 16-14, 15-6 10/22 W *Indiana State 15-3, 15-12, 15-2 *Southern Illinois 10/23 W 15-7, 15-6, 15-6 10/29 W *at Tulsa 15-4, 15-4, 15-3 10/30 L *at Missouri State 8-15, 17-15, 14-16, 11-15

11/6 W *at Drake 17-15, 15-11, 15-13 11/12 W Illinois State 15-10, 15-11, 12-15, 13-15, 16-14 11/13 W *Bradley 15-8, 15-7, 15-11 Missouri Valley Conference Tournament, Springfield, Mo. (2nd)

11/19 W vs. Illinois State 15-7, 11-15, 16-14, 15-12 11/20 L at Missouri State 14-16, 6-15, 13-15 National Invitational Volleyball Championship,

Kansas City, Mo. (T3rd)

12/3 W vs. Lehigh 15-7, 15-12, 15-3 12/3 W vs. Wright State 16-14, 15-12, 15-5 W vs. Arkansas State 12/4 12-15, 15-2, 15-10, 15-8 12/4 W vs. Sacramento State 15-5, 6-15, 10-15, 15-7, 15-6 12/5 L vs. Baylor 7-15, 15-13, 15-12, 9-15, 8-15



The 1994 team went 28-2 and won UNI's first NCAA Tournament match ever

1994 (28-2, 19-1 MVC--1st) Coach: Iradge Ahrabi-Fard

Washi	ngtor	State Cougar Challe	nge, Pullman, Wash. (1st)
9/2	W	vs. Gonzaga	8-15, 15-6, 15-10, 15-9
9/2	W	vs. Nevada	9-15, 15-3, 15-7, 15-11
9/3	W	vs. Temple	15-4, 15-6, 15-3
9/3	W	at Washington State	15-12, 15-7, 4-15, 15-8
9/9	W	*Southern Illinois	15-8, 15-5, 15-11
9/10	W	*Evansville	15-6, 15-11, 15-7
9/15	W	*at Indiana State	13-15, 15-10, 15-6, 15-4
9/16	W	*at Bradley	15-9, 15-8, 15-8
9/17	L	*at Illinois State	15-7, 10-15, 14-16, 13-15
9/23	W	*Wichita State	15-2, 15-6, 15-5
9/24	W	*Creighton	15-4, 15-5, 15-3
9/27	W	at lowa	8-15, 15-11, 15-10, 15-11
10/1	W	*at Drake	15-4, 15-6, 15-8
10/4	W	Iowa State	15-3, 15-6, 13-15, 13-15, 15-12
10/7	W	*at Tulsa	15-5, 15-3, 15-7
10/8	W	*at Missouri State	15-17, 15-10, 15-8, 15-10
10/14	W	*Illinois State	15-7, 15-10, 15-5
10/15	W	*Indiana State	15-10, 11-15, 15-6, 15-1
10/16	W	*Bradley	15-4, 15-13, 15-10
10/21	W	*at Wichita State	15-5, 15-4, 15-3
10/22	W	*at Creighton	15-1, 15-1, 15-2
10/25	W	*Drake	15-0, 17-15, 15-10
11/4	W	*Tulsa	15-4, 15-8, 15-0
11/5	W	*Missouri State	15-10, 15-6, 15-11
11/11	W	*at Southern Illinois	15-7, 15-9, 15-11
11/12	W	*at Evansville	15-6, 15-1, 15-5
		,	nament, Cedar Falls (1st)
11/18		Bradley	15-13, 15-9, 15-8
11/19		Drake	15-11, 15-8, 15-5
		nament	
11/30		Rider	15-0, 15-2, 15-3
12/4	L	at Colorado	16-14, 13-15, 9-15, 12-15

1995 (29-2, 20-0 MVC--1st) Coach: Iradge Ahrabi-Fard

oodon. nauge Amabi i aru				
New N	Nexic	co Invitational, Albuqui	erque, N.M. (T1st)	
9/1	W	vs. Kansas	15-13, 15-8, 15-1	
9/2	W	at New Mexico	15-13, 10-15, 15-12, 16-14	
9/2	L	vs. Loyola Marymoui	nt 10-15, 7-15, 5-15	
9/8	W	*Missouri State	15-5, 17-19, 15-5, 16-14	
9/9	W	*Tulsa	15-2, 15-2, 15-4	
9/13	W	at Iowa State	15-12, 15-9, 15-3	
9/15	W	*Drake	15-12, 13-15, 15-8, 15-12	
9/16	W	Western Illinois	15-2, 15-7, 15-5	
9/22	W	*at Illinois State	15-13, 15-10, 15-7	
9/23	W	*at Bradley	15-4, 15-10, 15-8	
9/29	W	*Southern Illinois	15-10, 15-9, 15-6	
9/30	W	*Indiana State	15-2, 15-8, 15-1	
10/1	W	*Evansville	15-2, 15-11, 15-3	
10/6	W	*at Creighton	15-2, 15-4, 15-1	
10/7	W	*at Wichita State	15-10, 15-2, 15-4	
10/11	W	*at Drake	7-15, 9-15, 15-11, 15-10, 17-15	
10/14	W	Northern Illinois	15-11, 15-1, 15-5	
10/20	W	*Bradley	15-8, 15-7, 15-11	

YEAR-BY-YEAR RESULTS



10/21	W	*Illinois State	15-7, 15-3, 15-3
10/27	W	*at Southern Illinois	15-8, 15-2, 15-4
10/28	W	*at Evansville	15-5, 15-13, 15-2
10/29	W	*at Indiana State	15-7, 15-6, 15-13
11/3	W	*Creighton	15-1, 15-4, 15-5
11/4	W	*Wichita State	15-4, 15-8, 15-3
11/10	W	*at Missouri State	15-5, 15-7, 15-8
11/11	W	*at Tulsa	15-10, 15-2, 15-12
Misso	uri Va	alley Conference Tourna	ment, Normal, III. (1st)
		vs. Southern Illinois	15-5, 15-6, 15-5
11/19	W	vs. Drake	10-15, 16-14, 15-10, 15-10
NCAA	Play	-In	
11/25	W	Valparaiso	15-2, 15-5, 15-13
NCAA	Tour	nament	
11/29	W	Colorado	15-7, 15-12, 21-19
12/2	L	at Stanford	12-15, 8-15, 3-15
			100000000000000000000000000000000000000

1996 (20-8, 14-4 MVC--3rd) Coach: Iradge Ahrabi-Fard

Sun Devil Challenge, Tempe, Ariz. L vs. Northern Arizona 15-5, 15-4, 6-15, 13-15, 11-15 8/30 at Arizona State 14-16, 10-15, 9-15 8/31 W vs. Wright State 15-3, 9-15, 15-1, 15-11 8/31 L vs. Arizona 4-15, 13-15, 6-15 Arkansas State Classic, Jonesboro, Ark. W vs. Morehead State 9/6 15-8, 15-13, 15-11 9/6 W at Arkansas State 9-15, 16-14, 15-11, 15-8 9/7 W vs. UMKC 15-1, 15-1, 15-4 9/13 W *Southern Illinois 15-12, 15-7, 15-11 9/14 W *Evansville 15-1, 15-5, 15-6 9/18 W *Bradley 15-6, 15-2, 15-11 W at Western Illinois 9/21 15-3, 15-6, 15-6 W *at Wichita State 9/27 15-4, 15-2, 15-11 9/28 *at Missouri State 7-15, 15-17, 15-3, 11-15 10/4 W *Indiana State 15-12, 15-11, 15-10 10/5 *Illinois State 10-15, 11-15, 15-3, 3-15 10/11 *at Drake 15-6, 5-15, 12-15, 14-16 10/12 W *at Creighton 10-15, 9-15, 15-8, 15-4, 15-7 10/19 W *at Bradley 15-6, 15-9, 15-11 10/25 W *Missouri State 15-5, 9-15, 15-13, 15-0 10/26 W *Wichita State 15-10, 15-0, 15-7 11/1 *at Illinois State 6-15, 7-15, 6-15 W *at Indiana State 11/2 15-10, 15-9, 15-6 11/8 W *Creighton 15-3, 15-8, 15-8 14-16, 15-12, 15-6, 15-9 11/9 W *Drake 11/15 W *at Evansville 15-2, 15-6, 17-15 11/16 W *at Southern Illinois 15-5, 15-12, 16-14 Missouri Valley Conference Tournament, Springfield, Mo. (T3rd) 11/22 W vs. Bradley 15-5, 15-11, 15-7 11/23 L vs. Drake 11-15, 15-5, 10-15, 12-15

1997 (18-9, 13-5 MVC--2nd) Coach: Bobbi Petersen (Interim)

Colorado State Invitational, Fort Collins, Co.

8/29	L	vs. California		9-15, 6-15, 8-15
8/30	W	vs. Central Michiga	an	15-8, 15-12, 15-12
8/31	L	at Colorado State		9-15, 5-15, 10-15
Loyola	Invit	ational, Chicago, III.		
9/5	L	vs. Southeast Miss	souri State	10-15, 15-5, 13-15,
				9-15
9/6	W	vs. Cincinnati	1	5-9, 15-6, 5-15, 15-9
9/6	W	at Loyola (III.)	15-12	2, 15-13, 14-16, 15-9
9/12	W	*at Southern Illino	is 15	9, 15-3, 13-15, 15-9
9/13	W	*at Evansville	12-15, 15-13	3, 12-15, 15-11, 15-9
9/19	W	*Drake	15-6	6, 12-15, 15-10, 15-1
9/20	W	Creighton		15-5, 16-14, 15-7
9/27	W	*Bradley	15-{	3, 10-15, 15-8, 16-14
9/28	W	Western Illinois		15-5, 15-10, 15-6
10/3	L	*at Indiana State	11-15, 13-15	5, 15-11, 15-7, 11-15
10/4	L	*at Illinois State	12-15	5, 13-15, 15-6, 11-15
10/10	W	*Wichita State		15-2, 15-11, 15-11
10/11	W	*Missouri State	12-15	5, 15-12, 16-14, 15-9
10/17	W	*at Creighton	15-6, 15-12	2, 14-16, 11-15, 15-7
10/18	W	*at Drake	16-14, 16-1	14, 9-15, 9-15, 15-12
10/25	L	*at Bradley	15-13, 9-15	5, 15-7, 13-15, 12-15
10/31	L	*Illinois State	10-15	5, 15-10, 12-15, 4-15
11/1	W	*Indiana State	16-14	1, 15-8, 13-15, 15-13
11/7	L	*at Missouri State		6-15, 11-15, 12-15
11/8	W	*at Wichita State	9-15,	15-13, 15-10, 15-11
11/14	W	*Evansville		15-7, 17-15, 15-12
11/15	W			14-16, 13-15, 15-11
Missou	ıri Va	alley Conference Tou	mament, No	rmal, III. (2nd)
11/21	W	vs. Creighton	15-13,	15-10, 11-15, 15-10
11/22	L	at Illinois State		3-15, 11-15, 15-17

1998 (25-3, 18-0 MVC--1st) Coach: Iradge Ahrabi-Fard Florida State Invitational, Tallahassee, Fla.

W vs. Florida International 15-9, 15-10, 15-9 9/5 W vs. Southeastern Louisiana 15-9, 15-5, 15-5 9/5 at Florida State 11-15, 5-15, 15-8, 15-12, 12-15 Northern Illinois Invitational, DeKalb, III. 9/11 L at Northern Illinois 15-8, 9-15, 13-15, 10-15 9/12 W vs. Northeast Louisiana 15-4, 15-1, 15-5 9/12 W vs. Austin Peay 15-9, 15-4, 15-2 9/15 W at Iowa State 15-3, 15-1, 15-4 *at Missouri State 15-9, 18-16, 7-15, 13-15, 17-15 9/18 W 9/19 W *at Wichita State 15-11, 14-16, 15-7, 9-15, 15-13 *at Bradley 9/22 W 15-5, 15-2, 15-8 9/25 W *Creighton 15-11, 15-5, 15-8 9/26 W *Drake 15-1, 16-14, 15-5 10/2 W *at Evansville 10-15, 15-13, 15-11, 15-6 10/3 W *at Southern Illinois 15-5, 15-6, 15-7 10/9 W *Illinois State 15-8, 15-6, 15-3 *Indiana State 10/10 W 15-11, 15-7, 15-6 10/16 W *Missouri State 15-8, 15-7, 15-9 10/17 W *Wichita State 15-5, 15-10, 15-13 10/23 W *at Creighton 15-8, 15-8, 15-5 10/24 W *at Drake 15-9, 15-4, 15-8 10/30 W *Evansville 15-7, 15-7, 15-8 10/31 W *Southern Illinois 11-15, 15-4, 15-6, 7-15, 15-6 11/6 W *at Indiana State 15-11, 11-15, 15-9, 15-11 11/7 W *at Illinois State 15-11, 15-8, 9-15, 12-15, 15-12 11/14 W *Bradley 15-2, 15-7, 15-5 Missouri Valley Conference Tournament, Wichita, Kan. (1st) 15-5, 15-4, 12-15, 15-11 11/21 W vs. Drake 11/22 W vs. Illinois State 15-5, 15-8, 15-12 NCAA Tournament 1st and 2nd Rounds, Fayetteville, Ark.

15-17, 7-15, 5-15

1999 (30-1, 18-0 MVC--1st) Coach: Iradge Ahrabi-Fard

0000		awgo raniani i aia	
9/1	W		16-14, 17-15, 15-10
Orego	n Sta	nte Showcase, Corvall	is, Ore. (1st)
9/3	W		16-14, 13-15, 15-5, 15-7
9/3			15-9, 16-14, 15-0
9/4	W		15-8, 11-15, 15-6, 10-15, 15-6
9/4	W	vs. Portland State	15-12, 15-6, 15-1
9/10	W	*at Illinois State	15-8, 15-9, 15-6
9/11	W	*at Indiana State	15-8, 16-14, 15-10
9/14	W	Iowa State	15-2, 15-3, 15-5
9/15	W	vs. Minnesota (Roch	nester, Minn.)15-17, 15-11, 15-9,
			12-15, 15-11
9/17	W	*Creighton	15-3, 15-5, 15-12
9/18	W	*Drake	15-10, 15-10, 15-9
9/24	W	*at Wichita State	15-12, 9-15, 15-5, 16-14
9/25	W	*at Missouri State	15-13, 15-9, 15-6
10/1	W	*Southern Illinois	15-13, 15-8, 15-4
10/2	W	*Evansville	15-5, 15-5, 15-8
10/5	W	at Western Illinois	15-4, 15-7, 15-6
10/8	W	*Bradley	15-8, 15-7, 15-6
10/15		*at Drake	15-4, 15-8, 15-2
10/16		*at Creighton	15-8, 15-7, 15-6
10/22		*Missouri State	15-6, 15-4, 13-15, 18-16
10/23		*Wichita State	15-6, 15-10, 14-16, 15-12
10/29		*at Evansville	15-3, 15-7, 15-4
10/30		*at Southern Illinois	15-4, 15-8, 15-0
11/6	W	*at Bradley	15-7, 15-6, 15-5
11/12		*Indiana State	15-11, 15-11, 15-11
11/13		*Illinois State	15-6, 15-11, 15-10
			nament, Cedar Falls (1st)
11/19		Missouri State	15-6, 15-9, 17-15
11/20			14-16, 15-7, 15-9, 15-6
		nament 1st and 2nd R	
12/2			12-15, 15-9, 10-15, 15-2, 15-12
12/3			17-15, 10-15, 15-10, 16-14
		ionals, Stockton, Calif.	
12/10	L	at Pacific	2-15, 4-15, 7-15

2000 (29-5, 18-0 MVC--1st) Coach: Iradge Ahrabi-Fard

Pepperdine Invitational, Malibu, Calif. (2nd)

9/1	L	at #8 Pepperdine	11-15,	17-19, 11-15
9/2	W	vs. Wright State	15-3	, 15-9, 15-10
9/2	W	vs. Middle Tennessee State	15-1	2, 15-3, 15-6
9/6	L	vs. #15 Wisconsin (at Dubuque	, lowa)	14-16, 7-15,
				15-8 10-15


Fresno State Invitational Fresno Calif (2nd)

rresno) Sta	te Invitational, Fresno, Ca	lit. (2nd)
9/8	W	vs. Cal StFullerton	15-5, 15-8, 15-13
9/8	W	at Fresno State	15-11, 6-15, 15-5, 15-4
9/9	L	vs. Washington State	10-15, 14-16, 11-15
9/9	W	vs. UC-Riverside	15-11, 15-7, 15-1
9/13	L	vs. #9 Minnesota (at Ro	chester, Minn.) 10-15, 9-15,
			6-15
9/15	W	*Indiana State	15-8, 15-8, 9-15, 15-6
9/16	W	*Illinois State	15-11, 15-3, 15-8
9/19	W	Western Illinois	15-5, 15-6, 15-8
9/22	W	*at Missouri State	15-9, 15-5, 11-15, 15-8
9/23	W	*at Wichita State	15-10, 15-7, 15-3
9/26	W	at lowa	15-9, 15-3, 12-15, 15-5
9/29	W	*Drake	15-4, 15-5, 15-4
9/30	W	*Creighton	15-12, 15-1, 16-14
10/6	W	*at Bradley	15-13, 17-15, 15-4
10/11	W	at Iowa State	15-6, 15-6, 15-7
10/13	W	*at Southern Illinois	15-8, 15-7, 15-5
10/14	W	*at Evansville	15-10, 15-7, 15-8
10/20	W	*Wichita State	15-11, 15-2, 15-5
10/21	W	*Missouri State	15-1, 15-3, 15-6
10/27	W	*at Creighton	15-12, 12-15, 15-7, 16-14

12/3 L vs. Indiana

14-16, 15-6, 18-16, 15-4

10/28 W *at Drake



11/2	W	*Bradley	15-7, 15-10, 15-13
11/10	W	*Evansville	15-3, 15-7, 15-6
11/11	W	*Southern Illinois	16-14, 15-6, 15-5
11/17	W	*at Illinois State	15-6, 15-5, 15-7
11/18	W	*at Indiana State	15-8, 15-6, 15-11
Misso	uni Va	alley Conference Tourname	ent; Terre Haute, Ind. (1st)
		vs. Evansville	15-10, 15-10, 15-9
11/25	W	vs. Illinois State	15-2, 15-5, 15-10
NCAA	Tour	nament 1st and 2nd Roun	ds, Madison, Wis.
12/1	W	vs. Western Michigan	16-14, 8-15, 15-7, 15-8
12/2	L	at #4 Wisconsin	13-15, 16-14, 5-15, 6-15

		, 17-1 MVC1st) obbi Petersen	
		o Invitational, Albug	ueraue. N.M. (1st)
8/31	W	vs. McNeese State	
9/1	W	vs. UTEP	20-30, 30-17, 30-12, 30-18
9/1	W	at New Mexico	30-23, 30-22, 30-7
Badge	er Invi	tational, Madison, VI	
9/7	W	vs. Saint Louis	30-15, 30-11, 30-18
9/8	W	vs. Ball State	30-23, 30-32, 30-17, 30-24
9/8	W	at #3 Wisconsin 3	0-22, 18-30, 31-29, 24-30, 15-13
9/15	W	*Evansville	30-23, 30-20, 30-14
9/16	W	*Southern Illinois	30-22, 30-18, 30-20
9/18	W	UW-Milwaukee 3	0-15, 27-30, 34-32, 29-31, 15-12
9/21	W	*Bradley	30-27, 30-21, 33-35, 30-24
9/24	W	lowa	30-20, 30-21, 24-30, 30-18
9/28	W	*at Wichita State	30-18, 30-22, 30-26
9/29	W	*at Missouri State	30-23, 30-27, 27-30, 30-25
10/5	W	*Illinois State	30-23, 30-23, 30-20
10/6	W	*Indiana State	30-18, 30-17, 30-19
10/12	W	*at Drake	27-30, 30-25, 30-12, 30-17
10/13	W	*at Creighton	30-24, 30-28, 30-27
10/16	W	vs. #19 Notre Dame	e (at Bettendorf, Iowa) 26-30,
			30-14, 30-16, 30-23
10/19	L	*at Bradley 3	3-35, 30-24, 30-25, 28-30, 13-15
10/26	W	*Missouri State	30-20, 33-31, 30-25
10/27	W	*Wichita State	30-20, 30-20, 30-18
11/2	W	*at Indiana State	30-22, 30-22, 30-20
11/3	W	*at Illinois State	30-21, 30-16, 30-21
11/9	W	*Creighton	30-18, 30-22, 30-24
11/10	W	*Drake	30-19, 30-15, 30-18
11/13	W	Iowa State	30-19, 30-20, 30-20
11/16	W	*at Evansville	30-27, 30-26, 30-28
11/17	W	*at Southern Illinois	30-26, 26-30, 30-23, 30-17
Misso	uri Va	alley Conference Tour	mament; Normal, III. (1st)
11 00	14/	as IIII and Canas	20 40 20 47 20 20

11/24 W vs Missouri State 30-17, 25-30, 28-30, 31-29, 15-8

30-13, 30-17, 30-23

11/23 W at Illinois State

		nament 1st and 2nd	d Rounds, Ced	
0.000		Northern Illinois		30-24, 30-25, 31-29
12/1	W			30-21, 30-19, 17-15
	Regi	ionals, Long Beach,		
12/6	L	at #1 Long Beach	State	19-30, 21-30, 14-30
		17-1 MVC1st)		
		obbi Petersen		
		assic, Minneapolis,	Minn.	
8/23	-	vs. #1 Stanford		19-30, 27-30, 19-30
8/24				22-30, 30-23, 15-13
		son Invitational, Fa	irfax, Va. (1st)	
8/30	W	vs. Villanova		30-20, 30-22, 30-16
8/30	W	at George Mason		30-20, 30-12, 30-25
8/31	W	vs. Georgia Tech	27-30,	30-18, 30-23, 30-20
8/31	W	vs. Rice		30-24, 30-20, 30-20
		Classic, Minneapolis	s, Minn. (1st)	
9/6	W	vs. Rhode Island		30-18-, 30-22, 30-18
9/7	W	vs. #7 UCLA		30-20, 30-24, 30-24
9/7	W	at #20 Minnesota	30-28,	30-24, 22-30, 30-16
9/13	W	*at Indiana State		30-20, 30-27, 30-10
9/14	W	*at Illinois State		30-27, 30-24, 30-25
9/18	W	lowa		30-25, 30-18, 30-11
9/20	W	*Drake		30-18, 30-20, 30-15
9/21	W	*Creighton		32-30, 30-21, 30-19
9/28	L	*at Bradley		27-30, 25-30, 28-30
10/4	W	*at Southern Illino	ois	30-22, 30-21, 30-23
10/5	W	*at Evansville		30-18, 30-15, 30-24
10/11	W	*Wichita State		30-27, 27-30, 30-16
10/12	W	*Missouri State	30-22,	30-32, 30-13, 30-26
10/15	W	at Iowa State	22-30,	30-22, 30-18, 30-25
10/18	W	*at Creighton		30-21, 30-17, 30-15
10/19	W	*at Drake		30-19, 30-19, 30-21
10/22	W	at UW-Milwaukee		30-23, 30-21, 30-20
10/25	W	*Bradley	30-28, 30-23	3, 29-31, 27-30, 15-7
11/1	W	*Evansville		30-17, 30-13, 30-20
11/2	W	*Southern Illinois		30-28, 30-10, 30-19
11/8	W	*at Missouri State	30-25,	27-30, 30-26, 24-30,
				15-10
11/9	W	*at Wichita State		30-27, 30-24, 30-25



11/15 W *Illinois State

11/16 W *Indiana State

11/24 W vs. Southern Illinois

SEC Challenge, Orlando, FL (1st)

12/6 W UW-Milwaukee

11/23 W at Bradley

Missouri Valley Conference Tournament, Peoria, III. (1st)

NCAA Tournament 1st and 2nd Rounds, Cedar Falls

11/29 W vs. Georgia 30-23, 30-17, 21-30, 28-30, 15-7 11/30 W vs. #3 Florida 28-30, 30-25, 30-26, 24-30, 15-11

12/7 W #20 Missouri 25-30, 22-30, 30-27, 30-27, 15-10

The 2002 team was the #4 seed for the NCAA Tournament

30-21, 30-23, 30-27

30-25, 30-23, 30-12

30-23, 30-22, 30-18

30-21, 30-19, 30-24

30-18, 30-15, 26-30, 30-27

NCAA Regionals, Gainesville, Fla.

12/13 L vs. #7 Washington State 29-31, 21-30, 21-30

2003 (28-6, 16-2 MVC-2nd) Coach: Bobbi Petersen

Holida	y Inn	Classic, Los Angeles, Cal	lif. (2nd)
8/29		vs. South Carolina	30-23, 30-19, 30-25
8/30	W	vs. Ball State	23-30, 30-25, 30-21, 30-19
8/30	L	at #1 USC	21-30, 16-30, 25-30
9/5	W	at Northern Illinois	30-26, 26-30, 30-27, 30-26
9/9	W	Iowa State	24-30, 30-18, 30-26, 30-16
Radiss	on In	vitational, Kalamazoo, M	lich. (1st)
9/12	W	vs. Niagara	30-16, 30-15, 30-19
9/13	W	vs. Loyola (III.)	30-22, 30-18, 30-17
9/13	W	at Western Michigan	25-30, 30-14, 30-18, 30-25
9/17	L	vs. #22 Minnesota (at R	ochester, Minn.) 30-25,
			24-30, 28-30, 27-30
9/19		*Indiana State	30-21, 30-23, 30-25
9/21		*Illinois State	19-30, 30-21, 30-26, 30-21
9/26		*at Evansville	30-18, 30-17, 30-11
9/27		*at Southern Illinois	30-22, 30-21, 30-15
10/1		at lowa	30-24, 30-13, 30-21
	W	*Creighton	30-16, 31-33, 31-29, 30-27
10/4	W	*Drake	30-13, 30-17, 30-17
	W	*Bradley	30-22, 30-18, 30-19
	W	*at Wichita State	30-22, 30-24, 30-27
10/18	L	*at Missouri State	30-23, 28-30, 17-30, 20-30
10/24		*Southern Illinois	30-21, 30-27, 30-14
10/25		*Evansville	30-18, 30-14, 30-25
10/31		*at Drake	30-25, 30-25, 30-21
11/1	W	*at Creighton	28-30, 30-23, 30-21, 30-21
11/2	L	at #11 Nebraska	21-30, 28-30, 22-30
11/8	W	*at Bradley	29-31, 30-13, 30-26, 30-28
11/11		#11 Notre Dame	30-23, 30-28, 26-30, 30-26
11/14			0, 30-24, 24-30, 30-25, 15-9
11/15	W	*Wichita State	30-24, 30-27, 30-26
11/21	L		, 30-28, 30-27, 26-30, 13-15
11/22			30-18, 30-19, 31-33, 30-16
			ent, Springfield, Mo. (1st)
11/28	W		24-30, 30-21, 30-22, 30-23
	L	at #23 Missouri State	30-21, 17-30, 30-25, 30-25
		nament 1st and 2nd Roun	
12/5	W	vs. #20 UC-Santa Barba	
			26-30, 16-14
12/6	L	at #17 Minnesota	25-30, 30-28, 25-30, 23-30

2004 (22-10, 13-5 MVC-T2nd)

10/20 W at lowa State

2004 (ZZ- 11	J, 13-3 MVC—12NG)	
Coach	: Bo	bbi Petersen	
Clems	on In	vitational, Clemson, S.C.	(2nd)
9/3	W	vs. Winthrop	30-24, 30-21, 21-30, 30-28
9/3	L	at Clemson	31-29, 26-30, 29-31, 27-30
9/4	W	vs. Western Carolina	30-11, 30-18, 30-20
9/4	W	vs. The Citadel	30-26, 30-26, 30-17
Diet Co	oke C	Classic, Minneapolis, Min	n. (4th)
9/10	L	vs. #4 Florida	30-26, 20-30, 11-30, 25-30
9/11	L	vs. #15 Kansas State	27-30, 23-30, 23-30
9/12	L	at #5 Minnesota	30-26, 25-30, 30-32, 24-30
Panthe	er Inv	itational, Cedar Falls, low	ra (1st)
9/17	W	*Bradley	30-26, 30-28, 30-18
9/18	W	Northern Illinois	30-24, 30-28, 30-20
9/18	W	South Florida	30-22, 30-25, 30-9
9/24	W	*at Indiana State	30-26, 30-18, 30-21
9/25	L	*at Illinois State 20-30,	, 30-24, 30-28, 21-30, 13-15
10/1		*Wichita State	24-30, 29-31, 28-30
10/3		*Missouri State	30-28, 18-30, 34-32, 36-34
10/5	W	lowa	30-21, 23-30, 30-27, 30-26
	W	*at Southern Illinois	30-27, 30-21, 30-18
10/9	W	*at Evansville	30-24, 30-24, 30-22
10/15		*Drake	30-17, 30-21, 30-23
10/16	W	*Creighton	30-18, 30-28, 30-27

21-30, 30-27, 35-33, 30-26

YEAR-BY-YEAR RESULTS



							- 40			100	
1							뗗	88	P		
	-	- 1	W					183			
10/22	W	*Illinois State	30-28, 3	30-26, 21	30, 2	23-30,	15-11	9/24	W	*Evansville	
10/23	W	*Indiana State	3	30-17, 24	30, 2	20-17,	31-29	9/27	L	at lowa 28-	30, 30-2
10/29	L	*at Missouri Sta	ite	19	30, 1	2-30,	22-30	9/30	L	*at Bradley	
10/30	L	*at Wichita Stat	e	25	-30, 1	9-30,	20-30	10/7	L	*at Illinois State	
11/5	W	*Evansville		30	-28, 3	30-22,	30-19	10/8	W	*at Indiana State	
11/6	W	*Southern Illinoi	S	30	-25, 3	30-17,	30-17	10/14	W	*Missouri State 22	-30, 30
11/9	W	Western Illinois		30	-28, 3	86-34,	30-24	10/15	L	*Wichita State	38-3
11/12	W	*at Creighton	3	31-29, 20	30, 3	30-21,	30-22	10/21	W	*at Evansville	30-2
11/13	W	*at Drake	2	28-30, 30	18, 3	30-20,	30-16	10/22	W	*at Southern Illinois	30-2
11/16	W	at Notre Dame	30-28, 2	28-30, 29	31,3	30-22,	15-13	10/28	W	*Bradley	30-2
1/20	L	*at Bradley	2	28-30, 30	17, 2	28-30,	24-30	11/4	W	*Indiana State	
Misso	uri Va	alley Conference 1	oumamei	nt, Wichi	ta, Ka	an. (T3	(rd)	11/5	W	*Illinois State	
1/26	L	vs. Missouri Sta	te	26	30, 2	20-30,	26-30	11/11	L	*at #23 Wichita State	9
								11/12	L	*at Missouri State	22-3
2005 (20-12	2, 12-6 MVC-4t	h)					11/15	W	at Western Illinois	30-2

Coach: Robbi Paterson

OUUU	11.	DDDI I GUGISGII	
8/27	W	vs. Illinois-Chicago	30-15, 30-14, 30-26
8/27	W	at Northern Illinois	28-30, 30-24, 30-23, 30-25
Рерре	erdine	Classic, Malibu, Calif. (2	nd)
9/2	L	at #25 Pepperdine	25-30, 26-30, 30-23, 22-30
9/3	W	vs. #22 Colorado State	21-30, 30-24, 26-30, 20-25,
			16-14
9/3	W	vs. Cal State Northridge	30-24, 30-19, 31-33, 30-13
9/7	L	Iowa State	28-30, 24-30, 16-30
Panth	er Inv	itational, Milwaukee, W.	is. (2nd)
9/9	W	at UW-Milwaukee 27-3	0, 30-28, 30-20, 26-30, 15-9
9/10	L	vs. Alabama	26-30, 33-35, 13-30
9/10	W	vs. Toledo	31-29, 30-21, 30-23
0/12	1	ve #5 Minnosota (at Pe	objector Minn \ 21.20

9/13 L vs. #5 Minnesota (at Rochester, Minn.) 29-31, 25-30 W *at Drake 30-27, 30-14, 30-18

W *at Creighton 30-24, 30-27, 33-35, 30-17 9/17 9/23 W "Southern Illinois 30-24, 32-30, 30-22

30-24, 30-22, 30-18 -26, 25-30, 20-24, 18-20 25-30, 28-30, 28-30 19-30, 26-30, 15-30 30-18, 30-26, 30-22 30-28, 21-30, 30-28, 15-4 30, 30-28, 24-30, 30-32 -26, 30-27, 27-30, 30-27 -25, 30-26, 28-30, 30-25 -21, 25-30, 33-31, 30-23 30-26, 30-26, 30-28 30-22, 30-24, 30-21 16-30, 28-30, 21-30 -30, 30-21, 19-30, 27-30 0-26, 21-30, 30-27, 30-16 11/18 L *Creighton 18-30, 22-30, 30-23, 30-27, 14-16 11/19 W *Drake 30-24, 30-19, 30-22 Missouri Valley Conference Tournament, Cedar Falls, Iowa (T3rd) 11/25 W Creighton 30-24, 30-19, 30-22 11/25 L #23 Wichita State 26-30, 30-20, 27-30, 25-30 * Gateway/Missouri Valley Conference Match

2006 (28-8, 16-2 MVC --- 1st) Coach: Bobbi Petersen

Purdue Mortar Board Classic, West Lafayette, Ind. (2nd)

W vs. Albany 27-30, 30-23, 30-19, 30-21 at #16 Purdue 32-34, 21-30, 23-30 8/26 W vs. Clemson 36-38, 30-15, 30-21, 29-31, 15-13 8/30 L at Iowa State 19-30, 30-23, 23-30, 23-30 Regency Suites Midtown Invitational, Atlanta, Ga. (2nd) W vs. Georgia State 30-26, 30-25, 30-20

30-28, 30-26, 30-26

L at Georgia Tech 30-24, 27-30, 22-30, 30-17, 8-15 UNI Invitational, Cedar Falls, Iowa (1st) L Kansas State 27-30, 27-30, 30-28, 31-29 32-34, 27-30, 30-13, 30-24, 15-11 W Alabama W #23 Notre Dame 30-28, 30-30, 32-34, 30-20, 15-11 vs. Minnesota (Rochester, Minn.) 16-30, 22-30, 30-25, 21-30 9/16 W *at Bradley 30-22, 30-24, 30-20 9/17 W North Dakota State 30-24, 30-21, 30-27 9/22 *at Wichita State 13-30, 27-30, 20-30 *at Missouri State 26-30, 25-30, 30-16, 9/23 30-22, 15-13 9/29 W *Evansville 30-13, 30-19, 30-24 9/30 *Southern Illinois 30-20, 30-16, 30-18 10/6 W *at Creighton 23-30, 30-22, 22-30, 30-22, 15-13 10/7 *at Drake 30-26, 30-20, 30-24 10/13 W *Indiana State 30-16, 30-16, 31-29 10/14 W *Illinois State 30-25, 30-24, 30-24 10/20 W *Missouri State 30-16, 30-26, 18-30, 30-19 10/21 L *Wichita State 29-31, 30-28, 22-30, 20-30 10/27 W *at Southern Illinois 30-13, 30-25, 30-21 10/28 W *at Evansville 30-24, 30-17, 30-28 11/3 W 30-11, 30-13, 30-22 11/4 W *Creighton 30-23, 30-23, 30-27 11/7 W Western Illinois 30-17, 30-17, 30-18 *at Indiana State 11/10 W 30-10, 30-18, 30-20 11/12 W *at Illinois State 34-36, 30-26, 30-19, 30-26 11/18 W *Bradley 30-25, 30-16, 30-24 Missouri Valley Conference Tournament, Cedar Falls, Iowa (1st) 11/24 W Creighton 30-28, 33-31, 30-24

30-19, 30-26, 30-16

30-26, 30-24, 30-19

16-30, 16-30, 14-30

27-30, 30-27, 30-23, 30-28

W vs. Georgia

11/25 W Missouri State

L at #1 Nebraska

12/1 W Winthrop

NCAA Tournament 1st and 2nd Rounds, Lincoln, Neb.



W vs. Mississippi State

Anderson, Jill	1983	Dietz, Patricia	2002-06	Makoben, Stacy	1989-92	Schaab, Michelle	1982-83
Arganbright, Jill	1999-03	Discher, Beth	2006-present	Marovich, Kate	1993-96	Schmitz, Melissa	2003-present
Arneson, Jenny	1992	Duffy, Kelly	1984	May, Stephanie	2003-06	Schneckloth, Jeni	1996-00
Arney, Jennifer	1980	Eder, Sylvia	1982-85	McCaffrey, Kim	1997-01	Schoeberl, Jill	1993-95
Aschoff, Shannon	2006-present	Eich, Kerri	1994-98	McCann, Maryellen	1984-87	Schroeder, Kris	1987-91
Auker, Alex	1997-00	Epley, Katie	2000-01	McCarville, Peg	1980	Sexton, Tracey	1984-85
Bakker, Brittany	2003-present	Galer, Kara	1992-95	Meeker, Lisa	1983-86	Sherwood, Andrea	1996
Becker, Bobbi	1986-89	Galer, Kate	1992-96	Meester, Dawn	1989-92	Shurr, Carrie	1991-94
Becker, Jennifer	1989-92	Germann, Stephanie	2001-05	Metz, Allison	1995-96	Siegler, Julie	1990-93
Becker, Michelle	1992-95	Goedken, Lynne	1980-81	Miller, Lisa	1980-82	Smith, Kelly	1996
Belzung, Kristin	2003-present	Grunder, Kayla	2005-present	Mills, Tricia	1990-93	Sprague, Jill	1985-88
Benson, Jessa	2006-present	Hansen, Janelle	1983	Moeller, Deann	1994-95	Stelken, Ashten	2005-present
Bernhardt, Mary	1984-87	Hanson, Crystal	2003-04	Muehlbauer, Jill	1982	Tink, Rachael	2001-04
Blankenship, Ellie	2007	Harvey, Jenny	1992	Nauman, Lori	1981-82	Tonn, Dana	1985-88
Boehmer, Donna	1983-84	Hassman, Sue	1982	Niemeyer, Danice	1990-92	VanHofwegen, Holly	1996-99
Brandt, Sandee	1988-89	Hirsch, Erin	2000-04	O'Brien, Molly	2000-03	Varley, Courtney	2005-06
Brazda, Danielle	2003-present	Hirsch, Maya	1997-00	Oleen, Kristie	1988-91	Vermeer, Shari	2000-04
Breithaupt, Lisa	1981-82	Holub, Julie	1982	Oexmann, Sarah	2006-present	Vinson, Jolene	1984
Brewer, Sue	1980-81	Homan, Angie	1985-87	Parkin, Tina	1994-96	Waligora, Karen	1983
Burke, Mandie	1997-98	Humpal, Trista	2002-06	Payton, Bre	2007	Walter, Jenny	2002
Burow, Michelle	2007	Hutchins, Shawna	1985-88	Perau, Missy	1996	Walters, Natalie	1990-93
Burvee, Michelle	2000-03	Jensen, Sandy	1983-84	Perry, Shannon	1995-99	Warren, Kari	1983-86
Carlson, Andrea	1997-00	Karsten, Kali	2006-present	Pettit, Dionne	1990-93	Weber, Miranda	1998-02
Cramer, Lisa	1985-86	Kester, Kim	1999-02	Pettit, Tammy	1980-82	Weber, Shishonee	1994-98
Crowley, Katie	1988-91	Kreple, Bobbie	1987-90	Petty, Angie	1992	Witt, Jane	1983
Curran, Alexa	1994	Kroemer, Kris	1989	Pins, Lisa	1982-83	Witte, Kate	1980-81
Cuttell, Denise	1987-90	Langguth, Teresa	1980	Potts, Sue	1980-82	Wolf, Jill	1995-96
Cuttell, Dianne	1992-94	Lawrence, Lauren	1984-86	Powers, Julie	1980-81	Woodin, DeAnn	1997
Dall, Amy	1982-84	Lehman, Pam	1980-81	Rowen, Laura	2003-present	Workman, Mindy	1994-98
Davis, Ann	1980-81	Lemek, Abby	2000-04	Ruess, Michelle	1988	Worrell, Jessi	2000-03
Depping, Dayna	1998-99	Less, Chris	1988-91	Sampson, Amy	2005-present		
DeVries, Jodi	1997-99	Long, Erin	1994-96	Saunders, Chelsea	2007		



ALL-TIME ROSTER (BY NUMBER)

1		7		14		25	
Blankenship, Ellie	2007	Bernhardt, Mary	1986-87	Aschoff, Shannon	2006-present	McCann, Maryellen	1984-85
May, Stephanie	2003-06			Hanson, Crystal	2003-04	Waligora, Karen	1983
Weber, Miranda	1998-02	8		Schneckloth, Jeni	1996-00	Miller, Lisa	1981-82
Woodin, DeAnn	1997	Rowen, Laura	2003-present	Schoeberl, Jill	1993-95		
Perau, Missy	1996	Kester, Kim	1999-02	Harvey, Jenny	1992	26	
Moeller, Deann	1994-95	Weber, Shishonee	1994-98	Walters, Natalie	1991	Lawrence, Lauren	1984-85
Pettit, Dionne	1991-92	Mills, Tricia	1991-93	Muehlbauer, Jill	1982	Pins, Lisa	1983
Kreple, Bobbie	1987-90	Becker, Bobbi	1986-89	Goedken, Lynne	1981	Breithaupt, Lisa	1981-82
Kiepie, bobbie	1307-30	,		GOGUKEII, LYIIIIG	1301	Diolandapt, Llou	1001 02
2		9		15		27	
Payton, Bre	2007	Grunder, Kayla	2005-present	Benson, Jessa	2006-present	Homan, Angie	1985
Varley, Courtney	2005-06	Arganbright, Jill	1999-03	Lemek, Abby	2000-04	Duffy, Kelly	1984
Tink, Rachael	2001-04	Eich, Kerri	1994-98	VanHofwegen, Holly	1996-99	Witt, Jane	1983
	1997-00	Pettit, Dionne	1993	Long, Erin	1994-95	Holub, Julie	1982
Hirsch, Maya		Meester, Dawn	1990-92	Becker, Michelle	1992	Lehman, Pam	1981
Long, Erin	1996	Makoben, Stacy	1989	Decker, Wildriene	1332	zommun, rum	1001
Galer, Kara	1992-95	Hutchins, Shawna	1987-88	16		28	
Crowley, Katie	1987-91	Cramer, Lisa	1986	Burow, Michelle	2007	Warren, Kari	1983-85
Hutchins, Shawna	1986	Ordinor, Lisa	1300			vvairon, nair	1000 00
		10		Hirsch, Erin	2004	29	
3		Dietz, Patricia	2002-06	Burvee, Michelle	2000-03	Tonn, Dana	1985
Belzung, Kristin	2003-present			Smith, Kelly	1996	Vinson, Jolene	1984
Walter, Jenny	2002	McCaffrey, Kim	1997-01	Petty, Angie	1992	Anderson, Jill	1983
Epley, Katie	2000-01	Marovich, Kate	1993-96			Anderson, Jili	1903
Perry, Shannon	1995-99	Arneson, Jenny	1992	17		30	
Curran, Alexa	1994	Oleen, Kristie	1988-91	Discher, Beth	2006-present	Sprague, Jill	1985
Niemeyer, Danice	1990-92	McCann, Maryellen	1986-87	40			
Brandt, Sandee	1988-89			18		Jensen, Sandy	1983-84
Dianut, Sanuee	1300-03	11		Brazda, Danielle	2003-present	32	
4		Sampson, Amy	2005-present	19		Eder, Sylvia	1982
Stelken, Ashten	2005-present	O'Brien, Molly	2000-03		2002	Witte, Kate	1981
Worrell, Jessi	2000-03	Burke, Mandie	1997-98	Schmitz, Melissa	2003-present	WILLE, Nate	1301
	1994-98	Parkin, Tina	1994-96	20		33	
Workman, Mindy		Walters, Natalie	1992-93		1004.05	Bernhardt, Mary	1984-85
Siegler, Julie	1991-93	Shurr, Carrie	1991	Sexton, Tracey	1984-85	Hansen, Janelle	1983
Kroemer, Kris	1989	Cuttell, Denise	1987-90	Schaab, Michelle	1983		
Tonn, Dana	1986-88	Warren, Kari	1986	Nauman, Lori	1981-82	Schaab, Michelle	1982
5				21		Powers, Julie	1981
	2000	12		Kramer, Lisa	1005	34	
Karsten, Kali	2006-present	Oexmann, Sarah	2006-present		1985	Hassman, Sue	1982
Germann, Stephanie	2001-05	Vermeer, Shari	2000-04	Boehmer, Donna	1983-84		
Auker, Alexandra	1997-00	Depping, Dayna	1998-99	Pettit, Tammy	1981-82	Brewer, Sue	1981
Sherwood, Andrea	1996	Metz, Allison	1995-96	00			
Becker, Michelle	1993-95	Cuttell, Dianne	1992-94	22	100-		
Becker, Jennifer	1990-92	Schroeder, Kris	1987-91	Hutchins, Shawna	1985		
Meester, Dawn	1989	Meeker, Lisa	1986	Dall, Amy	1983-84		
Ruess, Michelle	1988	TVIOOROI, LIGA	1000	Potts, Sue	1981-82		
Lawrence, Lauren	1986	13					
		Saunders, Chelsea	2007	23			
6		Humpal, Trista	2002-06	Meeker, Lisa	1983-85		
Bakker, Brittany	2003-present	Carlson, Andrea	1997-00	Dall, Amy	1982		
Hirsch, Erin	2000-02			Davis, Ann	1981		
DeVries, Jodi	1997-99	Galer, Kate	1993-96				
Wolf, Jill	1995-96	Makoben, Stacy	1990-92	24			
Shurr, Carrie	1992-94	Sprague, Jill	1986-88	Eder, Sylvia	1983-85		
Less, Chris	1988-91			Pins, Lisa	1982		
Homan, Angie	1986-87						
Homan, Angle	1300-07						



WESTERN MICHIGAN BRONCOS

Aug. 24 - UNI Invitational - Cedar Falls, Iowa

Location;	Kalamazoo, Mich.
Colors	Brown and Gold
Enrollment:	24,841
Home Court	University Arena
Conference	Mid-American
Head Coach:	Colleen Munson
School Record (Years):	41-24 (2)
Career Record (Years):	93-123 (7)
Assistants:	Ryan Manning, Ken Murczek
2006 Overall Record:	21-15
2006 Conference Record/Finish:	8-8/T2nd West
2006 Postsacson Play:	11 / ATIN -
Final 2006 NCAA Ranking	1000000
Starters Feturning/Lost	4/2
Letterwinners Returning/Lost	5/3
Volley Jall SID	Matt Holmes
Office Phone:	269-387-3169
Fax:	269-387-4139
Email:	matt.holmes@wmich.edu
Web Address:	wmubroncos.com
Series History:	UNI leads, 2-1

WRIGHT STATE RAIDERS

Aug. 24 - UNI Invitational - Cedar Falls, Iowa

Location:	Dayton, Ohio
Colors:	Hunter Green and Gold
Enrollment:	17,074
Home Court:	C.J. McLin Gymnasium
Conference:	Horizon League
Head Coach:	Trina Smith
School Record (Years):	26-37 (2)
Career Record (Years):	Same
Assistants	Nels Rydberg, Lauren Viney
2006 Overall Record	14-17
2006 Conference Record/Finish	8-6/T2nd
2006 Postseason Play:	War and V -
Final 2006 NCAA Ranking	- III -
Starters Returning/Lost	6/1
Letterwinners Returning/Lost:	9/2
Volleyball SID:	Matt Zircher
Office Phone:	937-775-2831
Fax	937-775-2368
Email:	matt.zircher@wright.edu
Web Address:	wsuraiders.com
Series History:	First meeting

KENTUCKY WILDCATS

Aug. 25 - UNI Invitational - Cedar Falls, Iowa

ray. 25 - Old Invitation	iai – Ceuai i aiis, ivwa
Location	Lexington, Ky.
Colors	Blue and White
Enrollment:	26,439
Home Court:	Memorial Coliseum
Conference:	SEC
Head Coach:	Craig Skinner
School Record (Fears):	36-24 (2)
Career Record (Tears)	Same
Assistants:	Robert Pulliza, Lauren Geger
2006 Overall Record	19-12
2006 Conference Record/Finish:	11-9/4th
2006 Postseason Play	NCAA Second Round
Final 2006 NCAA Ranking:	
Starters Returning/Lost	3/4
Letterwinners Returning/Lost:	1/8
Volleyball SID:	Amy Ratliff
Office Phone	859-257-8437
Fax:	859-323-4310
Email:	amy.ratliff@uky.edu
Web Address	ukathletics.com
Series History:	First meeting
The state of the s	

AMERICAN EAGLES

Aug. 31 - BYU Molten Classic - Provo, Utah

rag. or bromoton	nassic – i iuvo, otali
Location:	Washington, D.C.
Colors	Red, White and Blue
Enrollment:	5,250
Home Court:	Bender Arena
Conference:	Patriot League
Head Coach:	Barry Goldberg
School Record (Years):	448-170 (18)
Career Record (Years):	Same
Assistant	Lauren Evans
2006 Overall Record:	25-7
2006 Conference Record/Finish	14-0/1st
2006 Postseason Play	NCAA 1st Round
Final 2006 NCAA Ranking	1/
Starters Returning/Lost	5/1
Letterwinners Returning/Lost:	13/1
Volleyball SID	Andrew Chesebro
Office Phone	202-885-3030
Fax:	202-885-3033
Email:	chesebro@american.edu
Web Address	aueagles.com
Series History	First meeting

WISCONSIN BADGERS

Sept. 1 – BYU Molten Classic – Provo, Utah

Location	Madison, Wis.
Colors:	Cardinal and White
Enrollment:	41,466
Home Court	Wisconsin Field Pouse
Conference:	Blig Ten
Head Coasti	Pete Waite
School Record (Years)	262-63 (8)
Camer Record (Years)	468-164 (19)
Assistats:	Blleen Bayer Rod Wilde
2006 Overall Record:	26-7
2006 Conference Record/Finish	15-5/3rd
2006 Postmason Play:	NCAA Regional Semifinals
Final 2006 NCAA Ranking	11th
Starters Retaining/Lost:	5/2
Letterwinner Returning/Lost:	12/3
Volleyball SID	Diane Nordstrom
Office Phone	608-262-9024
Fax	608-262-8184
Email:	dkn@athletics.wisc.edu
Web Address:	uwbadgers.com
Series History:	UW leads, 8-1

BYU COUGARS

Sept. 1 - BYU Molten Invitational - Provo. Utah

Sept. 1 – DTO MOREILI	ivitational – Provo, Otan
Location	Provo, Utah
Colors:	Dark Blue, White and Tan
Enrollment	33,278
Home Court:	Smith Fieldhouse
Conference	Mountain West
Head Coach	Jason Watson
School Record (Years):	50-10 (2)
Career Record (Years):	Same
Assistant	Brooke Huebner, Brent Aldridge
2006 Overall Record:	25-6
2006 Conference Record/Finish:	\$3-3/2nd
2006 Postseason Play:	NCAA Second Round
Final 2006 NCAA Ranking	20th
Starters eturning/Lost:	6/2
Letterwinners Returning/Lost	11/2
Volleyball SID:	Jen Connery
Office Phone:	801 422-8999
Fax	801-422-0633
Email	wvolleyball_sid@byu.edu
Web Address:	byucougars.com
Series History:	BYU leads, 1-0

IOWA STATE CYCLONES

Sept. 5 – Cedar Falls, Iowa

Location	Ames, Iowa
Colors:	Cardinal and Gold
Enrollment	23,710
Home Court	Hilton Coliseum
Conference	Big 12
Head Coach	Christy Johnson
School Record (Years):	37-26 (2)
Career Record (Years):	Same Same
Assistants	Joe Lynch, Dawn Sullivan
2006 Overall Record	21-11
2006 Conference Record/Finish	12-8/T4th
2006 Postseason Play	NCAA Second Round
Final 2006 NCAA Ranking	7 N =
Starters Returning/Lost	3/4
Letterwinners Returning/Lost:	10/6
Volleyball SID:	Matt Shoultz
Office Phone	515-294-1393
Fax:	515-294-0558
Email:	mshoultz@iastate.edu
Web Address:	cyclones.com
Series History:	UNI leads, 30-20

KANSAS STATE WILDCATS

Sept. 7 – Varney's Kansas State Invitational Manhattan, Kan.

, , , , , , , , , , , , , , , , , , , ,	,
Location	Manhattan, Kan.
Colors	Purple and White
Enrollment	23,137
Home Court:	Ahearn Field House
Conference	Big 12
Head Coach	Suzie Fritz
School Record (Years):	124-62 (6)
Career Record (Years):	Same
Assistant Coaches:	Jeff Grove, Justin Ingram
2006 Overall Record	12-18
2006 Conference Record/Finish:	4-16/10th
2006 Postseason Play	
Final 2006 NCAA Ranking	-
Starters Returning/Lost:	6/1
Letterwinner Returning/Lost:	9/1
Volleyball SID	Randy Peterson
Office Phone:	785-532-7975
Fax	785-532-6063
Email:	rspete12@ksu.edu
Web Address:	k-statesports.com
Series History	KSU leads, 4-3-1

ARKANSAS LADY RAZORBACKS

Sept. 8 – Varney's Kansas State Invitational

Manhattan, Kar	1.
Location	Fayetteville, Ark
Colors:	Cardinal and White
Enrollment	17,269
Home Court:	Barnhill Arena
Conference:	SEC
Head Coach:	Chris Poole
School Record (Years):	304-142 (13)
Career Record (Years):	583-211 (20)
Assistant:	Holly Watts
2006 Overall Record	16-12
2006 Conference Record/Finish:	9-11/4th West
2006 Postseason Play	NCAA First Round
Final 2006 NCAA Ranking	
Starters Potenting/Lost:	4/2
Letterwillers Returning/Los	9/4
Volleyba SID:	Jeri Thorpe
Office Phone:	479-75-5037
Fax:	479-575-7410
Email:	jthorpe@uark.edu
Web Address:	ladybacks.com
Series History	First meeting

FRESNO STATE BULLDOGS

Sept. 8 – Varney's Kansas State Invitational Manhattan, Kan.

Location:	Fresno, Calif.
Colors:	Red and Blue
Enrollment:	20,299
Home Court:	Save Mart Center
Conference	Western Athletic
Head Coach	Ruben Nieves
School Record (Years):	13-45 (2)
Career Record (Years):	192-137 (13)
Assistants:	Lee Nelson, Fernanda Habiger
2006 Overall Record:	6-24
2006 Conference Record/Finish	3-13/8th
2006 Postseason Play:	7 211
Final 2006 NCAA Ranking	5/ /
Starters Returning/Lost	8/8
Letterwinners Returning/Lost:	6/3
Volleyball SID:	Alyssa Chambers
Office Phone:	559-278-2509
Fax:	559-278-4689
Email:	achambers@csufresno.edu
Web Address:	gobulldogs.com
Series History	UNI leads, 1-0

MISSOURI STATE BEARS

Sept. 14 — Springfield, Mo. Nov. 17 — Cedar Falls, Iowa

Location	Springfield, Mo.
Colors	Maroon and White
Enrollment	20,962
Home Court	Hammons Student Center
Conference	Missouri Valley
Head Coach:	Melissa Stokes
School Record (Years).	245-114 (11)
Camer Record (Years):	Same
Assistants.	Jeni Jones, Greg Brown
2006 Overall Record:	27-9
2006 Conference Record/Finish:	14-4/3rd
2006 Postseason Play	NCAA Second Round
Final 2006 NCAA Ranking:	-
Starters Returning/Lost	3/4
Letterwinner Returning/Lost:	8/4
Volleyball SID	Ben Adamson
Office Phone:	417-836-5402
Fax:	417-836-4868
Email:	benadamson@missouristate.edu
Web Address:	missouristatebears.com
Series History:	UNI leads, 36-17

WICHITA STATE SHOCKERS

Sept. 15 – Wichita, Kan. Nov. 16 – Cedar Falls, Iowa

Location	Wichita, Kan
Colors:	Black and Yellow
Enrollment	14,076
Home Court:	Charles Koch Arena
Conference	Missouri Valley
Head Coach:	Chris Lamb
School Record (Years):	136-78 (7)
Career Record (Years):	Same
Assistants:	Shannon Lamb, Jeff Sanders
2006 Overall Record	25-7
2006 Conference Record/Finish:	15-3/2nd
2006 Postseason Play:	-
Final 2006 NCAA Ranking	-
Starters Returning/Lost	7/0
Letterwinners Returning/Lost	12/0
Volleyball SID:	Tami Cutler
Office Phone:	316-978-5559
Fax	316-978-3336
Email:	tcutler@goshockers.com
Web Address:	goshockers.com
Series History:	UNI leads 36-8-1

CREIGHTON BLUEJAYS

Sept. 21 – Cedar Falls, Iowa

Oct. 20 – Oma	ha, Neb.
Location:	Omaha, Neb.
Colors:	Blue and White
Enrollment	9,377
Home Court	Omaha Civic Auditorium
Conference:	Missouri Valley
Head Coach:	Kirsten Bernthal Booth
School Record (Years):	67-53 (4)
Career Record (Years):	Same
Assistants: Paul Gies	sselmann, Angie Exley Behrens
2006 Overall Record:	21-10
2006 Conference Record/Finish:	12-6/4th
2006 Postseason Play:	
Final 2006 NCAA Ranking:	-
Starter Returning/Lost:	7/0
Letterwiners Returning/Lost	TM 10/3
Volleyball SID:	Rob Anderson
Office Phone:	402-280-5544
Fax:	402-280-2495
Press Row:	402-444-3208
Email:	randerson@creighton.edu
Web Address:	gocreighton.com
Series History:	UNI leads, 28-1

DRAKE BULLDOGS

Sept. 22 - Cedar Falls, Iowa

Oct. 19 - Des M	oines, Iowa
Location	Des Moines, Iowa
Colors:	Blue and White
Enrollment:	5,366
Home Court:	Knapp Center
Conference	Missouri Valley
Head Coach:	Amy Farber Knowles
School Record (Years):	12-48 (2)
Career Record (Years):	161-135 (9)
Assistants:	Erin Hirsch, Tony Sunga
2006 Overall Record:	8-22
2006 Conference Record/Finish	4-14/9th
2006 Postseason Play.	
Final 2006 NCAA Ranking:	
Starters Returning/Lost	7 6 4/2
Letterwinners Returning/Lost	6/7
Volleyball SID:	Sean Palchick
Office Phone	515-271-4147
Fax:	515-271-3015
Email:	sean palchick@drake edu
Web Address:	godrakebulldogs.com
Series History	UNI leads 58-12-2

SAINT LOUIS BILLIKENS Sept. 25 – St. Louis, Mo.

Location St. Louis, Mo. Royal Blue and White Colors Enrollment: 11,823 Home Court: Bauman-Eberhardt Center Conference Atlantic 10 Head Coache Anne Kordes School Record (Years): M-42 (3) Career Record (Years); Same Assistant Des Schoeder 2006 Overall Record: 22-9 2006 Conference Record/Finish: 11-2/T1st West 2006 Postseason Playt NCAA First Round Final 2006 NCAA Ranking Starters Returning/Lost Letterwinners Returning/Lost 10/4 Volleyball SID: Heather Freehill Office Phone: 314-977-7063 Fax: 314-977-7193 hfreehil@slu.edu Email: Web Address: slubillikens.com Series History UNI leads, 3-0

BRADLEY BRAVES

Sept. 29 – Cedar Falls, Iowa Oct. 27 - Peoria, III.

000.27	r ouria, iii.
Location	Peoria, III.
Colors:	Red and White
Enrollment:	6,127
Home Court:	Robertson Memorial Field House
Conference	Missouri Valley
Head Coath:	Scott Luster
School Record (Maars):	131-136 (9)
Careet Record (Years):	579-387 (27)
Assistants:	Sarth Slowik, Monica Marlowe
2006 Ovetall Record	8-22
2006 Conference Record/Finish	5-13/8th
2006 Postseason Play	
Final 2006 NCAA Banking	
Starters Returning/Lost	3/3
Letterwinners Returning/Lost:	8/5
Volleyball SID:	Jim Rea
Office Phone:	309-677-3869
Fax:	309-677-2626
Email:	irea@bradley.edu
Web Address	bubraves.com
Series History	UNI leads, 42-9
The state of the s	

INDIANA STATE SYCAMORES

Oct. 5 – Terre Haute, Ind. Nov. 3 - Cedar Falls, Iowa

Location:	Terre Haute, Ind.
Colors	Royal Blue and White
Enrollment	10,568
Home Court:	ISU Arena
Conference	Missouri Valley
Head Coach:	Julie Krofcheck
School Record (Years)	31-84 (4)
Career Record (Years):	Same
Assistant:	Nick Wolf
2006 Overall Record:	5-25
2006 Conference Record/Finish:	1-17/10th
2006 Postseason Play:	
Final 2006 NCAA Ranking	3
Starters Returning/Lost:	5/1
Letterwinners Returning/Lost	10/3
Volleyball SID:	Kevin Jenison
Office Phone:	812-237-4073
Fax	812-237-4157
Email:	ejenison@mymail.indstate.edu
Web Address:	indstate edu/athletics
Series History:	UNI leads, 40-2

ILLINOIS STATE REDBIRDS

Oct. 5 - Normal, III.

Nov. 2 – Ceda	r Falls, Iowa
Location:	Normal, III
Colors:	Red and White
Enrollment	20,261
Home Court:	Redbird Arena
Conference:	Missouri Valley
Head Coach:	Sharon Dingman
School Record (Years):	126-73 (7)
Career Record (Years):	315-200 (16)
Assistants:	Laura Doombos, Chris Gaskill
2006 Overaff Record:	17-13
2006 Conference Record/Finish	11-7/5th
2006 Postseason Play:	1 11 -
Final 2006 NCAA Ranking	-
Starters Returning/Lost:	5/2
Letterwinners Returning/Lost	9/5
Volleyball SID:	Brett McWethy
Office Phone:	309-438-5746
Fax	309-438-5634
Email:	bpmcwet@ilstu.edu
Web Address:	goredbirds com
Series History:	UNI leads, 31-18

WESTERN ILLINOIS WESTERWINDS

Oct. 9 - Macomb, III.

Location:	Macomb, III.
Colors	Purple and Gold
Enrollment:	13,550
Home Court:	Western Hall
Conference	The Summit League
Head Coach:	Kym McKay
School Record (Years):	54 -94 (5)
Career Record (Years)	Same
Assistant	Steve Williams
2006 Overall Record	14-15
2006 Conference Record/Finish:	9-3/2nd
2006 Postseason Play:	16000
Final 2006 NCAA Manking:	-
Starters Rearring/Lost	5/2
Letterwinners Returning/Lost	9/3
Volleyball SID:	Teri LaJeunesse
Office Phone:	309-298-1133
Fax	309-298-2060
Email:	tj-lajeunesse@wiu.edu
Web Address	wiuathletics com
Series History:	UNI leads, 20-7-1

SOUTHERN ILLINOIS SALUKIS

Oct. 12 - Cedar Falls, Iowa Nov. 10 - Carbondale, III.

Location	Carbondale, III.
Colors	Maroon and White
Enrollment:	21,003
Home Court:	Davies Gym
Conference	Missouri Valley
Head Coach	Brenda Winkeler
School Record (Years):	21-35 (2)
Career Record (Years):	103-107 (7)
Assistants	Julie Yankus, Kyle Walton
2006 Overalt Record	11-17
2006 Conference Record/Finish:	6-12/T6th
2006 Postseason Play	1/1/1/1/1
Final 2006 NCAA Ranking:	
Starters Returning/Lost	5/2
Letterwinners Returning/Lost	8/5
Volleyball SID:	Shalae Schulte
Office Phone:	618-453-7102
Fax	618-453-2648
Email:	sschulte@siu.edu
Web Address:	siusalukis.com
Series History:	UNI leads, 38-7

EVANSVILLE PURPLE ACES

Oct. 13 - Cedar Falls, Iowa New O. Eveneville Ind

Nov. 9 – Evan	sville, Ind.
Location	Evansville, Ind.
Colors	Purple, Orange and White
Enrollment	2,434
Home Court	Carson Center
Conference:	Missouri Valley
Head Coach:	Mike Swan
School Record (Years);	42-81 (4)
Career Record (Years):	429-311 (21)
Assistant	Jeff Getz
2006 Overall Record	12-18
2006 Conference Record/Finish:	6-12/T6th
2006 Postseason Play:	
Final 2006 NCAA Ranking:	
Starters Returning/Lost	5/2
Letterwinners Returning/Lost	8/2
Volleyball SID:	Ryan Sheets
Office Phone:	812-488-2350
Fax	812-488-2090
Email:	rs140@evansville.edu
Web Address	gopurpleaces com
Series History	UNI leads, 27-0

Georgia Tech

Gonzaga

Graceland

2-0

2-0

1-0

2006

1994

1977

Northwestern University

Notre Dame

Northwest Missouri State

1-3

10-0

4-0

1991

1986

2006

Wright State

Xavier

2000

1986

3-0

1-0

OPPONENT MATCH-BY-MATCH

Akron (1-0)		11/14/86 H W	15-5, 15-9, 15-13	11/6/82	NL	14-16, 15-2, 14-16	Dayton (1-0)	
11/29/90 N W	15-10, 15-10, 15-8	9/18/87 A W	4-15, 15-2, 15-4, 15-7	Cincinna	ati (1-0)		9/14/91	N W	15-1, 10-15, 15-7, 15-7
Alabama (1-1)		10/17/87 A W	15-5, 15-4, 15-5	9/6/97	NW		DePaul (4-1)	
9/10/05 N L	26-30, 33-35, 13-30	11/12/88 N W 10/27/89 A W	15-2, 15-5, 15-5			,,,,	1976	NL	11-15, 6-15
9/9/06 H W	32-34, 27-30, 30-13,	10/2//69 A W	15-2, 16-14, 15-5 15-8, 15-12, 15-2	Citadel (20.26.20.26.20.17	9/13/85	N W	15-10, 13-15, 15-9, 15-8
	30-24, 15-11	11/16/91 A W	15-13, 15-3, 15-4	9/4/04	N W	30-26, 30-26, 30-17	9/6/86	H W	15-2, 15-8, 15-3
Alabama-Birm	ingham (1-0)	10/9/92 H W	15-5, 15-13, 15-8	Clarke (1			9/5/87	H W	15-4, 15-5, 15-4
10/1/88 N W		11/7/92 A W	15-9, 15-11, 15-12	9/23/80	N W	15-1, 15-4, 15-3	9/28/90	A W	15-13, 15-9, 15-2
Albani (4.0)		9/10/93 A W	15-2, 15-5, 15-12	Clemson	(0-1)		Doane (1	-0)	
Albany (1-0) 8/25/08 N W	27-30, 30-23, 30-19, 30-21	11/13/93 H W	15-8, 15-7, 15-11	9/3/04	AL	31-29, 26-30, 29-31, 27-30	10/25/80	N W	10-15, 15-6, 16-14, 15-3
	27-30, 30-23, 30-13, 30-21	9/16/94 A W	15-9, 15-8, 15-8	8/26/06	N W	36-38, 30-15, 30-21,	Dordt (1-	1)	
Arizona (0-1)	and the second	10/16/94 H W	15-4, 15-13, 15-10			29-31, 15-13	1975	NW	15-10, 15-6
8/31/96 N L	4-15, 13-15, 6-15	11/18/94 N W 9/23/95 A W	15-13, 15-9, 15-8 15-4, 15-10, 15-8	Clevelan	d State	(3-0)	1978	NL	12-14, 10-13
Arizona State (0-2)	10/20/95 H W	15-8, 15-7, 15-11	11/3/84	N W	Life Land	0 1 1		
9/27/85 A L	15-17, 6-15, 8-15	9/18/96 H W	15-6, 15-2, 15-11	9/12/86	H W	15-6, 15-10, 15-6	Drake (5	N T	245 47 45
8/30/96 A L	14-16, 10-15, 9-15	10/19/96 A W	15-6, 15-9, 15-11	9/4/87	H W	15-4, 15-2, 15-2	1975 1976	NW	3-15, 17-15 15-3, 14-16, 15-5
Arkansas State	(2-1)	11/22/96 N W	15-5, 15-11, 15-7	Coe (4-0)			1977	HL	7-15, 6-15
11/30/90 N L	15-8, 7-15, 11-15, 7-15	9/27/97 H W	15-8, 10-15, 15-8, 16-14	1975	HW	15-7, 15-0	1977	NL	9-15, 2-15
12/4/93 N W		10/25/97 A L	15-13, 9-15, 15-7, 13-15, 12-15	1975	AW	15-8, 15-7	1978	AL	7-14, 7-14
9/6/96 A W		9/22/98 A W	15-5, 15-2, 15-8	1977	NW	15-7, 15-8, 15-6	1978	NW	12-15, 17-15, 15-11, 15-12
		11/14/98 H W	15-2, 15-7, 15-5	1977	N W	15-3, 15-1	10/2/79	A W	15-9, 8-15, 15-12, 13-15, 15-10
Auburn (1-0)	15 12 2 15 12 15 15 15 10 15 0	10/8/99 H W	15-8, 15-7, 15-6	0.11			10/5/79	NW	15-3, 15-7
9/10/88 N W	15-12, 2-15, 13-15, 15-13, 15-9	11/6/99 A W	15-7, 15-6, 15-5	10/10/81		lary's (3-1)	10/12/79	NW	10-15, 15-12, 15-7
Augsburg (0-0-	1)	10/6/00 A W	15-13, 17-15, 15-4		H L	15-7, 15-9	10/24/79	N W	15-9, 15-13, 9-15, 12-15, 15-9
1978 N T	15-4, 8-10	11/2/00 H W 9/21/01 H W	15-7, 15-10, 15-13	9/9/83 9/10/83	HW	8-15, 3-15 15-8, 15-13, 15-17, 15-2	9/30/80	A L	15-13, 8-15, 15-4, 10-15, 12-15
Augustana (4-0	1	10/19/01 A L	30-27, 30-21, 33-35, 30-24 33-35, 30-24, 30-25, 28-30, 13-15	10/28/83		15-7, 15-7, 15-6	10/3/80	NT	9-15, 15-9
9/24/80 N W	15-7, 15-10	9/28/02 A L	30-24, 27-30, 25-30, 28-30			13-7, 13-7, 13-0	10/8/80	HL	3-15, 11-15, 15-9, 7-15
10/15/82 N W	15-3, 15-5	10/25/02 H W	30-28, 30-23, 29-31, 27-30, 15-7	Colorado			9/12/81	NL	10-15, 10-15
9/9/83 H W	15-8, 15-13	11/23/02 A W	30-23, 30-22, 30-18		N W	15-1, 15-10, 15-4	10/19/81		15-6, 15-3, 9-15, 15-13
10/29/83 N W	2-15, 10-15, 15-9, 16-14, 15-9	10/11/03 H W	30-22, 30-18, 30-19		NL	16-14, 13-15, 9-15, 12-15	11/3/81 10/18/82	NW	15-5, 14-16, 12-15, 15-10, 15-13 11-15, 3-15, 14-16
Austin Daniela	01	11/8/03 A W	29-30, 30-13, 30-26, 30-28	11/29/95	N W	15-7, 15-12, 21-19	11/1/82		11-15, 15-3, 14-16, 17-19
Austin Peay (1- 9/12/98 N W	15-9, 15-4, 15-2	9/17/04 H W	30-26, 30-28, 30-18	Colorado	State	(1-1)		AW	15-12, 15-13, 6-15, 8-15, 15-12
3/12/30 14 44	15-3, 15-4, 15-2	11/20/04 A L	28-30, 30-17, 28-30, 24-30	8/31/97	AL	9-15, 5-15, 10-15	10/18/83		13-15, 5-15, 13-15
Baker (1-0)		9/30/05 A L	25-30, 28-30, 28-30	9/3/05	N W	21-30, 30-24, 26-30,	9/27/84		5-15, 14-16, 1-15
1976 N W	15-3, 15-9	10/28/05 H W	30-21, 25-30, 33-31, 30-23			30-25, 16-14	10/16/84		15-7, 15-6, 4-15, 6-15, 15-11
Ball State (3-2)		9/16/06 A W	30-22, 30-24, 30-20	Cornell (1-0)		9/24/85	NW	15-13, 15-9, 15-8
10/23/82 N L	15-13, 13-15, 10-15, 15-9, 10-15	11/18/06 H W	30-25, 30-16, 30-24	1975	NW	15-9, 15-7	10/12/85	N W	15-2, 15-9, 15-10
10/8/88 H L	15-5, 12-15, 13-15, 15-12, 5-15	Briar Cliff (0-0-1)		/nn al		10/22/85		15-10, 15-5, 15-7
12/2/99 N W	12-15, 15-9, 10-15, 15-2, 15-12	1977 N T	15-8, 9-15	Creighto			9/5/86	H W	15-3, 15-1, 15-6
9/8/01 N W	30-23, 30-32, 30-17, 30-24	Brigham Young	(0_1)	9/24/94 10/22/94	H W	15-4, 15-5, 15-3 15-1, 15-1, 15-2		AW	15-2, 15-3, 15-2
8/30/03 N W	23-30, 30-25, 30-21, 30-19	8/30/91 N L	4-15, 13-15, 5-15	10/6/95	AW	15-2, 15-8, 15-1	10/14/86		15-1, 15-0, 15-4
Baylor (0-1)			1 10, 10 10, 0 10		HW	15-1, 15-4, 15-1	9/15/87 10/20/87		15-7, 15-8, 15-6 15-6, 15-6, 12-15, 15-13
THE RESERVE OF THE PARTY OF THE	7-15, 15-13, 15-12, 9-15, 8-15	Butler (2-0)		10/12/96		10-15, 9-15, 15-8, 15-4, 15-7	9/3/88	NW	15-10, 15-11, 11-15, 15-10
		11/3/84 N W	15-12, 15-9, 17-15	11/8/96		15-3, 15-8, 15-8	10/18/88		16-14, 15-9, 15-10
Bemidji State (9/19/87 N W	15-7, 15-6, 15-8	9/20/97		15-5, 16-14, 15-7	11/3/89		15-2, 15-11, 15-11
9/15/81 N W		California (0-1)		10/17/97		15-6, 15-12, 14-16, 11-15, 15-7	9/9/89	NW	15-5, 15-1, 15-6
9/23/83 N W	15-8, 15-9	8/29/97 N L	9-15, 6-15, 8-15	11/21/97	NW	15-13, 15-10, 11-15, 15-10	9/8/90	NW	15-3, 15-9, 15-8
9/24/83 N W	15-1, 15-5	Cal Casa Fullant	n= (4 0)	9/25/98	H W	15-11, 15-5, 15-8	10/16/90		15-11, 15-2,15-10
Bethel (0-1)		9/8/00 N W		10/24/98	A W	15-8, 15-8, 15-5	9/8/91	A W	15-8, 15-3, 13-15, 15-4
11/22/80 N L	9-15, 15-17, 13-15	3/0/00 14 44	15-5, 15-8, 15-13		H W	15-3, 15-5, 15-12	10/1/91	H W	15-10, 16-14, 15-4
Boise State (1-1	1)	Cal State North	ridge (1-0)	10/16/99		15-8, 15-7, 15-6	10/13/92		15-9, 15-2, 9-15, 15-7
11/29/90 N L	15-10, 15-7, 14-16, 10-15, 12-15	9/3/05 N W	30-24, 30-19, 31-33, 30-13	9/30/00		15-12, 15-1, 16-14	11/13/92		15-6, 15-1, 15-1
8/31/991 A W	15-11, 13-15, 15-8, 15-5	Central (2-0)		10/27/00		15-12, 12-15, 15-7, 16-14	10/6/93		15-7, 15-6, 15-7
		10/4/83 H W	15-3, 15-12, 15-3	10/13/01		30-24, 30-28, 30-27	11/6/93		17-15, 15-11, 15-13
Bowling Green		9/8/86 H W	15-1, 15-8, 15-10	11/9/01 9/21/02		30-18, 30-22, 30-24 28-30, 32-30, 30-21, 30-19	10/1/94		15-4, 15-6, 15-8
9/1/89 N L	9-15, 10-15, 9-15			10/18/02		30-21, 30-17, 30-15	10/25/94		15-0, 17-15, 15-10
Bradley (42-9)		Central Michiga		10/3/03		30-16, 31-33, 31-29, 30-27	11/19/94 9/15/95		15-11, 15-8, 15-5
9/5/82 N W	15-6, 15-9	9/16/89 N W	15-7, 15-12, 15-5	11/1/03		28-30, 30-23, 30-21, 30-21	10/11/95		15-12, 13-15, 15-8, 15-12 7-15, 9-15, 15-11, 15-10, 17-15
11/6/82 N W		9/13/91 N W 8/30/97 N W	15-11, 15-3, 15-8 15-8, 15-12, 15-12	10/16/04		30-18, 30-28, 30-27	11/19/95		10-15, 16-14, 15-10, 15-10
11/20/82 N W	15-13, 11-15, 6-15, 15-3, 15-6	0/00/07 14 44	15-8, 15-12, 15-12	11/12/04		31-29, 20-30, 30-21, 30-22	10/11/96		15-6, 5-15, 12-15, 14-16
10/22/83 A W	15-9, 16-14, 14-16, 11-15, 15-8	Central Missour		9/17/05		30-24, 30-27, 33-35, 30-17	11/9/96		14-16, 15-12, 15-6, 15-9
9/14/84 N L	14-16, 15-8, 12-15	1978 N L	8-9, 11-12	11/18/05		18-30, 22-30, 30-23, 30-27, 14-16	11/23/96		11-15, 15-5, 10-15, 12-15
9/22/84 N W	8-15, 16-18, 15-10, 15-9, 16-14	1978 N L	8-15, 11-15	11/25/05		30-24, 30-19, 30-22	9/19/97		15-6, 12-15, 15-10, 15-1
9/22/84 N L	6-15, 8-15, 8-15	11/16/79 N L	7-15, 3-15	10/6/06	A W	23-30, 30-22, 22-30,	10/18/97		16-14, 16-14, 9-15, 9-15, 15-12
40/04/04 11 1	11-15, 8-15, 7-15	11/21/80 N L	8-15, 15-5, 7-15			30-22, 15-13	9/26/98		15-1, 16-14, 15-5
10/24/84 H L				A CONTRACTOR OF THE PARTY OF TH			-,,		10 11 10 14, 10 0
9/13/85 A L	8-15, 4-15, 15-9, 7-15	10/9/81 A W	15-8, 15-11		H W	30-23, 30-23, 30-27	10/24/98		15-9, 15-4, 15-8
				11/4/06 11/24/06				A W N W	

10/15/99 A W	15-4, 15-8, 15-2	Fairleigh Dickinson (1-0)	11/1C/00 NI VA	10 14 15 4 15 5	10/16/02 H W	15 A 15 O 15 12
9/29/00 H W	15-4, 15-5, 15-4	12/1/89 N W 14-16, 15-1, 15-7, 15-5	11/16/90 N W 10/25/91 H W		10/16/92 H W 9/25/93 A W	
10/28/00 A W	14-16, 15-6, 18-16, 15-4	12/1/09 14 44 14-10, 13-1, 13-7, 13-9	11/22/91 N W		10/22/93 H W	
10/12/01 A W	27-30, 30-25, 30-12, 30-17	Florida (1-1)	10/10/92 H L		9/15/94 A W	
11/10/01 H W	30-19, 30-15, 30-18	11/30/02 N W 28-30, 30-25, 30-26, 24-30,	11/6/92 A L		10/15/94 H W	
10/19/02 A W	30-18, 30-20, 30-15	15-11	9/11/93 A L		9/30/95 H W	
9/20/02 H W	30-19, 30-19, 30-21	9/10/04 N L 30-26, 20-30, 11-30, 25-30	11/12/93 H W		10/29/95 A W	
10/4/03 H W	30-13, 30-17, 30-17	Florida International (1-0)	11/12/93 11 10	13-15, 16-14	10/4/96 H W	
10/31/03 A W	30-25, 30-25, 30-21		11/19/93 N W		11/2/96 A W	
10/15/04 H W	30-17, 30-21, 30-23	9/4/98 N W 15-9, 15-10, 15-9	9/17/94 A L		10/3/97 A L	11-15, 13-15, 15-11, 15-7, 11-15
11/13/04 A W	28-30, 30-18, 30-20, 30-16	Florida State (0-1)	10/14/94 H W		11/1/97 H W	
9/16/05 A W	30-27, 30-14, 30-18	9/5/98 A L 11-15, 5-15, 15-8, 15-12, 12-15	9/22/95 A W		10/10/98 H W	
11/19/05 H W	30-23, 30-15, 30-16		10/21/95 H W			
10/7/06 A W	30-26, 30-20, 30-24	Florissant Valley (1-0)			11/6/98 A W	
11/3/06 H W	30-11, 30-13, 30-22	10/8/82 N W 15-4, 15-5	10/5/96 H L		9/11/99 A W	
11/3/00 11 44	30-11, 30-13, 30-22	Fresno State (1-0)	11/1/96 A L		11/12/99 H W	
Dubuque (1-0)		9/8/00 A W 15-11, 6-15, 15-5, 15-4	10/4/97 A L		9/15/00 H W	
1975 N W	15-12, 15-11		10/31/97 H L	10-15, 15-10, 12-15, 4-15	11/18/00 A W	
D 1 (0.0)		George Mason (1-0)	11/22/97 A L		10/6/01 H W	and the second s
Duke (2-0)		8/30/02 A W 30-20, 30-12, 30-25	10/9/98 H W		11/2/01 A W	
10/8/87 A W	15-4, 15-10, 15-8	George Washington (3-0)		/ 15-11, 15-8, 9-15, 12-15, 15-12	9/13/02 A W	
9/2/89 N W	15-9, 9-15, 15-6, 17-15		11/22/98 N W		11/16/02 H W	
Eastern Illinois	(9-5)		9/10/99 A W		9/19/03 H W	30-21, 30-23, 30-25
9/4/82 A L	11-15, 10-15	9/24/88 N W 15-1, 15-3, 15-5	11/13/99 H W		11/22/03 A W	30-18, 30-19, 31-33, 30-16
9/5/82 A L	15-6, 16-18, 15-9, 13-15, 9-15	9/2/89 A W 15-4, 15-9, 15-3	11/20/99 H W		9/25/04 A W	30-26, 30-18, 30-21
11/21/82 N L	15-7, 12-15, 10-15, 15-3, 3-15	Georgetown (0-1)	9/16/00 H W		10/22/04 H W	30-17, 24-30, 30-17, 31-29
9/16/83 N L	15-7, 8-15, 10-15, 9-15	9/23/88 A L 6-15, 7-15, 15-13, 6-15	11/17/00 A W		10/8/05 A W	
11/4/83 H L	1-15, 10-15, 3-15		11/25/00 N W		11/4/05 H W	
11/9/84 A W	10-15, 15-10, 15-9, 10-15, 15-11	Georgia (2-1)	10/5/01 H W		10/13/06 H W	
10/19/85 H W	15-9, 15-4, 15-4	11/30/90 N L 15-7, 8-15, 15-17, 12-15	11/3/01 A W		11/10/06 A W	30-10, 30-18, 30-20
10/25/86 A W	15-1, 15-7, 15-4	11/29/02 N W 30-23, 30-17, 21-30, 28-30, 15-7	11/23/01 N W			
10/30/87 H W	15-5, 15-3, 15-8	9/2/06 N W 30-19, 30-26, 30-16	9/14/02 A W		lowa (26-21)	
11/4/88 A W	15-3, 15-13, 15-9	Georgia State (1-0)	11/15/02 H W		1975 H W	15-8, 10-15, 15-12
10/21/89 N W	15-3, 15-9, 15-9	9/1/06 N W 30-26, 30-25, 30-20	9/21/03 H W		1975 A W	16-14, 15-5
11/10/90 A W	15-4, 15-8, 15-7	0, 1,00 14 14 00 20, 00 20, 00 20	11/21/03 A L		1976 H W	15-13, 15-11
11/8/91 H W	15-3, 15-8, 15-7	Georgia Tech (1-1)	9/25/04 A L		1976 H L	10-15, 15-6, 5-15
9/3/93 N W	15-9, 15-12, 15-5	8/31/04 N W 27-30, 30-18, 30-23, 30-20	10/22/04 H W	30-28, 30-26, 21-30,	1976 N L	6-13, 6-10
3/3/33 14 44	15-9, 15-12, 15-5	9/2/06 A L 30-24, 27-30, 22-30, 30-17, 8-15		23-30, 15-11	1976 N L	12-15, 16-14, 8-15
Eastern Michig	an (1-1)	Canada (2.0)	10/7/05 A L		1977 H W	15-7, 15-10
10/22/82 N L	15-13, 11-15, 15-13, 13-15, 10-15	Gonzaga (2-0)	11/5/05 H W		1977 N W	7-15, 16-14, 15-8
9/14/85 N W	12-15, 13-15, 16-14, 15-12, 15-2	12/1/89 N W 15-11, 9-15, 15-12, 15-10 9/2/94 N W 8-15, 15-6, 15-10, 15-9	10/14/06 H W		1978 A L	13-15, 15-12, 0-15
F	4.01	9/2/94 N W 8-15, 15-6, 15-10, 15-9	11/12/06 A W	34-36, 30-26, 30-19, 30-26	1978 A W	15-8, 15-9, 5-15, 15-6
Emporia State (Graceland 1-0)	Illinois-Chicag	20 (10-2)	1978 A L	11-15, 15-9, 8-15, 9-15
1977 N L	10-15, 4-15	1977 N W 15-7, 15-11	1977 N L	7-15, 2-15	1978 N L	15-5, 10-15, 11-15, 5-15
1977 N L	12-15, 4-15		10/23/81 N L	12-15, 9-15	9/28/79 N L	13-15, 9-15
9/12/81 N W	15-3, 15-8	Grand View (3-0)		/ 15-8, 12-15, 12-15, 15-6, 15-12	1/9/79 A W	11-15, 15-13, 15-12, 15-6
Evansville (27-4	0)	1976 H W 15-7, 15-2	11/2/84 A W		11/9/79 N L	11-15, 11-15
9/10/94 H W	15-6, 15-11, 15-7	1977 H W 15-1, 15-12	10/4/85 N W		9/16/80 N W	15-13, 10-15, 15-11, 16-14
11/12/94 A W	15-6, 15-1, 15-5	10/31/81 N W 15-1, 15-3, 15-9	10/12/85 A W		11/8/80 N L	9-15, 15-10, 14-16
10/1/95 H W	15-2, 15-11, 15-3	Gustavus-Adolphus (1-0)	9/13/86 H W		9/12/81 N W	11-15, 15-4, 15-11
10/28/95 A W	15-5, 15-13, 15-2	10/17/80 N W 15-7, 15-9	9/19/87 N W		9/16/81 A W	15-12, 7-15, 13-15, 16-14, 15-11
9/14/96 H W	15-1, 15-5, 15-6		10/24/87 N W		10/2/81 H L	15-10, 8-15, 10-15
11/15/96 A W	15-2, 15-6, 17-15	Houston (1-0)	9/15/88 H W		11/13/81 N W	15-3, 15-11, 15-12
9/13/97 A W	12-15, 15-13, 12-15, 15-11, 15-9	9/20/86 A W 15-8, 15-2, 15-7	9/2/90 H W		9/15/82 A W	15-1, 15-6, 15-8
11/14/97 H W	15-7, 17-15, 15-12	Idaho State (1-1)			11/10/82 H W	15-5, 15-8, 15-10 (later forfeited)
10/2/98 A W	10-15, 15-13, 15-11, 15-6	9/10/87 N L 15-12, 7-15, 7-15, 15-17	8/27/05 N W	30-15, 30-14, 30-26	9/17/83 A L	6-15, 15-10, 4-15, 1-15
10/30/98 H W	15-7, 15-7, 15-8	8/31/91 N W 16-14, 15-3, 15-11	Indiana (1-1)		9/17/83 A L	12-15, 5-15, 10-15
10/2/99 H W	15-5, 15-5, 15-8	0/31/31 14 44 10-14, 10-3, 10-11	12/3/98 N L	15-17, 7-15, 5-15	9/21/83 H L	2-15, 5-15, 14-16
10/29/99 A W	15-3, 15-7, 15-4	Illinois (0-2-1)	12/3/99 N W		11/8/83 H L	13-15, 7-15, 1-15
10/14/00 A W	15-10, 15-7, 15-8	1977 N L 10-15, 10-15			9/19/84 N L	10-15, 6-15, 13-15
11/10/00 H W	15-3, 15-7, 15-6	1978 N T 3-15, 15-10	Indiana State (9/21/84 A L	10-15, 14-16, 4-15
11/24/00 N W	15-10, 15-10, 15-9	12/6/86 N L 15-9, 1-15, 6-15, 10-15	10/20/82 N W		11/6/84 H W	15-11, 15-7, 11-15, 15-11
9/15/01 H W	30-23, 30-20, 30-14		10/15/83 H W		11/5/85 H W	15-11, 10-15, 15-12, 15-11
11/16/01 A W	30-27, 30-26, 30-28	Illinois State (31-18)	9/14/84 N W		11/11/86 A W	15-13, 16-14, 4-15, 15-9
10/5/02 A W	30-18, 30-15, 30-24	9/3/82 A L 1-15, 15-17, 15-9	10/20/84 A W		11/3/87 H W	15-6, 11-15, 15-6, 15-12
11/1/02 H W	30-17, 30-13, 30-20	10/14/83 H L 7-15, 1-15, 15-13, 5-15	11/1/85 H W		9/2/88 A L	4-15, 1-15, 8-15
9/26/03 A W	30-18, 30-17, 30-11	10/19/84 A L 7-15, 3-15, 10-15	10/11/86 A W		9/16/88 H L	15-13, 3-15, 14-16, 10-15
10/25/03 H W	30-18, 30-14, 30-25	11/2/85 H W 15-13, 15-5, 9-15, 15-8	11/7/86 A W		9/17/88 A L	4-15, 8-15, 14-16
10/25/03 H W	30-24, 30-24, 30-22	11/8/86 A W 15-13, 15-11, 6-15, 15-10	11/14/87 H W		9/8/89 A L	10-15, 16-14, 13-15, 10-15
		11/13/87 H W 15-3, 15-4, 15-6	10/22/88 A W		11/7/89 H W	15-6, 15-4, 13-15, 15-7
	30-28, 30-22, 30-19	10/21/88 A L 7-15, 14-16, 4-15	11/10/89 H W		11/6/90 A W	
9/24/05 H W 10/21/05 A W	30-24, 30-22, 30-18 30-26, 30-27, 27-30, 30-27	11/11/89 H L 8-15, 13-15, 17-15, 15-2, 4-15	10/26/90 A W		10/20/91 H W	15-0, 15-5, 15-5
9/29/06 H W	30-20, 30-27, 27-30, 30-27	11/19/89 N L 15-10, 3-15, 13-15, 7-15	10/26/91 H W		9/12/92 H W	15-12, 15-3, 16-14
10/28/06 A W		10/27/90 A W 10-15, 15-6, 15-7, 13-15, 1-14	9/19/92 A L	13-15, 12-15, 4-15	9/27/94 A W	8-15, 15-11, 15-10, 15-11
10/20/00 M VV	30-24, 30-17, 30-28					

OPPONENT MATCH-BY-MATCH

9/26/00	A W	15-9, 15-3, 12-15, 15-5	9/27/87	H W	11-15, 15-4, 15-1, 13-15, 15-3	1977	H W	15-10, 15-1, 15-9	11/21/81		15-10, 15-8, 17-15
9/24/01	H W	30-20, 30-21, 24-30, 30-18	9/9/88	A W	15-5, 11-15, 15-11, 15-4	1978	N W	15-6, 15-8, 15-9	9/17/82	NT	12-15, 15-10
9/18/02	H W	30-25, 30-18, 30-11	10/7/88	H W	15-4, 15-10, 15-7	9/19/79	H W	15-3, 15-6, 15-5	9/25/82	NW	15-12, 15-7
10/1/03	AW	30-24, 30-13, 30-21	9/1/95	N W	15-13, 15-8, 15-1	Mankato	State (4-1)	Mississi	ppi State	e (1-0)
10/5/04 9/27/05	H W	30-21, 23-30, 30-27, 30-26 28-30, 30-26, 25-30, 30-24, 18-20	Kansas S	State (3	-4-1)	5/29/05	NL	13-15, 11-15	9/1/06	NW	30-28, 30-26, 30-26
3/2//03	AL	20-30, 30-20, 23-30, 30-24, 10-20	1977	AL	8-15, 6-15	10/18/80	AW	15-8, 15-7			
Iowa Sta			1978	N W	3-15, 15-12, 15-8	9/17/82	N W	15-2,15-0	Missour		
1975	H W	15-9, 9-15, 15-1	10/20/79		11-15, 4-15	9/25/85	A W	11-15, 15-12, 17-15, 15-2	1976 1976	N L	6-15, 5-15
1975	N W	15-10, 15-9	9/12/81	AT	6-15, 15-13	10/23/85	H W	15-7, 15-10, 15-2	1977	NW	7-15, 15-10, 3-15 15-9, 15-3
1976	H W	15-9, 13-15, 15-3	9/4/91	N W	15-1, 15-5, 15-8	Marquet	te (1-1)		1977	NT	15-7, 11-15
1976	N W	15-5, 15-3, 15-3	10/23/92		14 16, 15-9, 15-12, 15-11	10/13/79		3-15, 15-7, 13-15	1978	NT	13-15, 15-11
1976	NW	15-1, 7-15, 15-13	9/11/04	NL	27-30, 23-30, 23-30	11/7/80		15-4, 15-11	1978	NL	8-15, 15-13, 10-15
1977 1977	N L	15-6, 8-15, 18-16, 10-15, 10-15	9/8/06	HL	27-30, 27-30, 30-28, 29-31				9/29/79	NW	15-9, 15-8
1977	NW	15-12, 3-15, 12-15, 15-7, 5-15 14-16, 15-13, 15-1	Kearney	State (1-0)	Marycre		45.0.40.45.40.45.45.7.45.0	10/12/79	NW	15-9, 15-4
1978	AW	8-15, 15-10, 3-15, 15-10, 15-13	11/15/79	N W	15-7, 15-5		N W N W	15-6, 10-15, 10-15, 15-7, 15-9	10/19/79	AT	9-15, 15-7
1978	NW	18-16, 16-14, 15-12	Lamar (0	-11		9/21/81 10/5/81	H W	15-4, 15-11, 12-15, 15-4 15-3, 15-10, 15-5	9/12/80	NW	15-12, 15-6
1978	NL	12-15, 7-15	and the second s	-	15-3, 12-15, 15-8, 11-15, 13-15	10/3/01	11 44	13-3, 13-10, 13-3	9/11/81	N W	15-10, 15-10
1978	NW	15-10, 15-12, 13-15, 15-7			10 0, 12 10, 10 0, 11 10, 10 10	McNees			9/11/82	NL	8-15, 8-15
9/25/79	H W	11-15, 15-3, 14-16, 15-11, 15-12	Lehigh (1			8/31/01	N W	30-21, 30-26, 30-18	9/26/87	HW	15-7, 15-8, 15-8
10/23/79	AL	15-7, 10-15, 8-15, 10-15	12/3/93	N W	15-7, 15-12, 15-3	McPhers	on (1-0		9/16/89	H W	15-4, 15-4, 15-11
11/9/79	NL	10-15, 1-15	Lewis (1	-2-1)		9/11/82		15-2, 15-7	10/19/91		15-4, 15-11, 15-10
9/9/80		16-14, 11-15, 12-15, 15-9, 7-15	10/5/79	NL	11-15, 7-15				9/3/99 12/7/02	N W H W	16-14, 13-15, 15-5, 15-7
11/4/80	HL	15-12, 6-15, 13-15, 6-15	10/2/81	NT	13-15, 15-6	Memphis		0.45.40.45	12/1/02	п ۷۷	25-30, 22-30, 30-27, 30-27, 15-10
9/9/81	HL	13-15, 15-6, 15-6, 9-15, 5-15	10/5/82	N W	15-10, 15-10	10/19/79		9-15, 10-15			30-27, 13-10
10/2/81	N W	15-13, 15-6	9/16/83	NL	6-15, 10-15, 14-16	10/10/87		15-9, 15-5, 15-8	UMKC (5	-1-1)	
9/8/82	HW	15-6, 15-8, 15-11	Long Bea	ach Sta	to (0.2)	9/30/90	IN L	15-11, 15-5, 14-16, 5-15, 12-15	1977	NL	3-15, 6-15
10/6/82	AL	15-17, 7-15, 15-13, 15-12, 12-15	12/6/91		7-15, 3-15, 6-15	Miami (C	hio) (0-	1)	10/19/79		12-15, 15-12
9/13/83 10/19/83	AL	8-15, 14-16, 15-10, 15-8, 12-15	12/6/01		19-30, 21-30, 14-30	10/24/81	NL	13-15, 3-15	9/11/81	NW	15-8, 15-5, 15-8
	HL	7-15, 11-15, 12-15 11-15, 6-15, 16-14, 8-15			10 00, 21 00, 14 00	Michiga	n (0.1)			NW	15-1, 15-3
10/24/84		7-15, 5-15, 8-15	Loras (17		2.2.2.2.2.2.2	9/5/92	NL	15-7, 15-17, 12-15, 4-15	10/31/88		15-2, 15-3, 15-7
10/1/85	AW	15-9, 15-13, 15-9	1977	NL	8-15, 15-7, 14-16				9/21/89	H W	15-4, 15-4, 15-7
11/4/86	H W	15-12, 15-9, 11-15, 15-13	1977	NL	6-11, 4-11			azarene (2-0)	9/7/96	N W	15-1, 15-1, 15-4
11/17/87		5-15, 15-1, 15-17, 15-7, 7-15	1978 9/22/79	N W	15-8, 15-12	1976	N W	15-1, 15-5	Missouri	-St. Loui	s (0-1)
9/3/88	NL	15-12, 13-15, 15-17, 6-15	11/2/79	NW	3-15, 15-11, 13-15 15-11, 15-8, 15-6	1977	N W	15-7, 15-0	11/6/82	NL	12-15, 11-15
11/8/88	H W	15-9, 4-15, 15-6, 15-4	9/23/80	NW	15-8, 15-9, 15-10	Middle T	enness	ee State (1-0)	Missouri	Souther	n (2-0)
10/31/89		15-5, 9-15, 15-5, 15-4	10/14/80		15-10, 15-5, 13-15, 15-11	9/2/00	N W	15-12, 15-3, 15-6	1977	N W	15-11, 15-11
9/9/90	A W	12-15, 14-16, 15-4, 15-6, 15-5	11/1/80	N W	16-14, 15-9, 15-11	Minneso	to /5.19		10/9/81	NW	12-15, 15-4, 15-6
10/21/90		11-15, 15-6, 15-6, 15-4		H W	15-7, 15-0	1976	N L	11-15, 11-15			
9/8/91	NL	15-9, 11-15, 15-10, 3-15, 13-15	10/13/81	AW	15-3, 15-4, 15-3	1977	NL	8-15, 11-15	Missouri		· ·
10/12/91	HL	15-8, 11-15, 15-8, 5-15, 12-15	10/30/81	N W	15-4, 15-0	1977	NL	8-15, 6-15	10/27/79 11/11/83		15-6, 15-8 2-15, 9-15, 5-15
9/5/92 11/3/92	HW	9-15, 8-15, 15-13, 15-13, 13-15 6-15, 15-5, 15-9, 12-15, 22-20	10/13/82		15-3, 15-5, 15-10	1978	NL	6-15, 7-15	10/12/84		10-15, 4-15, 7-15
	HW	15-2, 15-8, 12-15, 15-8	10/26/82		15-6, 15-6, 15-5	10/12/79		10-15, 15-13, 8-15	10/26/85		15-10, 15-9, 10-15, 7-15, 15-17
10/12/93		15-9, 15-13, 15-4	9/27/83		15-4, 11-15, 16-14, 15-9	10/13/79	AL	3-15, 8-15		H W	15-13, 15-11, 7-15, 12-15, 16-14
10/4/94		15-3, 15-6, 13-15, 13-15, 15-12	10/25/83		15-8, 15-12, 15-11	11/19/79	AL	6-15, 8-15	11/22/86		11-15, 15-9, 11-15, 15-4, 15-9
9/13/95		15-12, 15-9, 15-3	10/4/84		15-6, 15-6, 15-4	11/7/80	NL	6-15, 6-15	11/6/87		9-15, 16-14, 15-10, 15-12
	A W	15-3, 15-1, 15-4	10/23/84		15-2, 16-14, 15-5	11/8/80	NL	9-15, 15-6, 13-15	11/21/87		15-12, 15-9, 15-5
	H W	15-2, 15-3, 15-5	9/15/86 10/8/86	H W	15-0, 15-4, 15-2	10/1/87	HL	15-8, 1-15, 12-15, 15-18, 11-15	10/28/88	H W	5-15, 15-8, 15-7, 15-5
10/11/00	AW	15-6, 15-6, 15-7	9/8/87	A W H W	15-2, 15-3, 15-3 15-1, 15-4, 15-3	10/5/88	AL	12-15, 5-15, 3-15	11/18/88	NL	1-15, 13-15, 4-15
11/13/01	H W	30-19, 30-20, 30-20	3/0/0/		10-1, 10-4, 10-3		HL	15-9, 11-15, 9-15, 14-16	10/14/89	A W	6-15, 15-8, 15-2, 11-15, 15-5
10/15/02	A W	22-30, 30-22, 30-18, 30-25	Louisian		(0-1)		AW	15-10, 15-6, 15-12	11/18/89		15-13, 3-15, 11-15, 15-11, 15-9
9/9/03	H W	24-30, 30-18, 30-26, 30-16	9/20/91	NL	4-15, 10-15, 8-15	10/15/91		15-9, 9-15, 15-6, 15-4	11/3/90		5-15, 15-2, 15-9,15-11
10/20/04		21-30, 30-27, 35-33, 30-26	Louisville	e (2-0)		9/15/99	N W N L	15-17, 15-11, 15-9, 12-15, 15-11	11/17/90		13-15, 15-11, 13-15, 10-15
9/7/05	HL	28-30, 24-30, 16-30	9/11/87	-0.5	15-2, 15-10, 15-4	9/13/00 12/1/01	HW	10-15, 9-15, 6-15 26-30, 21-30, 30-21	11/1/91		15-8, 12-15, 11-15, 15-12, 8-15
8/30/06	AL	19-30, 30-28, 23-30, 23-30	9/23/89		15-4, 15-1, 15-8	12/1/01	II AA	30-19, 17-15	10/3/92		6-15, 8-15, 3-15
Jefferson	C. C. (1	1-0)			10 1, 10 1, 10 0	9/7/02	AW	30-28, 30-24, 22-30, 30-16	10/30/92		15-12, 15-11, 15-11
10/24/80		15-9, 15-7	Loyola (6			9/17/03	NL	30-25, 24-30, 28-30, 27-30	11/20/92		16-18, 9-15, 7-15
			10/4/85		15-4, 15-1, 15-6		AL	25-30, 30-28, 25-30, 23-30	10/1/93		15-8, 15-10, 15-11
Jefferson			10/24/87		15-10, 15-0, 14-16, 15-3	9/12/04	AL	30-26, 25-30, 30-32, 24-30	10/30/93		8-15, 17-15, 14-16, 11-15
10/20/79	NL	15-8, 10-15, 13-15	9/29/90		15-8, 12-15, 15-1, 15-11	9/13/05	NL	21-30, 29-31, 25-30	11/20/93 10/8/94	AW	14-16, 6-15, 13-15 15-17, 15-10, 15-8, 15-10
Johnson (County	C.C. (1-0)	10/20/92		15-8, 15-9, 15-13		NL	16-30, 22-30, 30-25, 21-30		HW	15-10, 15-6, 15-11
10/10/81	NW	15-6, 15-5	9/6/97 9/13/03	A W N W	15-12, 15-13, 14-16, 15-9				9/8/95	H W	15-5, 17-19, 15-5, 16-14
Kancas /2	2.11				30-22, 30-18, 30-17	Minneson			11/10/95		15-5, 15-7, 15-8
Kansas (7 1976	-2-1) N L	14-16, 9-15	Loyola M			11/15/49 11/21/80		15-7, 7-15, 13-15 15-11, 16-18, 6-15		AL	7-15, 15-17, 15-3, 11-15
1978	NT	10-12, 15-8	9/24/88	NL	7-15, 15-11, 11-15, 15-12, 15-17	11/21/80		10-15, 13-15, 8-15	10/25/96		15-5, 9-15, 15-13, 15-0
	AL	9-15, 15-7, 4-15	9/2/95	NL	10-15, 7-15, 5-15		NL	14-16, 11-15, 12-15	9/5/97	NL	10-15, 15-5, 13-15, 9-15
	NW	15-3, 15-4	Luther (5-	-0)			HW	6-15, 15-12, 15-10	10/11/97	H W	12-15, 15-12, 16-14, 15-9
					1E 12 1E 0				11/7/97	AL	6-15, 11-15, 12-15
	N W	15-1, 15-3	1976	N W	15-13, 15-9	10/23/81	IA AA	15-5, 15-9			
10/8/82	N W N W	17-15, 15-13	1976	NW	15-7, 15-6	11/20/81		10-15, 15-3, 15-4		A W	15-9, 18-16, 7-15, 13-15, 17-15 15-8, 15-7, 15-9

9/25/99	AW	15-13, 15-9, 15-6	11/20/81	NL	7-15, 12-15	Pittsburg	State (2-0)		San Dieg	o (1-1)	
10/22/99		15-6, 15-4, 13-15, 18-16	9/11/82	NW	15-2, 15-2	10/2/82	ALIES CONTRACTOR OF THE PARTY O	15-8, 15-11	9/15/90		15-9, 15-10, 15-7
11/19/99	N W	15-6, 15-9, 17-15	9/17/06	H W	30-24, 30-21, 30-27	10/2/82		15-4, 15-6	9/4/93	AL	10-15, 10-15, 13-15
9/22/00	A W	15-9, 15-5, 11-15, 11-15	Mandham								
10/21/00	H W	15-1, 15-3, 15-6			ana (1-0)		State (1-0)		South Ca		
9/29/01	A W	30-23, 30-27, 27-30, 30-25	9/12/98	N W	15-4, 15-1, 15-5	9/4/99	NW	15-12, 15-6, 15-1	8/29/03	N W	30-23, 30-19, 30-25
10/26/01	H W	30-20, 33-31, 30-25	Northea	st Misso	ouri State (3-0)	Purdue (0-1)		South Da	kota (9-	0)
11/24/01		30-17, 25-30, 28-30, 31-29, 15-8	1978	N W	15-11, 17-15	8/25/06	AL	32-34, 21-30, 23-30	11/20/80	NW	13-15, 15-9, 15-13
10/12/02		30-22, 30-32, 30-13, 30-26	9/24/82	H W	15-6, 15-1	Regina (2.01		9/18/82	N W	15-6, 15-10
11/8/02	A W	30-25, 27-30, 30-26,	9/10/83	H W	15-9, 15-10, 15-5	9/24/80	N W	15-5, 15-4	9/24/82	H W	15-11, 15-8
40/40/00		24-30, 15-10	Northea	stern Illi	nois (0-1)	9/25/80	NW	15-9, 15-5, 15-3	10/1/82	N W	15-8, 15-11
10/18/03		30-23, 28-30, 17-30, 20-30	1976	N L	8-15, 9-15			10 0, 10 0, 10 0	10/16/82		15-13, 15-6
11/14/03 11/29/03		25-30, 30-24, 24-30, 30-25, 15-9					land (1-0)		11/5/82	N W	15-8, 15-12
	H W	30-21, 17-30, 30-25, 30-25 30-28, 18-30, 34-32, 36-34	Northern			9/6/02	N W	30-18, 30-22, 30-18	9/24/83	N W	15-12, 15-6
10/29/04		19-30, 12-30, 22-30	9/28/85	A W	15-13, 15-11, 14-16, 15-10	Rice (3-0))		9/30/83 10/29/83	H W	15-5, 15-10
10/14/05		22-30, 30-28, 21-30, 30-28, 15-4	9/3/89	NW	11-15, 15-13, 15-2, 15-3	11/10/85		15-6, 15-5, 15-6	10/29/83	A W	15-13, 15-3, 8-15, 6-15, 15-12
11/12/05		22-30, 30-21, 19-30, 27-30	8/30/96	NL	15-5, 15-4, 6-15, 13-15, 11-15	9/19/86	H W	15-10, 15-6, 15-13	South Da	kota Sta	ate (2-0)
	AW	26-30, 25-30, 30-16,	Northern	Illinois	(7-3)	8/31/02	N W	30-24, 30-20, 30-20	1976	NW	12-15, 15-6, 15-13
		30-22, 15-13	10/24/81	A W	15-12, 15-8	D: 4 /4	0)		9/19/81	N W	15-2, 15-1
10/20/06	H W	30-16, 30-26, 18-30, 30-19	9/4/82	N W	15-12, 13-15, 15-9	Rider (1- 11/30/94		15 0 15 2 15 2	Southons	t Micen	ouri State (1-0)
11/25/06	NW	30-26, 20-24, 30-19	10/22/82		2-15, 15-6, 11-15, 4-15	11/30/34	IN W	15-0, 15-2, 15-3		N W	15-7, 15-9
Missouri	Monton	. 19. 41	9/14/91		15-7, 10-15, 14-16, 11-15	Sacrame	ento State (1	1-0)			
Missouri	N L		10/14/95		15-11, 15-1, 15-5	12/4/93	N W	15-5, 6-15, 10-15, 15-7, 15-6			uisiana (1-0)
1/16/79 9/13/80	NW	13-15, 14-16 15-5, 15-4	9/11/98	A L	15-8, 9-15, 13-15, 10-15	Saint Lo	nie (A_A)		9/5/98	N W	15-9, 15-5, 15-5
3/13/00	14 44	10-0, 10-4	11/30/01		30-24, 30-25, 31-29	9/27/86	H W	15-4, 15-2, 15-0	Southern	Illinois	(38-7)
Montana	State (1-	0)	9/5/03	AW	30-26, 26-30, 30-27, 30-26	9/22/89	AW	15-10, 15-4, 17-15	11/19/82		7-15, 8-15, 10-15
9/1/90	H W	15-4, 15-10, 15-6	9/18/04	H W	30-24, 30-28, 30-20	9/21/90	H W	15-11, 15-1, 15-3		HL	10-15, 11-15, 12-15
Morehead	d State (1-0)	8/27/05	A W	28-30, 30-24, 30-23, 30-25	9/7/01	N W	30-15, 30-11, 30-18	11/10/84		5-15, 10-15, 10-15
	N W	15-8, 15-13, 15-11	Northern	Michig	an (1-0)				10/18/85	HL	11-15, 16-14, 16-14, 5-15, 13-15
			10/13/79	N W	15-12, 7-15, 15-8		ose (13-0)	15.0.45.0	11/22/85		11-15, 12-15, 4-15
Mornings			Northwe	et Mice	ouri State (10-0)	1975 1977	N W N W	15-3, 15-2	10/24/86		6-15, 15-7, 11-15, 13-15
10/31/80		15-3, 15-1	11/15/79		15-12, 15-13	11/2/79	N W	11-5, 11-6 15-7, 15-7	11/21/86		15-13, 9-15, 15-7, 15-4
10/15/82	N W	15-7, 15-6	10/24/80		15-1, 15-9	10/9/80	H W	15-3, 15-10, 15-4	10/31/87		15-6, 15-5, 15-7
Murray St	tate (1-0)		11/22/80		15-1, 5-15, 15-11	10/31/80		15-8, 15-11	11/20/87		15-12, 15-8, 15-10
9/23/89	N W	15-4, 15-2, 15-12	10/25/80		15-11, 15-17, 13-15, 19-17, 15-8	10/31/81		15-7, 15-3, 15-6	11/5/88	A W	16-14, 15-13, 15-9
Mahmaka	10 4 41		9/10/82	N W	15-4, 15-1	11/9/81	NW	15-0, 15-10, 7-15, 15-13	10/20/89		15-5, 15-10, 15-2
Nebraska 1976	N L	8-15, 5-15	9/25/82	H W	15-6, 15-1	11/20/81		15-7, 15-6	11/9/90	AW	15-10, 15-6, 16-14
1977	NT	1-15, 15-9	9/25/82	H W	15-13, 15-6	10/12/82		15-6, 15-5, 15-8	11/9/91 9/18/92	H W A W	15-9, 15-9, 15-6
	NL	9-15, 1-15, 6-15	10/1/82	A W	15-5, 5-15, 5-10	9/22/87	H W	15-9, 15-6, 15-9	10/17/92		15-7, 15-9, 15-4 15-5, 8-15, 15-3, 15-8
	AL	21-30, 28-30, 22-30	10/2/82	A W	15-13, 15-6	9/27/88	N W	15-6, 15-3, 15-1	9/24/93	AL	7-15, 13-15, 8-15
	AL	16-30, 16-30, 14-30	9/26/86	H W	15-4, 15-1, 15-4	9/19/89	H W	15-3, 15-1, 15-7	10/23/93		15-7, 15-6, 15-6
			Northwe	stern (la	owa) College (2-1)	9/18/90	N W	15-3, 13-15, 15-3, 15-0	9/9/94	H W	15-8, 15-5, 15-11
Nebraska			1978	NL	2-15, 8-15	St Rone	dict (1-0)		11/11/94		15-7, 15-9, 15-11
1978	N L	4-15, 15-9, 7-15	10/31/80		15-4, 15-3	10/27/79		15-3, 15-8		HW	15-10, 15-9, 15-11
11/20/80		15-13, 15-10	10/30/81		15-2, 15-8				10/27/95		15-8, 15-2, 15-4
	HW	15-7, 5-15, 16-14, 15-9					rine (1-0-1)		11/18/95		15-5, 15-6, 15-5
	N L A L	15-10, 8-15, 7-15			I.) University (1-2)	9/18/81		15-7, 15-17	9/13/96	H W	15-12, 1-7, 15-11
	NL	15-5, 13-15, 12-15 7-15, 13-15	10/23/87		8-15, 13-15, 15-8, 15-10, 7-15	9/17/82	N W	15-12, 15-9	11/16/96	AW	15-5, 15-12, 16-14
3/23/03		7-10, 10-10	9/2/90	HW	15-11, 15-1, 15-6	St. Cloud	State (8-2-	1)	9/12/97		15-9, 15-3, 13-15, 15-9
Nevada (1			9/21/91	AL	6-15, 13-15, 15-6, 15-12, 12-15	1976	NL	15-17, 14-15	11/15/97	H W	15-11, 16-14, 14-16,
9/2/94	NW	9-15, 15-3, 15-7, 15-11	Notre Da	me (4-0)		10/4/80	NT	11-15, 16-14			13-15, 15-11
New Mex	ico (2-0)		10/16/01	N W	26-30, 30-14, 30-16, 30-23	9/18/81	A W	15-1, 15-9		A W	15-5, 15-6, 15-7
	A W	15-13, 10-15, 15-12, 16-14	11/11/03		30-23, 30-28, 26-30, 30-26	9/19/81	A W	15-12, 15-4	10/31/98		11-15, 15-4, 15-6, 7-15, 15-6
	A W	30-23, 30-22, 30-7	11/16/04	A W	30-28, 28-30, 29-31,	9/25/81	H W	15-0, 15-6	10/1/99		15-13, 15-8, 15-4
			-	100000	30-22, 15-13	11/21/81	N W	15-13, 15-5	10/30/99		15-4, 15-8, 15-0
Niagara (9/9/06	H W	30-28, 20-30, 32-34,		A W	16-14, 15-9	10/13/00		15-8, 15-7, 15-5
9/12/03	N W	30-16, 30-15, 30-19			30-20, 15-11	10/16/82	N W	15-13, 15-10	11/11/00		16-14, 15-6, 15-5
Nicholls S	State (1-	0)	Oral Rob	erts (1-0)	9/23/83	AL	15-8, 13-15, 9-15	9/16/01		30-22, 30-18, 30-20
10/1/88		15-4, 15-3, 15-6	9/10/82		15-6, 12-15, 16-14		H W	14-16, 15-1, 15-12	11/17/01		30-26, 26-30, 30-26, 30-17
						9/28/84	H W	15-10, 15-6	10/4/02 11/2/02		30-22, 30-21, 30-23 30-28, 30-10, 30-19
North Dak			Oregon S			St. Mary	's (2-0)		11/24/02		30-20, 30-10, 30-19
	N W	15-12, 15-2	9/4/99	A W	15-8, 11-15, 15-6, 10-15, 15-6	10/27/79		15-11, 15-8		AW	30-22, 30-21, 30-15
	N W N W	15-9, 15-8 15-11, 15-2	Pacific (0-1)		11/16/79		15-10, 13-15, 15-11	10/24/03		30-21, 30-27, 30-14
	N W	15-11, 15-2 15-7, 8-15, 15-7, 15-8	12/10/99	NL	2-15, 4-15, 7-15					AW	30-27, 30-21, 30-18
	N L	8-15, 6-15	Donnard	ino /1 21			s of the Pla			H W	30-25, 30-17, 30-17
10/28/83		15-2, 15-6, 15-7	Pepperdi 9/1/00	A L		11/20/80	IV VV	15-8, 15-7		H W	30-24, 32-30, 30-22
			8/24/02	NW	11-15, 17-19, 11-15 21-30, 30-21, 22-30,	St. Olaf (1-0)		10/22/05		30-25, 30-26, 28-30, 30-25
North Dak			0/ 24/ 02	14 44	30-23, 15-13	10/28/79	NW	15-11, 15-0		H W	30-20, 30-16, 30-18
	N W	15-8, 15-12	9/2/05	AL	25-30, 26-30, 30-23, 22-30				10/27/06	AW	30-13, 30-25, 30-21
10/2/81	N W	15-5, 15-13	0,2,00		25 50, 25 50, 60 20, 22 50						

OPPONENT MATCH-BY-MATCH

South Florida (1-0)	Villanov	/a (1-0)		9/10/88	N W	15-8, 15-5, 7-15, 15-6	Winthro	n (2-0)	
9/18/04 H W		8/30/02		30-20, 30-22, 30-16	10/29/88		15-9, 16-14, 15-10	9/3/04	NW	30-24, 30-21, 21-30, 30-28
					10/13/89		15-3, 15-10, 15-10	12/1/06		27-30, 30-27, 30-23, 30-28
Stanford (0-2)				nwealth (1-0)	11/2/90	H W	12-15, 15-10, 15-8, 15-11	12/ 4/00	14 44	27 30, 30 27, 30 23, 30 20
12/2/85 A L	12-15, 8-15, 3-15	10/9/87	A W	15-4, 15-0, 15-5	11/2/91	AW	8-15, 15-4, 15-10, 15-10	Wiscon	sin (1-8)	
8/23/02 N L	19-30, 27-30, 19-30	Whatel	10.41		11/23/91			1976	AL	5-15, 17-15, 2-15
0. 1. (0.0)		Virginia					15-11, 5-15, 15-4, 15-8	1977	AL	8-15, 6-15
Stephens (1-0)		9/4/92	NL	15-9, 15-11, 6-15, 10-15	9/25/92	H W	15-9, 15-4, 12-15, 15-5	9/28/79	AL	2-15, 14-16
1978 N W	15-0, 15-2	Wartbur	ro (5-0)		10/24/92		15-12, 11-15, 12-15, 15-11, 8-15	9/29/79	AL	0-15, 6-15
Syracuse (1-0)		1975	NW	15-12, 15-2	9/17/93	H W	15 13, 11 15, 15 6, 15 12	10/5/79	NL	7-15, 8-15
9/5/92 A W		1976	NW	15-5, 15-3	10/16/93		15-5, 16-14, 15-6	10/1/83	HL	4-15, 5-15
0/0/02 A W	13-3, 13-7, 13-2	1976	NW	15-7, 15-9	9/23/94	H W	15-2, 15-6, 15-5	12/2/00	NL	14-16, 7-15, 15-8, 10-15
Tarkio (0-0-1)		1977	H W		10/21/94	A W	15-5, 15-4, 15-3	9/6/00	NL	
1976 N T	15-5, 8-15			15-3, 10-15, 15-7, 15-6	10/7/95	A W	15-10, 15-2, 15-4			13-15, 16-14, 5-15, 6-15
a		1978	H W	15-7, 15-6, 15-4	11/4/95	H W	15-4, 15-8, 15-3	9/8/01	A W	30-22, 18-30, 31-29,
Temple (1-0)		Washing	oton Stat	re (3-2)	9/27/96	A W	15-4, 15-2, 15-11			24-30, 15-13
9/3/94 N W	15-4, 15-6, 15-3	9/11/87	_	16-14, 15-12, 11-15,	10/26/96		15-10, 15-0, 15-7	HW-Fau	Claire (1	-0)
TOU /4 0)		3/11/0/	14 44	11-15, 15-13	10/10/97		15-2, 15-11, 15-11	10/17/80	-dwarf -	15-7, 12-15, 15-8
TCU (1-0)	450 4044 450	0/12/07	AL VAZ		11/8/97	AW	9-15, 15-13, 15-10, 15-11	10/17/00	IA AA	13-7, 12-13, 13-0
9/3/99 N W	15-9, 16-14, 15-0	9/13/87	N W	15-11, 15-10, 11-15, 15-12	9/19/98	AW	15-11, 14-16, 15-7, 9-15, 15-13	UW-Gre	en Bay (1	-0)
UTEP (1-0)		9/3/94	A W	15-12, 15-7, 4-15, 15-8		HW		10/15/88	Selection of the Park	15-3, 15-6, 15-7
9/1/01 N W	20-30, 30-17, 30-12, 30-18	9/9/00	NL	10-15, 14-16, 11-15			15-5, 15-10, 15-13			
3/1/01 14 44	20-30, 30-17, 30-12, 30-10	12/13/02	NL	29-31, 21-30, 21-30	9/24/99	A W	15-12, 9-15, 15-5, 16-14	UW-La	Crosse (1-	4-2)
Texas-San Ant	onio (1-0)	Wayne S	State 12 I	1		H W	15-6, 15-10, 14-16, 15-12	1976	NL	12-15, 15-10, 10-15
9/3/93 N W	15-11, 15-6, 15-13	11/9/79			9/23/00	A W	15-10,15-7, 15-3	1977	NT	7-15, 15-8
23202-40-41				15-13, 15-8	10/20/00		15-11, 15-2, 15-5	1978	AT	8-15, 15-7
Toledo (1-0)		9/12/80	IA AA	15-6, 15-13	9/28/01	A W	30-18, 30-22, 30-26	1978	AL	6-15, 5-15
9/10/05 N W	31-29, 30-21, 30-23	Weber S	State (1-0)	10/27/01	H W	30-20, 30-20, 30-18	9/28/79	NL	11-15, 11-15
Tulane (1-0)		9/4/93	NW	13-15, 15-10, 15-8, 15-9	10/11/02	H W	30-22, 30-27, 27-30, 30-16	10/17/80		12-15, 9-15
	15 10 10 15 15 7 15 0	0/ 4/ 00		10 10, 10 10, 10 0, 10 3	11/9/02	A W	30-27, 30-24, 30-25	10/18/80		15-12, 15-12, 15-12
9/30/87 A W	15-13, 10-15, 15-7, 15-8	Western	Carolin	a (1-0)	10/17/03	AW	30-22, 30-24, 30-27	10/10/00		10-12, 10-12, 10-12
Tulsa (9-0)		9/4/04	N W	30-11, 30-18, 30-20	11/15/03		30-24, 30-27, 30-26	UW-Mil	waukee (7-2)
9/22/89 N W	15-1, 15-0, 15-7			(a a)	11/28/03		24-30, 30-21, 30-22, 30-23	9/15/84	AL	1-15, 11-15
10/2/92 A W		Western			10/1/04	HL	24-30, 29-31, 28-30	9/29/84	HL	13-15, 11-15
10/31/92 H W		1978	NL	6-15, 8-15	10/30/04		25-30, 19-30, 20-30	9/22/90	H W	15-2, 15-8, 15-7
10/2/93 H W		10/3/80		15-12, 14-16	10/15/05		28-30, 30-28, 24-30, 30-32	9/28/91	A W	15-12, 15-3, 15-11
		10/24/81	N W	15-10, 15-6				11/14/92		15-0, 158, 15-6
10/29/93 A W		10/1/83	HL	15-6, 15-17, 10-15	11/11/05		16-30, 28-30, 21-30	9/18/01	H W	30-15, 27-30, 34-32,
10/7/94 A W		10/21/83	AL	3-15, 6-15, 15-12, 10-15	11/25/05		26-30, 30-20, 27-30, 25-30	0/10/01		
11/4/94 H W		9/21/84	NL	15-9, 5-15, 15-6, 11-15, 14-16	9/22/06		13-30, 27-30, 20-30	10/22/02	A 14/	29-31, 15-12
9/9/95 H W		9/28/84	H W	19-17, 15-8, 15-13	10/21/06	HL	29-31-30-28-22-30-20-30	10/22/02		30-23, 30-21, 30-20
11/11/95 A W	15-10, 15-2, 15-12	9/29/84	HL	3-15, 15-10, 14-16, 7-15	William 8	Mary	(0.1)	12/6/02	HW	30-18, 30-15, 26-30, 30-27
II C Internation	nal (1 0)	10/26/84		11-15, 15-12, 1-15, 15-7, 13-15				9/9/05	AW	27-30, 30-28, 30-20, 26-30, 15-9
U.S. Internation		9/14/85	NW	15-10, 15-10, 15-1	12/1/89	IN L	6-15, 11-15, 15-7, 15-4, 16-18	HW-Sto	vens Poin	+ (1_0)
9/14/90 N W	15-5, 15-3, 15-5		NL		William I	Penn (5-	-0-2)	9/29/79		
UC-Irvine (1-0)		10/5/85		12-15, 15-4, 2-15, 10-15	1975	NT	5-15, 17-15	3/23/73	IA AA	6-15, 15-10, 15-11
9/15/90 A W	7-15, 15-8, 15-6, 10-15, 15-4	11/9/85	A W	15-13, 16-14, 4-15, 15-13	1976	NW	15-8, 9-15, 15-7	Wright S	State (3-0)	
0,10,00 71 11	7 10, 10 0, 10 0, 10 10, 10 4	9/27/86	HW	15-5, 15-3, 9-15, 15-1	9/28/79	H W	13-15, 15-13, 10-15	12/3/93	N W	16-14, 15-12, 15-5
UCLA (1-0)		11/15/86		15-3, 15-4, 15-10	10/5/79	HT	15-10, 13-15	8/31/96	NW	15-3, 9-15, 15-1, 15-11
9/7/02 N W	30-20, 30-24, 30-24	9/25/87		15-17, 11-15, 15-3, 15-7, 15-6				9/2/00	NW	15-3, 15-9, 15-10
		10/16/87	AW	15-11, 15-5, 15-9	11/2/79	N W	15-7, 15-7	0/2/00		100, 100, 1010
UC-Riverside (1		11/11/88	HW	16-14, 15-5, 15-6	11/2/79		15-11, 15-4, 15-11	Xavier (1	1-0)	
9/9/00 N W	15-11, 15-7, 15-1	10/28/89	AW	15-13, 15-8, 15-1	10/30/81	N W	15-4,15-4	10/10/86	AW	15-5, 15-7, 15-10
IIC Conta Back	are (4.0)	10/13/90	HW	15-6, 15-7, 10-15, 15-7	William \	Nonds !	(0-1)			
UC-Santa Barb		11/15/91		15-5, 15-10, 15-6	10/24/80					
12/5/03 N W		9/16/95		15-2, 15-7, 15-5	10/24/00	IN L	11-15, 14-16			
	26-30, 16-14	9/21/96	A W	15-3, 15-6, 15-6	Winnipeg	(0-2)				
Upper Iowa (4-	0)		HW	15-5, 15-10, 15-6	9/24/80		13-15, 15-8, 12-15			
1975 A W		10/5/99	A W	15-4, 15-7, 15-6	9/25/80		6-15, 11-15, 7-15			
1975 A W		9/19/00		15-5, 15-6, 15-8						
			N W		Winona S	State (11	1-0)			
			H W	30-28, 36-34, 30-24	10/28/79	NW	15-8, 15-0			
1976 N W	15-5, 15-5	11/15/05		30-26, 21-30, 30-27, 30-16	10/28/79	NW	15-5, 15-11			
USC (0-1)		11/7/06	H W	30-17, 30-17, 30-18	11/2/83	AW	15-7, 15-6, 15-11			
8/30/03 A L	21-30, 16-30, 25-30	Western	Michiga	an (3-0)	10/12/83		4-15, 15-6, 15-2, 15-11			
	2. 50, 10 50, 20 50	1978	NW	15-6, 15-5	10/10/84		15-5, 15-1, 15-9			
Utah (2-0)						H W	15-1, 15-3, 15-4			
8/30/91 N W	15-6, 16-17, 17-16, 15-8	12/1/00	N W	16-14, 8-15, 15-7, 15-8	9/30/86		15-7, 15-9, 15-6			
9/1/99 A W		9/13/03	A W	25-30, 30-14, 30-18, 30-25	3/30/00	~ AA	13-7, 13-3, 13-0			

9/1/99 A W

Valparaiso (6-0)

9/15/84 N W

9/6/86 H W

10/11/86 N W

9/5/87 H W 9/27/91 N W

11/25/95 N W

16-14, 17-15, 15-10

15-13, 15-13

15-1, 15-7, 15-7

15-11, 15-5, 15-5

15-10, 15-3, 15-6

15-2, 15-5, 15-13

15-9, 15-8, 12-15, 15-12

10-15, 15-7

15-3, 15-9

15-9, 9-15, 15-9, 17-15 8-15, 15-7, 15-3, 15-10

10-15, 15-10, 15-8, 15-5

15-10, 15-4, 15-7

15-2, 15-2, 15-11

10/13/87 H W

9/25/90 H W

11/6/91 H W

9/8/93 H W

15-2, 15-6, 14-16, 15-3

15-2, 15-4, 15-3 15-2, 14-16, 15-9, 15-2

15-8, 15-1, 15-4

Wichita State (36-8-1)

1977 N T 9/12/80 N W

11/12/83 A W

10/13/84 H W

10/25/85 A W

10/31/86 H W

11/7/87 A W



THE UNIVERSITY

THIS IS UNI

Building on a strong tradition of teacher education, the University of Northern Iowa has evolved into one of the finest comprehensive public universities in the country. UNI emphasizes excellence in undergraduate education and offers selected graduate programs at the master's, specialist's and doctoral levels.

UNI's heritage and philosophy place great value on providing a student-centered educational experience. The university offers a learning environment that is small enough to provide students with individualized attention, yet large enough to provide a variety of resources, including distinguished faculty. UNI's special combination of challenge and support is indeed a key ingredient of a "Students First" education.

Today, UNI offers more than 120 undergraduate majors. Outstanding academic programs, many of which are nationallyrecognized for their excellence, have been established in the colleges of Business Administration, Education, Humanities and Fine Arts, Natural Sciences, and Social and Behavioral Sciences. In addition, UNI participates in the bachelor of liberal studies program offered by Iowa's Regent Universities and provides classes in centers around the state through the division of Continuing Education and Special Programs.

Recognized as the premier public undergraduate university in the state, UNI is experiencing an increasing demand for its highquality programs. Enrollment at UNI was 12,260 students in the fall of 2006. Students come from every county in lowa, and about 94 percent of UNI's undergraduate students are residents of lowar upon enrollment

The University of Northern Iowa was founded in 1876 as the Iowa State Normal School. It became Iowa State Teachers College in 1909. In 1961, the name was changed to State College of lowa, and in 1967, the lowa Legislature changed the status of the institution to that of a university under its present title

FACTS & HIGHLIGHTS

- . U.S. News and World Report ranks UNI in the top two among public comprehensive universities in the Midwest.
- · Kiplinger Personal Finance magazine places us in the top 50 in the nation for best value in public colleges.
- The Education Trust (www.edtrust.org) named UNI first among peer institutions nationally for overall high performance in graduation rates.
- · UNI prides itself on smaller class sizes that enhance faculty-student interaction and personalized instruction. Thirty-two percent of classes have fewer than 20 students, and 83 percent have fewer than 40 students.
- UNI students are actively involved with more than 200 student organizations, including special interest clubs, sororities and fraternities, religious groups and academic
- UNI is the alma mater of NFL and Super Bowl MVP Kurt Warner, as well as U.S. Sen. Charles Grassley.
- . The UNI Wellness/Recreation Center, attached to the north side of the UNI-Dome, features a climbing wall, two pools, a running track, weight and fitness rooms, and courts for basketball, volleyball and racquetball







BENJAMIN ALLEN **University President**

Benjamin J. Allen was named the ninth president of the University of Northern Iowa on April 28, 2006. President Allen assumed the duties of president at UNI on June 5, 2006.

Most recently, Dr. Allen was the Vice President for Academic Affairs and Provost at Iowa State University and was responsible to the President for all aspects of the academic programs of Iowa State

Before joining the faculty at Iowa State University in 1979, Dr. Allen taught at Washington State University and was a Brookings Economics Policy Fellow in the Office of Transportation Regulatory Policy, U.S. Department of Transportation.

He served as chairman of the Department of Transportation and Logistics at lowa State from 1984 to 1988. In 1988 Dr. Allen was named the first University Distinguished Professor in Business at Iowa State University.

From 1988 to 1990 he served as Director of the Midwest Transportation Center, a research consortium consisting of Iowa State University and The University of Iowa.

He was the Visiting McKinley Professor of Economics and Public Utilities at the University of Illinois during the 1986-87 academic year and also held the Oren Harris Chair in Transportation at the University of Arkansas during the 1990-91 academic year.



Ben and Pat Allen

Dr. Allen has also been a consultant for various private corporations and public agencies throughout his career. He served as Dean of the Iowa State University College of Business 1994-2000. During 2001-2002 he served as Interim Vice President for External Affairs.

He earned his bachelor degree in business economics from Indiana University, and both his master's and doctorate in economics from the University of Illinois.

THE CABINET



Bill Calhoun Vice President Advancement



Patricia Geadelmann Special Assistant to the President/Board & **Government Relations**



John Goossen Assistant Vice President University Marketing & **Public Relations**



Jim Lubker Interim Provost & Vice President Academic **Affairs**



Tom Schellhardt Vice President Administration & Finance



Terrence Hogan Vice President **Educational & Student Services**



Michael G. Gartner President

David W. Miles President Pro Tem **Bonnie J. Campbell**

Jenny L. Connolly

Robert N. Downer

Jack B. Evans

BOARD OF REGENTS STATE OF IOWA

Ruth R. Harkin

Craig A. Lang

Rose A. Vasquez

ATHLETICS DIRECTOR RICK HARTZELL



RICK HARTZELL **Director of Athletics**

Now entering his ninth year as Director of Athletics at the University of Northern lowa, Rick Hartzell has overseen unparalleled success and growth for the Panthers athletics program. He was named the university's fourth full-time director of athletics since joining the Division I ranks on August 9, 1999.

Take some time to talk to Hartzell, and his passion for UNI athletics - and college athletics in general - comes across loud and clear. His love for the Panthers should be no surprise, as he was a UNI student-athlete

during the mid-70s, and was able to come back home in 1999 to lead his alma mater's athletic program into the 21st century. He also believes strongly in the "student" part of the term student-athlete, and understands the importance of shaping well-rounded individuals for a life after competitive athletics are over.

His dedication to the UNI athletics was rewarded this past June as he was named one of 29 winners of the AstroTurf AD of the Year by the National Association of Collegiate Directors of Athletics (NACDA). Hartzell was honored by being the Football Championship Subdivision (FCS) recipient for the central region.

This past year, UNI teams claimed four conference or regional championships. The Panthers posted a third place finish in last year's Missouri Valley Conference all-sports standings - their second highest finish. UNI's men's track and field finished ninth at the NCAA Indoor Track and Field championships this past March, its highest finish ever. The Panther volleyball team advanced to the second round of the 2006 NCAA tournament, while wrestling won its 22nd straight West Regional title and advanced six wrestlers to the NCAA championships. In addition, UNI's 431 student-athletes shined in the classroom, holding a combined spring cumulative grade point average of 3.00.

The list of individual and team athletic successes since Hartzell took over at UNI is long and distinguished. The football team has claimed three conference titles the past five seasons, and advanced to the NCAA FCS championship game in 2005. The men's basketball team won its first-ever Missouri Valley Conference championship in 2004, and made three straight NCAA tournament appearances - including at-large bids in both 2005 and 2006. UNI volleyball has won seven of the past nine conference championships, and made three appearances in the NCAA tournament's Sweet 16 during that span. Panther wrestling crowned its first Division I national champion in 2000, and has placed as high as 11th in the national tournament. Track and field and cross country have claimed numerous conference titles, including the last eight indoor men's crowns, and baseball made its first-ever NCAA tournament appearance in 2001, winning the rugged MVC crown. In fact, no less than 10 sports have seen teams or individuals in postseason action since Hartzell came back to the Cedar Valley.

The success on the field has been a direct result of Hartzell's hiring of quality head coaches during his tenure, many with Iowa and UNI ties. Mark Farley (football), Bobbi Petersen (volleyball), Greg McDermott and Ben Jacobson (men's basketball), Brad Penrith (wrestling), Rick Heller (baseball), Sachin Kirtane (women's tennis) and Tanya Warren (women's basketball) are among the coaches that Hartzell has brought to UNI, with most garnering conference or regional championships and NCAA postseason appearances.

Off the field, UNI student-athletes have shined academically as well. UNI's overall student-athlete graduation rate is among the leaders in the Missouri Valley Conference and Gateway Football Conference. UNI's overall studentathlete cumulative grade point average has risen dramatically. to an impressive 3.0 after the spring 2007 semester for more Rick, Jill and Jackson Hartzell

than 400 student-athletes. The Panthers had numerous student-athletes that earned academic all-conference honors in 2006-07.

UNI's overall athletic success has been a constant under Hartzell. The Panthers have ranked in the top 100 of the U.S. Sports Academy Director's Cup standings six of the past eight seasons, including twice in the top 70. UNI is consistently among the top schools nationally in the all-sports rankings among those that sponsor FCS football.

Hartzell has been a key figure involved in several facility upgrades, including the development of the McLeod Center, which opened in November 2006. The McLeod Center houses the men's and women's basketball programs, and volleyball and wrestling teams. Another new aspect added to the McLeod Center is a panther statue that will be located west of the Eldon Miller Plaza.

In addition, Hartzell has overseen the effort to turn the UNI-Dome and McLeod Center into an economic development site for the Cedar Valley, by garnering concerts and other special events to campus. Other key fund-raising initiatives include the construction of a new football locker room, weight room and enhancements to the outdoor track. The Human Performance Center located to the north of the UNI-Dome will be completed this fall. The strength and conditioning center will be expanded as well.

Another key effort spearheaded by Hartzell was UNI's radio and television agreements. Panther football and men's basketball have local television contracts for TV with KFXA (Fox 28), and for radio with KXEL (1540 AM), each of which was renewed for multiple years in 2004. UNI women's basketball and volleyball is currently carried by KWLO (1330 AM) radio, and is one of the only schools in the Midwest to have a regularseason home for volleyball.

Hartzell has helped guide the university through the NCAA's certification process, and overseen the addition of women's soccer to varsity status. He was a key player in the recent cooperative merger with UNI's Health, Physical Education and Leisure Services (HPELS) department, bringing the athletic training and strength and conditioning programs under one umbrella with the university.

A past president of the Gateway Football Conference athletic directors, he is currently vice-president of the Missouri Valley Conference administrators. He also serves as chair of the MVC sportsmanship committee, as well as serving as a member of the officiating committee and the centennial celebration committee. He recently received the All-American Football Foundation's General Robert Neyland Outstanding Athletic Director Award.

In addition, Hartzell is a highly-respected NCAA Division I men's basketball official, having worked games for the ACC, Big Ten and Conference USA among other conferences, and officiated numerous NCAA tournament games. This past winter. Hartzell was named to the NCAA Division I Men's Basketball Rules Committee and will serve a four-year term.

Prior to being named at UNI, Hartzell had served as director of athletics at Bucknell since 1988, directing a Division I program with FCS football consisting of 28 sports. Prior to his appointment at Bucknell, he was Director of Athletics and Chairman of Physical Education and Recreation at the University of Maryland-Baltimore County from 1985-88,

> directing a 19-sport program which moved from Division II to Division I during his tenure.

> Hartzell played football and baseball for the Panthers. He received his bachelor's degree in physical education and English from UNI in 1974, and his master's in educational administration in 1977. A native of Klemme, lowa, he was a five-sport letterman at Klemme High School.

Hartzell's personal interests include reading, fitness, auto racing and spending time with family and friends. He has three children, Nate, who works for Young Plumbing and Heating in Waterloo; Amanda Hartzell Barkhurst, who owns and operates Centennial Stables in Waverly; and Jackson, who was born Jan. 16, 2007. Hartzell and his wife, the former Jill George, a Doctor of Chiropractic and owner of Hartzell Family Chiropractic in Waterloo, reside in rural Cedar Falls.





Rick Heller Baseball



Ben Jacobson Men's Basketball



Tanya Warren Women's Basketball



Mark Farley Football



John Bermel Men's and Women's Golf



Kathy Kakoyianni-Bering Women's Soccer



Ryan Jacobs Softball



Stacey Simmer Women's Swimming and Diving



Sachin Kirtane Tennis



Chris Bucknam Men's and Women's Track and Field/Cross Country



Bobbi Petersen Women's Volleyball



Brad Penrith Wrestling

ATHLETIC DEPARTMENT STAFF



Justin Sell Senior Associate Athletics Director



Steve Gearhart Senior Associate Athletics Director/ Development & Administration



Leon Costello Associate Athletics Director/External



Nate Clayberg
Assistant Athletics
Director/ Marketing
and Promotions



Heather Costello Assistant Athletics Director/Facilities and Operations



Greg Davies
Assistant Athletics
Director/Business



Steve Schofield
Assistant Athletics
Director/Compliance

THE McLEOD CENTER



After years of dreaming and planning, UNI opened its new home arena, the McLeod Center, in 2006. It serves as the home for the Panther volleyball, basketball and wrestling programs.

Construction began in the fall of 2004, and the building cost \$26 million. It is attached to the south end of the

UNI-Dome, and when combined with the Wellness and Recreation Center, it combines for a state-of-the-art athletic and recreation complex. Capacity in the building is more than 7,000, and it accommodates sports, concerts, exhibitions and other community events.

Named for the Clark and Mary McLeod Family, the McLeod Center provides a focal point for students, faculty, staff, alumni and the community to come together to cheer on the Panthers. It bolsters the university as a premier performance center, and ensures continued success and growth of UNI's student-athlete tradition.





Ettie Blankenship 5' 10" Freshman Defensive Specialist



Bre Payton 5' 9" Freshman Setter/Defensive Specialist



Kristin Belzung 5' 9" Senior Setter



Ashten Stelken 6' 3" Junior Middle Blocker



Kali Karsten
6' 0" Freshman
Outside Hitter



5' 8" Senior Defensive Specialist



E Laura Rowen 6' 0" Senior Outside Hitter



Kayla Grunder 5' 8" Sophomore Defensive Specialist



1 1 Amy Sampson 5' 11" Junior Outside Hitter



12 Sarah Oexmann 6' 2" Freshman Middle Blocker



13 Chelsea Saunders 5' 11" Freshman Defensive Specialist



1 4 Shannon Aschoff 6' 2" Sophomore Outside Hitter



15 Jessa Benson 6' 2" Freshman Setter



16 Michelle Burow 6' 1" Freshman Middle Blocker



1 7 Beth Discher 6 ' 0" Freshman Outside Hitter



1 S Danielle Brazda 6' 1" Senior Middle Blocker



1 S Melissa Schmitz
5' 10" Senior
Defensive Specialist/
Outside Hitter

2007 UNIVERSITY OF NORTHERN IOWA
PANTHER VOLLEYBALL
RADIO/TV ROSTER





2007 PANTHER VOLLEYBALL SCHEDULE

Cedar Falls

Terre Haute, Ind. 7:00 pm

7:00 pm

Aug. 24-25 Aug. 24	UNI Invitational Kentucky vs. Wright S UNI vs. Western Micl		5:00 pm 7:30 pm
Aug. 25	Western Michigan vs UNI vs. Wright State Western Michigan vs UNI vs. Kentucky	. Kentucky	10:00 am 12:30 pm 5:00 pm 7:30 pm
Aug. 31-Sept. 1 Aug. 31 Sept. 1	at Molten Classic UNI vs. American UNI vs. Wisconsin UNI at Brigham Young	Provo, Utah	5:00 pm 11:00 am 8:00 pm
Sept. 5	Iowa State	Cedar Falls	7:00 pm
Sept. 7-8 Sept. 7 Sept. 8	at Varney's Invitational UNI at Kansas State UNI vs. Arkansas UNI vs. Fresno State	Manhattan, Kan.	7:30 pm 10:00 am 6:00 pm
Sept. 14 Sept. 15 Sept. 21 Sept. 22 Sept. 25	*at Missouri State *at Wichita State *Creighton *Drake at Saint Louis	Springfield, Mo. Wichita, Kan. Cedar Falls Cedar Falls St. Louis, Mo.	7:00 pm 7:00 pm 7:00 pm 7:00 pm 7:00 pm

Sept. 29

Oct. 5

*Bradley

*at Indiana State

Oct. 6	*at Illinois State	Normal, III.	7:00 pm
Oct. 9	at Western Illinois	Macomb, III.	7:00 pm
Oct. 12	*Southern Illinois	Cedar Falls	7:00 pm
Oct. 13	*Evansville	Cedar Falls	7:30 pm
Oct. 19	at Drake	Des Moines, Iowa	7:00 pm
Oct. 20	at Creighton	Omaha, Neb.	7:00 pm
Oct. 27	at Bradley	Peoria, III.	7:00 pm
Nov. 2	*Illinois State	Cedar Falls	7:00 pm
Nov. 3	*Indiana State	Cedar Falls	7:00 pm
Nov. 9	*at Evansville	Evansville, Ind.	5:00 pm
Nov. 10	*at Southern Illinois	Carbondale, III.	5:00 pm
Nov. 16	*Wichita State	Cedar Falls	8:00 pm
Nov. 17	*Missouri State	Cedar Falls	8:00 pm
Nov. 23-24	at State Farm MVC To	urnament	
		Springfield, Mo.	All Day
* Missouri Val	ley Conference match		

Missouri Valley Conference match
 All times central
 Home matches in **bold** and played at McLeod Center

CALL **273-4TIX**FOR TICKETS

UNIPANTHERS.COM