University of Northern Iowa

UNI ScholarWorks

Athletics Media Guides

Athletics

2003

2003-04 UNI Women's Basketball Media Guide

University of Northern Iowa

Let us know how access to this document benefits you

Copyright ©2003 Athletics, University of Northern Iowa

Follow this and additional works at: https://scholarworks.uni.edu/amg



Part of the Higher Education Commons

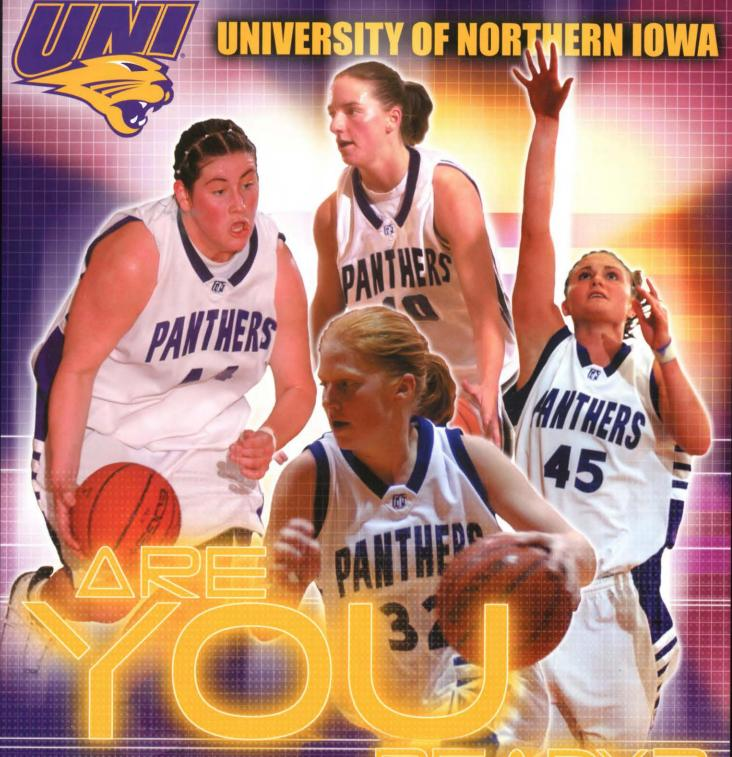
Recommended Citation

University of Northern Iowa, "2003-04 UNI Women's Basketball Media Guide" (2003). Athletics Media Guides. 304.

https://scholarworks.uni.edu/amg/304

This Book is brought to you for free and open access by the Athletics at UNI ScholarWorks. It has been accepted for inclusion in Athletics Media Guides by an authorized administrator of UNI ScholarWorks. For more information, please contact scholarworks@uni.edu.

Offensive Materials Statement: Materials located in UNI ScholarWorks come from a broad range of sources and time periods. Some of these materials may contain offensive stereotypes, ideas, visuals, or language.



READYF

Catch A Rising Star 2003-2004



Date	Opponent	Site	Time
Nov. 10	Johnson Financial (EX)	West Gym	7:05 p.m.
Nov. 17	Wayne State (EX)	West Gym	7:05 p.m.
Nov. 24	Houston	West Gym	7:05 p.m.
Dec. 2	at Wisconsin-Milwaukee	Milwaukee, WI	7 p.m.
Dec. 4	at Illinois-Chicago	Chicago, IL	7 p.m.
Dec. 8	lowa	UNI-Dome	7:05 p.m.
Dec. 10	Wyoming	West Gym	7:05 p.m.
Dec. 14	UMKC		3:05 p.m.
Dec. 22	Ala Moana Christmas Tourney	Honolulu, HI	5 p.m.
	vs. Tennessee Tech		
Dec. 23	Ala Moana Christmas Tourney	Honolulu, HI	3 p.m. or 5 p.m
	vs. Fairfield or Hawaii		
Dec. 30	at Iowa State	Ames, IA	7 p.m.
Jan. 2	at Illinois State*	Normal, IL	7:05 p.m.
Jan. 4	at Indiana State*	Terre Haute, IN	1 p.m.
Jan. 8	Southwest Missouri State*	West Gym	7:05 p.m.
Jan. 10	Wichita State*	West Gym	3:05 p.m.
Jan. 17	Bradley*	West Gym	3:05 p.m.
Jan. 22	at Drake*	Des Moines, IA	7 p.m.
Jan. 25	at Creighton*	Omaha, NE	2:05 p.m.
Jan. 29	Southern Illinois*	West Gym	7:05 p.m.
Jan. 31	Evansville*	West Gym	3:05 p.m.
Feb. 5	at Wichita State*	Wichita, KS	7 p.m.
Feb. 7	at Southwest Missouri State*	Springfield, MO	1:35 p.m.
Feb. 14	at Bradley*	Peoria, IL	7:05 p.m.
Feb. 20	Creighton*	West Gym	7:05 p.m.
Feb. 22	Drake*	West Gym	3:05 p.m.
Feb. 27	at Evansville*	Evansville, IN	7 p.m.
Feb. 29	at Southern Illinois*	Carbondale, IL	2:05 p.m.
Mar. 4	Indiana State*	West Gym	7:05 p.m.
Mar. 6	Illinois State*	West Gym	3:05 p.m.
Mar. 11-13	State Farm MVC Tournament	Springfield, MO	TBA
Mar. 20-23	NCAA Tournament (1st & 2nd Rds.)	TBA	TBA
Apr. 4-6	NCAA Final Four	New Orleans, LA	TBA

^{*}Missouri Valley Conference Games • Home games are bold

Table of Contents



Covering the Pan	thers	2002-03 Rev	dew wef
Table of Contents		2002-03 Review	44
Media Information		2002-03 Results	
Media Outlets	2	2002-03 Statistics	46
		2002-03 Superlatives	47
Why Uni		2002-03 Game-by-Game	48
Facilities	6-7	2002-03 Situation Chart	
Traditions		Missouri Valley Stats	50-53
Strength & Conditioning		MVC Recap	
Academics			
Sports Medicine	12	Records	
Alumni	13	UNI Individual Records	56
Total Commitment		UNI Team Records	
This is UNI		Single Game Records	
Athletic Administration		Honor Roll	
		All-Time Stats	
Managar Managar Man	Comomoo	The Last Time	
Missouri Valley Con		Yearly Leaders	
MVC Schedule		Year-by-Year	
This is the Valley	20	All-Time Records	
		7 III THIO FIGORIGO COMMISSIONI	
Meet the Panth		Ommomomil	•
2003-04 Outlook		Opponent	
Coach Tony DiCecco		HoustonWisconsin-Milwaukee	
Asst. Coaches/Staff			
Roster/Quick Facts		Illinois-Chicago,	
Kara Opp		lowa	
Amy Swisher		Wyoming	
Emily Berry		UMKC Tennessee Tech	
Alex Cook		Fairfield	
Amanda Faas		Hawaii	
Cassie Hager			
Amy Helle		lowa State	
Rachel Kautzky		Illinois State	
Sarah Larsen		Indiana State	
Jessi Biggs		SMS	
Kim Hansen		Wichita State	
Alicia Irons		Bradley	
Megan Keefe		Drake	
Tara King		Creighton	
Chelsey Matthias		Southern Illinois	
Tracy Ollendieck	42	Evansville	
		Series Records	79-80

2002-03 Rev	dew
2002-03 Review	44
2002-03 Results	
2002-03 Statistics	
2002-03 Superlatives	
2002-03 Game-by-Game	48
2002-03 Situation Chart	49
Missouri Valley Stats	
MVC Recap	54
Records	
UNI Individual Records	56
UNI Team Records	
Single Game Records	
Honor Roll	
All-Time Stats	60-61
The Last Time	
Yearly Leaders	
Year-by-Year	
All-Time Records	
Oppopent	S
Opponent Houston	
Houston	70
HoustonWisconsin-Milwaukee	70 70
Houston	70 70 71
Houston	70 70 71
Houston Wisconsin-Milwaukee Illinois-Chicago lowa Wyoming	70 70 71 71
Houston Wisconsin-Milwaukee Illinois-Chicago lowa Wyoming UMKC	70 70 71 71 72
Houston Wisconsin-Milwaukee Illinois-Chicago Iowa Wyoming UMKC Tennessee Tech	707171727273
Houston Wisconsin-Milwaukee Illinois-Chicago lowa Wyoming UMKC Tennessee Tech Fairfield	707171727273
Houston Wisconsin-Milwaukee Illinois-Chicago lowa Wyoming UMKC Tennessee Tech Fairfield Hawaii	7071717272737374
Houston Wisconsin-Milwaukee Illinois-Chicago lowa Wyoming UMKC Tennessee Tech Fairfield Hawaii lowa State	70717272737374
Houston Wisconsin-Milwaukee Illinois-Chicago lowa Wyoming UMKC Tennessee Tech Fairfield Hawaii lowa State Illinois State	
Houston Wisconsin-Milwaukee Illinois-Chicago lowa Wyoming UMKC Tennessee Tech Fairfield Hawaii lowa State Illinois State Indiana State	
Houston Wisconsin-Milwaukee Illinois-Chicago lowa Wyoming UMKC Tennessee Tech Fairfield Hawaii lowa State Illinois State Indiana State SMS	
Houston Wisconsin-Milwaukee Illinois-Chicago lowa Wyoming UMKC Tennessee Tech Fairfield Hawaii lowa State Illinois State Indiana State SMS Wichita State	
Houston Wisconsin-Milwaukee Illinois-Chicago lowa Wyoming UMKC Tennessee Tech Fairfield Hawaii lowa State Illinois State Indiana State SMS Wichita State Bradley	
Houston Wisconsin-Milwaukee Illinois-Chicago lowa Wyoming UMKC Tennessee Tech Fairfield Hawaii lowa State Illinois State Indiana State SMS Wichita State	
Houston Wisconsin-Milwaukee Illinois-Chicago lowa Wyoming UMKC Tennessee Tech Fairfield Hawaii lowa State Illinois State Indiana State SMS Wichita State Bradley Drake	

Ticket Information

SEASON TICKET PRICES

\$84 (Adult) \$42 (Youth) \$42 (Senior Citizen)

INDIVIDUAL GAME PRICES

\$6 (Adult) \$3 (Youth, UNI Student, Senior Citizen) \$3 Group of 20-99 \$1 Group of 100+

Ticket Office Information

The UNI Athletics Ticket Office, directed by Ticket Manager Greg Davies, is located at the northwest entrance of the UNI-Dome. The Ticket Office handles ticketing for all UNI athletic events, in addition to various University events. Office hours are Monday through Friday, 8:30 a.m. to 5 p.m. Major credit cards are accepted. The phone number is 319-273-DOME. Tickets also may be ordered on-line at www.unipanthers.com.

Credits

The 2003-04 UNI WOMEN'S **BASKETBALL MEDIA GUIDE** was

written by Athletics Media Relations Director-External Josh Lehman. It was edited by Athletics Media Relations Director-Internal Nancy Justis. The guide was co-designed by Director of Design and Information Management Jill Gansemer and student assistant Nate Carnahan. Cover designed by Mathis, Earnest & Vandeventer. Photos by UNI Office of Marketing & Public Relations. Printed by Congdon Printing, Cedar Falls, IA.

UNI Athletic Mission Statement

The Department of Intercollegiate Athletics at the University of Northern Iowa is dedicated and committed to the highest level of competition with peer and sister institutions, institutions in the Missouri Valley Conference, the Gateway Football Conference and the Western Regional of NCAA Division I wrestling and on the national basis in terms of athletic excellence and academic achievement of student-athletes.

We will offer compelling experiences for the studentathlete and for our campus community and will provide a diverse environment steeped in integrity, values and vitality. We are committed to equitable opportunities for all students, student-athletes and athletic department staff, including women and minorities. Our programming offerings, our recruitment of both students and staff, and our career enhancement opportunities for staff will reflect this commitment to equity and diversity. Further, we are totally committed to the NCAA principles of sportsmanship and ethical conduct and nothing short of complete and total adherence to the principles and guidelines subscribed to by the NCAA in these critical areas will be tolerated or accept-

Teaching is our core, positive growth and development of student-athletes and coaches is our goal and the highest level of performance both in the classroom, in social settings and on the field of play is our target outcome.



Covering The Panthers

Radio Coverage

For the eighth year in a row, KCNZ "The Sports Station" (1250 and 1650 AM) will be the home and away voice of the UNI women's basketball team. KCNZ Sports Director Mark Simpson will again handle the play by play. Simpson is an award-winning sports broadcaster who has been recognized for his play-by-play skills by the Iowa Broadcast Association and the Iowa Sportscasters Association.

Colleen Heimstead will join Simpson for the second year as the Panthers' color analyst. Heimstead was an assistant coach for the UNI women's basketball program from 1992-2000 and currently is the department's Assistant Athletics Director/Student

Live and archived broadcasts of all games are available on-line at www.unipanthers.com





1650 KCNZ **NEWS** • **SPORTS • TALK**

UNI Athletics Directory (319) 273-2470 Athletics Director-Rick Hartzell Senior Associate A.D.-Business Services-Julie Bright (319) 273-2475 Associate A.D.-SWA/Student Services& Compliance-(319) 273-6033 Sandra Williamson (319) 273-3647 Associate AD/Internal Operations-Justin Sell Assistant A.D.-Development-Steve Gearhart (319) 273-7817 Athletic Development Coordinator-Kelly Bockenstedt (319) 273-2471 Athletic Training-Don Bishop (319) 273-6369 Ticket Manager-Greg Davies (319) 273-7855 Assistant A.D./Student Life-Colleen Heimstead (319) 273-7719 Athletic Office Manager-Jenny Watson (319) 273-2989 Marketing and Promotions Director-Leon Costello (319) 273-7044 **UNI-Dome Facilities Coordinator-Dave Kohrs** (319) 273-2053 Media Relations-Nancy Justis (319) 273-6354 Baseball-Rick Heller (319) 273-6323 Men's Basketball-Greg McDermott (319) 273-7609 Women's Basketball-Tony DiCecco (319) 273-6443 Men's and Women's Cross Country-Kyle Kepler (319) 273-5823 Football-Mark Farley (319) 273-6175 Men's and Women's Golf-John Bermel (319) 266-8266 Soccer-Linda Whitehead (319) 273-4625 Softball-Christy Hebert (319) 273-2520 Women's Swimming-Stacev Simmer (319) 273-7946 Women's Tennis-Sachin Kirtane (319) 273-3901 Director of Running Programs-Chris Bucknam (319) 273-6481 Volleyball-Bobbi Petersen (319) 273-7170 Wrestling-Brad Penrith (319) 273-6473

Television Coverage

UNI women's basketball has appeared on television 18 times over the past six seasons, and the Panthers have risen to the occasion. Last season, UNI defeated Iowa State and Bradley in front of a television audience.

UNI will appear on MVC-TV Jan. 19 against Bradley. UNI's home opener against lowa State is set for TV on Dec. 8. KFXA-KFXB (Fox 28&40) will carry the contest from the West Gym. The Tony DiCecco show will return this season, as well. It will air four occasions from Famous Dave's in Cedar

MVC Scoreboard Phone

The Missouri Valley Conference office maintains a scoreboard phone that may be reached at (314) 997-9877. Scores and highlights for all sports are updated each evening while in season.

Internet Coverage

The best around-the-clock coverage of UNI women's basketball is provided on the UNI Athletics web site.

Newly designed in the fall of 2003, visitors worldwide can view updated statistics, rosters, schedules, and coach or player biographies on any of the UNI teams on the web. In addition, fans can listen to all of UNI's women's basketball games on the Panther broadcast page.

For those fans not able to get to Cedar Falls on a regular basis, you can buy UNI Athletics merchandise and tickets through the web, as well.

The site is updated several times daily by women's basketball contact Jill Gansemer. It is located at: http://www.unipanthers.com.

Updated Missouri Valley standings, scores, Players of the Week and statistics are available on the MVC's home page. The site has relocated to: http://www.mvc.org.



MEDIA	A DIRECTORY	
Print	Phone	Fax
Waterloo-Cedar Falls Courier	(319) 291-1466	(319) 291-2069
Des Moines Register	(800) 532-1455	(515) 284-8391
Cedar Rapids Gazette	(800) 397-8258	(319) 398-5861
Northern Iowan	(319) 273-2157	(319) 273-5931
Associated Press	(800) 453-2113	(515) 243-1550
Radio	Phone	<u>Fax</u>
KCNZ-AM	(319) 277-1918	(319) 277-5202
KWLO-FM	(319) 234-2200	(319) 233-4946
KCRR-FM	(319) 277-0350	(319) 833-4866
Television	Phone	Fax
KWWL-TV (NBC)	(319) 291-1290	(319) 291-1233
KCRG-TV (ABC)	(319) 398-8391	(319) 368-8505
KGAN-TV (CBS)	(319) 395-9081	(319) 395-0113
KFXA/KFXB-TV (Fox)	(319) 393-2800	(319) 557-7101

ATHLETICS MEDIA RELATIONS STAFF			
		Phone	
Director of Design and Information:	Jill Gansemer	(319) 273-5455	
Home Phone		(319) 287-8007	
Cell Phone		(319) 415-0289	
Email		jill.gansemer@uni.edu	
Internal Director:	Nancy Justis	(319) 273-6354	
External Director:	Josh Lehman	(319) 273-3642	
Athletics Media Relations Fax:		(319) 273-3602	
UNI Athletics Web Site:		www.unipanthers.com	

The UNI Athletics Media Relations Office always is interested in working with the media to promote Panther Athletics. To set up an interview with any UNI administrator, coach or student-athlete, call (319) 273-5455.

Complete results for each home event will be available as soon as possible following the conclusion of the game. Results also will be available on UNI's athletic website.

UNI women's basketball information can be found on the World Wide Web at www.unipanthers.com

Covering The Panthers



UNI Media Relations

The office is located on the west side of the UNI-Dome, above the Ticket Office.

Mailing Address

University of Northern Iowa Athletics Media Relations **UNI-Dome NW Upper** Cedar Falls, IA 50614-0314

Overnight Address University of Northern Iowa Athletics Media Relations 23rd & College Sts. Cedar Falls, IA 50614-0314

Office Phone

319-273-5455

Fax Phone

319-273-3602

Web Addresses

UNI Athletics Website: www.unipanthers.com University of Northern Iowa www.uni.edu Missouri Valley Conference: www.mvc.org



JILL GANSEMER

Design & Information Management Dir./WBB Contact jill.gansemer@uni.edu 319-273-5455 (0) 319-287-8007 (H) 319-415-0287 (C)



NANCY JUSTIS

Media Relations Dir.-Internal nancy.justis@uni.edu 319-273-6354 (0) 319-277-3631 (H)



JOSH LEHMAN

Media Relations Dir.-External iosh.lehmanf@uni.edu 319-273-3642 (0) 319-266-5701 (H)

Kev Dates

First Day of Practice	Oct. 18
UNI Media Day	Oct. 23
Missouri Valley Conference M	ledia DayOct. 28

Press Luncheons

UNI head basketball coach Tony DiCecco or one of his staff will be in attendance at the weekly Press Luncheon held each Monday at 12 noon in the back room of Pepper's Grill Sports and Pub located on 18th Street in Cedar Falls. The Press Luncheons are open to the public.

Cheftonethers)

All requests for credentials should be made at least three days in advance. Credentials are left at the ticket window. Complimentary passes will not be available to the media. Only working press will be assigned seats on Press Row. Those media representatives wishing to purchase tickets are urged to contact the UNI-Dome Ticket Office (319-273-6131).

Parking

There is no assigned media parking at the West Gym. Parking is on a first come first serve basis.

Radios

Stations who wish to use the courtesy lines should contact Jill Gansemer at 319-273-5455. The visiting radio station is seated upstairs.

Photographers

Photo passes are limited to daily newspapers, wire services and television photographers, in addition to participating teams campus newspapers. Only accredited media are given permission for photo passes.

Praetices

UNI basketball practices at home are open but it is requested you contact Director of Design and Information Management Jill Gansemer beforehand. When the team is on the road, persons wishing to watch practice the day before a game should contact Gansemer. Game-day shoot arounds are closed.

Player Interviews

Panther players will be available for interviews before practice. All interviews must be arranged through the Athletics Media Relations Office. Contact Director of Design and Information Management Jill Gansemer at 319-273-5455 to secure interviews. No interviews will be granted day of game, with the exception of post-game inter-

Players' telephone numbers will be made available to the media. For out-of-town reporters. requests for collect-call telephone interviews may he made with Gansemer

Diceco Interviews

Head coach Tony DiCecco will be available for interviews at the weekly Press Luncheons or before practice. Requests should be made through the Athletics Media Relations Office and Jill Gansemer at 319-273-5455. Phone interviews will be granted on weekday mornings.

DiCecco also will be available on the road at the Panthers' hotel or before the team's practice. Contact Gansemer for arrangements.

Press Row Services

Working areas for media are located either on Press Row or upstairs in the balcony of the West Gym. Programs, media guides, and game notes will be available at Press Row. Halftime and final statistics also will be available at Press Row and handed out following the game.

Post-Came Interviews

UNI head coach Tony DiCecco will be available following each home game outside the Panther locker room or after his radio show. Interviews with the visiting head coach will be arranged through the visiting SID. The UNI locker room is open after Coach DiCecco has exited.





Covering The Panthers

Department of Intercollegiate Athletics

UNI-Dome NE Lower Cedar Falls, IA 50614 319-273-2470

ATHLETICS DIRECTOR

Rick Hartzell (UNI 1974) 319-273-2470

SENIOR ASSOC. A.D./BUSINESS SERVICES

Julie Bright (UNI 1975) 319-273-2475

ASSOCIATE A.D./SWA/STUDENT SERVICES

Dr. Sandra Williamson (Eastern New Mexico 1964)

319-273-6033

ASSOCIATE A.D./INTERNAL OPERATIONS

Justin Sell (Bowling Green State 1991) 319-273-3647

ASSISTANT A.D./DEVELOPMENT

Steve Gearhart (UNI 1987) 319-273-7817

TICKET MANAGER

Greg Davies (UNI 1988) 319-273-6131

MARKETING & PROMOTIONS DIRECTOR

Leon Costello (Loras 1998) 319-273-6944

FACULTY REPRESENTATIVE

Anne Woodrick (Assoc. Professor) 319-273-6375

Basketball Staff

319-273-6443

HEAD COACH

Tony DiCecco (Upper Iowa 1971)

ASSISTANT COACHES

Brad Nelson (Oregon 1994) Kelley Westhoff (UNI 1997) Allison Starr (UNI 2000)

STRENGTH COACH

Michael Daugherty (Penn State 1984)

DIRECTOR OF SPORTS MEDICINE

Don Bishop (Upper Iowa 1992) 319-273-6369

Valley Teleconference

Teleconferences with Valley head women's basketball coaches will be conducted each Tuesday, beginning January 7, 2003. The conferences begin at 11:45 a.m. CST, following the conclusion of the Valley head men's coaches' weekly teleconference. To participate, call 913-981-5509.

Times	Coaches	School	
11:50	Paula Buscher	Bradley	
11:55	Jim Flanery	Creighton	
12:00	Amy Stephens	Drake	
12:05	Tricia Cullop	Evansville	
12:10	Robin Pingeton	Illinois State	
12:15	Jim Wiedie	Indiana State	
12:20	Tony DiCecco	UNI	
12:25	Lori Opp	Southern Illinois	
12:30	Katie Abrahamson-Henderson	SMS	
12:35	Jane Albright	Wichita State	

How to Get to the UNI-Dome

From North: Take Highway 63 south to the Airline Highway West stoplight. Turn right and proceed on Airline Highway West to Airport Boulevard. Take a left of Airport Boulevard to 218 North, which runs into First Street. Take First Street to Hudson Road and turn left. Take a left at the fourth stoplight (23rd St.). Turn right at the first road.

From South: Take Interstate 380 North to Highway 20. Take Highway 20 west to Hudson Road South and turn right. Turn right at the 23rd Street stoplight. Turn right at first road.

From East: TakeHighway 20 West to Hudson Road South and turn right. Turn right at the 23rd Street stoplight. Turn right at the first road.

Hotels & Transportation

Best Western Starlite Village:

214 Washington, Waterloo, IA 50701... 1-800-903-0009

Country Inn & Suites: 2910 S. Main St., Cedar

Falls, IA 50613...1-800-456-4000

Econo Lodge: 4117 University Ave., Cedar Falls, IA 50613...319-277-6931

Excel Inn: 3350 University Ave., Waterloo, IA

50702...1-800-367-3935

Holiday Inn-University Plaza: 5826 University Ave., Cedar Falls, IA...319-277-2230

Holiday Inn Convention Center-Waterloo:

4th & Commercial, Waterloo, IA 50701...

319-233-7560

University Inn: 4711 University Ave., Cedar Falls, IA 506132...1-800-962-7784

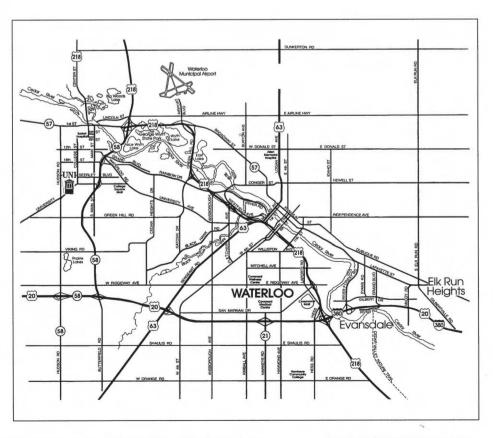
Avis (Waterloo Airport): 1-800-831-2847

Deanoh's Taxi: 319-273-9082 **Kip's Yellow Cab:** 319-234-3535

National: 319-233-6838

From: West: Take Highway 20 East to Hudson Road South and turn left. Turn right at 23rd Street stoplight. Turn right at first road.

From Waterloo Airport: Take Airport Boulevard to Highway 218 North, which turns into First Street. Take First Street to Hudson Road and turn left. Turn left at the 23rd Street stoplight. Turn right at the first road.







The McLeod Center

"It's an investment in the University of Northern lowa, and it's an investment in the future opportunities for all lowans."

Clark McLeod, with his wife, Mary, provided the lead gift of \$4 million to help build the new McLeod Center at the University of Northern lowa

"Facilities such as the Gallagher-Bluedorn Performing Arts Center and the Wellness and Recreation Center have a way of transforming the campus. They become a source of pride for students and community alike. The new McLeod Center will have this same transforming effect. The addition of this arena will complete an activities complex that allows UNI to demonstrate its leadership in serving its students and its community."

Dr. Robert Koob, UNI President

"The new McLeod Center will put the finishing touch on a great sports, wellness and recreation complex. This facility, combined with the UNI-Dome and the Gallagher-Bluedorn Performing Arts Center, will contribute dramatically to the quality of life and economy of the Cedar Valley"

Dan Watters, Regional Division Head, Firstar Banks; Chair, Waterloo Development Commission

"We're not originally from the Cedar Valley, but we've found it's a great place to call home. We've been looking for a way to say 'thank you' to the local community for all the support they've shown us. We think that this project, which will benefit everyone in the Cedar Valley, is a perfect fit."

Tom and Maureen Porth, Village Inn Restaurants, Leadership Donors

"The McLeod Center will be a wonderful addition to UNI and the Cedar Valley community. It will provide an exciting, student-oriented place to support Panther athletics and allow students access to other forms of entertainment on campus as well. The word 'enthusiasm' captures the feeling among students about this project. We're thrilled to have a high-quality, multi-purpose facility where we can watch a basketball game, see a concert, participate in research, get physically fit and show our school spirit."

Dan Sterenchuk, English Major, Former President, UNI Student Government

"UNI has some of the finest student-athletes, coaches and programs of any university in the Midwest. We'll now have a facility to match our people in these programs. The McCleod Center will be one of the best of its size in the nation — an outstanding facility in which to showcase our quality student-athletes and athletic programs."

Rick Hartzell, UNI Director of Athletics

"My years on the UNI basketball squad taught me that being a part of the Panther athletic tradition is both an opportunity and an obligation... The student-athlete experience at UNI is a transforming one, complementing an outstanding academic environment... The UNI-Dome, the Wellness and Recreation Center and the Gallagher-Bluedorn Performing Arts Center represent a winning tradition — facilities that make a difference."

Bill Smith, National Chair, Arena Campaign; CEO, William Smith & Company

Commitment to Facilities


It is impossible to imagine the UNI campus without the UNI-Dome and the Gallagher-Bluedorn Performing Arts Center. Yet, both began merely as dreams. Today, these facilities stand as visible evidence of the dedication of alumni and friends who have helped build the facilities UNI students and programs deserve.

The new McLeod Center will:

- *Provide a focal point for students, faculty, staff, alumni and the community to come together to cheer on the Panthers
 - *Bolster the image of the university as a premier performance center
 - *Ensure continued success and growth of UNI's student-athlete tradition

Benefits of the McLeod Center include:

- *A facility specifically built for volleyball, wrestling and basketball
- *Year-round training opportunities
- *A location near the UNI-Dome and Wellness and Recreation Center to complete a state-of-the-art athletic and recreation complex
 - *The recruiting advantages of a first-class facility
- *5,000 to 6,000 seats to accommodate sports, concerts, exhibitions and other community events
- *Provide a home for a year-round slate of events, as well as freeing up the UNI-Dome for more concerts, trade shows and other community events
 - *Boost Panther pride
 - *Empower UNI student-athletes to accomplish more than they dreamed





Commitment to Facilities

UNI-DOME

The facility has fixed seating for nearly 16,400 and is the current home to the Panther football, track and men's basketball teams, and is available for concerts and other major events. In 1998, the UNI-Dome became the first air-supported structure to be converted to a fixed roof.

THE OUTDOOR TRACK


UNI's outdoor track was completed in time for the Panthers to host the 1998 Missouri Valley Conference Outdoor Track and Field Championships.

WELLNESS/RECREATION CENTER

This \$18.3 million facility, attached to the north side of the UNI-Dome, opened in the fall of 1997. It features the highest climbing wall in the Midwest; two pools; a running track; weight and fitness rooms; and basketball, volleyball and racquetball courts.

THE WEST GYM

The West Gym is home to the Panthers' wrestling, women's volleyball and women's basketball teams until the McLeod Center is constructed. The facility was remodeled three years ago with a new floor, locker rooms and lower bleacher seating.





UNI Athletic Affiliation History

*1876 Founded as lowa State Normal School *1893 UNI fields first intercollegiate team in baseball

*1923 UNI joins the Iowa Conference

*1936 UNI becomes a member of the North Central Conference, joining North Dakota State, North Dakota, South Dakota, South Dakota, South Dakota, South Dakota State, Morningside College and Omaha. Augustana (SD) and Mankato State join later, while Omaha leaves

*1978 UNI leaves the North Central Conference to join the original Mid-Continent Conference as a charter member, along with Akron, Eastern Illinois, Northern Michigan, Western Illinois and Youngstown State

*1980 UNI begins competition at NCAA
Division I for all men's sports except
football

*1981 UNI begins competition in football at the 1-AA level

*1982 UNI joins in the formation of the Association of Mid-Continent Universities with fellow charter members Cleveland State, Eastern Illinois, Illinois-Chicago, Southwest Missouri State, Valparaiso, Western Illinois and Wisconsin-Green Bay for all men's sports except football

*1982 UNI joins in the formation of the Gateway Collegiate Athletic Conference with fellow charter members Bradley, Drake, Eastern Illinois, Illinois State, Indiana State, Southern Illinois, Southwest Missouri State, Western Illinois and Wichita State for all women's sports

*1982 The Association of Intercollegiate
Athletics for Women (AIAW) dissolves

*1982 Women begin Division I competition

*1985 The Mid-Continent Football Conference dissolves as the Gateway adds football

*1991 UNI is accepted for membership into the Missouri Valley Conference for seven men's sports and leaves the Mid-Continent Conference

*1992 The Gateway division for women's sports is dissolved as schools realign with either the Missouri Valley or the Mid-Continent Conferences

Since 1876, the University of Northern Iowa has offered its students a promise for tomorrow. As years have passed and generations of students have come and gone, certain traditions have developed at UNI that make students proud of their alma mater.

Homecoming

It's impossible not to catch Homecoming fever at UNI. Spirits soar as students and alums get involved in this action-packed week. Get fired-up at the annual pep rally, line the streets to watch the parade, show off your artistic talents with the window painting contest on the Hill and, of course, cheer the Panthers on to victory at the afternoon football game.



Campaniling

Rumor has it that a student doesn't officially become a UNI coed until he/she has been kissed at midnight beneath the Campanile. This is never more true than on the Friday of Homecoming week. No Homecoming would be complete without being campaniled.

Get Tubaffed!

Football fans keep watch on the UNI Marching Band's tuba section as it sneaks away. Stealthily creeping around the UNI-Dome, the tubafiers search out their next victim. Fans wait in eager anticipation for the next person to be encircled by the tuba players and blasted by the tubas.



Keys Jingle

A different kind of music can be heard at football games as the Panthers put the ball into play.

Jingling keys by fans await the opponents at each kickoff.

Stand to Score

Fans stand and cheer to show support for the women's basketball team as it enters the court at the beginning of each half. They don't sit down too soon, however. Tradition dictates that loyal fans remain standing until the Panthers sink the first basket.

Family Fest

Families are invited to campus this weekend to experience campus life. Numerous events are planned for families and students to spend time together during this specially designated fall weekend.

Move-in Grew

Lugging personal belongings into the residence halls at the beginning of each school year may seem like drudgery, but the Move-in Crew helps to make it fun. Faculty, staff and student volunteers assist with this necessary task on opening weekend by providing the extra muscle that speeds up the process.

Tree Lighting

Light up the holiday spirit at this festive event held annually during the week following Thanksgiving. Watch in awe as the twinkling lights of the holiday tree and other seasonal displays illuminate the campus. Greet Santa and his elves and listen to seasonal music in the Union's Coffee House. Enjoy hot cider, hot chocolate and cookies while listening to heart-warming children's stories.



Diversity Week

The University affirms its commitment to diversity during this special week in mid-September. Lectures, seminars, festivals and other events help students, faculty and staff appreciate the unique differences of others and promote a better understanding of the richness diversity can weave into the community.





MICHAEL DAUGHERTY Strength and

Strength and Conditioning Coach

Michael Daugherty was named UNI's Strength and Conditioning Coach

in August of 2002. At the time of his appointment, he had served as an assistant at Brigham Young University since 2000.

At BYU, he had direct responsibility in the programs of women's basketball, gymnastics, men's and women's tennis, cross country and men's track and field. He also had daily supervision in football and Olympic sport workouts.

Prior to his position at BYU, he was a volunteer assistant at West Virginia from 1999-2000, a graduate assistant from 1998-99, and an intern from 1997-98. From 1996-97, he was an Exercise Specialist with Nova Care/Mercer Bucks Sports Rehabilitation and a teaching assistant at Noll Physiological Research Laboratory and Exercise Science Laboratory at Penn State from 1995-96.

Daugherty received his bachelor's in Exercise and Sport Science from Penn State in 1996 and his master's in Athletic Coaching with an emphasis in Strength and Conditioning from West Virginia in 1998.

He's a NSCA Certified Strength and Conditioning Specialist and is Collegiate Strength Coach Certified.




ANTHONY MOLINARI Assistant Strength & Conditioning Coach

The UNI Strength and Conditioning program is a blend of science, technology and one-on-one attention to each athlete.

Throughout the year, UNI athletes can spend more time working on strength and conditioning than any other aspect of their game. During the off-season, athletes work on strength improvement, speed, power, agility and conditioning. The inseason program is devoted to continuation of strength gains and performance-related conditioning.

Throughout an athlete's first year on campus, baseline measures of strength, speed, power, agility, flexibility and endurance are collected. Measure of body composition and weight also are recorded. With this information, goals are set for development and maintenance.







DR. SANDRA WILLIAMSON

Assoc. Athletic Director/ Administration and Students

Dr. Sandra Williamson joined the UNI staff in 1978 fol-

lowing a merger of men's and women's athletics on campus. She was UNI's first Associate Athletic Director for Women and also assumed the duty of coaching the Panther women's basketball team from 1978-80. Prior to joining the Panther staff, she spent six years at Carroll College in Helena, MT, as the women's basketball and volleyball coach.

She graduated from Eastern New Mexico University in 1964, then taught at the high school level for four years. She went on to earn her master's from ENM in 1969, was a faculty member there one year, then moved to Carroll. She received her Doctorate degree from Northern Colorado in 1983.



COLLEEN HEIMSTEAD

Asst. Athletics Director/Life Skills

Colleen Heimstead assumed some of the additional duties of academic advisor in the fall of 2002.

Heimstead also is in her fourth year as Compliance/Life Skills Coordinator after serving eight years as a UNI assistant women's basketball coach.

She came to UNI in 1992 as a graduate assistant and one year later, was elevated to full-time status. She was the only coach retained in 1995 when Tony DiCecco was hired to lead the women's program.

Heimstead was a four-year letterwinner at Southern Illinois, from 1988-92. The two-time captain played on two Salukis NCAA tournament teams. She received her Biological Sciences degree in 1992. She's a native of Elk Mound, WI.

Academic Advising Services

Academic Advising Services provides a variety of services to help students achieve their personal, career, and academic goals at UNI.

Professional and peer advisors help students:

- *clarify life/educational goals
- *utilize University resources
- *select appropriate courses
- *resolve academic difficulties
- *interpret institutional academic requirements

The Reading/Learning Strategies Program provides many services for students, including free four-week courses in:

- *Speed Reading
- *Effective Study Strategies
- *Study Reading

Center For Academic Achievement

The Center for Academic Achievement is a student service organization. Its goal is to provide all students with the assistance necessary to develop or polish the academic skills that are essential to the pursuit of a college degree. The services are threefold:

- *Reading
- *Writing
- *Mathematics

Educational Opportunity Program

The mission of the Educational Opportunity Program is to provide supportive services which are essential for the identification, recruitment, retention and graduation of minority and educationally disadvantaged students who traditionally have not had equal access to higher educational institutions. These services are provided to participants:

- *Academic & Career Counseling
- *Tutorial Services
- *Financial Aid Counseling & Advising
- *Personal Counseling
- *Course Selection & Registration
- *Educational Planning





The Colleges of UNI

College of Business Administration

Departments: Accounting, Economics, Finance, Management and Marketing

Outreach Programs: 10 Business and

Community Services

College of Education

Departments: Departments: Curriculum and Instruction; Educational Leadership, Counseling and Post-Secondary Education; Educational Psychology and Foundations; School of Health, Physical Education and Leisure Services; Special Education; and Department of Teaching. including Malcolm Price Laboratory School Outreach Programs: Institute for Educational Leadership; Instructional Resources and Technology Services; Minorities in Teaching; Online Professional Development Workshops; Reading Clinic; Regents' Center for Early Developmental Education: The Technology Methods Lab, All-lowa Education Placement Consortium, Camp Adventure, Center for Economic Education, Iowa lakeside Lab, National Program for Playground Safety, Overseas Placement Service for Educators, Renaissance Group

College of Humanities and Fine Arts

Departments: Art, Communication Studies, Theatre, Communicative Disorders, English Language and Literature, Modern Languages, Philosophy and Religion, School of Music Outreach Programs: Public radio stations KUNI and KHKE, Dr. Grammar website, Speech and Hearing Clinic, Gallery of Art, UNI Museum, and Theatre UNI

College of Natural Sciences

Departments: Departments: Biology, Chemistry, Computer Science, Earth Science, Industrial Technology, Mathematics, Physics, and Science Education

Outreach Programs: Center for Energy and Environmental Education, Department of Defense Math Project, Environmental Programs, Iowa Space Grant Consortium, PRISMS, and Roadside Vegetation Center

College of Social and Behavioral Sciences

Departments: Design, Family and Consumer Sciences; Geography; History, Political Science Psychology; Sociology, Anthropology and Criminology; and Social Work

Outreach Programs: Center for Social and Behavioral Research, Center for the Study of Adolescence



The Curris Business
Building was completed in
the fall of 1990. The \$10.2
million facility houses the
College of Business
Administration.

The Kamerick Art Building is home to the Department of Art and a 5,300-square-foot exhibition area in the Gallery of Art.



Lang Hall was completed in 1901 and is the oldest surviving building on campus. A \$14.3 million renovation project was completed last year.





DON BISHOPDirector of Sports
Medicine

Director of Sports Medicine Donald L. Bishop, head Athletic Trainer for seven years and Director of Athletic Training Education and Assistant Professor in

the Department of Health, Physical Education and Recreation at Upper Iowa University for one year, was named at UNI in August of 2001.

He received his bachelor's degree in Health, Physical Education and Recreation from Upper Iowa in 1992 and his master's in Health, Physical Education and Leisure Services from UNI in 1998. In his position at Upper Iowa, he coordinated athletic training coverage for the 17 Division III sports teams.

Prior to joining the Upper lowa staff in 1994, he was a Clinical Outreach Athletic Trainer at Winneshiek County Memorial Hospital in Decorah, IA, from 1992-94, and was an Adjunct Instructor at Northeast Iowa Community College in Calmar, IA, in the spring of 1994.

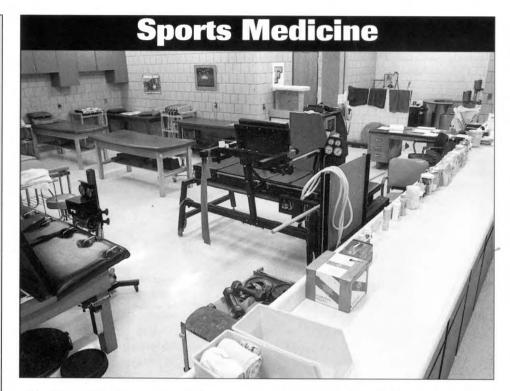
Bishop has served on the College and University Student Athletic Trainers Committee since the spring of 1999 and has been a member of the National Athletic Trainers Association (NATA) Board of Certification Exam.



MEGAN BRADY Asst. Director



MATT GAGE Asst. Director



The UNI sports medicine program features toprate facilities and the outstanding services of sports and health care professionals.

The sports medicine program focuses on injury prevention. Staff members utilize Merac strength-testing devices, provide dietary analysis, measure physiological capacity and outline programs to improve an athlete's flexibility.

Athletic trainers and physicians work together to design rehabilitation programs for injured athletes. A wide variety of facilities and equipment, not only in the Sports Medicine Lab but in the Wellness and Recreation Center, including swimming pools, Merac equipment, Stairmasters and various exer-

cise bikes, help athletes rehabilitate injuries and minimize the loss of fitness during recuperative time.

In addition, the UNI Student-Athlete Assistance Program (SAAP) provides confidential, professional and voluntary assistance and support to student-athletes regarding personal problems that are adversely affecting their academic or athletic performance. The SAAP offers education and assistance regarding alcohol/drug problems, emotional problems, family difficulties, health/physical problems, financial and legal problems and eating disorders, among others.

Student-Athlete Assistance Program (SAAP)

The University of Northern Iowa SAAP provides confidential, professional, and voluntary assistance and support to student-athletes regarding personal problems that are adversely affecting their academic or athletic performance. Educational programs also are offered to prevent problems and promote the general well being of student-athletes. The SAAP offers education and assistance regarding alcohol/drug problems, emotional problems, family difficulties, health/physical problems, financial and legal problems and eating disorders, among others.

To ensure the SAAP's effectiveness and protect students' rights, the following guidelines govern the program:

*The academic or athletics status of the student will not be jeopardized by the student seeking assistance.

*The program must protect the privacy of the student by employing strict confidentiality measures. Any details of communication between students and Core Committee members or Athletics Department personnel may not be disclosed to any source without the prior written consent of the student-athlete.

*The decision to use the program must be voluntary.

*Unless the student-athlete consents otherwise, the person making a referral to a source of assistance at a student-athlete's request may disclose only the following information: how the student was referred to SAAP, and the reason for the referral




Distinguished Alumni

- Joy Corning, former Lieutenant Governor for State of lowa.
- Terry Goeke, owner, Terrell Goeke and Assoc., interior designer. Michael Jordan is a client.
- · Chuck Grassley, U.S. Senator.
- · Sherri Greenwald, opera singer.
- John Gregory, former Iowa Barnstormers Head Coach.
- Carol LeBeau-Hamilton, San Diego, CA, News Anchor.
- James Jones, former Denver Broncos, Indianapolis Colts, Baltimore Ravens, Detroit Lions professional player.
- Gary Kelley, award-winning illustrator.
- Brad Meester, Jacksonville Jaguars professional player.
- Bryce Paup, former Green Bay Packers, Buffalo Bills, Jacksonville Jaguars, Minnesota Vikings professional player.
- Tom Pettit, former NBC News correspondent.
- · Nancy Powell, U.S. Ambassador to Uganda.
- Nancy Price, author, including "Sleeping With the Enemy". Movie version featured Julia Roberts.
- Frank Robinson, U.S. Department of Education.
- Kenny Shedd, former Oakland Raiders, Washington Redskins professional player.
- · Emmet Steele, musician.
- Mark Steines, Entertainment Tonight correspondent.
- Dedric Ward, former New York Jets, Miami Dolphins professional player.
- Kurt Warner, St. Louis Rams quarterback and 2000 NFL Player of the Year.


UNI Athletics Hall of Fame Basketball Inductees

Diane Braun Lisa Geske Wanda Green Connie Shafar Kathy Shogren Pat Stockman Barb Wahlstrom






Nancy Price Author, Sleeping with the Enemy







Most Valuable Player in 2000.





UNI prides itself on providing a studentcentered educational experience. The University's medium size allows it to offer the faculty, facilities and academic choices of a major university, while retaining a friendly, small college atmosphere.

Employment

There are many employment opportunities off and on campus which student-athletes may take advantage of during both the academic year and in the summer. In order to retain eligibility for participation, the Athletics Department must monitor earnings.

Complimentary Admissions

The Athletics Department recognizes the efforts of student-athletes in contributing to the success of UNI's athletic teams. In accordance with NCAA policy, the student-athlete is given four complimentary admissions for each of his/her sporting events.

Panther Academic Award

A student-athlete whose name appears on the current Eligibility Report who has practiced and/or competed a majority of the season, as determined by the head coach, is eligible to receive the Panther Academic Award each semester. This award is determined by the student athletes grade-point average.









Building on a strong tradition of teacher education, the University of Northern lowa has evolved into one of the finest comprehensive public universities in the country. UNI emphasizes excellence in undergraduate education and offers selected graduate programs at the master's, specialist's and doctoral levels.


UNI's heritage and philosophy place great value on providing a student-centered educational experience. The university offers a learning environment that is small enough to provide students individualized attention, yet large enough to provide a variety of resources, including distinguished faculty.

Today, UNI offers more than 120 undergraduate majors. Outstanding academic programs, many of which are nationally-recognized for their excellence, have been established in the colleges of Business Administration, Education, Humanities and Fine Arts, Natural Sciences, and Social and Behavioral Sciences. In addition, UNI participates in the bachelor of liberal studies program offered by lowa's Regent Universities and provides classes in centers around the state through the division of Continuing Education and Special Programs.

Recognized as the premier public undergraduate university in the state, UNI is experiencing an increasing demand for its high-quality programs. Enrollment at UNI was 13,926 students in the fall of 2002, only one percent away from becoming the fifth consecutive record enrollment. Students come from every county in lowa; about 95 percent of UNI's undergraduate students are residents of lowa.

The University of Northern Iowa was founded in 1876 as the Iowa State Normal School. It became Iowa State Teachers College in 1909. In 1961, the name was changed to State College of Iowa, and in 1967, the Iowa Legislature changed the status of the institution to that of a university under its present title.

The University of Northern Iowa was founded in 1876 as the Iowa State Normal School. It became Iowa State Teachers College in 1909. In 1961, the name was changed to State College of Iowa, and in 1967, the Iowa Legislature changed the status of the institution to that of a university under its present title.





Highlights

- UNI has ranked second in Midwest top public comprehensive universities by U.S. News and World Report for six consecutive years.
- UNI prides itself on smaller class sizes that enhance facultystudent interaction and personalized instruction. Lower division classes average 37 students per class; upper division classes average only 27 students per class.
- UNI's Residential Network, ResNet, provides high-speed network computing to students living in the residence halls. The MyUNIverse portal is every student's personalized gateway to university resources and beyond, with direct access to everything from grades and U-bills to the top headlines from around the world.
- UNI students are actively involved with more than 180 student organizations, including special interest clubs, sororities and fraternities, religious groups and academic groups.
- UNI is the alma mater of NFL and Superbowl MVP Kurt Warner, as well as U.S. Sen. Charles Grassley.
- The UNI Wellness/Recreation Center, attached to the north side of the UNI-Dome, features the highest climbing wall in the Midwest, two pools, a running track, weight and fitness rooms, and courts for basketball, volleyball and racquetball.

www.uni.edu



UNI Administration



DR. ROBERT KOOB, PRESIDENT

Dr. Robert Koob is the eighth president of the University of Northern Iowa. He began his tenure in August 1995, and he is the first UNI graduate to return to his alma mater as President. He has been distinguished at UNI for his efforts to promote and strengthen relationships between the University and the citizens of Iowa, and to fully integrate the use of cuttingedge technology campus-wide. These initiatives build

on the University's strengths of providing a strong liberal arts curriculum, excellence in teaching, scholarship, and service.

As President, he has focused on implementing the University strategic plan, articulating core values and progress indicators, and setting goals for the University, which is continually cited as one of the nation's top public comprehensive universities. His efforts have also produced extraordinary campus and community growth, including the new Gallagher-Bluedorn Performing Arts Center, the Freeburg Early Childhood Program, and two new facilities, which will begin construction in 2003 --

the McLeodUSA Center and the Human Performance Center.

He is involved in numerous local organizations, including Cedar Valley's Promise, Cedar Valley United Way, Opportunity Works, Cedar Valley Economic Development Corporation, and the Waterloo Development Corporation. He also serves on numerous Trustee Boards, as he is known for his instrumental collaborating skills, strategic planning expertise, and creative ability to deal constructively with constant change. Most recently, he was honored as the Cedar Valley Business Hall of Fame recipient in recognition of his visionary skillfulness, economic development plans, volunteerism, and for his talent to build cohesive working relationships between private and public sectors.

Dr. Koob is involved in numerous state and national organizations, including the lowa Empowerment Board, National Educational Advisory Committee, and the Commission on International Education.

He is a native of Hawarden, lowa, received his B.A. in education from UNI in 1962, and a doctorate in chemistry from the University of Kansas in 1967. He has 16 years of classroom teaching experience ranging from high school science courses through Ph.D. level courses in physical chemistry. He and Yvonne have been married for 42 years, and they have seven grown children and 10 grandchildren.



RICK HARTZELL, DIRECTOR OF ATHLETICS

Rick Hartzell was named Director of Athletics at UNI August 9, 1999.

In the four years since his appointment, the Panthers have celebrated outstanding performances in almost every sport. The volleyball team advanced to the NCAA Sweet Sixteen for the first time in school history in 1999, and repeated the effort in 2001 and 2002; the wrestling team placed 11th in the NCAA

Tournament, its highest finish since 1994, and crowned its first Division I national champion in 2000 and again placed 11th this past season; while the men's track team has won both the conference indoor and outdoor titles. UNI's second-place finish in the Missouri Valley Conference All-Sports Championship race in 2001-02 was its highest finish ever in this competition. Other successes can be claimed across the board. In addition, UNI's student-athletes are graduating at a rate higher than the general student body.

Hartzell has been heavily involved in several facility upgrades, including the development of the McCleod USA Center, a new arena which eventually will house the men's and women's basketball programs, and volleyball and wrestling teams. Plans also are moving forward for a Human Performance Center that will house an athletics weight room, training rooms, team rooms, locker rooms and offices. The scope of the fundraising for UNI athletics has been widened under Hartzell's direction.

He also has stressed closer departmental involvement with the student body, and a new ticket package for the University community is one result of that interaction. The Panther Pass ticket package for UNI students enhances student involvement in the athletic program. Further, Hartzell completed departmental reorganization and a renewed outreach effort to the University and Cedar Valley communities.

At the press conference announcing his appointment, then UNI Vice President for Administration and Finance, John Conner, said, "Rick is a bright, articulate teambuilder with a highly developed sense of the contribution intercollegiate athletics makes to the quality of the entire Northern lowa community. He brings not only exceptional experience in athletic programming, but a strong personal relationship and loyalty to Panther athletics."

Prior to being named at UNI, Hartzell had been at Bucknell since 1988, directing a Division I program with 1-AA football consisting of 28 sports. Prior to his appointment at Bucknell, he was Director of Athletics and Chairman of Physical Education and Recreation at the University of Maryland-Baltimore County from 1985-88, directing a 19-sport program which moved from Division II to Division I during his tenure.

Prior to being named at Baltimore County, he was an Assistant Athletic Director for Football and Men's and Women's Basketball at Northwestern University from 1982-85; was an Administrative Assistant to the Director of Athletics and Assistant Baseball Coach from 1980-82 at the University of Iowa; and an instructor, assistant football coach and head baseball coach from 1977-80 at Coe College.

He recently received the All-American Football Foundation's General Robert Neyland Outstanding Athletic Director Award.

Hartzell is no stranger to UNI. He played football and baseball for the Panthers. He received his bachelor's degree in Physical Education and English from UNI in 1974, and his master's in Educational Administration in 1977.

He was a five-sport letterman at Klemme, IA, High School,

He has two children -- Nate, 22, and Amanda, 20. Hartzell's personal interests include reading, fitness, auto racing and spending time with family and friends.

"I'm very excited to be here," Hartzell said at his press conference. "It's great to be home...It's an honor and privilege for me to be back...I'm really excited about where I think we can go with this program...I think the potential of this program in both the (Missouri) Valley and the Gateway is outstanding."



Julie Bright Senior Assoc. Athletics Director/ Business Services





Associate Athletics

Director/SWA





Services







Missouri Valley Schedule

2003-04 Valley Composite Schedule

Sat., Nov. 1	Nebraska-Omaha at Bradley (EX)	2 p.m.	Tues., Dec. 2	Illinois State at Ball State	6 p.m
	South Dakota at Creighton (EX)	3:05 p.m.		UNI at Wisconsin-Milwaukee	7 p.m
Sun., Nov. 2	Johnson Financial at Drake (EX.)	2 p.m.	Wed., Dec. 3	Butler at Bradley	7:05 p.m
Sun., Nov. 9	Nebraska-Kearney at Creighton (EX)	4:05 p.m.		Evansville at Cincinnati	6 p.m
	Quincy at Drake (EX.)	2 p.m.		Arkansas-Pine Bluff at SMS	7:05 p.m
	Truman State at Illinois State (EX)	2:05 p.m.		Southern Illinois at Tennessee Tech	7 p.m
	SIU-Edwardsville at Indiana State (EX)	2 p.m.	Thurs., Dec. 4	Creighton at Minnesota	7 p.m
	Oklahoma Flyers vs. SMS (EX)	2:05 p.m.		UNI at Illinois-Chicago	7 p.m
	NWBL (EX) at Wichita State	2 p.m.	Fri., Dec. 5	Michigan at Drake	7 p.m
	St. Louis Goldstar at Southern Illinois(EX)	2 p.m.	Sat., Dec. 6	SMS at Oregon State	3:05 p.m
lon., Nov. 10	Johnson Financial at UNI	7:05 p.m.		Illinois State vs. Illinois at United Center	1:30 p.m
ies., Nov. 11	Sparta Praha (EX) at Wichita State	7 p.m.		IUPUI at Evansville	2 p.m
nurs., Nov. 13	Northern Kentucky at Indiana State (EX)	6 p.m.		Bradley at Loyola-Chicago	1 p.m
ri., Nov. 14	NWBL at Southern Illinois (EX.)	7:05 p.m.		Indiana State vs. Ball State	1 p.m
	Basketball Travelers vs. SMS (EX)	7:05 p.m.		Wichita State vs. Miami (Ohio)	3 p.m
un., Nov. 16	Odyssey at Illinois State (EX)	1:05 p.m.	Sun., Dec. 7	Wichita State vs. /Tulane	3/5 p.m
	Chicago Challengers at Bradley (EX)	2 p.m.		Maine at Drake	2 p.m
	OGBM Legends at Evansville (EX.)	2 p.m.		Michigan at Creighton	3:05 p.m
lon., Nov. 17	Wayne State at UNI (EX)	7:05 p.m.	Mon., Dec. 8	lowa at UNI	7:05 p.m
i., Nov. 21	Arkansas at Wichita State	7 p.m.	Tues., Dec. 9	Evansville at Butler	6 p.m
	Austin Peay at Evansville	11 a.m.	Wed., Dec. 10	Bradley at Illinois	7 p.m
	Bradley at Saint Louis	7 p.m.		Wyoming at UNI	7:05 p.m
	Creighton at Northwestern	5 p.m.		Iowa State at Drake	7 p.m
	Southern Illinois at SEMO	7 p.m.		SMS at Missouri	7:05 p.m
at., Nov. 22	Drake at Marquette	2 p.m.	Thurs., Dec. 11	Miami (Ohio) at Indiana State	6:30 p.m
	Indiana State vs. North Texas	5/7 p.m.		Wichita State at Charlotte	4:30 p.m
un., Nov. 23	Creighton at UMKC	4 p.m.	Fri., Dec. 12	Oral Roberts at SMS	7:05 p.m
	Missouri at Bradley	6:05 p.m.	Sat., Dec. 13	Drake at Saint Louis	7 p.m
	Indiana State vs. Indiana or Cornell	1/3 p.m.		Cincinnati at Indiana State	1 p.m
lon., Nov. 24	Southern Illinois at Middle Tenn. State	6 p.m.	Sun., Dec. 14	Creighton at Kansas State	6 p.m
	Houston at UNI	7:05 p.m.		Evansville at Tennessee-Martin	5 p.m
ies., Nov. 25	Evansville at Marquette	7 p.m.		Illinois-Chicago at Illinois State	2:05 p.m
	Minnesota at Drake	7 p.m.		UMKC at UNI	3:05 p.m
	Oklahoma State at Wichita State	7 p.m.		Southern Illinois at DePaul	2 p.m
/ed., Nov. 26	Air Force Academy at Illinois State	7:05 p.m.	Tues., Dec. 16	Southern Mississippi at Southern Illinois	7:05 p.m
urs. Nov., 27	SMS at Paradise Jam Tournament			Illinois State at IUPUI	6:05 p.m
	(West Virginia, James Madison-Georgia Tech)		Thurs., Dec. 18	Portland State at Illinois State	7:05 p.m
i., Nov. 28	Wright State at Indiana	6 p.m.		Bradley at Western Illinois	7 p.n
	Bradley at Saint Mary's	9 p.m.	Sat., Dec. 20	Northwestern at Southern Illinois	2:05 p.n
	Southern Illinois vs. Long Island	1 p.m.	2.75.64 (1)	Indiana State at Western Illinois	2:05 p.m
	SMS at Paradise Jam Tournament		Sun., Dec. 21	Missouri at Evansville	1 p.m
	(West Virginia, James Madison-Georgia Tech)			Illinois State at Butler	1:05 p.m
at., Nov. 29	Southern Illinois vs. UAB/Arkansas State	TBA		Drake at Iowa	2 p.m
	Toledo at Wichita State	2 p.m.		Creighton at Nebraska	2:05 p.m
	Bradley vs. Weber State or Miami	7 p.m.		Northern Illinos at Bradley	2:05 p.n
	Creighton vs. Auburn	Noon	Mon., Dec. 22	UNI vs. Tennessee Tech	5 p.n
	Drake at Dayton	2 p.m.	Tues., Dec. 23	UNI vs. Fairfield or Hawaii	5 p.n
	SMS at Paradise Jam Tournament			Indiana State at IPFW	6 p.n
	(West Virginia, James Madison-Georgia Tech)			Southeast Missouri State at SMS	7:05 p.n
un., Nov. 30	Evansville at Tennessee Tech	2 p.m.	Sun., Dec. 28	Creighton at Iowa	2 p.n
,	Western Michigan at Illinois State	2:05 p.m.	Mon., Dec. 29	Southern Illinois at Saint Louis	7 p.n
	Creighton vs. Stephen F. Austin or Duke	Noon/2 p.m.	Tues., Dec. 30	Drake at Texas-Corpus Christi	1:30 p.n
	g. res. te. etep it industrial band	, a p	,	Ohio at Evansville	7 p.n

Missouri Valley Schedule

	Portland at Illinois State	7:05 p.m.	Sat., Feb. 7	*UNI at SMS	1:35 p.m.
	Indiana State at Eastern Illinois	7:05 p.m.		*Southern Illinois at Evansville	5 p.m.
	UNI at Iowa State	7 p.m.	Sun., Feb. 8	*Creighton at Indiana State	1 p.m.
	Wichita State at Oklahoma	7 p.m.		*Bradley at Wichita State	6:30 p.m.
Thurs., Jan. 1	Saint Louis at SMS	2:05 p.m.		*Drake at Illinois State	2:05 p.m.
Fri., Jan. 2	*Bradley at Indiana State	6 p.m.	Tues., Feb. 10	*Bradley at SMS	7:05 p.m.
	*UNI at Illinois State	7:05 p.m.	Thus., Feb. 12	*Illinois State at Evansville	7 p.m.
	Maine at Wichita State	7 p.m.		*Indiana State at Southern Illinois	7:05 p.m.
Sat., Jan. 3	*Creighton at Evansville	1 p.m.	Fri., Feb. 13	*Wichita State at Creighton	7:05 p.m.
	*Drake at Southern Illinois	2:05 p.m.		*SMS at Drake	7:05 p.m.
Sun., Jan. 4	*UNI at Indiana State	1 p.m.	Sat., Feb. 14	*Illinois State at Southern Illinois	2:05 p.m.
	*Bradley at Illinois State - MVC TV	2:05 p.m.		*UNI at Bradley	7:05 p.m.
	*Wichita State at SMS	2:05 p.m.	Sun., Feb. 15	*Wichita State at Drake - MVC TV	2:05 p.m.
Mon., Jan. 5	*Creighton at Southern Illinois	7:05 p.m.		*SMS at Creighton	3:05 p.m.
	*Drake at Evansville	7 p.m.		*Indiana State at Evansville	2 p.m.
Thurs., Jan. 8	*Indiana State at Creighton	7:05 p.m.	Thurs., Feb. 19	*Southern Illinois at Wichita State	7 p.m.
	*Wichita State at Bradley	7:05 p.m.		*Evansville at SMS	7:05 p.m.
	*SMS at UNI	7:05 p.m.	Fri., Feb. 20	*Drake at Bradley	7:05 p.m.
Sat., Jan. 10	*Indiana State at Drake	2:05 p.m.		*Creighton at UNI	7:05 p.m.
	*Illinois State at Creighton	3:05 p.m.	Sat., Feb. 21	*Southern Illinois at SMS	7:05 p.m.
	*Wichita State at UNI	3:05 p.m.		*Evansville at Wichita State	7 p.m.
	*Evansville at Southern Illinois - MVC TV	5:05 p.m.	Sun., Feb. 22	*Drake at UNI	3:05 p.m.
	*SMS at Bradley	8:05 p.m.		*Creighton at Bradley	2:05 p.m.
Mon., Jan. 12	*Illinois State at Drake	7:05 p.m.		*Illinois State at Indiana State	1 p.m.
Wed., Jan. 14	Houston at Wichita State	7 p.m.	Wed., Feb. 25	*Bradley at Southern Illinois	7:05 p.m.
Fri., Jan. 16	*Evansville at Illinois State	7:05 p.m.	Thurs., Feb. 26	*SMS at Illinois State	8:05 p.m.
	*Southern Illinois at Indiana State	6 p.m.	Fri., Feb. 27	*UNI at Evansville	7 p.m.
Sat., Jan. 17	*Bradley at UNI	3:05 p.m.		*Wichita State at Indiana State	6:05 p.m.
	*Creighton at SMS - MVC TV	1:05 p.m.	Sun., Feb. 29	*Wichita State at Illinois State	2:05 p.m.
	*Drake at Wichita State	2 p.m.		*UNI at Southern Illinois	2:05 p.m.
Sun., Jan. 18	*Southern Illinois at Illinois State	4:05 p.m.		*SMS at Indiana State - MVC TV	12:05 p.m.
	*Evansville at Indiana State	1 p.m.		*Bradley at Evansville	2 p.m.
Mon., Jan. 19	*Creighton at Wichita State	7 p.m.		*Creighton at Drake	2 p.m.
	*Drake at SMS	7:05 p.m.	Thurs., March 4	*Illinois State at Bradley	7:05 p.m.
Thurs., Jan. 22	Texas-Pan American at SMS	7:05 p.m.		*Southern Illinois at Drake	7:05 p.m.
	*Bradley at Creighton	7:05 p.m.		*Evansville at Creighton	7:05 p.m.
	*UNI at Drake	7:05 p.m.		*Indiana State at UNI	7:05 p.m.
	*Wichita State at Southern Illinois	7:05 p.m.	Sat., March 6	*Evansville at Drake	2:05 p.m.
Sat., Jan. 24	*SMS at Southern Illinois	2:05 p.m.	•	*Southern Illinois at Creighton	3:05 p.m.
	*Bradley at Drake	2:05 p.m.		*Illinois State at UNI	3:05 p.m.
	*Indiana State at Illinois State	2:05 p.m.		*SMS at Wichita State	7 p.m.
	*Wichita State at Evansville	4 p.m.		*Indiana State at Bradley	7:05 p.m.
Sun., Jan. 25	*UNI at Creighton - MVC TV	2:05 p.m.	Thurs March 11	State Farm MVC Tournament	12/2:30 p.m.
Mon., Jan. 26	*SMS at Evansville	7 p.m.		State Farm MVC Tournament (Session II)	6/8:30 p.m.
Thurs., Jan. 29	*Illinois State at Wichita State	7 p.m.	Fri., March 12	State Farm MVC Tournament	6/8:30 p.m.
	*Southern Illinois at UNI	7:05 p.m.	Sat., March 13	State Farm MVC Tournament - MVC TV	3:05 p.m.
	*Indiana State at SMS	7:05 p.m.	out, main io	otato rami ivivo rodinamone ivivo iv	5.65 p.m.
Sat., Jan. 31	*Drake at Creighton	3:05 p.m.	*denotes Missouri	Valley Conference game;	
	*Evansville at UNI	3:05 p.m.	All times CST and		
	*Illinois State at SMS	7:05 p.m.	7 til tillios oo'r und	oubject to change	
	*Southern Illinois at Bradley	8:05 p.m.			
	*Indiana State at Wichita State	7 p.m.			
Mon., Feb. 2	*Evansville at Bradley	7:05 p.m.			
Thurs., Feb. 5	*UNI at Wichita State	7.03 p.m.			
Fri., Feb. 6	*Drake at Indiana State	6:05 p.m.			
,	*Creighton at Illinois State	7:05 p.m.			



Missouri Valley Conference

The Missouri Valley Conference continues to lead by example as one of college athletics' most progressive conferences. Now in its 97th year ofexistence, the Missouri Valley Conference emphasizes the importance of the student-athlete and is aggressive in its approach to provide opportunities for its member institutions.

Since its inception in 1907, the Missouri Valley Conference has been regarded as a leader by its peers among today's collegiate athletic conferences.

Based in St. Louis since 1985, the league is assertive in its approach to playing host to NCAA basketball championship events, producing a revenue-producing in-house television network, bidding out the right to play host to sport championships and landing title sponsorships for those events.

During the tenure of Doug Elgin, the Valley's ninth commissioner, the league has hosted the 1993,1998, and 1999 NCAA Division I Men's Basketball Midwest Regionals, the 2001 NCAA Division I Women's Basketball Final Four, and the 2002 NCAA Division I Men's Basketball First/Second Rounds. In 2004, the Missouri Valley Conference and the city of St. Louis will host an NCAA Division I Men's Basketball Regional. And in 2005 (April 2 and 4), the St. Louis Organizing Committee (SLOC), comprised of the Missouri Valley Conference, the St. Louis Sports Commission, the Convention & Visitor's Commission, and Saint Louis University, will host the jewel of the men's championship as the Men's Final Four — the city's first since 1978 — will be played at the Edward Jones Dome.

This past summer the SLOC was awarded two more NCAA events, giving St. Louis and the Missouri Valley Conference a total of four NCAA basketball events in the next six years -- more than any other city. In July, the NCAA announced that the city's second Women's Final Four will come to the Gateway city in 2009, while the NCAA also awarded St. Louis and The Valley a men's preliminary round event (first/second round or regional) for the years of 2007 or 2008. Counting the two recently awarded events, the Missouri Valley Conference will have hosted eight NCAA basketball events in a 12-year span, including three Final Fours, by April of 2009.

And while the Missouri Valley Conference has been progressive in pursuing NCAA events, it has continued to be a national leader in the athletic arena. The oldest conference west of the Mississippi River, the Valley has had numerous successes in its storied history, which includes a myriad of accomplishments since the turn of the century.

Last year alone, the league had a combined seven post-

MVC STAFF

Doug Elgin Commissioner Patty Viverito Sr. Associate Commissioner Joe Mitch Associate Commissioner Mike Kern Associate Commissioner for Communications Jack Watkins Associate Commissioner for Marketing and Television Maxine Day **Executive Assistant** Erica Fricke **Assistant Director of Communications** Matt Marchal Director of Sales Stacey Montooth Assistant Commissioner for Communications Joyce Richman Receptionist John Sander Assistant Commissioner for

Operations and Championships

Director of Compliance and

Chief Financial Officer

Community Relations

season teams in men's and women's basketball, with Creighton's women's team reaching the semifinals of the WNIT. In volleyball, UNI earned its third Sweet 16 trip in the past four years; in men's soccer, Creighton secured a Final Four trip to the College Cup -- the Valley's third semifinal team in the past three years; Southwest Missouri State made its first trip to the College Baseball World Series; while Wichita State's men's golf team had the league's highest NCAA finish since 1995 and second-best since 1974.

Arguably the 2002-03 season might go down as one of the most successful in conference annals, as in addition to the aforementioned, the league had two softball teams qualify for the NCAA tournament for the first time in league history, and Southern Illinois' nationally ranked team finished one win away from the College World Series. In addition, the Valley had NCAA team qualifiers in women's golf, women's tennis, women's soccer, and men's tennis; plus countless individual qualifiers in cross country, track & field, and swimming & diving.

The 2000-01 basketball season was highlighted by a Women's Final Four appearance by Southwest Missouri State, while in 2001-02, the league produced four Sweet 16 teams, including Southern Illinois (men's basketball), UNI (volleyball), Southern Methodist (men's soccer), and Drake (women's basketball). To that end, SMS, which has won the league's All Sports Trophy in three of the past four years, joins Notre Dame, Texas, and Georgia as the only schools to play in an NCAA Men's Basketball Sweet 16,

NCAA Women's Final Four and NCAA College Baseball World Series in the last five years (1999-03).

The Valley has also been cutting edge in the area of its television network. Beginning in 1993-94, the Valley took its television network in-house and began to produce, syndicate and sell a televised package of regular-season and tournament events for distribution on local broadcast and national cable networks.

Meanwhile, the league has been progressive in other areas, as it has taken its merchandise program in-house, while offering e-commerce solutions for league apparel and for tickets to the men's basketball championship.

Starting in 1995-96, the Conference broke new ground by allowing league members to bid for hosting rights to its volleyball, women's basketball, softball and baseball championships. By establishing uniform host criteria, the Conference is able to assist a host institution in a seasonlong promotional campaign and provide an avenue where hosts can acquire a title sponsor and achieve a profit for the event. When possible, the league supports neutral-site tournaments, as the men's basketball championship enters its 14th-straight year in St. Louis, while the women's and men's soccer championships are also in St. Louis, Mo., and the men's golf championship takes place in Silvis, Ill.

The seeds for this vision were planted by eight administrators representing five institutions, who met at the Midland Hotel in Kansas City, Mo., on Jan. 12, 1907. The five schools which formed the Missouri Valley Intercollegiate Athletic Association were Washington University of St. Louis, and the state universities of Iowa, Kansas, Missouri and Nebraska. Two months after the initial meeting, two more schools -- Drake University and Iowa State College -- were admitted.

In the fall of 1907, basketball became the first competitive sport. Today, the Missouri Valley Conference sponsors the following sports: baseball, men's and women's basketball, men's and women's cross country and track (indoor and outdoor), men's and women's golf, men's and women's soccer, softball, women's swimming and diving, men's and women's tennis, and women's volleyball.

Valley Directory

1818 Chouteau Ave. St. Louis, MO 63103 314-421-0339 Fax 314-421-0620 www.mvc.org

2002 MVC Tournament

QUARTERFINALS

#1 Creighton 70, #8 Illinois State 54 #2 Indiana State 81, #7 Wichita State 60 #3 UNI 72, #6 Bradley 62 #4 SMS 61, #5 Drake 59

SEMIFINALS

#4 SMS 81, #1 Creighton 70 #2 Indiana State 83, #3 UNI 54

CHAMPIONSHIP

#4 SMS 75, #2 Indiana State 70

2004 MVC Tournament

THURSDAY, MARCH 13

Session I

Game 1 - 12:00 p.m..

Game 2 - 2:30 p.m.

Session II

Game 3 - 6:00 p.m.

Game 4 - 8:30 p.m.

FRIDAY, MARCH 14

Session III

Game 5 - 6:00 p.m.

Game 6 - 8:30 p.m.

SATURDAY, MARCH 15

Session IV

Game 7 - 3:00 p.m. (MVC Championship)









Richard Steed

Sarah Weier





2003-04 Outlook

Sometimes, things don't turn out like you think. Take, for example, last year's UNI women's basketball team. Start by losing a player you had counted on to play the style you had planned — before the first game. Revamping your offense brings some success early, but also some failure.

Until suddenly, it all clicks. And for last year's Panther women's basketball squad, that clicking occurred in January, when the team won 11 of 13 games down the stretch. The Panthers finished 18-12 overall and 12-6 in the MVC and earn its second WNIT bid in three years. After adversity early, it turned into arguably the best season the team has had in the Tony DiCecco era.

So looking forward to 2003-04, what can we expect from this year's team?

"We're very excited about this year," said DiCecco, now in his ninth year as the Panthers' head coach. "Coming off what we did last year, and with what we have coming back, as well as combining with our new players, we could have a very good year. We're certainly optimistic.

With a pair of first team all-MVC players returning, a third starter from a year ago, and another player who would have started had she not been hurt, one can understand DiCecco's optimism.

"Our challenge is to develop depth to our Core Four," he said, referring to the four key veterans returning for what on the whole is a very young squad. "Depth is always the key to championship-caliber teams, and that's where we want to be, competing for a championship in March. We think we can get there."

The Core Four

Leading the way for UNI is what DiCecco proudly refers to as his "Core Four", the four linchpins in the Panthers' basketball fortunes for this season. Those four — seniors Amy Swisher and Kara Opp, as well as juniors Alex Cook and Emily Berry.



"Those four players are at the heart and soul of what we are trying to get done," DiCecco said. "They are the leaders of our team and they know what needs to be done to be successful. They've been around our program long enough to know what is expected of them and they need to be excellent leaders for our younger players."

Swisher, a first team All-Missouri Valley Conference selection a year ago, was one of only two Panthers to start all 30 games. She led the team with 518 points and enters her senior year ranked fourth in UNI history with 1,374 points. With a repeat of her junior season, Swisher could become UNI's leading career scorer by year's end, with that mark currently held by Diane Roberts (1,701 points – 1985-88).

"Amy is one of the top players in the league," said DiCecco. "She was probably the runner-up for league Player of the Year honors a year ago and was duly recognized as a first team all-MVC player. She literally carried us at times last year."

Swisher averaged 17.3 points and 6.2 rebounds a year ago, with four double-doubles. She came into her own last year as a player, literally scoring at will at times, which was never more evident than the 36-point effort she recorded against Bradley in the MVC tournament. Swisher had offseason arthroscopic knee surgery, but is expected to be back at full strength by the time the season starts.

"Amy can get her own shot when things break down, and that's a huge skill to have," said DiCecco. "She is an unbelievable competitor and great leader, and I can't underestimate the value she brings to our team."

Kara Opp is the Panthers' other senior, back healthy after missing the entire 2002-03 season with a foot injury. Opp has started 65 games in her career, and DiCecco looks forward to having her back in the rotation.

"I can describe Kara in one word: relentless," he said. "She is one of the premier defensive players in the league and takes pride in that aspect of her game. She is always assigned to the opposition's top perimeter offensive player and she looks at it as a personal challenge to shut them down."

Opp also has taken the opportunity during the off-season to work on her offensive skills, which will give the team an added dimension on the other end of the floor. But it is her ability on the defensive end that will bring excitement to the fans.

"No one will work harder than Kara on defense," said DiCecco. "When we recruited her, she was one of the best defensive players in the state as a senior, and she's continued to get better at that. You won't see anyone out-hustle her."

Perhaps the biggest jump by any player in DiCecco's time at UNI was made by junior Alex Cook. Quite simply, Cook turned in the best rebounding season by a UNI women's basketball



player ever, and "double-double" became synonymous with her name in the box score — to the tune of 17 times in 30 games last season. She averaged a double-double for the year with 11.5 points and 12.0 rebounds, setting a school record with 360 rebounds for the season, and earned first team all-MVC honors.

"Alex became one of the premier rebounders in the league last year," DiCecco explained. "She became comfortable in her role, and it was great to see it all come together for her — offense, defense and rebounding."

Cook also was an MVC All-Defensive Team pick a year ago, blocking 21 shots and recording 42 steals. But what Cook really excels at for a bigger player, and what DiCecco likes most about how she fits into the Panthers' up-tempo game, is her ability to get out and run.

"There aren't many forwards who can keep up with Alex," he said. "She is so difficult to defend, because she can get out and go, post you up, but also go out and hit the 15 foot jumper. That's a tough matchup and gives us options."

Scoring and defense are important, of course, to any team. But without flow and organization, trouble eventually comes — usually in the way of losses. That's where junior Emily Berry, the Panthers' other returning starter, comes into play. She's the coach on the floor, the one who turns the coaching staff's plan into action.

"Emily is our quarterback," DiCecco said. "She is as good as there is at getting the team where they need to be, and getting the ball to where it needs to be."

But Berry also has the ability to stretch the defense, as evidenced by her team-leading 59 three-pointers a year go. Back off, and she'll make you pay, just as she did with six treys against lowa State. DiCecco looks for the offensive capabilities of Berry to shine even brighter in 2003-04.

2004 Outlook

6

"She can really shoot the ball," DiCecco said. "She isn't afraid to put the ball up when people double down on the post, and that's what we need from her. She is such a mentally tough kid, and I really appreciate her hunger for the game of basketball."

Here is a breakdown of the rest of the Panthers' roster, position by position:

Guards

Berry is looking for a backcourt mate at shooting guard, and there is no shortage of options DiCecco has available to him. In fact, the Panthers enter fall practice with nine backcourt players that could see court time.

Chelsey Matthias, a redshirt freshman from Fairbank, lowa, has outstanding shooting range, and spent the past year getting stronger to adjust to college basketball.

"Chelsey has big-time range on the threepointer, 22 to 23 feet or more, and that's a dimension no one else gives us," DiCecco said. "In many ways, she reminds us of Nadine Brandt (1998-02), with her ability to stretch the defense."

Another redshirt freshman at guard competing for playing time is Alicia Irons from Boone. DiCecco likes what he's seen in her development during the off-season.

"She has made the biggest jump of any of our players between the end of last season and now," he said. "She may end up being our backup point guard, and I feel confident that she can do the job.

Sarah Larsen also returns after serving as the backup point guard to Berry a year ago. Larsen, a sophomore, averaged 2.9 points and 2.6 rebounds, and stepped in when Berry was hurt in the WNIT against Baylor with her best game of the season. A very heady ballplayer, she understands what the team is trying to get accomplished and is one of those players coaches refer to as a "gamer." However, she is suffering from a foot injury so her



status for the upcoming season is in question.

"Sarah is rehabbing right now, and that will continue into fall practice. If she is not able to return to her level of play from a year ago, we will be forced with a difficult decision on whether or not to redshirt her," DiCecco said.

Also returning for the Panthers are Amanda Faas and Rachel Kautzky. Faas saw action in 27 games ago as a reserve, averaging 1.4 points and 0.6 rebounds. Kautzky saw limited time off the bench, seeing the floor in 10 contests.

"Amanda is one of the quickest players we have," said DiCecco. "She can really defend in the open court and pressure the ball. Rachel is a very athletic player who continues to develop and get comfortable with Division I basketball."

Newcomers to the Panthers' backcourt are Jesse Biggs and Tracy Ollendieck. DiCecco likes the ability of both players, and sees both as contributors as they get accustomed to the college game.

Forwards

Although Cook and King will see the majority of minutes up front, there are several talented players backing them up. Tara King returns for her redshirt freshman season after suffering a stress fracture after four games a year ago that forced her to sit out the rest of the year. King made an impact in those four games, however, averaging 6.8 points and 4.0 rebounds in nearly 17 minutes per contest.

"Tara is a relentless player, particularly as a rebounder," DiCecco said. "She is a true complement to Alex Cook. We're also looking for ways to try and get both her and Alex on the floor at the same time. That would be a pretty tough matchup for anyone."

A new face to the Panthers front line is freshman Megan Keefe from Clear Lake, who was selected Des Moines Register State of Iowa Female Athlete of the Year. A versatile player with a good shooting touch, DiCecco sees great things in her future as a Panther.

Centers

In the post, the Panthers have three options – all sophomores -- two of which are returning and one who transferred in.

Amy Helle saw action in 27 games off the bench a year ago as a reserve front-line player. A very strong and physical presence in the low block, she has outstanding mobility and is a very good low post defender.

Cassie Hager, at 6-7 the tallest player, saw action in 24 games with four starts a year ago. Despite averaging just 10.2 minutes, she finished second on the squad with 23 blocked shots, and is a tremendous defensive presence.

New to UNI's roster is transfer Kim Hansen, who played locally at Cedar Falls High School and her freshman year (2001-02) at UMKC, where she



was the Mid-Continent Conference Newcomer of the Year after averaging 11.0 points and 4.8 rebounds.

"We've got three very different types of players, and all three can be very effective for us," said DiCecco. "I like the options that we have at the "5", with the ability to give teams different looks."

Schedule

The Panthers will face several teams that could be ranked among the nation's top 25 in non-conference play, including Houston, lowa and lowa State. UNI also has a Christmas trip to Hawai'i scheduled.

"We always try to schedule the best teams we can so that we can prepare for our league," DiCecco said.

As always, the Missouri Valley Conference will be a tough league to compete in, but maybe never more so than this year, says DiCecco.

"I have never seen the league as strong as it is, in my nine years at UNI," he said. "There is strength from top to bottom, and there isn't one team in our league where you can say 'there's a victory'. Anyone can beat anyone.


"Another huge plus for our conference is that the coaches in this league are simply outstanding. This year we've added three new quality coaches in Jane Albright (Wichita State), Amy Stephens (Drake) and Robin Pingeton (Illinois State). We are primed as a league to get multiple NCAA bids."

"Obviously, SMS is going to be one of the teams to beat, after having won the tournament championship a year ago and having all five starters back. Creighton has the two-time MVC Player of the Year. And Indiana State will have very strong guard play again.

"That said, I think we can compete with those teams. We feel good about where we are and where we can be at the end of this season."



Head Coach Tony DiCecco



It wasn't always this way with UNI women's basketball, having high expectations. Winning seasons. Victories over Top 25 teams. Postseason play.

Dreams of conference championships and the program's first NCAA tournament appearance are now not just pipedreams but realistic goals. Now that Tony DiCecco has firmly entrenched himself as the leader of the Panther women's basketball squad, it's hard to imagine anything but the positive attitude and winning ways that he has ingrained in his teams.

DiCecco, entering his ninth season as UNI's coach, has made his mark as the most successful women's basketball coach in University of Northern lowa history. He has brought stability and a winning attitude to a program that had seen little of both prior to his arrival in the 1995-96

The revival of the program under DiCecco in the eight previous seasons has been nothing short of remarkable. Consider that he has transformed a conference doormat that hadn't enjoyed a winning season in 14 years into a perennial conference contender. In fact, the Panthers had posted just one winning season since joining the Division I ranks in 1982-83 prior to DiCecco taking over the reins, and since then, UNI has posted five winning seasons in eight years, and the school's only two postseason tournament appearances in the WNIT.

Last year, DiCecco guided the Panthers to their second postseason appearance in two years and a third-place finish in the Missouri Valley Conference. Despite injuries to several key members of the squad, UNI posted an 18-12 overall mark and was 12-6 in the league, while advancing to the semifinals of the State Farm MVC Tournament. The Panthers also were one of the hottest teams in the nation down the stretch, winning 11 of 13 games from late January to early March to earn the WNIT bid.

Already the winningest women's basketball coach in

Head Coach

Tony DiCecco

UNI history, DiCecco also posted a landmark personal victory during the 2002-03 campaign, winning his 100th game as head coach of the Panthers on Dec. 28, 2002, as UNI upset 24th-ranked lowa State. He ended the season with a career record of 115-109, and his 115 victories in eight years are nearly as many as the three previous Panther women's basketball coaches combined over the previous 15 years of UNI's program.

UNI had put together four straight winning seasons prior to a 14-16 campaign in 2001-02. UNI tied for fourth in the Missouri Valley Conference and posted victories over traditional powers Drake, Arkansas (on the road) and Southwest Missouri State.

The 2000-01 campaign saw the Panthers defeat a pair of ranked teams (#24 Illinois and #13 SMS) and shatter single-season and single-game attendance marks, in addition to a fourth consecutive winning season.

In his first four years, DiCecco rejuvenated a struggling program that went 4-22 the season prior to his arrival to a 19-8 mark in 1998-99. Along the way, he improved the Panther victory total by at least three each season.

Perhaps his best coaching job was with a 1999-2000 squad that was besieged by injuries, yet still went 15-13 and upset Wichita State for the first MVC Tournament victory in program history.

Three years ago, UNI opened league play with six straight victories while finishing in third place, matching its best effort ever. The Panthers also reached a milestone when they qualified for the WNIT for the first time.

In addition to his success on the court, DiCecco has become a beloved figure respected and admired by his coaching peers, the UNI campus, and the entire state of lowa. A popular and entertaining speaker, he spends countless hours travelling the state promoting women's basketball and Panther athletics while speaking to boosters, schools and businesses.

The non-stop promotion of women's basketball in the Cedar Valley by DiCecco, his assistant coaches, and players has helped shatter school attendance records three of the past five seasons. In 1998-99, the Panthers broke every attendance record possible, as they topped the 15,000 mark in total attendance. The Panthers recorded their first home sellout when they packed in 2,225 fans in the West Gym for a showdown against lowa State. Tremendous ticket demand for the December 2000 battle vs. lowa State forced the game to be moved across the street to the UNI-Dome, where 4,048 fans attended.

During DiCecco's tenure the team has added live radio and Internet broadcasts of all games on 1650 KCNZ-AM

and the weekly Tony DiCecco Radio Show, hosted each Monday night during the season at Famous Dave's Bar-B-Que in Cedar Falls. Home crowd support has grown from an average of 267 fans per game before his arrival to a high of 1,549 in 2000-01 and has averaged more than 1,000 fans per game during the past four seasons.

DiCecco, the sixth coach in UNI's 34 completed seasons of women's basketball, also surpassed Wanda Green three seasons ago to become UNI's all-time win-

THE TONY DICECCO FILE

• Name: Tony DiCecco

• Hometown: Niagara Falls, New York

• College: Upper lowa, 1967-71

• Family: Married to wife, Kristi, for 34 years

College Baseball Experience

Upper Iowa University Baseball, 1967-70

Coaching Experience

- University of Northern Iowa, Head Coach, 1995-Present
- Creighton University, Assistant Coach, 1989-95
- Montezuma (IA) High, Head Coach, 1974-89
- West Central of Maynard (IA), Assistant Coach, 1971-73

ningest coach. He has compiled a 115-109 mark in his eight seasons directing the Panther program.

At UNI, DiCecco has had 24 players named to the Missouri Valley Conference Academic All-Conference teams.

"Our number one objective is to make sure that our girls graduate. We do everything in our power to make all UNI's resources available to our student-athletes," DiCecco said.

The program's assistant coaches work closely with the academic advising staff to monitor the academic progress of all players in the program. All incoming freshmen, any player with a grade point deemed too low, and any player who wants organized study time are able to work at organized study tables to seek help.

"We feel the adjustment from high school to college academics is something kids probably need help with," he explained. "We feel it's very beneficial for all our freshmen to come in and gain an understanding about study habits. We also feel that if you prove yourself in the classroom, study table is not mandatory. However, if the grade point falls below what we feel is acceptable, then we have study table to fall back on."

DiCecco is a 1971 graduate of Upper lowa University in Fayette, lowa, where he played collegiate baseball. He arrived at UNI from Creighton University, where he served as an assistant coach for six seasons. During his tenure at Creighton, the Lady Jays compiled a 122-52 record, including two regular-season Western Athletic Conference (WAC) championships, one WAC Tournament Championship and two NCAA tournament appearances. Nine players were named first-team all-conference during his time with the Lady Jays.

Prior to his arrival at Creighton, DiCecco was the head girls' basketball coach at Montezuma High School in Montezuma, Iowa. He compiled a 306-69 record, including eight conference, 10 sectional and two regional championships. His teams made two Iowa State Tournament appearances.

In addition, he served as the head girls softball coach from 1974-86 at Montezuma and coached at West Central High in Maynard, lowa from 1971-73. His 1973 team finished third in the lowa State Softball Tournament. He taught physical education and social studies at a variety of levels at both Montezuma and West Central.

DiCecco, a native of Niagara, N.Y., resides in Cedar Falls with his wife of 34 years, Kristi.

Tony DiCecco's Record at UNI					
Year	W-L	Pct.	MVC	Place	Postseason
1995-96	7-20	.259	6-12	8th	0-1 MVC
1996-97	10-16	.385	5-13	9th	
1997-98	14-13	.519	8-10	7th	0-1 MVC
1998-99	19-8	.704	12-6	3rd	0-1 MVC
1999-00	15-13	.536	10-8	5th	1-1 MVC
2000-01	18-11	.621	12-6	3rd	1-1 MVC; 0-1 WNIT
2001-02	14-16	.467	9-9	T4th	0-1 MVC
2002-03	18-12	.600	12-6	3rd	1-1 MVC, 0-1 WNIT
8 years	115-109	.513	74-70		3-7 MVC; 0-2 WNIT

Head Coach Tony DiCecco



Tony DiCecco's Year-By-Year Summary at UNI

1995-96 (7-20, 6-12 MVC, 8th place)

DiCecco inherits a 4-22, last-place team and closes the season with a school-record six MVC wins. It's a difficult beginning, as UNI opens 1-12 and 2-16 before winning five of the final nine contests. UNI lands four players on the MVC All-Academic team.

1996-97 (10-16, 5-13 MVC, 9th place)

After opening 2-3, UNI picks up a 74-73 victory over in-state rival lowa State to start a three-game winning streak and finish with a 5-3 non-conference record. UNI wins just two of its final eight games and misses the MVC Tournament by two games, but the 10 wins tie for the most in a season since 1982-83, UNI's first in Division I. Kelley Westhoff is named all-MVC honorable mention after leading the league in assists, and she also is one of six Panthers named to the league's All-Academic team. Allison Starr is named to the MVC's All-Freshman Team.

1997-98 (14-13, 8-10 MVC, 7th place)

UNI gets its first winning season since 1982-83 while winning a school-record eight conference contests. UNI opens the season 6-1 and makes the conference tournament for the second time in three years. Four players are named to the MVC's All-Academic team, and sophomore Allison Starr is named first team all-MVC and all-Defensive. Freshman Nadine Brandt is named to the league's All-Freshman Team. UNI breaks attendance records with 6,793 fans overall and an average of 618 per game.

1998-99 (19-8, 12-6 MVC, 3rd place)

The Panthers improve their victory total under DiCecco by at least three for the third time in as many years, finishing 19-8 overall and 12-6 in the Missouri Valley Conference. Junior Allison Starr repeats as first team all-MVC and all-Defensive, while sophomore Barb Bennett becomes the first player in MVC history to be named all-MVC honorable mention despite not starting a game. DiCecco finishes second in the league's Coach of the Year voting, while Nikki Spettel is named all-Academic honorable mention. In a year that six teams from the MVC make the postseason, UNI's third-place finish is inexplicably overlooked by the committee. The Panthers break every attendance record possible, including a sellout crowd of 2,225 that packed the West Gym for Iowa State. UNI's season average of 1,155 fans is nearly double the previous record of 618 fans per game set the previous year. KCNZ Radio broadcasts all 27 games live, while also adding the weekly Tony DiCecco Radio Show.

1999-2000 (15-13, 10-8 MVC, 5th place)

UNI picks up its first-ever MVC Tournament victory in a season that will be remembered for the play of Allison Starr and numerous injuries that plaqued the Panthers. Starr closes her stellar career with her third consecutive all-MVC and all-Defensive selection and also is named MVC Defensive Player of the Year while setting new Panther records for points and rebounds in a season. Starr also was named to the league's All-Academic squad. Nikki Spettel joins Starr on the league's All-Defensive Team, while Katie Miller used a MVC-record 53 consecutive free throws late in the season to get named MVC Newcomer of the Year. Injuries sideline Nadine Brandt, Ky Petersen, Katie Sorrell and Abbi Schutte for the season, while starters Kary Dawson, Kara Opp and Spettel all missed portions of time, as well. Late season wins with just eight players in uniform over conference leaders Wichita State and SMS are among the year's highlights.

2000-01 (18-11, 12-6 MVC, 3rd place)

Wins over #24 Illinois and #13 Southwest Missouri State highlight a season that includes UNI's first postseason bid since joining the Division I ranks, UNI opens 5-3 against a schedule featuring six postseason teams from the previous year, including #24 Illinois on regional television that was the Panthers' first over a ranked team since 1976 and helped the Panthers garner votes in the Top 25 poll for the first time ever. With demand for UNI women's basketball tickets at an all-time high. the UNI-lowa State game was moved across the street to the UNI-Dome, where a record 4.048 fans turned out, UNI won its league opener for the first time since 1986 en route to a 6-0 start in MVC play. A triangle-and-two defense helped limit national scoring champ Jackie Stiles to 39 points as UNI beat #13 SMS 99-80 in the West Gym, handing the Lady Bears their most lopsided loss of the year in a Final Four season. For the second straight year. UNI eliminated Wichita State in the first round of the MVC Tournament before falling in a rematch vs. SMS. The WNIT then invited UNI to its first postseason bid ever, where UNI fell at DePaul, 76-73 in overtime. Kary Dawson and Abbi Schutte were both named first team all-MVC, while Amy Swisher was picked to the All-Freshman Team, Nikki Spettel repeated her All-Defensive Team honor after amassing an amazing 47 charges during her final year. In addition, DiCecco becomes UNI's winningest coach ever and ends the year with 83 wins.

2001-02 (14-16, 9-9 MVC, 4th place)

The Panthers opened the 2001-02 campaign with an unheard of 13 consecutive games on the road. The Panthers knew they would be put to the test right from the start. The Panthers finished a week in San Juan, Puerto Rico, with a 1-2 record, defeating Central Florida and falling to Hampton and Nebraska. Heading into December, UNI posted its biggest wins of the season, 70-64 at Arkansas State and 66-63 at Arkansas. The Arkansas win marked just the 12th time in 127 games that a non-conference opponent defeated the Lady Razorbacks on their home floor. The Panthers jumped out to a good start in conference play, with a 4-1 mark. UNI posted its first ever win at Drake in an impressive 81-66 victory before an announced audience of over 4,000 fans at the Knapp Center and a regional TV audience on the Valley Game of the Week. UNI finished the first half of the conference season with a 6-3 mark. UNI would endure a six-game tailspin midway through the second half of the season, dropping it from a contender to battling for a good seed in the conference tournament. Sophomore Amy Swisher established herself as one of the top players in the Valley, earning first team all-league status after averaging 16.1 points and 7.5 rebounds.

2002-03 (18-12, 12-6 MVC, 3rd place)

Despite injuries prior to the start of the season to key players, the Panthers completed one of their most successful seasons in history. The Panthers posted a huge win in December, defeating #24 lowa State, 65-58, for Tony DiCecco's 100th win as UNI's head coach. The Panthers also saw a pair of players, Katie Miller and Amy Swisher, top the 1,000 point barrier for their careers. Roughly halfway through the season, UNI found itself 7-7, and that's when the Panthers took off. UNI posted 11 wins over its next 13 games, including seven in a row at one point, including a 63-55 win over MVC regular-season co-champion Creighton. UNI also advanced to the semifinals of the MVC tournament for the second time, and earned its second WNIT bid in three years. Miller (17.6 ppg), Swisher (17.3 ppg) and Alex Cook (11.5 ppg, 12.0 rpg) each were named first team All-MVC for the season.

Honors & Awards Under DiCecco

MVC All-Conference Team			
2002-03	Katie Miller (1st)		
2002-03	Amy Swisher (1st)		
2002-03	Alex Cook (1st)		
2001-02	Amy Swisher (1st)		
2001-02	Abbi Schutte (HM)		
2000-01	Kary Dawson (1st)		
2000-01	Abbi Schutte (1st)		
1999-00	Allison Starr (1st)		
1998-99	Allison Starr (1st)		
1998-99	Barb Bennett (HM)		
1997-98	Allison Starr (1st)		
1996-97	Kelley Westhoff (HM)		

MVC All-Freshman Team

2000-01	Amy Swisher
1997-98	Nadine Brand
1996-97	Allison Starr

MVC Newcomer of the Year

1999-00 Katie Miller

MVC All-Defensive Team

2000-01	Nikki Spettel
1999-00	Nikki Spettel
1999-00	Allison Starr (MVP
1998-99	Allison Starr
1997-98	Allison Starr

MVC Scholar-Athlete Team

2002-03	Katie Miller (1st)
2001-02	Kara Opp (2nd)
2001-02	Abbi Schutte (2nd)
2001-02	Nadine Brandt (HM)
2001-02	Katie Miller (HM)
2000-01	Abbi Schutte (2nd)
2000-01	Katie Miller (HM)
2000-01	Kara Opp (HM)
1999-00	Allison Starr (2nd)
1998-99	Nikki Spettel (HM)
1997-98	Shannan Kadner (HM)
1997-98	Mary Koch (HM)
1997-98	Adrienne Miskell (HM
1997-98	Jen Steffens (HM)
1996-97	Karen Fenske (HM)
1996-97	Shannan Kadner (HM)
1996-97	Kate Lawler (HM)
1996-97	Adrienne Miskell (HM
1996-97	Jen Steffens (HM)
1996-97	Kelley Westhoff (HM)
1995-96	Karen Fenske (HM)
1995-96	Kate Lawler (HM)
1995-96	Jen Steffens (HM)

Verizon Academic All-America 2002-03 Katie Miller (3rd)

Kelley Westhoff (HM)

MVC Scholar-Athlete of the Week

Feb. 23, 2001	Abbi Schutte
Jan. 19, 2001	Jill Seidl
Jan. 5, 2001	Nikki Spettel
Dec. 15, 2000	Abbi Schutte
Dec. 8, 2000	Nadine Brandt
Jan. 21, 2000	Allison Starr
Dec. 1, 1999	Allison Starr

1995-96

MVC Feb. 24, 2003	Player of the Week Amy Swisher
Feb. 3, 2003	Alex Cook
Mar. 2, 2002	Amy Swisher
Feb. 19, 2001	Kary Dawson
Feb. 28, 2000	Allison Starr
Jan. 17, 2000	Allison Starr
Jan. 18, 1999	Allison Starr
Feb. 9, 1998	Allison Starr
Nov. 25, 1996	Jen Steffens
Feb. 12, 1996	Erin Fox

MVC All-Tournament Team

Amy Swisher
Abbi Schutte
Allison Starr



Assistant Coaches



Assistant Coach

Brad Nelson

Brad Nelson is in his fourth season as an assistant coach with the UNI women's basketball program. He was promoted to recruiting coordinator in 2001-02. He serves as the team's scheduling coordinator and works with the Panther post players

Nelson served as assistant head coach at Cedar Falls High School from 1997-99, helping the team to back-to-back lowa State Tournament semifinal appearances. His 1998-99 team set an lowa state record by averaging 85.9 points and finished 23-3. That squad, which contained current Panther players Amy Swisher, Emily Berry and Kim Hansen, was nationally ranked by USA Today for its first time in school history, as well. Nelson also coached another Panther freshman, Alex Cook, when she was at Cedar Falls High.

Prior to working at Cedar Falls High, Nelson served as an assistant coach at St. Ambrose University in 1995-96, where his team won regular-season and conference tournament championships while advancing to the NAIA Division II national quarterfinals.

While earning his Business Management degree from the University of Oregon, Nelson was head manager for the Ducks' men's basketball team from 1990-94. While in Eugene, he spent two years working under former Tennessee coach Jerry Green, and two years under 1981 National Coach of the Year Don Monson.

Nelson's wife, the former Jenny Sandvold, was a member of the UNI women's basketball coaching staff as a graduate assistant from 1995-97. The couple has one daughter, Bailey, and identical twin boys, Jacob and Brandon.



Assistant Coach

Kelley Westhoff

After a year away from basketball, Kelley Westhoff returned to the UNI bench in 2001-02 as an assistant coach. Westhoff previously was a member of DiCecco's staff as a graduate assistant coach in 1997-98 and 1998-99 before her promotion to full-time assistant in the 1999-00 campaign.

She works with all facets of team travel, budget and financial issues, NCAA compliance, UNI's summer employment program and coaches UNI's point guards. She also aids in off-campus recruiting, scouting, fund-raising and public relations events in the community.

Westhoff remains one of the great players in UNI's history. A 1997 graduate of UNI, Westhoff was a four-year letterwinner and co-captained the team her junior and senior seasons. She set five school records in her time, including assists in a game (13), season (180) and career (475). She also owns the standard for assists per game in a season (7.20) and career (4.57).

A two-time all-Academic selection in the Missouri Valley Conference, the Dubuque, Iowa, native earned All-Missouri Valley Conference Honorable Mention honors in 1996-97.

As a prep at Dubuque Wahlert High, Westhoff set school records for assists and steals and was selected to both the lowa All-Star Team and the lowa Select Team her senior season. She ranked second in the state in assists her senior year at Wahlert and was named to all-conference and all-Area teams.

Westhoff resides in Cedar Falls.

THE BRAD NELSON FILE

- Name: Brad Nelson
- · Hometown: Eugene, Oregon
- College: University of Oregon, 1990-94
- Degree: Business Management
- Family: Wife, Jenny; daughter Bailey; sons Jacob and Brandon

College Basketball Experience

- Head Manager, University of Oregon, 1989-94
- Worked for 1981 National Coach of the Year Don Monson
- Worked for former Oregon and Tennessee coach Jerry Green

Coaching Experience

- University of Northern Iowa, Asst. Coach, 2000-Present
- · Cedar Falls High School, Asst. Coach, 1997-99
- · Saint Ambrose University, Asst. Coach, 1995-96

THE KELLEY WESTHOFF FILE

- Name: Kelley Lynn Westhoff
- · Hometown: Dubuque, Iowa
- College: University of Northern Iowa, 1994-97
- Degree: Finance

College Basketball Experience

- Four-year letterwinner and starter, 1994-97
- All-MVC honorable mention as a senior after leading league in assists
- Two-time academic all-MVC honorable mention pick
- · Two-time team captain
- Still owns UNI records for assists in a career (475), season (180) and game (13)

Coaching Experience

- University of Northern Iowa, Asst. Coach, 1998-99 and 2001-Present
- University of Northern Iowa, Graduate Asst. Coach, 1996-98

Assistant Coaches





Assistant Coach

Allison Pohlman

Allison Pohlman (Starr) is in her fourth season as a member of the Panthers' coaching staff. She is in charge of UNI's academic monitoring, summer camp operations, serves as facility liaison, coaching of UNI's 2's and 3's and coordinating film exchange. She also aids in scouting, fund-raising and public relations events in the community.

One of the best all-around players in MVC history, Pohlman competed from 1997-2000 as the centerpiece in the rejuvenation of UNI basketball under Tony DiCecco.

In 1997 as a freshman, she was named to the Missouri Valley Conference's all-Freshman team. Her final three years, she was named all-MVC first team and to the Valley's all-Defensive Team.

Pohlman arguably had the greatest single season in UNI history in 1999-00, leading the Panthers in steals and assists while setting school records for points and rebounds in a season. A runner-up to Jackie Stiles for the league's Player of the Year award, she was named the Valley's Defensive Player of the Year, as well. A mark of consistency, Pohlman reached double figures in the scoring column all but one game her senior year.

Pohlman capped her career with a school-record 96 consecutive starts, and also finished second in UNI history with 1,463 points, third with 711 rebounds, second with 274 steals, fifth with 278 assists and as the school record holder for free throws made, free throws attempted, offensive rebounds, defensive rebounds, double-doubles and steals per game.

Perhaps her most memorable game was a 25-point, 22-rebound and seven-assist effort in a win vs. Wichita State, including the game-tying lay-up at the buzzer that sent it into overtime during her senior season.

Pohlman is a native of Wellsburg, lowa, where she was a state champion long jumper and three-time conference MVP in basketball.

She resides in Cedar Falls and is married to Kirk Pohlman

THE ALLISON POHLMAN FILE

- Name: Allison Pohlman
- Hometown: Wellsburg, lowa
- College: University of Northern Iowa, 1997-2000
- Degree: Dietetics

College Basketball Experience

- University of Northern Iowa, 1997-2000
- Three-time all-MVC first team, 1998-99-2000
- Three-time all-MVC All-Defensive Team, 1998-99-2000
- MVC Defensive Player of the Year, 2000
- MVC All-Freshman Team, 1997
- Set school records for points (545) and rebounds (236), 2000

Coaching Experience

- University of Northern Iowa, Assistant Coach, 2001-Present
- University of Northern Iowa, Graduate Assistant Coach, 2000-01

Student Administrative Asst.

Stacy Roberts

Stacy Roberts is in her fifth year with the UNI women's basketball program as its manager. Roberts stays involved with all team activities, home and away, while attending practices, games and other activities as needed.

Among her duties during practice, Roberts runs the scoreboard, keeps statistics, and prepares set-up of drills. On game-

day, Roberts helps with distribution of warmups, towels, water and other activities as needed. On the road she also helps coordinate the meals, practice times and handles team laundry. Roberts also works with assistant coach Allison Pohlman to coordinate film exchange.

Roberts is a senior from Garwin, lowa, where she played basketball, softball, volley-ball and ran track. She is the daughter of Doug and Jill Roberts.

She is a Business Education major.



Student Manager

Keri Getting

Keri Getting is in her first season as a Student Manager for the UNI women's basketball team.

A native of Hartley, Iowa, Getting is a 2000 graduate of Hartley-Melvin-Sanborn, where she played basketball. She later played at Iowa Lakes Community College before transferring to IINI

Academically, she is a Elementary Education major. She is the daughter of Nancy Getting and Ray Getting.





Kelley Westhoff (left) and Allison Starr-Pohlman (right) were both all-conference picks on the court and in the classroom during their careers at UNI. Westhoff is UNI's single-season assist leader (180), while Starr-Pohlman owns the mark for single-season points (545) and rebounds (236).



2003-04 Roster

2003-04 Alphabetical Roster

NO.	NAME	POS.	HT.	YR-EXP	HOMETOWN (HS/JC/PREVIOUS SCHOOL)
32	Emily Berry	G	5-8	Jr./2L	Cedar Falls, IA (Cedar Falls)
3	Jessie Biggs	G	5-9	Fr./HS	Ottumwa, IA (Ottumwa)
45	Alex Cook	F	6-0	Jr./2L	Decorah, IA (Decorah)
4	Amanda Faas	G	5-7	So./1L	Cedar Rapids, IA (Washington)
13	Cassie Hager	C	6-7	So./1L	Perry, IA (Perry)
53	Kim Hansen	C	6-2	So./TR	Cedar Falls, IA (Cedar Falls/UMKC)
52	Amy Helle	C	6-3	So./1L	Hopkington, IA (Maquoketa Valley)
22	Alicia Irons	G	5-8	Fr./RS	Boone, IA (Boone)
24	Rachel Kautzky	G/F	6-0	So./1L	Perry, IA (Perry)
12	Megan Keefe	F	6-1	Fr./HS	Clear Lake, IA (Clear Lake)
25	Tara King	F	6-0	Fr./RS	Ottumwa, IA (Ottumwa)
11	Sarah Larsen	G	5-8	So./1L	Wellman, IA (Mid-Prairie)
14	Chelsey Matthias	G/F	5-10	Fr./RS	Fairbank, IA (Wapsie Valley)
23	Tracy Ollendieck	G	5-10	Fr./HS	Cresco, IA (Crestwood)
10	Kara Opp	G	5-9	Sr./3L	Urbandale, IA (West Des Moines Dowling)
44	Amy Swisher	G/F	5-10	Sr./3L	Cedar Falls, IA (Cedar Falls)

2002-03 Numerical Roster

NO.	NAME	POS.	HT.	YR-EXP	HOMETOWN (HS/JC/PREVIOUS SCHOOL)
3	Jessie Biggs	G	5-9	Fr./HS	Ottumwa, IA (Ottumwa)
4	Amanda Faas	G	5-7	So./1L	Cedar Rapids, IA (Washington)
10	Kara Opp	G	5-9	Sr./3L	Urbandale, IA (West Des Moines Dowling)
11	Sarah Larsen	G	5-8	So./1L	Wellman, IA (Mid-Prairie)
12	Megan Keefe	F	6-1	Fr./HS	Clear Lake, IA (Clear Lake)
13	Cassie Hager	С	6-7	So./1L	Perry, IA (Perry)
14	Chelsey Matthias	G/F	5-10	Fr./RS	Fairbank, IA (Wapsie Valley)
22	Alicia Irons	G	5-8	Fr./RS	Boone, IA (Boone)
23	Tracy Ollendieck	G	5-10	Fr./HS	Cresco, IA (Crestwood)
24	Rachel Kautzky	G/F	6-0	So./1L	Perry, IA (Perry)
25	Tara King	F	6-0	Fr./RS	Ottumwa, IA (Ottumwa)
32	Emily Berry	G	5-8	Jr./2L	Cedar Falls, IA (Cedar Falls)
44	Amy Swisher	G/F	5-10	Sr./3L	Cedar Falls, IA (Cedar Falls)
45	Alex Cook	F	6-0	Jr./2L	Decorah, IA (Decorah)
52	Amy Helle	C	6-3	So./1L	Hopkington, IA (Maquoketa Valley)
53	Kim Hansen	C	6-2	So./TR	Cedar Falls, IA (Cedar Falls/UMKC)

Coaching Staff

HEAD COACH

Tony DiCecco (Upper Iowa '71) in ninth season at UNI 115-109 (.513) in eight seasons as a head coach

ASSISTANTS

Brad Nelson (Oregon, 94) Allison Pohlman (UNI '00) Kelley Westhoff (UNI '98)

Roster Breakdown

BY CLASS:

Seniors (2): Amy Swisher, Kara Opp

Juniors (2): Alex Cook, Emily Berry

Sophomores (5): Sarah Larsen, Amy Helle, Cassie Hager, Amanda Faas, Kim Hansen

Freshmen (6): Jessie Biggs, Megan Keefe, Tracy Ollendieck, Chelsey Matthias*, Alicia Irons*, Tara King*

*Denotes redshirt freshman

BY POSITION:

Guards (9): Jessie Biggs, Amanda Faas, Kara Opp, Sarah Larsen, Chelsey Matthias, Alicia Irons, Tracy Ollendieck, Emily Berry, Amy Swisher

Forwards (4): Megan Keefe, Rachel Kautzky, Tara King, Alex Cook

Centers (3): Cassie Hager, Amy Helle, Kim Hansen

BY HEIGHT:

Cassie Hager 6-7:

Amy Helle 6-3:

6-2: Kim Hansen

6-1: Megan Keefe

Alex Cook 6-0:

6-0: Rachel Kautzky

6-0: Tara King

5-10: Chelsey Matthias

5-10: Tracy Ollendieck

5-10: Amy Swisher

Kara Opp 5-9:

5-9: Jessie Biggs

Emily Berry

5-8: Alicia Irons

5-8: Sarah Larsen

Amanda Faas

Pronunciation Guide

Di-CHECK-o Tony DiCecco Amanda Faas **FAHS** Amy Helle HELL-ee Rachel Kautzky COW-tski Tracy Ollendieck ALL-in-Dike Kara Opp CARE-a OPP

2003-04 Roster



General Info	ormation
Location	Cedar Falls, IA 50614
Founded	
Conference	Missouri Valley
Enrollment	13,400
Home Court	West Gym
Capacity	
Colors	Purple and Old Gold
Nickname	Panthers
President	Dr. Robert Koob
Director of Athletics	Rick Hartzell
Athletic Department Phone	319-273-2470
Ticket Office Phone	319-273-DOME

History	
First Year of Basketball	1968
Overall All-Time Record	330-484
Years in Division I NCAA Tournament	None
No. Years in WNIT/Last	2/2003
Last Postseason Opponent	Baylor
ResultLost 50	6-58 (2003)

Media Relations


Director of Design and	I Information
Management/WBB Co	ntactJill Gansemer
Office Phone	319-273-5455
Home Phone	319-287-8007
Cell Phone	319-415-0289
e-mail	jill.gansemer@uni.edu
Media Relations Director	- Internal Nancy Justis
Office Phone	319-273-6354
Home Phone	319-277-3631
e-mail	nancy.justis@uni.edu
	- ExternalJosh Lehman
Office Phone	319-273-3642
Home Phone	319-266-5701
e-mail	josh.lehman@uni.edu
Media Relations Fax	319-273-3602
	319-273-7385
Mailing Address	UNI-Dome NW Upper,
Ce	edar Falls, IA 50614-0314

Coachin	
Head Coach	Tony DiCecco
Alma Mater/Year	Upper Iowa/1971
Record at UNI/Years	115-109 (8)
Career Record/Years	Same
Basketball Office Phone	319-273-6443
Fax	319-273-3236
Best Time to Reach Coach	Weekday Mornings
Assistant Coaches	Brad Nelson
	Allison Pohlman
	Kelley Westhoff
Sports Medicine Director	and the second s
Strength Coach	
Athletic Trainer	

.....www.unipanthers.com

Web Address

Team Information			
2002-03 Record	18-12		
	12-6		
2002-03 Missouri Valley Finish	3rd		
Starters Returning/Lost	3/2		
Letterwinners Returning/Lost	9/2		



2003-04 PANTHERS, Front row, I-r: Emily Berry, Alicia Irons, Kara Opp, Amanda Faas, Sarah Larsen, Chelsey Matthias. **Middle row, I-r:** Tara King, Alex Cook, Kim Hansen, Cassie Hager, Amy Helle, Megan Keefe. **Back row, I-r:** Tony DiCecco, Stacy Roberts, Kelley Westhoff, Tracy Ollendieck, Amy Swisher, Jessi Biggs, Brad Nelson, Allison Pohlman, Keri Getting.

R/I	Name	Ht.	CI.	Pos.	GP/GS	PPG	RPG	Notes
R	Amy Swisher	5-10	Sr.	F	30/30	17.3	6.2	All-MVC, MVC All-Tournament, 4th in UNI
								history with 1,374 points
R	Alex Cook	6-0	Jr.	F	30/30	11.5	12.0	All-MVC, MVC All-Defensive Team, Set school record for rebounds in a season (360)
R	Emily Berry	5-8	Jr.	G	29/29	9.8	2.1	Led team with 59 three-pointers
L	Katie Miller	5-10	Sr.	G/F	29/29	17.6	4.1	All-MVC, Led team in scoring (17.6), 5th in UNI history with 1,343 points
L	Katie Sorrell	6-4	Sr.	C	30/24	7.0	5.3	5th on team in scoring

R/L	Name	Ht.	CI.	Pos.	GP/GS	PPG	RPG
R	Sarah Larsen	5-8	So.	G	30/2	2.9	2.6
R	Amy Helle	6-3	So.	C	26/2	1.3	1.6
R	Cassie Hager	6-7	So.	C	24/4	2.4	2.5
R	Amanda Faas	5-7	So.	G	27/0	1.4	0.6
R	Kara Opp	5-9	Sr.	G	Medical	Redshir	rt in 02-03

				1101100111010
Name	Ht.	CI.	Pos.	Hometown (High School/Last School)
Jessie Biggs	5-9	Fr.	G	Ottumwa, IA (Ottumwa)
Kim Hansen	6-2	So.	С	Cedar Falls, IA (Cedar Falls/Missouri-Kansas City)
Megan Keefe	6-1	Fr.	F	Clear Lake, IA (Clear Lake)
Tracy Ollendieck	5-10	Fr.	G	Cresco, IA (Crestwood)





2002-03 - Redshirted.

2001-02 (Junior)-Second team selection to the MVC Scholar-Athlete team ... Started 26 games and played in all 30, averaging 2.7 points, 1.6 assists and 1.7 rebounds ... Had a season-high six points and a season-high four assists at #10 lowa State (12/22) ...Led the team with a 1.2 assist/turnover ratio ... Tied a career-best two-of-four from the three-point line at #10 lowa State ... Pulled down a career-best six rebounds at Creighton (1/17) ...Led the team in assists six times and in steals eight

2000-01 (Sophomore)-Honorable mention selection to the MVC Scholar-Athlete team ... Started all 29 games, averaging 2.2 points, 2.0 assists and 1.9 rebounds ... Had season-high eight points and five assists vs. #5 lowa State (12/20) ...Led the team with a 58:36 assist/turnover ratio ... That 1.61 assist/turnover ratio was second-best single-season mark in UNI history ... Nearly became just the second Panther ever (Kelley Westhoff) to have more assists (58) than points (64) for a year ... Had 17 points in final three games of the season, five in both games at the MVC Tournament and seven at DePaul in the WNIT contest ... Regularly guarded opponents' best perimeter defender ... Was part of UNI's triangle-and-two that slowed NCAA scoring champ Jackie Stiles to 10 second-half points in 99-80 romp of #13 SMS (2/18) ... Second on the team with five charges taken ... Team leader in assists in seven games and steals five times.

Kara Opp

5-9 • Senior • Guard **Urbandale, IA • West Des Moines Dowling**

1999-2000 (Freshman)-Started 10-of-20 games Honors & Awards 2000-01 MVC Scholar-Athlete Team Honorable Mention 2001-02 MVC Scholar-Athlete Second Team **Career Game Highs**

Points: 10 vs. Wichita State (3/9/00) Rebounds: 6 at Creighton (1/17/02) Assists: 5 vs. lowa State (12/20/00)

Steals: 3 twice, last vs. Illinois State (3/3/01) Field Goals Made: 5 vs. Wichita State (3/9/00) Field Goal Att.: 8 vs. Wichita State (3/9/00) 3-pt. FG Made: 2 twice, last at lowa State (12/22/02)

3-pt. FG Att.: 4 twice, last at lowa State (12/22/02) Free Throws Made: 4 twice, last vs. BYU (12/11/99) Free Throws Att.: 8 vs. UMKC (11/26/99)

Minutes: 34 twice, last at SMS (12/31/01) **Double-Figure Point Games: 1 Double-Figure Rebound Games:** 0

Double-Doubles: 0

Miscellaneous Personal Notes

Full name: Kara Jean Opp Parents: Ken and Jeanne Opp Siblings: Camille (27) and Ryan (20)

Favorite movie: The Sweetest Thing and Supertroopers Favorite book: A Bend in the Road by Nicholas Sparks Favorite professional team: Chicago Cubs Future goals: To attend Pharmacy school next fall I chose UNI because: Of the coaches and great

Hobbies: Spending time at the library, attempting to cook, running

Odd superstition: Chews gum during warmups I most admire: My Mom

Goals for 2003-04 season: To win the MVC and go to the NCAA tournament

...Became just the second true freshman (Karv Dawson) in five years to start her first game at UNI when she debuted against Oklahoma State (11/15) ...Missed the first eight games of the MVC season after breaking her collarbone in practice on Dec. 27 ...Hit five-of-eight shots to score a career-high 10 points in MVC Tournament opener vs. Wichita State (3/9) ... Averaged 3.0 points and 2.0 rebounds ... Led UNI with a 36/27 assist/turnover ratio ... Had six points and five rebounds vs. Brigham Young (12/11) ...One of UNI's best perimeter defenders ...Combined with Jill Seidl to "hold" the nation's leading scorer, Jackie Stiles, to just four points in the final 10 min-

utes of UNI's televised 75-67 win over SMS (2/27) ...Fouled out in five-of-12 games following her injury and had at least one foul in all 20 games she

High School—Enjoyed a spectacular 74-4 record as a three-year starter for West Des Moines Dowling ... Named second team all-state (4A) by the lowa Girls' Coaches Association and the lowa Newspaper Association as a senior Also named first team all-district by the IGCA as a senior ...Advanced to state tournament all three years ...Senior team finished the regular season ranked first in Iowa and in the top-25 nationally before losing in state semifinals to eventual champ Ankeny...Averaged 11.2 points, 3.7 rebounds and 2.7 assists for the Maroons, who led the state in scoring defense and were fourth in scoring offense ... Averaged 11.7 points, 2.6 rebounds and 3.3 assists during junior season for state champion 26-0 squad ...Named captain of all-tournament team at state after tying for game-high scoring honors with 14 ... Averaged 9.2 points, 2.0 rebounds and 3.2 steals as a sophomore ... Team lost in state final by one point, again to Ankeny ... Finished her career with 833 points, 217 rebounds, 217 steals and 224 assists ...Also named honorable mention all-conference and all-academic in both volleyball and softball ... A member of the National Honor Society and Honor

MVC TOURNAMENT STATS

Date Opp.	MIN	FG-A	REB	PTS	S	A
3/9/00 Wichita State	27	5-8	0	10	1	1
3/10/00 Drake	24	2-5	1	4	3	3
3/8/01 Wichita State	23	1-2	1	5	0	3
3/9/01 SMS	24	2-6	1	5	1	1
3/7/02 Evansville	5	0-1	2	0	0	0
Totals (5 games)	103	10-22	5	24	5	8

NIT TOURNAMENT STATS

Date Opp.	MIN	FG-A	REB	PTS	S	A
3/16/01 DePaul	19	3-4	1	7	2	2
Totals (1 game)	19	3-4	1	7	2	2

Kara Opp	's Car	reer	Stats	122	-Tota		3	-Poi	nt				The last state of	فتحاكم المحادث	nds										
Year	GP-	GS	MIN-AVG	FG-	FGA	PCT	FG-F	GA	PCT	FT-	FTA	PCT	OR-	DR	TOT	AVG	PF-	FO	A	TO	BLK	ST	PTS	HI	AVG
1999-00	20-	10	496- 24.8	22-	- 76	.289	0-	5	.000	15-	32	.469	20-	20	40	2.0	65-	5	36	27	3	20	59	10	3.0
2000-01	29-	29	604- 20.8	23-	- 69	.333	5-	17	.294	13-	24	.542	25-	30	55	1.9	76-	4	58	36	5	23	64	8	2.2
			617- 20.6																						
Totals	79-	65	1717- 21.7	73-	231	.316	16-	53	.302	43-	80	.538	64-	81	145	1.8	219-	11	142	102	12	61	205	10	2.6





2002-03 (Junior)-First team All-Missouri Valley Conference pick ... Ended the year fourth on UNI's career scoring list with 1,374 points ... Finished second on the team in scoring (17.3 ppg) and rebounding (6.2 rpg) ...Scored 518 points, the most on the squad, and the most points ever scored by a UNI junior ... One of only two Panthers to start all 30 games ... Named MVC Player of the Week Feb. 24, after averaging 23 points in wins over Southwest Missouri State and Wichita State ... Scored a school-record 53 points in two games of the 2003 State Farm MVC Tournament ... Her 36 points against Bradley (3/13) was a career high and also an MVC Tournament record ... Scored a then career-high 34 points against Illinois State (2/7), finishing 15-of-19 from the field ... Her 518 points was the third highest single-season total in UNI history ... Became the 12th player in Panther annals to reach 1,000 career points against Drake (1/2) ... Had eight games of 20 points or more.

2001-02 (Sophomore)-Started where she left off after her freshman season ... Played in all 30 games and started in 29 ...Recorded a school-record and career-high 29 points and a career-high six assists in the season opener against Lipscomb (11/17) ... Shattered her career steals record with six swipes at Tennessee-Martin (11/18) ... Named first team all-conference ... Recorded a career-best 21 double-figure games ...Led the Panthers in scoring (16.1), rebounding (7.5), assists (63), steals (38), and points (482) ... Had a career-high 18 rebounds at Southern Illinois (2/2/1), with 11 coming at the defensive end ... Shot .420 from the field and .296 from beyond the arc ... Set a career record for field goals made against Indiana State (2/2/02), making 11-of-22 ... Threw up a career-best 27 balls against Wisconsin-Green Bay (12/13/01) ... Had a career-best nine double-doubles ... Was sixth in the conference in scoring (16.1) ...Finished 2001-02 fourth in the MVC in rebounding, eighth in offensive rebounds, pulling down 80 boards ... On the defensive side, was seventh in the conference, grabbing

#44

Amy Swisher

5-10 • Senior • Forward Cedar Falls, IA • Cedar Falls

144 rebounds ...Finished the season with seven consecutive double-digit performances ...Scored 20 points in an 81-66 first-ever win for the Panthers at Drake ...Had four consecutive double-doubles from Feb. 15 to Feb. 28.

2000-01 (Freshman)-Had a tremendous debut season while being named to the MVC's All-Freshman Team ...Ranked second among the league's freshmen in scoring, averaging 12.9 points ... Became first freshman in UNI history with 20 or more points in first game when she had 20 points off the bench at Western Illinois in season opener (11/17) ... Posted only double-double when she had career highs with 25 points and 10 rebounds in 99-80 win over #13 SMS (2/18/01) ... Followed that up with 21 points at Creighton (2/22) and 24 more at Drake (2/24) ...Led UNI with 21 points in WNIT loss at DePaul (3/16) while tying a school record by going three-for-three from three-point range ... Second highest UNI freshman ever behind Diane Roberts, who had 541 points in 1985 ... Made 42.6 percent of three-pointers, ranking second on the UNI season and career charts ...Led UNI in scoring six times ...Led UNI with 13.2 scoring average in non-conference games ... Averaged 11.2 points as a reserve in UNI's first 20 contests before scoring a team-best 16.7 ppg., the final nine games as a starter ...Hit 60.9 percent (14-23) of three-pointers as a starter while also averaging 4.7 rebounds.

High School-Four-year starter who broke former Miss Iowa Basketball Randi Peterson's school record with 1,425 points and finished second all-time with 316 assists ... Twotime unanimous all-state first team and second team allstate as a sophomore ... USA Today Honorable Mention All-American ... Three-year all-Mississippi Valley Conference and all-Metro ... A 1998 Basketball Congress International All-American and 1999 AAU 17 & Under AAU All-American ... Member of 1999 National AAU Runner-Up 17 & Under team along with UNI teammates Alex Cook and Emily Berry ...Four-year honor student ...Averaged 16.0 points and 6.0 rebounds as senior for state's highest scoring (82.9 ppg.) and second-ranked team ... Team was ranked as high as fourth nationally her senior year ... Averaged 17.3 points, 5.8 rebounds and 4.2 assists on state's highest scoring team ever as a junior (85.9 ppg.) ... Shot over 53 percent from the floor, including 62 percent as a senior, while averaging in double figures all four years ... Finished with 1,425 points, 542 rebounds, 316 assists and 212 steals ... Holds school records for points (40) and assists (14) in a game ...Basketball team was 86-12 during her four-year career, advancing to state three times ... Scored 28 points in just 26 minutes in 75-52 victory in first round at state tournament vs. Sioux City East as a senior ... Prep soccer team qualified for state as a junior ... Has played with fellow UNI players Alex Cook and Emily Berry since sixth grade ... Attended the same high school as former teammate Nikki Spettel ...Chose UNI over Iowa.

Honors & Awards

2000-01 MVC All-Freshman Team 2001-02 MVC First Team All-Conference Mar. 3, 2002 Player of the Week Feb. 24, 2003 MVC Player of the Week 2002-03 All-MVC First Team 2003 MVC All-Tournament Team

Career Game Highs

Points: 36 vs. Bradley (3/16/03)
Rebounds: 18 at Southern Illinois (2/21/02)
Assists: 6 vs. Lipscomb (11/17/01)
Steals: 6 at Tennessee-Martin (11/18/01)
Field Goals Made: 15 at Illinois State (2/7/03)
Field Goal Att.: 27 at UW -Green Bay (12/13/01)
3-pt. FG Made: 5 at UW-Green Bay (12/13/01)
3-pt. FG Att.: 11 at UW-Green Bay (12/13/01)

Free Throws Made: 9 at Tennessee-Martin (11/18/01)
Free Throws Att.: 12 at Tennessee-Martin (11/18/01)

Minutes: 38 several times

Double-Figure Point Games: 48

Double-Figure Rebound Games: 14

Double-Doubles: 13

Miscellaneous Personal Notes

Full Name: Amy Elizabeth Swisher

Nickname: Swish

Major: Youth Services/Coaching Endorsement

Parents: Phil and Ann Swisher Siblings: Paul (19) Favorite Book: The Bible

Favorite Movie: Lord of the Rings

Career Goals: Attend graduate school or seminary

Hobbies: Reading, photography, biking

Goals for 2003-04 season: Win conference and make

it to the NCAA tournament

Best advice I ever received: Follow your heart

Things that people don't know about me: I was born

in Jackson, Mississippi, and am a Type I diabetic MVC TOURNAMENT STATS Date Opp. MIN FG-A REB PTS S A

Data	Onn	BAIRI	EC A	DED	DTC		
	NIT TOUR	NAI	VIENT	ST	ATS		
Totals	(5 games)	152	34-73	31	90	9	12
3/14/03	Indiana State	34	5-17	6	17	3	3
3/13/03	Bradley	36	14-23	11	36	2	3
3/7/02	Evansville	35	6-12	10	12	4	3
3/9/01	SMS	21	3-12	1	10	0	1
3/8/01	Wichita State	26	6-9	3	15	0	2

Date	Орр.	MIN	FG-A	REB	PTS	S	A
	DePaul	37	9-18	5	21	1	0
3/20/03	Baylor	37	9-20	10	21	0	1
Totals	(2 games)	74	18-38	15	42	1	1

Amy Swi	isher's	s Ca	reer St	ats		Total		3	-Poir	ıt	115		18	R	ebou	nds	CO.	70	300	8	1	Sec.		35		100	
Year	GP-	GS	MIN-	AVG	FG-	FGA	PCT	FG-	FGA	PCT	FT-I	FTA	PCT	OR-	DR	TOT	AVG	PF-	FO	A	TO	BLK	ST	PTS	HI	AVG	
2000-01	29-	9	719-	24.8	148-	325	.455	23-	54	.426	55-	68	.809	38-	72	110	3.8	73-	1	43	52	6	8	374	25	12.9	
2001-02	30-	29	952-	31.7	187-	445	.420	29-	98	.296	79-	103	.767	80-	144	224	7.5	73	2	63	88	17	38	482	9	16.1	
2002-03	30-	30	983-	32.8	208-	485	.429	32-	96	.333	70-	91	.769	66-	119	185	6.2	69	2	63	67	16	38	518	36	17.3	
Totals																											





2002-03 (Sophomore) - Appeared in 29 games with 29 starts ... Was the Panthers' top threepoint shooter, making 59 of 153 treys (.386) ... Fourth on the team in scoring at 9.8 ppg ...Led team with 107 assists ... Shot 80.1 percent from the free throw line, the third best mark on the team ... Came within one three-pointer of tying the school record for treys in a game, making six against Iowa State (12/8) ... Also set a then career high with 20 points that night against the Cyclones ... Knocked down five from behind the arc against Arkansas State (12/13), scoring a career-best 27 points ... Reached double-digits in scoring 11 times ... Topped the 20-point barrier three times ... Had seven assists in a game three times.

2001-02 (Freshman)-Started her first collegiate game at Arkansas State, scoring 13 points on three-of-seven from the field, two-of-four from beyond the arc and five-of-six from the line ...Saw action in 24 games, starting 22 ...Averaged 7.5 points, 2.1 rebounds and 2.5 assists ...Set three career highs in a 67-61 victory over Indiana State (1/6/02) with 16 points and went seven-fornine from the charity stripe ...Was the only Panther to play all 40 minutes of a game last season ...Played 40 minutes in each of the final three games of the season ...Led the Panthers in three-point shooting percentage with a .414 clip on 29-of-70 ...Was third in the conference in three-point

#32

Emily Berry

5-8 • Junior • Guard Cedar Falls, IA • Cedar Falls

shooting with that .414 mark ...Third on the team in free throw shooting with a .721 mark (44-61) ...Had 10 double-figure point games.

2000-01-Redshirted.

High School-Two-time all-Metro first team, second team all-Mississippi Valley Conference and honorable mention all-state selection ... Holds Cedar Falls' single-season record with 156 assists in 1999 ... Had three-year totals of 579 points (ninth all-time at Cedar Falls), 234 assists, 148 rebounds and 126 steals while compiling a 66-9 record with the Tigers ... Averaged 13.3 points as a senior co-captain and 10.5 points and 6.0 assists as a junior ... Shot 55 percent as a junior and 50 percent from the floor as a senior ... Made 43 percent of three-pointers as a senior and 37 percent overall ... Also made 70 percent of her high school foul shots ...Led all players with 15 points in 36-35 loss in state final to West Des Moines Dowling in 2000 ... Team also advanced to state semi-finals as a sophomore and junior ...State's highest scoring team (82.9 ppg.), scoring 100 or more in six different games in senior year and set state record by averaging 85.9 ppg. her junior year ... Member of 1999 national AAU 17 & under runner-up squad along with Amy Swisher and Alex Cook ... Senior year team was ranked fourth nationally in the preseason by Full Court Press Magazine and fifth by USA Today and Street and Smith's ... Finished the year ranked second in the state after going 25-2, with both losses to Dowling...Also played soccer at Cedar Falls, where her team qualified for state her junior year ... Hails from the same high school as former UNI teammate Nikki Spettel ...Four-year honor student who won the Blackhawk County Scholarship Award in 2000 ... Has played on basketball teams with both Amy Swisher and Alex Cook since sixth grade.

Career Game Highs

Points: 27 vs. Arkansas State (12/13/02)

Rebounds: 6 twice Assists: 7 three times Steals: 4 three times

Field Goals Made: 9 vs. Arkansas State (12/13/02)

Field Goal Att.: 14 vs. lowa State (12/8/02)

3-pt. FG Made: 6 twice

3-pt. FG Att.: 13 vs. lowa State (12/8/02)

Free Throws Made: 7 vs. Indiana State (1/6/02) Free Throws Att.: 9 vs. Indiana State (1/6/02)

Minutes: 40 several times

Double-Figure Point Games: 20

Double-Figure Rebound Games: 0

Double-Doubles: 0

Miscellaneous Personal Notes

Full Name: Emily Layne Berry Major: Math Education

Parents: Paul and Lori Berry

Siblings: Nick

Favorite Book: The Bible
Favorite Movie: Pretty Woman

Hobbies: Cooking, bike riding, being outside

Goals for 2003-04 season: Nothing less than the con-

ference title

The best aspect of being a UNI athlete: I get to travel the nation and I am learning so much about myself My best memory in sports: Ask me in March!

MVC TOURNAMENT STATS

Date	Орр.	MIN	FG-A	REB	PTS	S	A	
3/7/02	Evansville	40	3-5	3	11	1	3	
3/13/03	Bradley	40	2-8	1	11	0	1	
3/14/03	Indiana State	22	1-8	4	3	0	3	
Totals	(3 games)	102	6-21	8	25	1	7	

NIT TOURNAMENT STATS

			والمراوات والما				
Date	Орр.	MIN	FG-A	REB	PTS	S	A
3/20	Baylor	DNP					

Emily Be	erry's	Care	er Stats	1 200	-Tota		3	-Poi	nt				R	ebou	nds										
Year	GP-	GS	MIN-AVG	FG.	-FGA	PCT	FG-	FGA	PCT	FT-	FTA	PCT	OR-	DR	TOT	AVG	PF-	FO	A	TO	BLK	ST	PTS	HI	AVG
2001-02	24-	22	645- 26.9	53	- 133	.398	29-	70	.414	44-	61	.721	9-	42	51	2.1	55-	0	60	76	2	15	179	16	7.5
2002-03	29-	29	980- 33.8	87	- 214	.407	59-	153	.386	50-	62	.806	18-	44	62	2.1	61-	2	107	100	5	29	283	27	9.8
Totals	53-	51	1625- 30.7	140	- 347	.403	88-	223	.395	94-	123	.764	27-	86	113	2.1	116-	2	167	176	7	44	462	27	8.7





2002-03 (Sophomore)- Literally re-wrote the Panthers' rebounding record book ... A first team All-Missouri Valley Conference selection ... One of just two players to start all 30 games ... Averaged a double-double for the year, with 11.5 points and 12.0 rebounds ... Set new marks for offensive rebounds in a season (100), defensive rebounds in a season (260) and total rebounds in a season (360) ... The previous mark for total rebounds in a season was 263 ... Finished the year ranked sixth in the nation in rebounding ... Her 19 rebounds against Wichita State (2/22) was the best rebounding total ever for a UNI sophomore ... It also tied for the second-best total ever for a Panther player, as only Allison Starr (22, 2/25/00) recorded more ... Was named MVC Player of the Week Feb. 3, 2003, after posting a pair of double-doubles, averaging 18 points and 17.5 rebounds vs. Evansville and Southern Illinois ... Had a total of 18 double-doubles on the year.

2001-02 (Freshman)-Played in all 30 games as a freshman, started in one ... Averaged 4.6 points and 5.8 rebounds ... Had a career-high 16 points vs. Hampton in the San Juan Shootout (11/25) ... Was a career-best six-of-eight from the line in that game ... Had a career-high 12 rebounds twice, with the last one against Southern Illinois (1/24) ... Was six-of-12 from the field against Creighton (1/17) ... Third on the team in rebounds with 174 ...Third on the team in steals with 27 ...Had three

Alex Cook

6-0 • Junior • Forward

Decorah, IA • Decorah

double-digit point performances and four doubledigit rebounding performances ... A career-best three steals came against Central Florida. Minnesota and Southern Illinois ... Had one double-double against Hampton (16 pts., 12 rebs.).

2000-01-Redshirted.

High School-First team all-state as a senior and honorable-mention all-state as a junior at Decorah High ... Averaged 13.3 points, 10.3 rebounds and 4.5 steals as a senior, leading the Vikings to a 17-7 record and their first-ever state tournament appearance ... Named to the State Tournament team after averaging 11.5 points and 15 rebounds in two games ... Had 12 points, 16 rebounds and six assists in 48-40 win over Perry in round one, followed by seven points, 14 rebounds and five steals in 50-40 loss to Washington in state semi-final ... Team finished the regular-season ranked 12th in Class 3A ... Averaged 15.3 points, 10.3 rebounds and 3.5 steals as a junior ... Three-time all-Northeast Conference pick, leading the league in rebounding twice ... Also a standout in track and swimming ...Qualified for state in the 4x800 relay three times, including a second-place finish as a freshman at Cedar Falls High ... Also made it in the 800 twice and the 4x400 once ... Is a 13-time placewinner, including four first-place wins at state meet in swimming ... Won state team and relay titles her freshman and sophomore seasons at Cedar Falls High ... Was on winning 200 freestyle relay team as a freshman and sophomore, with the freshman team earning first team All-American honors ... Also on state-winning 400 freestyle relay those years ... Placed in top 12 at state all four years in both the 200 individual medley and the 100 freestyle ... Is a member of the Cedar Falls Hall of Fame for her swimming accolades

Career Game Highs

Points: 22, twice

Rebounds: 19 vs. Wichita State (2/22/03)

Assists: 5 vs. Evansville (1/31/03)

Steals: 5, twice

Field Goals Made: 9 at Southern Illinois (3/1/03)

Field Goal Att.: 14, twice 3-pt. FG Made: None

3-pt. FG Att.: 1, several times Free Throws Made: 9 vs. Indiana State (1/11/03)

Free Throws Att.: 10 vs. Indiana State (1103) Minutes: 40, several times **Double-Figure Point Games: 21**

Double-Figure Rebound Games: 24 Double-Doubles: 18

Miscellaneous Personal Notes

Full Name: Alexandria Cook

Major: P.E. Education

Parents: Brian and Susan Cook

Siblings: Liz and J.J. Favorite Movie: Notting Hill

Favorite Pro Sports Team: Chicago Cubs

Hobbies: Going to movies, being outdoors Best advice I ever received: Live for today, because

you don't know what may happen tomorrow

My best memory in sports: Winning the state cham-

pionship in swimming

MVC TOURNAMENT STATS													
Date	Орр.	MIN	FG-A	REB	PTS	S	Α						
3/7/02	Evansville	18	1-5	10	4	0	0						
3/13/03	Bradley	31	3-5	12	6	1	3						
3/14/03	Indiana State	38	5-10	14	10	1	1						
Totals	(3 games)	87	9-20	36	20	2	4						
	NIT TOUR	NAN	/ENT	ST/	ATS								

Date Opp. MIN FG-A REB PTS S Baylor 3/20/03 36 3-9 7 10 0 2 Totals (1 game) 10 0 36 3-9

Alex Cook's Career Stats		Total		3-Point		Rebounds																			
Year	GP-	GS	MIN-AVG	FG-	FGA	PCT	FG-F	GA	PCT	FT-	FTA	PCT	OR-	DR	TOT	AVG	PF-	FO	A	TO	BLK	ST	PTS	HI	AVG
2001-02	30-	1	635- 21.2	53-	149	.356	0-	5	.000	31-	54	.574	70-	104	174	5.8	77-	2	27	49	9	27	137	16	4.6
2002-03	30-	30	1013- 33.8	129-	278	.464	0-	4	.000	87-	119	.731	100-	260	360	12.0	100	4	55	99	21	42	345	22	11.5
Totals	60-	31	1648- 27.5	182-	427	.426	0-	9	.000	118-	173	.682	170-	364	534	8.9	177-	6	82	148	30	69	482	22	8.0





2002-03 (Freshman)— Saw action in 27 games as a reserve ... Twice scored a career-best six points in a game, at Creighton (1/5) and against Evansville (1/31) ... Played double-figure minutes in seven games ... Averaged 1.4 points and 0.6 rebounds.

Amanda Faas

5-7 • Sophomore • Guard Cedar Rapids, IA • Washington High

High School—Named first team all-conference. all-Metro and all-district junior and senior years ...Second team all-state senior year and honorable mention junior year ... As a sophomore, totaled 8.4 points and earned second team allconference, all-Metro and all-district honors ...Holds school records for steals in a game (11), average steals (4.0) and steals in a season (88) ... Averaged 15.7 points, 3.8 steals and 4.5 rebounds her senior year ... Was in double figures her junior year with 13 points, 4.0 steals and 4.0 rebounds ... Was the Most Valuable Defensive Player of the Year her senior year ... Also earned Stealer of the Year and Rebounder of the Year ...Graduated with honors and was in the top half of her class ... Member of the pom squad. Show Choir, Senior Women, swimming and track.

Points: 6, twice Rebounds: 3 vs. Sam Houston State (11/30/02) Assists: 1, several times Steals: 2, twice Field Goals Made: 3, Evansville (1/31/03) Field Goal Att.: 6, at lowa (11/26/02) 3-pt. FG Made: 1 at Northern Illinois (12/30/03) 3-pt. FG Att.: 2, three times Free Throws Made: 4, twice Free Throws Att.: 4, twice Minutes: 14, twice **Double-Figure Point Games:** 0 **Double-Figure Rebound Games**: 0

Miscellaneous Personal Notes

Career Game Highs

Full Name: Amanda Jay Faas

Major: Undecided

Double-Doubles: 0

Parents: June Schumacher and Ron Faas Siblings: Ashley (17) and Olivia (2) Favorite Movie: Sweetest Thing


Favorite Actor/Actress: Martin Lawrence/Kate

Hobbies: Swimming, dancing, eating

Best advice I've ever received: It isn't over if you fail. It is only over if you choose to stay down once you've fallen.

My best memory in sports: Beating lowa State last

vear



Date	Орр.	MIN	FG-A	REB	PTS	S	A
3/14/03	Indiana State	7	0-0	0	0	1	0
Totals	(1 game)	7	0-0	0	0	1	0
	NIT TOUR	NAN	MENT	STA	ATS		
Date	Орр.	MIN	FG-A	REB	PTS	S	A
3/20	Baylor	3	0-0	0	0	0	0
0/20							

Amanda	Faas'	Car	eer S	tats		-Total		3	-Poi	nt				R	ebou	nds									-		
Year	GP-	GS	MIN	- AVG	FG-	FGA	PCT	FG-F	FGA	PCT	FT-	FTA	PCT	OR-	DR	TOT	AVG	PF-	FO	A	TO	BLK	ST	PTS	HI	AVG	
2002-03	27-	0	172	- 6.4	13-	46	.283	1-	13	.077	11-	12	.917	5-	12	17	0.6	23-	0	5	15	2	9	38	6	1.4	
Totals	27-	. 0	172	- 6.4	13-	46	.283	1-	13	.077	11-	12	.917	5-	12	17	0.6	23-	0	5	15	2	9	38	6	1.4	





2002-03 (Freshman)— Saw action in 24 games with four starts ... Averaged 2.4 points and 2.5 rebounds ... Scored career-best nine points against lowa (11/26) ... Hit four-of-four field goals in that game ... Scored seven points and grabbed career-best 10 rebounds versus Sam Houston State (11/30) ... Played double-figure minutes 13 times.

#14

Cassie Hager

6-7 • Sophomore • Center

Perry, IA • Perry High

High School- Named first team all-state her junior and senior year by the lowa Newspaper Association (INA)...Three years first team allconference and two years first team all-district...Four years as team conference champions...Captain of all-tournament basketball team...Chosen as captain of all-tournament basketball team...Also earned the state championship senior year...Earned academic allconference four years in basketball, volleyball, and golf...Earned first team all conference in volleyball two years...Member of the National Honor Society and Honor Roll...Averaged 20.48 points, 8.24 rebounds and 3.64 blocks as a senior while shooting 79 percent at the line...Holds school record in scoring in basketball, as well as in volleyball in the number of blocks per game...Participated in choir, resistance skills leader. Big Buddy Program, and active in church youth programs.



Assists: 2, vs. Sam Houston (11/30/02) **Steals**: 2, at Houston (11/29/02) **Field Goals Made**: 4, at lowa (11/26/02)

Field Goals Made: 4, at lowa (11/26/02) Field Goal Att.: 5 at Houston (11/29/02) 3-pt. FG Made: 0

3-pt. FG Att.: 1, Illinois State (1/9/03)
Free Throws Made: 3, at Bradley (1/19/03)
Free Throws Att.: 7, at Iowa (11/26/02)
Minutes: 22, vs. Sam Houston State (11/30/02)

Double-Figure Point Games: 0 Double-Figure Rebound Games: 1 Double-Doubles: 0

Miscellaneous Personal Notes

Full Name: Cassandra Hager

Major: Elementary Education Parents: Dan and Michelle Hager Siblings: Katrina (18) and Caley (4) Favorite Book: The Pact

Favorite Movie: Old School

Favorite Actor/Actress: Sean William Scott/Julia

Roberts

Favorite Pro Sports Team: Los Angeles Lakers
Favorite Professional Athletes: Venus and Serena
Williams

Career Goals: Teach kindergarten or first grade Hobbies: Watch movies, listen to music, talk to my boyfriend

Goals for 2003-04 season: Help team to achieve our goals and go to the NCAA tournament

Best advice I ever received: Pain is temporary. Pride is forever.


I chose UNI because: The campus is the right size, the people are friendly and the teachers are under standing



	MVC TOU	RNA	MEN	T ST	ATS		
Date	Орр.	MIN	FG-A	REB	PTS	S	A
3/13/03	Baylor	2	0-0	0	0	1	0
3/14/03	Indiana State	9	1-1	2	3	0	0
Totals	(1 game)	11	1-1	2	3	1	0

Cassie H	ager's	s Ca	reer Stats		Tota	i	3-	Poi	nt				R	ebou	nds											
Year	GP-	GS	MIN-AV	G FC	- FGA	PCT	FG-F	GA	PCT	FT-	FTA	PCT	OR-	DR	TOT	AVG	PF-	FO	A	TO	BLK	ST	PTS	HI	AVG	
2002-03	24-	4	244- 10.	2 2	2- 34	.647	0-	1	.000	13-	29	.448	26-	35	61	2.5	41-	0	4	6	23	4	57	9	2.4	
2002-03	24-	4	244- 10.	2 22	2- 34	.647	0-	1	.000	13-	29	.448	26-	35	61	2.5	41-	0	4	6	23	4	57	9	2.4	





2002-03 (Freshman)— Saw action in 26 games with two starts ... Averaged 1.3 points and 1.8 rebounds ... Had career high 10 points against Sam Houston State (11/30) ... Hit four-of-five field goals from the floor against the Bearkats that day ... Had career high seven rebounds twice, against Sam Houston State (11/30) and Indiana State (2/9).

2001-02- Redshirted.



#52

Amy Helle

6-3 • Sophomore • Guard
Hopkington, IA • Maguoketa Valley High

High School- Helped lead Maguoketa Valley to three straight Tri-Rivers Conference titles, averaging 14.2 points and 9.1 rebounds as a senior ...Led the Wildcats to a 22-2 record and ranking of sixth in state ... Was an all-conference, all-district and honorable mention allstate pick while leading the team with 80 blocked shots and 57.9 percent shooting from the field ... As a junior, she also earned first team all-conference, all-district and all-state ... A four-year starter, she closed her career with 1,099 points, 776 rebounds, 252 blocked shots, 171 steals and 117 assists ... Played in all 95 games of her career as team went 86-9, including a 62-4 mark in conference play during her four years ... Once blocked 13 shots in a single game vs. Western Dubuque as a junior ...Academically, was a perfect 4.0 student in the classroom and was ranked first in her class.

Career Game Highs

Points: 10 vs. Sam Houston State (11/30/02)

Rebounds: 7, twice Assists: 1, twice Steals: 1, three times

Field Goals Made: 4 vs. Sam Houston State (11/30/02) Field Goal Att.: 5 vs. Sam Houston State (11/30/02)

3-pt. FG Made: 0 3-pt. FG Att.: 0

Free Throws Made: 4, at Indiana State (2/9/03)

Free Throws Att.: 4, twice
Minutes: 14, twice
Double-Figure Point Games: 1

Double-Figure Rebound Games: 0

Double-Doubles: 0

Miscellaneous Personal Notes

Name: Amy Lynn Helle

Major: Elementary Education **Minor:** Mathematics

Parents: Leroy and Margie Helle Siblings: Todd, Jeff and Jason Favorite Book: A Time to Kill

Favorite Movie: Shawshank Redemption

Favorite Actor/Actress: Samuel Jackson/Julia Roberts Favorite Pro Sports Team: San Francisco 49ers In my spare time, I like to: Hang out with friends and watch movies

The best aspect of being a UNI athlete: The support from the fans

I most admire: My parents for always supporting me Why UNI: Chose UNI because of the players and the

coaches.

3/20/03 Totals	Baylor (1 game)	5 5	0-1 0-1	0	0	0	0
	, g,						

Amy Hell																nds											
Year	GP-	GS	MIN-	AVG	FG-	FGA	PCT	FG-F	A	PCT	FT-	FTA	PCT	OR-	DR	TOT	AVG	PF-	FO	A	TO	BLK	ST	PTS	HI	AVG	
2002-03	26-	2	233-	9.0	12-	25	.480	0-	0	.000	10-	22	.455	19-	28	47	1.8	34-	1	2	13	3	4	34	10	1.3	
Totals	26-	2	233-	9.0	12-	25	.480	0-	0	.000	10-	22	.455	19-	28	47	1.8	34-	1	2	13	3	4	34	10	1.3	





2002-03 (Freshman)— Saw action in 10 games as a true freshman ... Scored lone field goal against Indiana State in the State Farm MVC Tournament (3/14) ... Grabbed two rebounds versus Bradley (1/19).

Rachel Kautzky

6-0 • Sophomore • Guard

Perry, IA • Perry High

High School- Named first team all-conference and first team all-district for three years...Member of all-tournament team and first team all-state pick...Went to state championship senior year...Led in free throw percentage in 3A district...Holds record in assists and scored more than 1,000 points in four years of high school... Averaged 15.76 points, 5.84 assists, 2.52 steals, and four rebounds while shooting 80 percent at the line...Was Athlete of the Year senior year and lettered all four years...Also lettered four years in track and was a state qualifier four years...Holds school record in distance medley, 4x400, and 4x800 relays...Earned honorable mention all-conference in volleyball senior year...Lettered three years and has the school record in serve reception...Participated and lettered in softball one year...Named conference all-academic all years in every sport.



Points: 2 vs. Indiana State (3/14/03)

Rebounds: 2, twice Assists: 1, twice

Steals: 1, at Indiana State (2/9/03)

Field Goals Made: 1 vs. Indiana State (3/14/03) Field Goal Att.: 2 vs. Indiana State (3/14/03)

3-pt. FG Made: 0

3-pt. FG Att.: 1, Illinois State (1/9/03) Free Throws Made: 1, Bradley (1/19/03) Free Throws Att.: 4, Bradley (1/19/03)

Minutes: 6, at SMS (1/23/03) **Double-Figure Point Games:** 0 **Double-Figure Rebound Games:** 0

Double-Doubles: 0

Miscellaneous Personal Notes

Name: Rachel Michelle Kautzky

Major: Physical Education (non-teaching)

Minor: Coaching

Parents: Sharon and Dave Kautzky Siblings: Tina, Sarah and Kristel Favorite Book: The Pelican Brief Favorite Movie: Tommy Boy

Favorite Pro Sports Team: San Antonio Spurs The Best Aspect of Being an Athlete at UNI is: The

friendships you gain with your teammates

My best memory in sports is: The first time I saw

minutes in a collegiate game

Things you probably don't know about me: I have a tattoo, I love ice cream, and I recently became an

Biggest Influence: My family and parents have always

supported me and my sisters have been excellent role models for me

Why UNI: UNI was the perfect size and it is a support-

ive school.

	IVIV	TUUKNAI	VIEN	121	AIS	
e	Орр.	MIN	FG-A	REB	PTS S	

Date 3/14/03 Indiana State Totals (1 game) 1-2 0 0 2 2

Rachel K	autzk	y's (Caree	r Stats		Total		3-	Poi	nt				Re	ebou	nds				-						
Year	GP-	GS	MIN	- AVG	FG-	FGA	PCT	FG-F	GA	PCT	FT-F	TA	PCT	OR-	DR	TOT	AVG	PF-	FO	A	TO	BLK	ST	PTS	HI	AVG
2002-03	10-	0	28	- 2.8	1-	7	.143	0-	2	.000	1-	4	.250	2-	3	5	0.5	1-	0	2	3	0	1	3	2	0.3
Totals	10-	0	28	- 2.8	1-	7	.143	0-	2	.000	1-	4	.250	2-	3	5	0.5	1-	0	2	3	0	1	3	2	0.3





2002-03 (Freshman)— Appeared in all 30 games as a freshman with two starts ... One of only three players to play in all 30 games for the Panthers ... Averaged 2.9 points and 2.6 rebounds ... Scored seven points (tying careerhigh) and grabbed career-best rebounds in WNIT game at Baylor (3/20) ... Played careerhigh 40 minutes against the Bears in that game ... Also had 24 minutes against Indiana State in the MVC tournament (3/14) and 22 minutes versus Sam Houston State (11/30) ... Had six assists at Houston (11/29) ... Blocked five shots against Sam Houston State (11/30) ... Connected on 15 three-pointers on the year, fourth best on the team.

High School— Named first team all-state by lowa Newspaper Association, lowa Girls Coaches Association, and Des Moines Register...Named first team all-Area by lowa City Press Citizen, Golden Triangle News Service, and Washington Journal...Was named first team all-district as well as 2A Player of the Year (Southeast District) by IGCA...First team Unanimous Eastern lowa Hawkeye Conference...Team captain and helped lead team to 2002 State

#11

Sarah Larsen

5-8 • Sophomore • Guard

Wellman, IA • Mid-Prairie High

Championship...Member of the 2002 Class 2A State All-Tournament Team ... Nominee for McDonald's All-American and Wendy's High School Heisman national nominee...Team IGCA Select All-Star member Team...Goalsetter/IBCA All-Star Team and All-Tournament Team... KCRG Hardee's Star Athlete of the Week...Holds records for most assists in a season (174), most three-pointers in a game (6), most steals in a game (11), most steals in a season (164), most steals in a career (346), and is second in scoring with 1,061 career points...Four-year player in Amateur Athletic Union basketball league...Three-year member of National Honor Society with 3.7 GPA...Named academic all-conference in basketball, volleyball and track for each year of participation...Received the President's Award for educational excellence...Three-year letter winner in volleyball, also named first team allconference and fifth team all-state... Two year letter winner in track.



Career Game Highs

Points: 7, twice

Rebounds: 11, at Baylor (3/20/03)
Assists: 6, at Houston (11/29/02)
Steals: 3, Arkansas State (12/13/02)
Field Goals Made: 3, Bradley (1/19/03)
Field Goal Att.: 10, Bradley (1/19/03)
3-pt. FG Made: 1, several times
3-pt. FG Att.: 5, Bradley (1/19/03)
Free Throws Made: 2, several times
Free Throws Att.: 3, several times

Minutes: 40, at Baylor (3/20/03) Double-Figure Point Games: 0 Double-Figure Rebound Games: 1

Double-Doubles: 0

Miscellaneous Personal Notes

Full Name: Sarah Elizabeth Larsen

Major: Physical Education Minor: Coaching

Parents: Dave and Jackie Larsen

Siblings: Matt, Chris, Jenny, Jessica and Rebecca

Favorite Book: The Hobbit

Favorite Movies: Braveheart and Erin Brockovich Goals for 2003-04 season: Have fun and good things

will happen from that

The best aspect of being an athlete at UNI: Being a part of something that provides so many different expe-

rences

Best memory in sports: 2002 state high school cham-

pionshi


Biggest Influence: My parents and family because they have had the biggest part in shaping who I am and letting me grow into what I'm supposed to become with full love and support

130	MVC TOU	RNA	MEN	T ST	Α
Date	е Орр.	MIN	FG-A	REB	P
3/13/0	3 Bradley	14	0-3	1	2
3/14/0	3 Indiana State	24	1-7	2	3
Total	s (2 games)	38	1-10	3	5
	NIT TOU	RNAN	/ENT	ST	A
Dat	е Орр.	MIN	FG-A	REB	P
3/20/0	3 Baylor	40	2-7	11	7
Total	s (1 game)	40	2-7	11	7

Sarah La	rsen's	Ca	reer S	tats		Tota		3	-Poi	nt	-		1	Re	bou	nds			45		1 3 13		171	WELL	5.	1795	13
Year	GP-	GS	MIN	- AVG	FG-	FGA	PCT	FG-I	FGA	PCT	FT-I	FTA	PCT	OR-	DR	TOT	AVG	PF-	FO	A	TO	BLK	ST	PTS	HI	AVG	
2002-03	30-	2	544	- 18.1	30-	101	.297	15-	48	.312	13-	23	.565	33-	45	78	2.6	51-	0	50	87	5	20	88	7	2.9	
Totals	30-	2	544	- 18.1	30-	101	.297	15-	48	.312	13-	23	.565	33-	45	78	2.6	51-	0	50	87	5	20	88	7	2.9	

n





High School— A three-sport star at Ottumwa High School ... Lettered in basketball, softball, and volleyball ... Was a three-time all-

#3

Jessie Biggs

5-9 • Freshman • Guard

Ottumwa, IA • Ottumwa High

conference and three-time all-state pick in basketball ... Four-time all-conference and fourtime all-state choice in softball ... Three-year all-conference selection in volleyball ... Ottumwa Courier basketball Player of the Year as a senior ... Des Moines Register first team selection ... Broke high school career records in scoring, steals and assists ... Holds single game high school records in points (35), rebounds (21), assists (13) and steals (11).

Personal Information

Major: Physical Education Parents: Shelly and Nick Biggs

Siblings: Ryan (9)

Favorite Book: The Great Gatsby Favorite Movie: Hoosiers Favorite Actor: Tom Cruise

Favorite Pro Sports Team: New Jersey

Nets

Goals for 2003-04 season: Go to the

NCAA tournament

I chose UNI because: I loved the team and friendly campus environment I most admire: Lance Armstrong



2002-03— Sat out while fulfilling NCAA transfer requirements.

2001-02 (Freshman)— Was Freshman of the Year in the Mid-Continent Conference in 2001-02 ... Was team's second leading scorer at 11.0 points

#53

Kim Hansen

6-2 • Sophomore • Center Cedar Falls, IA • Cedar Falls High/UMKC

per game ... Also second on the squad in rebounds at 4.8 per contest ... Appeared in all 28 games with nine starts ... Scored in double figures in 15 games ... Had one double-double on the year, vs. San Diego State (12/20) ... Scored career-high 24 points against Southern Utah (1/26) ... Tallied 20 points versus Lamar (11/27).

High School— A four-year starter at Cedar Falls High School ... Helped her team to the state tournament all four seasons, including a runner-up finish in 2000 and the state championship in 2001 ... Scored more than 1,000 points during her prep career ... Set Cedar Falls records for career field goal percentage (.645) and single season field goal percentage (.730) ... Also a standout in track and field ... Set school record in both the shot put (41 feet, 5 inches) and the discus (145 feet, 4 inches).

Career Game Highs

Points: 24 vs. Southern Utah (11/29/01) Rebounds: 10 vs. San Diego State (12/20/01)

Assists: 4 vs. Valparaiso (2/18/02)

Steals: 2, several times 3-pt. FG Made: 0 3-pt. FG Att.: 0

Double-Figure Point Games: 15 **Double-Figure Rebound Games**: 1

Double-Doubles: 1

Personal Information

Full Name: Kimberly Hansen

Major: Leisure Services/Youth Services

Minor: Coaching
Parents: David and Linda
Siblings: Kirk (23)
Favorite Book: The Bible
Favorite Movie: The Goonies

Favorite Actress: Julia Roberts
In my spare time, I: Help out with high school
and college ministries in the local churches

The best aspect of being a UNI athlete: The

team is like a second family

Something people don't know about me: I love to wake board, even though I'm not very good at it





2002-03- Redshirted.

High School—Earned all-conference two years in high school along with one all-district honor...Member of the Southwest Junior Select Team and selected third team all-state

#22

Alicia Irons

5-8 • Freshman • Guard

Boone, IA . Boone High

by the Des Moines Register...Also earned Iowa Basketball Coaches Association academic all-state and Iowa Girls Coaches Association academic all-state...Record holder in three track and field events, team captain and fouryear state qualifier in a total of 12 events...Earned academic all-state honors in track...Team captain of cross country and fouryear state qualifier and all-conference... Academic all-state in cross country and fouryear letter winner... Named to Scholastic Honor Society three years...Received academic letters four years and earned Principle Pride Award all four years...Member of National Honor Society and Academic Hall of Fame...Was a volunteer youth soccer coach, basketball mentor, and volunteer track official.

Personal Information

Full Name: Alicia Sue Irons

Major: Mathematics and Business

Administration **Minor**: Coaching

Parents: Steve and Betty Irons

Siblings: Kim (22)

Favorite Movie: The Sandlot

Favorite Actor/Actress: Tom Hanks/Julia

Hoberts

Hobbies: Watching movies, playing any

sport

Best advice I ever received: Everyone makes mistakes. Move on and learn from

it.

I most admire: The guy who cut off his arm while stuck under a boulder and then

climbed down the mountain



High School— A four-year letter winner in volleyball and basketball ... Five-year letterwinner in softball ... Three-year letterwinner in track and field ... Averaged 19.0 point and 10.0 rebounds as a senior ... Was named the Des Moines Register Female Athlete of the

#12

Megan Keefe

6-1 • Freshman • Guard

Clear Lake, IA • Clear Lake High

Year ... Three-time first team all-conference selection in basketball ... Also three-time honorable mention all-state 2000 and 2001 ... First team all-state 3A in 2003 ... 2003 McDonalds All-American High School team ... Holds career scoring and rebounding record at Clear Lake High School ... Iowa Basketball Coaches Association Junior Select Team in 2002 ... Gatorade Senior All-Star Basketball Game 2003 ... Second team all-state in volleyball in 2002 ... Gatorade Senior All-State Volleyball Game 2002 ... First place at 2000 state track meet in 4x400 relay ... All-conference and alldistrict in golf in 2003 ... Two-time first-team all-conference in softball ... Team took third place at 2002 state softball tournament ... 2002 all-state softball selection

Personal Information

Birthdate: 2-23-85
Major: Interior Design
Parents: Mike and Sue Keefe

Siblings: Kristin

Hobbies: Working out, shopping, and arts

and crafts


The best aspect of being a UNI athlete: Not only are the athletics good, but you can

get a good education, too.

I most admire: My parents and the way

they raised me and supported me





2002-03- Medical Redshirt.

High School- Helped lead her team to the CIML Conference Championship freshman and

Tara King

6-0 • Freshman • Forward Ottumwa, IA • Ottumwa High

junior years and to the state tournament her senior year... Named first team all-conference as well as first team all-district her junior and senior years...Named to the Iowa Newspaper Association all-state second team her junior year...Chosen first team lowa Girls' Coaches Association her junior year, and IGCA second team senior year ... Member of IGCA all-star game....Earned three letters in basketball, softball, and track, and one letter in swimming and volleyball ...King coached Youth Basketball at a volunteer job ... Member of Honor Roll and National Honor Society...Served as a coach for vouth basketball.

Personal Information

Full Name: Tara Elizabeth King

Parents: Monte King and Stephanie Pigg

Siblings: Brittany

Favorite Books: Harry Potter and The

Hobbit

Favorite Actress: Julia Roberts Favorite Pro Sports Team: Tennessee

Goals for 2003-04 Season: Win the con

ference championship

In my spare time, I like to: Hang with

friends, sleep and ride my bike

I most admire: My dad, because he pushed me hard growing up which helped

me get to where I am today

My best memory in sports: Going to state

senior year



2002-03- Redshirted.

High School- Earned first team all-conference sophomore, junior and senior years ... Was a first team all-district in same years ... INA All-State honorable mention as a sophomore, second team as a junior and first team as a senior ...Girls' Coaches Association first team as a

tion as a senior ... Nominee for McDonald's All-

American High School Basketball Team as a senior ... Was the first girl ever to score over

1,000 points in five-on-five at Wapsie Valley

... Averaged 21.1 points, 8.6 rebounds and 4.5

assists her senior year ... As a junior, averaged

19.8 points, 6.7 rebounds and 4.7 assists

...Played softball and volleyball, earning second team all-conference in 2001 ... Was first team

all-conference at third base and co-MVP of the

conference senior year ...Ran track and placed

second in 4X800 at state in 1999 ... Followed up the second-place finish with a third place in

2000 ... Earned the Leadership Award and

Outstanding English Award and Achievement

Award ... Was a member of FFA. National Honor

Society, Speech, Chorus and was the Senior

Class Vice President.

Chelsey Matthias

5-10 • Freshman • Forward

Fairbank, IA • Wapsie Valley High senior ... Des Moines Register first team selec-

Personal Information

Full Name: Chelsea Lee Matthias

Major: Physical Education (teaching) Parents: Kris and Greg Matthias

Siblings: Kira and Tyler

Favorite Book: The Purpose Driven Life

Favorite Movie: How to Lose a Guy in 10

Favorite Actor/Actress: Matthew McConaughey/Sandra Bullock

Favorite Pro Sports Team: Minnesota

Hobbies: Shopping, playing sports, reading I chose UNI because: Of my teammates, the coaching staff, and close location to my family

Best memory in sports: Beating SMS in the West Gym when it was wild and fun!





High School— Was a three-time All-NEIC first team selection ... Started all four years for the basketball team ... Was a two-time first team all-district pick ... Two-time second team all-

#23

Tracy Ollendieck

5-10 • Freshman • Guard Cresco, IA • Crestwood High

state ... Two-time first team all-state ... Holds Crestwood High School records for most threepointers in a game, season and career ... High school record holder in season assists, and is first in career assists ... Ranks third on school's all-time scoring list ... Is third on all-time blocked shots list ... Four-year starter for softball team ... Two-time all-conference and allstate selection in softball ... Three-year starter for volleyball team, and earned honorable mention all-conference honors twice ... Four-year letter winner in track and field ... Qualified for state in the 100 meter hurdles ... Earned Coach's Award for achievement in track ... Was involved in Media Club, National Honor Society, Who's Who in Sports and Academics, and volunteer for Read Across America.

Personal Information

Full Name: Traci Lynn Ollendieck

Major: Undeclared

Parents: Dean and Sonia Ollendieck **Siblings**: Shawn (30), Reggie (26) and

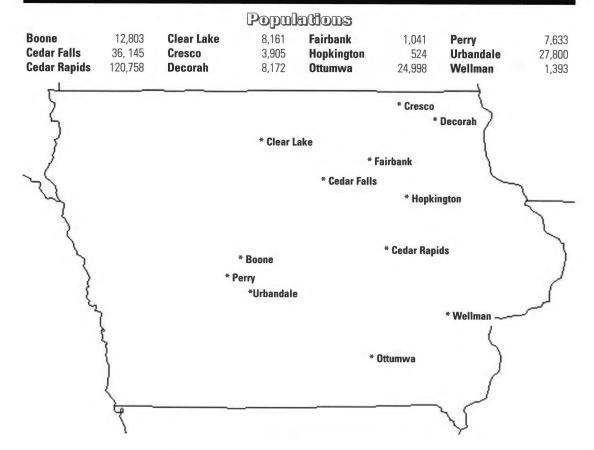
Thomas (17)

Favorite Book: A Desire to Win Favorite Movie: Love and Basketball Favorite Pro Sports Team: Philadelphia

76ers

Favorite Pro Sports Athlete: Allen Iverson I most admire: My brother, Reggie
My best memory in sports is: Scoring
1,000 points in my high school career and making it to the state tournament

All of the players on the 2003-04 women's basketball team are from the state of lowa. The 16 athletes represent 12 different towns, including three from Cedar Falls -- the home of the University of Northern Iowa.







2002-03 Year-In-Review

aving to revamp your entire offense due to key injuries prior to the first tip off of the basketball season probably wouldn't bode well for most teams. Don't tell that to University of Northern lowa women's basketball coach Tony DiCecco. Despite such obstacles, his team managed to complete one of its most successful seasons in school history, culminating in its second ever post-season tournament birth, an invitation to the 2003 Women's National Invitational Tournament.

With a well-fought 58-56 loss to Baylor in the WNIT, the Panthers finished the season at 18-12 and a third-place finish in the Missouri Valley Conference with a 12-6 record. The 18 wins represented a tie for the third most in school history, while the 12 conference wins tied for the most ever by a Panther women's basketball team. UNI's third-place conference finish, which tied the 2000-01 finish, was the fifth consecutive upper division finish for DiCecco's troops.

The Panthers opened the season on the road with a thrilling come-from-behind 74-66 win at UMKC. Down by as many as 12 points midway through the second half, junior Amy Swisher set the Panther comeback in motion as she scored 18 points in the final 12 minutes of play. Continuing on the road, the Panthers met the lowa Hawkeyes for the first time since 1983. After a loss to lowa, UNI headed to Houston, Texas, for the Houston Cougar Invitational over Thanksgiving. Although the Panthers lost to the host Cougars, they rebounded to crush Sam Houston State 88-49. With 64 rebounds in the game, UNI came close to tying the school record (65 vs. Concordia 1/9/81).

The Panthers met #24 lowa State in their home opener on Dec. 8 at the West Gym. In a thrilling contest that saw Panther sophomore Emily Berry light up the Cyclones from beyond the three-point line, going six-of-13, UNI scored a 65-58 win in DiCecco's 100th coaching victory. UNI continued at home with a loss to Missouri, but responded with a win against Arkansas State.

UNI concluded its first home stand of the season with a back-and-forth 69-62 loss to #12 Minnesota two days before Christmas. Although the Panthers had a three-point lead midway through the second half, and senior Katie Miller scored her 1,000th career point, the upset victory eluded UNI. After Christmas, the Panthers began a three-game road trip, winning their final non-conference tilt at Northern Illinois on Dec. 30, 67-52. The team stood at 5-4 heading into 2003 and Missouri Valley Conference play.

On the opening weekend of MVC play, the Panthers traveled to Drake and Creighton, losing both games before returning to Cedar Falls for a home stand against Illinois State, Indiana State and Bradley. In the Drake game, Swisher scored her 1,000th career point and became just the 12th player in UNI history to do so. After dealing Illinois State a 69-55 defeat, the Panthers faced Indiana State in what turned out to be one of the most important games of the season. Coming into the game red hot, the Sycamores ended

up taking a 90-88 win over the Panthers, foiling UNI's shot at a three-way tie for first place in the conference at the end of the year. A determined Panther team concluded the home stand with an 80-64 win over Bradley as part of the MVC Game of the Week, racing out to a 16-4 lead and never looking back.

After a road loss at SMS, the Panthers regrouped and defeated a very athletic Wichita State squad on the road, 78-64, improving their record to 8-8 and 3-4 in the conference. The game saw the first of two great rebounding duels as the conference's leading rebounders squared off. WSU's Angela Buckner and UNI's Alex Cook each had double-doubles as the Panthers handed the Shockers their first home loss of the season. UNI concluded the first half of the conference season with a pair of home wins over Evansville and Southern Illinois, standing at 5-4 after the first round and 10-8 overall.

The second half of the conference season opened as the Panthers headed to Illinois State and conference leader Indiana State. The Panthers posted a 71-59 win over Illinois State before running into a buzz saw at Indiana State. Against the Redbirds, Swisher tallied a career-high 15-of-19 from the field for an impressive career-high 34 points. Swisher's 15 made field goals was the most in the Valley in 2002-03. At Indiana State, the Panthers fell to the red hot-shooting Sycamores as they made 61 percent from the floor in the second half and 56 percent for the game before dropping the final game of the road trip to Bradley.

Reversing the 2001-02 trend of losing games down the stretch, the Panthers built momentum with a winning streak to end the regular season. By rattling off six straight wins, they jumped from sixth in the conference to third. Beginning the streak with an emotional 91-81 win over SMS, the Panther drive continued with a home win over Wichita State, coupled by road wins at Evansville and Southern Illinois, giving UNI a 15-10 record and 10-6 in conference play heading into the final week of the season. With the victory over Evansville, the Panthers posted their fifth consecutive non-losing conference season.

UNI returned home for games against Drake and Creighton to conclude the regular season. Six minutes into the Drake contest, UNI was dealt a serious blow as Miller went down with an ankle injury and did not return. Freshman Sarah Larsen stepped into the mix and posted a career-high 33 minutes at the point guard position. Swisher scored 26 points and the Panthers pulled out an emotional 53-50 win. Two days later, with Miller still out, the Panthers faced an even tougher challenge against co-conference leader Creighton on Senior Day.


Riding on positive emotion from the Drake game, four Panthers scored in double figures as UNI overcame all odds to defeat the Bluejays in a stunning 63-55 upset. Swisher again led the way with 21 points, Cook followed with 15 and senior Katie Sorrell tallied her first career double-double in her final game at the West Gym with 13 points and a career-high 10 rebounds. With the win, the Panthers finished third in the conference alone and concluded the regular sea-

son 17-10 and 12-6 in the Valley.

The Panthers traveled to Des Moines for the 2003 State Farm Missouri Valley Conference Tournament where they were the #3 seed and drew #6 seed Bradley. Although they started out quick, building an early six-point lead, turnovers and missed opportunities throughout the rest of the first half put UNI in a 10-point hole at halftime. That was when Swisher stepped up once again, scoring an amazing 27 points in the second half alone to lead the Panthers to a 72-62 win. Swisher was 14-of-23 from the field and a season-best five-of-nine from beyond the arc. Her 36 points marked a career high and tied for the fourth most in MVC Tournament history.

The following day, UNI faced #2 seed Indiana State and was eliminated from the tournament 83-54, finishing the season at 18-11. The Panthers were then honored with a WNIT bid and they traveled to Waco, Texas, to play Baylor. With Berry out of commission with a foot injury and unavailable for the WNIT, the Panthers again looked to Swisher to lead the way. True to form, Swisher came through with 21 points in what was a nail-biter of a game. Neither UNI nor Baylor had more than a nine-point lead the entire game, but Baylor was able to connect on a last second shot that made the difference in a 58-56 victory for the Lady Bears.

Overall, the Panther performance in 2002-03 was remarkable. With an 18-12 record for the season and 12-6 in the conference, the UNI women's basketball team continued its pattern of accomplishment both on and off the court. For the first time in school history, two different players earned MVC Player of the Week honors (Swisher and Cook) and three players earned first team all-conference honors (Swisher, Miller and Cook). In addition, Miller earned first team Verizon Academic All-District and third team Academic all-America honors. With a strong recruiting class and all but two veteran players returning, the UNI Panthers seem poised for continued success in 2003-04.



2002-03 Results & Leaders



2002-03 Results & Leaders

Record	Overall	Home		Away	Neutral		
All Games	18-12	10-3		6-8	2-1		
Conference	12-6	8-1		4-5	0-0		
Non-Confere	ence 6-6	2-2		2-3	2-1		
Date	Opponent	W	L	Score	Att.	Top Scorer	Top Rebounder
11/22/02	at UMKC	W		74-66	1223	23-Katie Miller	11-Alex Cook
11/26/02	at Iowa		L	68-98	3290	25-Katie Miller	5-Katie Miller
11/29/02	%at Houston		L	74-92	473	26-Katie Miller	7-Cook/King
11/30/02	%vs. Sam Houston State	W		88-49	134	18-Katie Miller	15-Alex Cook
12/8/02	IOWA STATE	W		65-58	1691	22-Katie Miller	13-Alex Cook
12/11/02	MISSOURI		L	77-89	971	22-Amy Swisher	9-Alex Cook
12/13/02	ARKANSAS STATE	W		70-66	592	27-Emily Berry	9-Alex Cook
12/22/02	MINNESOTA		L	62-69	1065	23-Katie Miller	11-Alex Cook
12/30/02	at Northern Illinois	W		67-52	1448	15-Katie Miller	15-Alex Cook
1/2/03	*at Drake		L	65-86	2438	14-Amy Swisher	12-Alex Cook
1/5/03	*at Creighton		L	65-86	2122	18-Katie Miller	7-Cassie Hager
1/9/03	*ILLINOIS STATE	W		69-55	658	18-Alex Cook	14-Alex Cook
1/11/03	*INDIANA STATE		L	88-90	1121	32-Katie Miller	13-Alex Cook
1/19/03	*BRADLEY	W		80-64	1101	16-Alex Cook	15-Alex Cook
1/23/03	*at Southwest Missouri Sta	te	L	51-90	5739	19-Emily Berry	17-Alex Cook
1/26/03	*at Wichita State	W		78-64	1242	22-Alex Cook	12-Alex Cook
1/31/03	*EVANSVILLE	W		74-55	771	28-Katie Miller	18-Alex Cook
2/2/03	*SOUTHERN ILLINOIS	W		83-53	1112	24-Katie Miller	18-Alex Cook
2/7/03	*at Illinois State	W		71-59	469	34-Amy Swisher	11-Alex Cook
2/9/02	*at Indiana State		L	73-101	1950	17-Alex Cook	9-Alex Cook
2/15/02	*at Bradley		L	72-76	891	22-Emily Berry	12-Alex Cook
2/20/03	*SOUTHWEST MISSOURI	ST. W		91-81	982	26-Amy Swisher	17-Alex Cook
2/22/03	*WICHITA STATE	W		77-58	814	20-Katie Miller	19-Alex Cook
2/27/03	*at Evansville	W		72-66	350	27-Amy Swisher	11-Alex Cook
3/1/03	*at Southern Illinois	W		74-69	512	24-Katie Miller	10-Amy Swisher
3/6/03	*DRAKE	W		53-50	1342	26-Amy Swisher	10-Alex Cook
3/8/03	*CREIGHTON	W		63-55	1624	21-Amy Swisher	14-Alex Cook
3/13/03	#vs. Bradley	W		72-62	2718	36-Amy Swisher	12-Alex Cook
3/14/03	#vs. Indiana State		L	54-83	3017	17-Amy Swisher	14-Alex Cook
3/20/03	\$at Baylor		L	56-58	3309	21-Amy Swisher	11-Sarah Larsen

^{*}Missouri Valley Conference game

[%] University of Houston tournament -- Houston, Texas

	Leading Scorer		Leading Rebounder		At	tendance Su	nmary	Double-Doubles in 2001-02
13	Katie Miller	26	Alex Cook	Site	G	Total	Avg/Game	Alex Cook
10	Amy Swisher	1	Katie Miller	Home	13	13,844	1,065	Alex Cook 10 pts., 15 rebs. (12/30 at Northern Illin
4	Alex Cook	- 1	Tara King	Away	14	25,456	1,818	Alex Cook
3	Emily Berry	1	Cassie Hager	Neutral	3	2,852	951	Alex Cook 18 pts., 14 rebs. (1/9 vs. Illinois St
		1	Amy Swisher	Total	30	42,152	1,405	Alex Cook
		1	Sarah Larsen	-				Alex Cook
						cellaneous S		Alex Cook
	Leading Assists		Leading Steals				Houston State (11/30)	Alex Cook
8	Emily Berry	12	Alex Cook				22 at lowa (11/26)	Alex Cook
10	Katie Miller	9	Amy Swisher				vs. Indiana State (1/11)	Alex Cook
7	Sarah Larsen	8	Emily Berry				10 vs. Bradley (3/13)	Alex Cook
5	Amy Swisher	8	Katie Miller				8 at Creighton (1/5)	Alex Cook
3	Alex Cook	6	Sarah Larsen	Largest De	ficit in a W	/in 14 vs.	Arkansas State (12/13)	Amy Swisher
		1	Tara King	Largest Lea	ad Anytime	43 vs. San	Houston State (11/30)	Alex Cook
		1	Katie Sorrell	Largest De	ficit Anytin	ne	41 vs. lowa (11/26)	Alex Cook12 pts., 19 rebs. (2/22 vs. Wichita S
		1	Amy Helle	Most Point	s, First Hal	f47 vs. San	Houston State (11/31)	Alex Cook
		1	Amanda Faas	Fewest Poi	nts, First H	lalf	20 at Baylor (3/20)	Amy Swisher15 pts., 10 rebs. (3/1 at Southern Illii
		1	Rachel Kautzky	Most Point	s, Second	Half	57 vs. SMS (2/20)	Alex Cook
				Fewest Poi	nts, Secon	d Half	25 at SMS (1/23)	Katie Sorrell
				Most Cons	ecutive Wi	ins		Amy Swisher
				Most Cons	ecutive Los	2022		Alex Cook 10 pts., 14 rebs. (3/14 vs. Indiana Si



2002-03 Final Statistics

FINAL STATISTICS

ALL GAMES

RECORD	OVERALL	HOME	AWAY	NEUTRAL
ALL GAMES	18-12	10-3	6-8	2-1
CONFERENCE	12-6	8-1	4-5	0-0
NON-CONFERENCE	6-6	2-2	2-3	2-1

	PLAYER	GP-GS	MIN-AVG	FG-FGA	PCT	3FG-A	PCT	FT-FTA	PCT	OR-DR-TOT	AVG	PF-F0	Α	TO	BLK	ST	PTS-AVG
42	Katie Miller	29-29	1023-35.3	149-435	.343	53-130	.408	158-182	.868	40-78-118	4.1	67-0	82	110	3	22	509-17.6
44	Amy Swisher	30-30	983-32.8	208-485	.429	32-96	.333	70-91	.769	66-119-185	6.2	69-2	63	67	16	38	518-17.3
45	Alex Cook	30-30	1013-33.8	129-278	.464	0-4	.000	87-119	.731	100-260-360	12.0	100-4	55	99	21	42	345-11.5
32	Emily Berry	29-29	980-33.8	87-214	.407	59-153	.386	50-62	.806	18-44-62	2.1	61-2	107	100	5	29	283-9.8
43	Katie Sorrell	30-24	713-23.8	74-145	.510	0-0	.000	62-93	,667	63-95-158	5.3	95-3	7	48	32	10	210-7.0
25	Tara King	4-0	67-16.8	9-24	.375	1-4	.250	8-8	1.000	6-10-16	4.0	14-1	3	6	1	4	27-6.8
11	Sarah Larsen	30-2	544-18.1	30-101	.297	15-48	.312	13-23	.565	33-45-78	2.6	51-0	50	87	5	20	88-2.9
13	Cassie Hager	24-4	244-10.2	22-34	.647	0-1	.000	13-29	.448	26-35-61	2.5	41-0	4	6	23	4	57-2.4
04	Amanda Faas	27-0	172-6.4	13-46	.283	1-13	.077	11-12	.917	5-12-17	0.6	23-0	5	15	2	9	38-1.4
52	Amy Helle	26-2	233-9.0	12-25	.480	0-0	.000	10-22	.455	19-28-47	1.8	34-1	2	13	3	4	34-1.3
24	Rachel Kautzky	10-0	28-2.8	1-7	.143	0-2	.000	1-4	.250	2-3-5	0.5	1-0	2	3	0	1	3-0.3
	TEAM									68-99-167	5.6			6			
	UNI	30	6000	734-1794	.409	161-451	.357	483-645	.749	446-828-1274	42.5	557-13	380	560	111	183	2112-70.4
	Opponents	30	6000	747-1888	.396	138-421	.328	444-626	.709	400-712-1112	37.1	595	355	440	79	311	2076-69.2

 SCORE BY HALVES:
 1st ,
 2nd
 Total

 Opponents
 966
 1146
 2212

 UNI
 993
 1083
 2076

DEADBALL REBOUNDS:Off.Def.TotalOpponents62264UNI92294

CONFERENCE GAMES

RECORD: OVERALL HOME AWAY NEUTRAL CONFERENCE 12-6 8-1 4-5

PLAYER	GP-GS	MIN-AVG	FG-FGA	PCT	3FG-A	PCT	FT-FTA	PCT	OR-DR-TOT	AVG	PF-FO	А	TO	BLK	ST	PTS-AVG
12 Katie Miller	17-17	581-34.2	81-243	.333	32-80	.400	99-111	.892	20-40-60	3.5	39-0	54	55	2	11	293-17.2
14 Amy Swisher	18-18	594-33.0	125-285	.439	20-58	.345	37-48	.771	40-76-116	6.4	39-0	39	45	13	16	207-17.1
45 Alex Cook	18-18	641-35.6	98-196	.500	0-2	.000	65-85	.765	63-170-233	12.9	61-2	35	62	15	24	261-14.5
32 Emily Berry	18-18	620-34.4	54-130	.415	36-91	.396	33-39	.846	11-29-40	2.2	32-1	73	60	4	13	177-9.8
43 Katie Sorrell	18-18	450-25.0	46-101	.455	0-0	.000	36-55	.655	45-59-104	5.8	62-3	6	30	20	7	128-7.1
11 Sarah Larsen	18-1	315-17.5	16-54	.296	7-24	.292	7-14	.500	22-22-44	2.4	29-0	29	45	5	9	46-2.6
13 Cassie Hager	15-0	150-10.0	10-18	.556	0-1	.000	8-14	.571	16-20-36	2.4	24-0	1	3	11	0	28-1.9
52 Amy Helle	15-0	138-9.2	7-13	.538	0-0	.000	7-18	.389	12-13-25	1.7	21-1	1	10	2	2	21-1.4
4 Amanda Faas	17-0	90-5.3	8-26	.308	0-4	.000	7-8	.875	5-5-10	0.6	15-0	2	8	0	4	23-2.4
24 Rachel Kautzky	8-0	21-2.6	0-4	.000	0-2	.000	1-4	.250	1-2-3	0.4	1-0	2	2	0	1	1-0.1
TEAM									41-71-112	6.2			4			
UNI	18	3600	445-1070	.416	95-262	.363	300-396	.758	276-507-783	43.5	324-7	242	324	72	87	1285-71.4
Opponents	18	3600	445-1127	.395	86-253	.340	258-377	.684	231-408-639	35.5	355	193	232	52	187	1234-68.6

 SCORE BY HALVES:
 1st
 2nd
 Total

 UNI
 593
 692
 1285

 Opponents
 578
 656
 1234

DEADBALL REBOUNDS: TotalUNI 59
Opponents 49

2002–03 Surperlatives

-			
	UNI Te	am Highs	
Points	91	at SMS	2/20/03
Field Goals Made	32	vs. Sam Houston State	11/30/02
Field Goal Attempts	77	at Houston	11/29/02
	77	at Iowa	11/26/02
Field Goal Percentage	.501 (26-51)	vs. Bradley	3/13/03
3 Pt. FGs Made	11	at Bradley	2/15/03
	11	vs. Iowa State	12/8/02
3 Pt. FG Attempts	26	at Bradley	2/15/03
3 Pt. FG Percentage	.714 (5-7)	vs. Wichita State	2/22/03
Free Throws Made	35	vs. SMS	2/20/03
Free Throw Attempts	40	at Indiana State	2/9/03
Free Throw Percentage	1.000 (12-12)	at Creighton	1/5/03
Rebounds	64	vs. Sam Houston State	11/30/02
Assists	20	vs. Evansville	1/31/03
Steals	17	vs. Sam Houston State	11/30/02
Blocked Shots	12	at Bradley	2/15/03
Turnovers	29	vs. Sam Houston State	11/30/02
Fouls	26	vs. Arkansas State	12/13/02

	UNIT	eam Lows	
Points	51	at Drake	1/2/03
	51	at SMS	1/23/03
Field Goals Made	18	vs. Arkansas State	12/13/02
	18	at Drake	1/2/03
	18	vs. Indiana State	3/14/03
Field Goal Attempts	45	at Northern Illinois	12/30/02
Field Goal Percentage	.286 (18-63)	at Drake	1/2/03
3 Pt. FGs Made	2	vs. Drake	3/6/03
3 Pt. FG Attempts	7	vs. Wichita State	2/22/03
3 Pt. FG Percentage	.214 (3-14)	vs. Minnesota	12/22/02
Free Throws Made	0	at SMS	1/23/03
Free Throw Attempts	6	at SMS	1/23/03
Free Throw Percentage	.000 (0-6)	at SMS	1/23/03
Rebounds	33	vs. Missouri	12/11/02
Assists	7	at Drake	1/2/03
Steals	0	vs. SMS	2/20/03
Blocked Shots	0	at Baylor	3/20/03
Turnovers	13	at Illinois State	2/7/03
Fouls	12	at Evansville	2/27/03

	U	NI Player	Highs	
Points	36	Amy Swisher	vs. Bradley	3/13/03
Field Goals Made	15	Amy Swisher	at Illinois State	2/7/03
Field Goal Attempts	25	Amy Swisher	vs. Drake	3/6/03
Field Goal Percentage	5-5	Katie Sorrell	at Northern Illinois	12/30/02
3 Pt. FGs Made	6	Emily Berry	at Bradley	2/15/03
3 Pt. FG Attempts	13	Emily Berry	vs. Iowa State	12/8/02
3 Pt. FG Percentage	2-2	Katie Miller	at Baylor	3/20/03
Free Throws Made	15	Katie Miller	vs. SMS	2/20/03
	15	Katie Miller	vs. Arkansas State	12/13/02
Free Throw Attempts	18	Katie Miller	vs. Arkansas State	12/13/02
Free Throw Percentage	10-10	Katie Miller	at Wichita State	1/26/03
Rebounds	19	Alex Cook	vs. Wichita State	2/22/03
Assists	7	Emily Berry	at Southern Illinois	3/1/03
	7	Emily Berry	at Bradley	2/15/03
	7	Emily Berry	at Illinois State	2/7/03
Steals	5	Alex Cook	vs. Bradley	1/19/03
	5	Alex Cook	vs. Minnesota	12/22/02
	5	Amy Swisher	at Houston	11/29/02
Blocked Shots	5	Cassie Hager	vs. Sam Houston State	11/30/02

Turnovers	8	Amy Swisher	at Indiana State	2/9/03
	8	Alex Cook	at Indiana State	2/9/03
	8	Katie Miller	at Drake	1/2/03
	8	Katie Miller	vs. Minnesota	12/22/02

	Opponen	t Team Highs	
Points	101	at Indiana State	2/9/03
Field Goals Made	35	at lowa	11/26/02
	35	at SMS	1/23/03
Field Goal Attempts	77	at lowa	11/26/02
Field Goal Percentage	.565 (35-62)	at SMS	1/23/03
3 Pt. FGs Made	11	at Indiana State	2/9/03
3 Pt. FG Attempts	21	vs. SMS	2/20/03
	21	at Indiana State	2/9/03
	21	at Northern Illinois	12/30/03
3 Pt. FG Percentage	.700 (7-10)	vs. Missouri	12/11/02
Free Throws Made	27	at lowa	11/26/02
Free Throw Attempts	37	at lowa	11/26/02
Free Throw Percentage	1.000 (4-4)	at Evansville	2/27/03
Rebounds	69	at lowa	11/26/02
Assists	23	at lowa	11/26/02
Steals	20	at SMS	1/23/03
Blocked Shots	11	at Bradley	2/15/03
Turnovers	27	vs. Sam Houston State	11/30/03
Fouls	30	vs. Indiana State	1/11/03

	Opponen	it Team Lows	
Points	49	vs. Sam Houston State	11/30/03
Field Goals Made	17	vs. Evansville	1/31/03
Field Goal Attempts	50	vs. Evansville	1/31/03
Field Goal Percentage	.269 (18-67)	vs. Southern Illinois	2/2/03
3 Pt. FGs Made	1	at Drake	1/2/03
3 Pt. FG Attempts	5	at Drake	1/2/03
3 Pt. FG Percentage	.125 (1-8)	vs. Drake	3/6/03
Free Throws Made	3	vs. Creighton	3/8/03
Free Throw Attempts	4	at Evansville	2/27/03
Free Throw Percentage	.333 (3-9)	vs. Creighton	3/8/03
Rebounds	20	vs. Sam Houston State	11/30/02
Assists	3	vs. Wichita State	2/22/03
	3	vs. Creighton	3/8/03
Steals	1	vs. Iowa State	12/8/02
Blocked Shots	0	vs. Iowa State	12/8/02
	0	at Northern Illinois	12/30/02
	0	vs. Indiana State	1/11/03
Turnovers	12	at SMS	1/23/03
Fouls	13	at Evansville	2/27/03



2002–03 Team Game–By–Game Statistics

TEAM	Date	Result	W/L	FG	.PCT	3-PT	.PCT	FT	.PCT	0-D-T	PF	А	TO	BLK	S	
UMKC	11/22	74-66	W	24-52	.462	3-10	.300	23-29	.793	8-26-34	16	9	15	3	5	
at lowa	11/26	68-98	L	26-77	.338	6-16	.375	10-20	.500	14-23-37	25	8	17	8	9	
at Houston	11/29	74-92	L	30-77	.390	5-19	.263	9-11	.818	18-23-41	22	18	20	2	15	
vs. Sam Houston State	11/30	88-49	W	32-73	.438	6-17	.353	18-22	.818	28-36-64	18	18	29	9	17	
Iowa State	12/8	65-58	W	21-62	.339	11-25	.440	12-14	.857	16-28-44	15	12	16	1	7	
Missouri	12/11	77-89	L	30-62	.484	4-10	.400	13-22	.591	15-18-33	25	10	19	3	4	
Arkansas State	12/13	70-66	W	18-60	.300	7-18	.389	27-35	.771	17-22-39	26	10	17	3	9	
Minnesota	12/22	62-69	L	23-61	.377	3-14	.214	13-16	.812	13-23-36	17	8	20	2	11	
at Northern Illinois	12/30	67-52	W	22-45	.489	6-14	.429	17-24	.708	8-32-40	14	14	26	3	7	
at Drake	1/2	51-62	L	18-63	.286	3-10	.300	12-18	.667	18-25-43	18	7	21	8	8	
at Creighton	1/5	65-86	L	24-70	.343	5-15	.333	12-12	1.000	21-20-41	12	15	19	4	8	
Illinois State	1/9	69-55	W	27-61	.443	3-14	.214	12-16	.750	18-32-50	12	10	18	4	3	
Indiana State	1/11	88-90	L	27-56	.482	6-13	.462	28-33	.848	12-26-38	20	16	18	4	1	
Bradley	1/19	80-64	W	28-62	.452	4-17	.235	20-28	.714	18-30-48	23	14	17	3	8	
at SMS	1/23	51-90	L	22-54	.407	7-19	.368	0-6	.000	10-25-35	20	14	28	3	5	
at Wichita State	1/26	78-64	W	25-54	.463	5-14	.357	23-25	.920	9-31-40	25	16	16	1	2	
Evansville	1/31	74-55	W	29-67	.433	10-20	.500	6-17	.353	18-28-46	17	20	20	1	8	
Southern Illinois	2/2	83-53	W	29-67	.433	6-18	.333	19-30	.633	14-43-57	18	17	14	4	8	
at Illinois State	2/7	71-59	W	26-60	.433	4-13	.308	15-19	.789	14-22-36	18	13	13	7	6	
at Indiana State	2/9	73-101	L	20-54	.370	4-16	.250	29-40	.725	19-24-43	23	9	25	3	2	
at Bradley	2/15	72-76	L	23-69	.332	11-26	.423	15-21	.714	24-25-49	19	18	17	12	7	
SMS	2/20	91-81	W	26-55	.473	4-13	.308	35-37	.946	14-29-43	21	14	13	4	0	
Wichita State	2/22	77-58	W	27-53	.509	5-7	.714	18-25	.720	8-37-45	22	13	15	3	2	
at Evansville	2/27 °	72-66	W	27-57	.474	6-15	.400	12-14	.857	12-23-35	12	15	16	2	7	
at Southern Illinois	3/1	74-69	W	25-54	.463	7-13	.538	17-18	.944	14-29-43	15	14	21	3	6	
Drake	3/6	53-50	W	21-58	.362	2-8	.250	9-15	.600	17-25-42	16	9	16	3	3	
Creighton	3/8	63-55	W	21-56	.375	3-11	.273	18-22	.818	16-33-49	13	8	17	3	3	
vs. Bradley	3/13	72-62	W	26-51	.510	6-14	.429	14-22	.636	8-33-41	15	12	18	1	5	
vs. Indiana State	3/14	54-83	L	18-55	.327	6-23	.261	12-17	.706	17-23-40	21	11	21	4	4	
at Baylor	3/20	56-58	L	19-49	.388	3-9	.333	15-17	.882	8-34-42	19	8	18	0	3	
								POR	JE1/J	T .						

at UMKC 11/22 74-66 W 27-62 .435 7-20 .350 5-7 .714 8-22-30 23 20 14 1 7 7 at lowa 11/26 68-98 L 34-77 .442 3-14 .214 27-37 .730 26-43-69 20 23 25 6 13 at Houston 11/29 74-92 L 32-70 .457 3-15 .200 25-31 .806 18-31-49 14 17 24 3 15 vs. Sam Houston State 11/30 88-49 W 18-56 .321 4-15 .267 9-14 .643 4-16-20 19 12 27 1 8 lowa State 12/8 65-58 W 24-55 .436 2-13 .154 8-12 .667 6-26-32 16 14 12 0 1 1 Missouri 12/11 77-99 L 30-55 .545 7-10 .700 22-27 .815 9-22-31 24 10 16 2 13 Arkansas State 12/13 70-66 W 20-66 .303 6-12 .500 20-27 .741 .26-30-56 30 8 24 2 8 Minnesota 12/22 62-69 L 26-55 .473 4-9 .444 13-20 .650 13-27-38 20 12 20 2 10 at Northern Illinois 12/30 67-52 W 20-69 .290 5-21 .238 7-8 .875 18-17-35 20 11 18 0 13 at Drake 1/5 .65-86 L 34-71 .479 8-18 .444 10-13 .769 19-25-44 16 11 17 5 12 Illinois State 1/9 69-55 W 21-62 .339 5-15 .333 8-12 .667 9-20-29 20 9 10 1 1 12 Indiana State 1/11 88-90 L 30-68 .338 2-10 .200 16-27 .593 21-19-40 23 11 18 3 11 at SMS 1/23 51-90 L 35-63 .562 .565 5-13 .385 16-23 .652 8-25-33 12 19 10 2 20 2 10 At Wichita State 1/26 78-64 W 18-63 .268 .338 2-10 .200 16-27 .593 21-19-40 23 11 18 3 11 at SMS 1/23 51-90 L 35-63 .565 5-17 .294 12-19 .300 16-27 .259 .600 16-27 .259 .200 19-22 .500 10 2 7 7 15 10 0 10 2 7 8-20 .200 10 10 10 10 10 10 10 10 10 10 10 10 1											_						
at lowa 11/26 68-98 L 34-77 .442 3-14 .214 27-37 .730 26-43-69 20 23 25 6 13 at Houston 11/29 74-92 L 32-70 .457 3-15 .200 25-31 .806 18-31-49 14 17 24 3 15 vs. Sam Houston State 11/30 88-49 W 18-56 .321 4-15 .267 9-14 .643 4-16-20 19 12 27 1 8 lowa State 12/8 65-58 W 24-55 .436 2-13 .154 8-12 .667 6-26-32 16 14 12 0 1 Missouri 12/11 77-89 L 30-55 .545 7-10 .700 22-27 .815 9-22-31 24 10 16 2 13 Arkansas State 12/13 70-66 W 20-66 .303 6-12 .500 20-27 .741 26-30-56 30 8 24 2 8 Minnesota 12/22 62-69 L 26-55 .473 4-9 .444 13-20 .650 13-27-38 20 12 20 2 10 at Northern Illinois 12/30 67-52 W 20-69 .290 5-21 .238 7-8 .875 18-17-35 20 11 18 0 13 at Drake 1/2 51-62 L 22-60 .367 1-5 .200 17-25 .680 16-30-46 20 13 18 7 15 at Creighton 1/5 65-86 L 34-71 .479 8-18 .444 10-13 .769 19-25-44 16 11 17 5 12 lndiana State 1/11 88-90 L 30-68 .441 8-18 .444 22-25 .880 15-20-35 27 11 10 0 10 Bradley 1/19 80-64 W 23-68 .338 2-10 .200 16-27 .593 21-19-40 23 11 18 3 11 at SMS 1/23 51-90 L 35-62 .565 5-13 .385 1-80 .200 19-26 .840 7-26-33 17 5 19 10 2 20 at Wichita State 1/31 74-55 W 18-67 .269 5-17 .294 12-19 .632 8-30-38 20 7 15 19 10 2 20 at Wichita State 2/7 71-59 W 19-53 .358 2-8 .250 19-26 .731 14-23-37 17 9 18 4 6 6 at Indiana State 2/7 77-59 W 19-53 .358 2-8 .250 19-26 .731 14-23-37 17 9 18 4 6 6 at Indiana State 2/7 77-56 L 28-70 .400 .38 .375 17-27 .630 21-27-48 18 15 11 11 2 SMS 2/20 91-11 L 35-63 .556 .315 .771 .791 8 .90 .90 .90 .90 .90 .90 .90 .90 .90 .90	TEAM	Date	Result	W/L	FG-A	.PCT	3-PT	.PCT	FT	.PCT	0-D-T	PF	Α	TO	BLK	S	
at Houston 11/29 74-92 L 32-70 .457 3-15 .200 25-31 .806 18-31-49 14 17 24 3 15 vs. Sam Houston State 11/30 88-49 W 18-56 .321 4-15 .267 9-14 .643 4-16-20 19 12 .27 1 8 lowa State 12/8 65-58 W 24-55 .436 2-13 .154 8-12 .667 6-26-32 16 14 12 0 1 1	at UMKC	11/22	74-66	W	27-62	.435	7-20	.350	5-7	.714	8-22-30	23	20	14	1	7	
vs. Sam Houston State 11/30 88-49 W 18-56 .321 4-15 .267 9-14 .643 4-16-20 19 12 27 1 8 lows State 12/8 65-58 W 24-55 .436 2-13 .154 8-12 .667 6-26-32 16 14 12 0 1 1	at lowa	11/26	68-98	L	34-77	.442	3-14	.214	27-37	.730	26-43-69	20	23	25	6		
lowa State 12/8 65-58 W 24-55 A36 2-13 .154 8-12 .667 6-26-32 16 14 12 0 1 Missouri 12/11 77-89 L 30-55 .545 7-10 .700 22-27 .815 9-22-31 24 10 16 2 13 Arkansas State 12/13 70-66 W 20-66 .303 6-12 .500 20-27 .741 26-30-56 30 8 24 2 8 Minnesota 12/22 62-69 L 26-55 .473 4-9 .444 13-20 .650 13-27-38 20 12 20 2 10 at Northern Illinois 12/30 67-52 W 20-69 290 5-21 .238 7-8 .875 18-17-35 20 11 18 0 13 at Drake 1/2 51-62 L 22-60 .367 1-5 .200	at Houston	11/29	74-92	L	32-70	.457	3-15	.200	25-31	.806	18-31-49	14	17	24	3	15	
Missouri 12/11 77-89 L 30-55 .545 7-10 .700 22-27 .815 9-22-31 24 10 16 2 13 Arkansas State 12/13 70-66 W 20-65 .433 6-12 .500 20-27 .741 26-30-56 30 8 24 2 8 Minnesota 12/22 62-69 L 26-55 .473 4-9 .444 13-20 .650 13-27-38 20 12 20 2 10 at Northern Illinois 1/2 51-62 L 26-69 .290 5-21 .238 7-8 .875 18-17-35 20 11 18 0 13 at 7 15 at Creighton 1/5 65-86 L 34-71 .479 8-18 .444 10-13 .769 19-25-44 16 11 17 5 12 Illinois State 1/19 80-65 W 21-62 .338 2	vs. Sam Houston State	11/30	88-49	W	18-56	.321	4-15	.267	9-14	.643	4-16-20	19	12	27	1	8	
Arkansas State 12/13 70-66 W 20-66 .303 6-12 .500 20-27 .741 26-30-56 30 8 24 2 8 Minnesota 12/22 62-69 L 26-55 .473 4-9 .444 13-20 .650 13-27-38 20 12 20 2 10 at Drake 1/2 51-62 L 22-60 .367 1-5 .200 17-25 .680 16-30-46 20 13 18 7 15 at Creighton 1/5 65-86 L 34-71 .479 8-18 .444 10-13 .769 19-25-44 16 11 17 5 12 Illinois State 1/9 69-55 W 21-62 .339 5-15 .333 8-12 .667 9-20-29 20 9 10 1 12 Ildiana State 1/11 88-90 L 30-68 .441 8-18 .444 22-25 .880 15-20-35 27 11 10 0 10	Iowa State		65-58	W	24-55	.436	2-13	.154	8-12	.667	6-26-32	16	14	12	0	1	
Minnesota 12/22 62-69 L 26-55 .473 4-9 .444 13-20 .650 13-27-38 20 12 20 2 10 at Northern Illinois 12/30 67-52 W 20-69 .290 5-21 .238 7-8 .875 18-17-35 20 11 18 0 13 at Drake 1/2 51-62 L 22-60 .367 1-5 .200 17-25 .680 16-30-46 20 13 18 7 15 at Creighton 1/5 65-86 L 34-71 .479 8-18 .444 10-13 .769 19-25-44 16 11 17 5 12 Illinois State 1/9 69-55 W 21-62 .339 5-15 .333 8-12 .667 9-20-29 20 9 10 1 12 Indiana State 1/11 88-90 L 30-68 .441 8-18 .444 </td <td>Missouri</td> <td>12/11</td> <td>77-89</td> <td>L</td> <td>30-55</td> <td>.545</td> <td>7-10</td> <td>.700</td> <td>22-27</td> <td>.815</td> <td>9-22-31</td> <td>24</td> <td>10</td> <td>16</td> <td>2</td> <td>13</td> <td></td>	Missouri	12/11	77-89	L	30-55	.545	7-10	.700	22-27	.815	9-22-31	24	10	16	2	13	
at Northern Illinois 12/30 67-52 W 20-69 .290 5-21 .238 7-8 .875 18-17-35 20 11 18 0 13 at Drake 1/2 51-62 L 22-60 .367 1-5 .200 17-25 .680 16-30-46 20 13 18 7 15 at Creighton 1/5 65-86 L 34-71 .479 8-18 .444 10-13 .769 19-25-44 16 11 17 5 12 Illinois State 1/9 69-55 W 21-62 .339 5-15 .333 8-12 .667 9-20-29 20 9 10 1 12 Illindiana State 1/11 88-90 L 30-68 .441 8-18 .444 22-25 .880 15-20-35 27 11 10 0 10 Bradley 1/19 80-64 W 23-68 .338 2-10 .200 16-27 .593 21-19-40 23 11 18 3 11 at SMS 1/23 51-90 L 35-62 .565 5-13 .385 15-23 .652 8-25-33 12 19 10 2 20 at Wichita State 1/26 78-64 W 18-63 .286 3-18 .167 25-34 .735 17-21-38 23 7 10 2 7 Evansville 1/31 74-55 W 17-50 .340 2-10 .200 19-22 .864 7-26-33 17 5 19 1 9 Southern Illinois 2/2 83-53 W 18-67 .269 5-17 .294 12-19 .632 8-30-38 20 7 15 1 10 at Illinois State 2/7 71-59 W 19-53 .358 2-8 .250 19-26 .731 14-23-37 17 9 18 4 6 at Indiana State 2/9 73-101 L 35-63 .556 11-21 .524 20-29 .690 7-20-27 26 20 10 2 15 at Bradley 2/15 72-76 L 28-70 .400 3-8 .375 17-27 .630 21-27-48 18 15 11 11 12 SMS 2/20 91-81 W 28-65 .431 7-21 .333 18-28 .643 14-17-31 26 7 7 2 8 Wichita State 2/27 72-56 W 27-57 .474 8-17 .471 4-4 1.000 7-20-27 13 20 17 3 7 at Evansville 2/27 72-66 W 27-57 .474 8-17 .471 4-4 1.000 7-20-27 13 20 17 3 7 at Evansville 3/4 54-83 L 26-60 .433 7-16 .438 24-32 .750 16-24-40 18 10 9 1 15	Arkansas State	12/13	70-66	W	20-66	.303	6-12	.500	20-27	.741	26-30-56	30	8	24	2	8	
at Drake 1/2 51-62 L 22-60 .367 1-5 .200 17-25 .680 16-30-46 20 13 18 7 15 at Creighton 1/5 65-86 L 34-71 .479 8-18 .444 10-13 .769 19-25-44 16 11 17 5 12 Illinois State 1/9 69-55 W 21-62 .339 5-15 .333 8-12 .667 9-20-29 20 9 10 1 12 Indiana State 1/11 88-90 L 30-68 .441 8-18 .444 22-25 .880 15-20-35 27 11 10 0 10 Bradley 1/19 80-64 W 23-68 .338 2-10 .200 16-27 .593 21-19-40 23 11 18 3 11 at SMS 1/23 51-90 L 35-62 .565 5-13 .385 15-23 .652 8-25-33 12 19 10 2 20 at Wichita State 1/26 78-64 W 18-63 .286 3-18 .167 25-34 .735 17-21-38 23 7 10 2 7 Evansville 1/31 74-55 W 17-50 .340 2-10 .200 19-22 .864 7-26-33 17 5 19 1 9 Southern Illinois State 2/7 71-59 W 19-53 .358 2-8 .250 19-26 .731 14-23-37 17 9 18 4 6 at Indiana State 2/9 73-101 L 35-63 .556 11-21 .524 20-29 .690 7-20-27 26 20 10 2 15 at Bradley 2/15 72-76 L 28-70 .400 3-8 .375 17-27 .630 21-27-48 18 15 11 11 12 SMS 2/20 91-81 W 28-65 .431 7-21 .333 18-28 .643 14-17-31 26 7 7 2 8 Wichita State 2/27 72-66 W 27-57 .474 8-17 .471 4-4 1.000 7-20-27 13 20 17 3 7 at Evansville 2/27 72-66 W 27-57 .474 8-17 .471 4-4 1.000 7-20-27 13 20 17 3 7 at Evansville 2/27 72-66 W 27-57 .474 8-17 .471 4-4 1.000 7-20-27 13 20 17 3 7 at Evansville 2/27 72-66 W 27-57 .474 8-17 .471 4-4 1.000 7-20-27 13 20 17 3 7 at Evansville 3/6 53-50 W 24-62 .387 4-17 .235 3-9 .333 11-23-34 21 11 11 3 8 w. s. Bradley 3/13 72-62 W 25-68 .368 2-12 .167 10-12 .833 11-23-34 21 11 11 3 8 w. s. Bradley 3/13 72-62 W 25-68 .368 2-12 .167 10-12 .833 11-23-34 21 11 11 3 8 w. s. Bradley 3/13 72-62 W 25-68 .368 2-12 .167 10-12 .833 11-23-34 21 11 11 3 8 w. s. Bradley 3/13 72-62 W 25-68 .368 2-12 .167 10-12 .833 11-23-34 21 11 11 3 8 w. s. Bradley 3/14 54-83 L 26-60 .433 7-16 .438 24-32 .750 16-24-40 18 10 9 1 15	Minnesota	12/22	62-69	L	26-55	.473	4-9	.444	13-20	.650	13-27-38	20	12	20	2	10	
at Creighton 1/5 65-86 L 34-71 .479 8-18 .444 10-13 .769 19-25-44 16 11 17 5 12 Illinois State 1/9 69-55 W 21-62 .339 5-15 .333 8-12 .667 9-20-29 20 9 10 1 12 Indiana State 1/11 88-90 L 30-68 .441 8-18 .444 22-25 .880 15-20-35 27 11 10 0 10 Bradley 1/19 80-64 W 23-68 .338 2-10 .200 16-27 .593 21-19-40 23 11 18 3 11 at SMS 1/23 51-90 L 35-62 .565 5-13 .385 15-23 .652 8-25-33 12 19 10 2 20 at Wichita State 1/26 78-64 W 18-63 .286 3-18 .167 25-34 .735 17-21-38 23 7 10 2 7 Evansville 1/31 74-55 W 17-50 .340 2-10 .200 19-22 .864 7-26-33 17 5 19 1 9 Southern Illinois State 2/7 71-59 W 19-53 .358 2-8 .250 19-26 .731 14-23-37 17 9 18 4 6 at Indiana State 2/9 73-101 L 35-63 .556 11-21 .524 20-29 .690 7-20-27 26 20 10 2 15 at Bradley 2/15 72-76 L 28-70 .400 3-8 .375 17-27 .630 21-27-48 18 15 11 11 12 SMS 2/20 91-81 W 28-65 .431 7-21 .333 18-28 .643 14-17-31 26 7 7 2 8 Wichita State 2/27 77-58 W 19-63 .302 4-13 .308 16-30 .533 15-21-36 .21 3 9 1 7 at Evansville 2/27 72-66 W 27-57 .474 8-17 .471 4-4 1.000 7-20-27 13 20 17 3 7 at Evansville 2/27 72-66 W 27-57 .474 8-17 .471 4-4 1.000 7-20-27 13 20 3 9 1 8 W S. Bradley 3/13 72-62 W 25-68 .368 2-12 .167 10-12 .833 11-23-34 21 11 11 3 8 w s. Indiana State 3/14 54-83 L 26-60 .433 7-16 .438 24-32 .750 16-24-40 18 10 9 1 15	at Northern Illinois	12/30	67-52	W	20-69	.290	5-21	.238	7-8	.875	18-17-35	20	11	18	0	13	
Illinois State	at Drake	1/2	51-62	L	22-60	.367	1-5	.200	17-25	.680	16-30-46	20	13	18	7	15	
Indiana State 1/11 88-90 L 30-68 .441 8-18 .444 22-25 .880 15-20-35 27 11 10 0 10 Bradley 1/19 80-64 W 23-68 .338 2-10 .200 16-27 .593 21-19-40 23 11 18 3 11 at SMS 1/23 51-90 L 35-62 .565 5-13 .385 15-23 .652 8-25-33 12 19 10 2 20 at Wichita State 1/26 78-64 W 18-63 .286 3-18 .167 25-34 .735 17-21-38 23 7 10 2 7 Evansville 1/31 74-55 W 17-50 .340 2-10 .200 19-22 .864 7-26-33 17 5 19 1 9 Southern Illinois 2/2 83-53 W 18-67 .269 5-17 .294 12-19 .632 8-30-38 20 7 15 1 10 at Illinois State 2/7 71-59 W 19-53 .358 2-8 .250 19-26 .731 14-23-37 17 9 18 4 6 at Indiana State 2/9 73-101 L 35-63 .556 11-21 .524 20-29 .690 7-20-27 26 20 10 2 15 at Bradley 2/15 72-76 L 28-70 .400 3-8 .375 17-27 .630 21-27-48 18 15 11 11 12 SMS 2/20 91-81 W 28-65 .431 7-21 .333 18-28 .643 14-17-31 26 7 7 2 8 Wichita State 2/27 77-58 W 19-63 .302 4-13 .308 16-30 .533 15-21-36 21 3 9 1 7 at Evansville 2/27 72-66 W 27-57 .474 8-17 .471 4-4 1.000 7-20-27 13 20 17 3 7 at Southern Illinois 3/1 74-69 W 26-70 .371 7-16 .438 10-13 .769 16-16-32 18 14 12 3 14 Creighton 3/8 63-55 W 24-62 .387 4-17 .235 3-9 .333 9-22-31 20 3 9 1 8 vs. Bradley 3/13 72-62 W 25-68 .368 2-12 .167 10-12 .833 11-23-34 21 11 11 3 8 vs. Indiana State 3/14 54-83 L 26-60 .433 7-16 .438 24-32 .750 16-24-40 18 10 9 1 15	at Creighton	1/5	65-86	L	34-71	.479	8-18	.444	10-13	.769	19-25-44	16	11	17	5	12	
Bradley 1/19 80-64 W 23-68 .338 2-10 .200 16-27 .593 21-19-40 23 11 18 3 11 at SMS 1/23 51-90 L 35-62 .565 5-13 .385 15-23 .652 8-25-33 12 19 10 2 20 at Wichita State 1/26 78-64 W 18-63 .286 3-18 .167 25-34 .735 17-21-38 23 7 10 2 7 Evansville 1/31 74-55 W 17-50 .340 2-10 .200 19-22 .864 7-26-33 17 5 19 1 9 Southern Illinois 2/2 83-53 W 18-67 .269 5-17 .294 12-19 .632 8-30-38 20 7 15 1 10 at Illinois State 2/7 71-59 W 19-53 .358 2-8 .250 19-26 .731 14-23-37 17 9 18 4 6 at Indiana State 2/9 73-101 L 35-63 .556 11-21 .524 20-29 .690 7-20-27 26 20 10 2 15 at Bradley 2/15 72-76 L 28-70 .400 3-8 .375 17-27 .630 21-27-48 18 15 11 11 12 SMS 2/20 91-81 W 28-65 .431 7-21 .333 18-28 .643 14-17-31 26 7 7 2 8 Wichita State 2/27 77-58 W 19-63 .302 4-13 .308 16-30 .533 15-21-36 21 3 9 1 7 at Evansville 2/27 72-66 W 27-57 .474 8-17 .471 4-4 1.000 7-20-27 13 20 17 3 7 at Southern Illinois 3/1 74-69 W 26-70 .371 7-16 .438 10-13 .769 16-6-32 18 14 12 3 14 Creighton 3/8 63-55 W 24-62 .387 4-17 .235 3-9 .333 9-22-31 20 3 9 1 8 vs. Bradley 3/13 72-62 W 25-68 .368 2-12 .167 10-12 .833 11-23-34 21 11 11 3 8 vs. Indiana State 3/14 54-83 L 26-60 .433 7-16 .438 24-32 .750 16-24-40 18 10 9 1 15	Illinois State	1/9	69-55	W	21-62	.339	5-15	.333	8-12	.667	9-20-29	20	9	10	1	12	
at SMS 1/23 51-90 L 35-62 .565 5-13 .385 15-23 .652 8-25-33 12 19 10 2 20 at Wichita State 1/26 78-64 W 18-63 .286 3-18 .167 25-34 .735 17-21-38 23 7 10 2 7 Evansville 1/31 74-55 W 17-50 .340 2-10 .200 19-22 .864 7-26-33 17 5 19 1 9 Southern Illinois 2/2 83-53 W 18-67 .269 5-17 .294 12-19 .632 8-30-38 20 7 15 1 10 at Illinois State 2/7 71-59 W 19-53 .358 2-8 .250 19-26 .731 14-23-37 17 9 18 4 6 at Indiana State 2/9 73-101 L 35-63 .556 11-21 .524 20-29 .690 7-20-27 26 20 10 2 15 at Bradley 2/15 72-76 L 28-70 .400 3-8 .375 17-27 .630 21-27-48 18 15 11 11 12 SMS 2/20 91-81 W 28-65 .431 7-21 .333 18-28 .643 14-17-31 26 7 7 2 8 Wichita State 2/27 77-58 W 19-63 .302 4-13 .308 16-30 .533 15-21-36 21 3 9 1 7 at Southern Illinois 3/1 74-69 W 26-70 .371 7-16 .438 10-13 .769 16-6-32 18 14 12 3 14 Drake 3/6 53-50 W 21-53 .396 1-8 .125 7-11 .636 8-26-34 18 9 12 3 4 Creighton 3/8 63-55 W 24-62 .387 4-17 .235 3-9 .333 9-22-31 20 3 9 1 8 vs. Bradley 3/13 72-62 W 25-68 .368 2-12 .167 10-12 .833 11-23-34 21 11 11 3 8 vs. Indiana State 3/14 54-83 L 26-60 .433 7-16 .438 24-32 .750 16-24-40 18 10 9 1 15	Indiana State	1/11	88-90	L	30-68	.441	8-18	.444	22-25	.880	15-20-35	27	11	10	0	10	
at Wichita State	Bradley	1/19	80-64	W	23-68	.338	2-10	.200	16-27	.593	21-19-40	23	11	18	3	11	
Evansville 1/31 74-55 W 17-50 340 2-10 200 19-22 864 7-26-33 17 5 19 1 9 Southern Illinois 2/2 83-53 W 18-67 .269 5-17 .294 12-19 .632 8-30-38 20 7 15 1 10 at Illinois State 2/7 71-59 W 19-53 .358 2-8 .250 19-26 .731 14-23-37 17 9 18 4 6 at Indiana State 2/9 73-101 L 35-63 .556 11-21 .524 20-29 .690 7-20-27 26 20 10 2 15 at Bradley 2/15 72-76 L 28-70 .400 3-8 .375 17-27 .630 21-27-48 18 15 11 11 12 SMS 2/20 91-81 W 28-65 .431 7-21 .333 18-28 .643 14-17-31 26 7 7 2 8 Wichita State 2/22 77-58 W 19-63 .302 4-13 .308 16-30 .533 15-21-36 21 3 9 1 7 at Evansville 2/27 72-66 W 27-57 .474 8-17 .471 4-4 1.000 7-20-27 13 20 17 3 7 at Southern Illinois 3/1 74-69 W 26-70 .371 7-16 .438 10-13 .769 16-16-32 18 14 12 3 14 Drake 3/6 53-50 W 21-53 .396 1-8 .125 7-11 .636 8-26-34 18 9 12 3 4 Creighton 3/8 63-55 W 24-62 .387 4-17 .235 3-9 .333 9-22-31 20 3 9 1 8 vs. Bradley 3/13 72-62 W 25-68 .368 2-12 .167 10-12 .833 11-23-34 21 11 11 3 8 vs. Indiana State 3/14 54-83 L 26-60 .433 7-16 .438 24-32 .750 16-24-40 18 10 9 1 15	at SMS	1/23	51-90	L	35-62	.565	5-13	.385	15-23	.652	8-25-33	12	19	10	2	20	
Southern Illinois 2/2 83-53 W 18-67 .269 5-17 .294 12-19 .632 8-30-38 20 7 15 1 10 at Illinois State 2/7 71-59 W 19-53 .358 2-8 .250 19-26 .731 14-23-37 17 9 18 4 6 at Indiana State 2/9 73-101 L 35-63 .556 11-21 .524 20-29 .690 7-20-27 26 20 10 2 15 at Bradley 2/15 72-76 L 28-70 .400 3-8 .375 17-27 .630 21-27-48 18 15 11 11 12 SMS 2/20 91-81 W 28-65 .431 7-21 .333 18-28 .643 14-17-31 26 7 7 2 8 Wichita State 2/22 77-58 W 19-63 .302 4-13 .308 <td>at Wichita State</td> <td>1/26</td> <td>78-64</td> <td>W</td> <td>18-63</td> <td>.286</td> <td>3-18</td> <td>.167</td> <td>25-34</td> <td>.735</td> <td>17-21-38</td> <td>23</td> <td>7</td> <td>10</td> <td>2</td> <td>7</td> <td></td>	at Wichita State	1/26	78-64	W	18-63	.286	3-18	.167	25-34	.735	17-21-38	23	7	10	2	7	
at Illinois State 2/7 71-59 W 19-53 .358 2-8 .250 19-26 .731 14-23-37 17 9 18 4 6 at Indiana State 2/9 73-101 L 35-63 .556 11-21 .524 20-29 .690 7-20-27 26 20 10 2 15 at Bradley 2/15 72-76 L 28-70 .400 3-8 .375 17-27 .630 21-27-48 18 15 11 11 12 SMS 2/20 91-81 W 28-65 .431 7-21 .333 18-28 .643 14-17-31 26 7 7 2 8 Wichita State 2/22 77-58 W 19-63 .302 4-13 .308 16-30 .533 15-21-36 21 3 9 1 7 at Evansville 2/27 72-66 W 27-57 .474 8-17 .471 4-4 1.000 7-20-27 13 20 17 3 7 at Southern Illinois 3/1 74-69 W 26-70 .371 7-16 .438 10-13 .769 16-16-32 18 14 12 3 14 Drake 3/6 53-50 W 21-53 .396 1-8 .125 7-11 .636 8-26-34 18 9 12 3 4 Creighton 3/8 63-55 W 24-62 .387 4-17 .235 3-9 .333 9-22-31 20 3 9 1 8 vs. Bradley 3/13 72-62 W 25-68 .368 2-12 .167 10-12 .833 11-23-34 21 11 11 3 8 vs. Indiana State 3/14 54-83 L 26-60 .433 7-16 .438 24-32 .750 16-24-40 18 10 9 1 15	Evansville	1/31	74-55	W	17-50	.340	2-10	.200	19-22	.864	7-26-33	17	5	19	1	9	
at Indiana State 2/9 73-101 L 35-63 .556 11-21 .524 20-29 .690 7-20-27 26 20 10 2 15 at Bradley 2/15 72-76 L 28-70 .400 3-8 .375 17-27 .630 21-27-48 18 15 11 11 12 SMS 2/20 91-81 W 28-65 .431 7-21 .333 18-28 .643 14-17-31 26 7 7 2 8 Wichita State 2/22 77-58 W 19-63 .302 4-13 .308 16-30 .533 15-21-36 21 3 9 1 7 at Evansville 2/27 72-66 W 27-57 .474 8-17 .471 4-4 1.000 7-20-27 13 20 17 3 7 at Southern Illinois 3/1 74-69 W 26-70 .371 7-16 .438 10-13 .769 16-16-32 18 14 12 3 14 Drake 3/6 53-50 W 21-53 .396 1-8 .125 7-11 .636 8-26-34 18 9 12 3 4 Creighton 3/8 63-55 W 24-62 .387 4-17 .235 3-9 .333 9-22-31 20 3 9 1 8 vs. Bradley 3/13 72-62 W 25-68 .368 2-12 .167 10-12 .833 11-23-34 21 11 11 3 8 vs. Indiana State 3/14 54-83 L 26-60 .433 7-16 .438 24-32 .750 16-24-40 18 10 9 1 15	Southern Illinois	2/2	83-53	W	18-67	.269	5-17	.294	12-19	.632	8-30-38	20	7	15	1	10	
at Bradley 2/15 72-76 L 28-70 .400 3-8 .375 17-27 .630 21-27-48 18 15 11 11 12 SMS 2/20 91-81 W 28-65 .431 7-21 .333 18-28 .643 14-17-31 26 7 7 2 8 Wichita State 2/22 77-58 W 19-63 .302 4-13 .308 16-30 .533 15-21-36 21 3 9 1 7 at Evansville 2/27 72-66 W 27-57 .474 8-17 .471 4-4 1.000 7-20-27 13 20 17 3 7 at Southern Illinois 3/1 74-69 W 26-70 .371 7-16 .438 10-13 .769 16-16-32 18 14 12 3 14 Drake 3/6 53-50 W 21-53 .396 1-8 .125 7-11 .636 8-26-34 18 9 12 3 4 Creighton 3/8 63-55 W 24-62 .387 4-17 .235 3-9 .333 9-22-31 20 3 9 1 8 vs. Bradley 3/13 72-62 W 25-68 .368 2-12 .167 10-12 .833 11-23-34 21 11 11 3 8 vs. Indiana State 3/14 54-83 L 26-60 .433 7-16 .438 24-32 .750 16-24-40 18 10 9 1 15	at Illinois State	2/7	71-59	W	19-53	.358	2-8	.250	19-26	.731	14-23-37	17	9	18	4	6	
SMS 2/20 91-81 W 28-65 .431 7-21 .333 18-28 .643 14-17-31 26 7 7 2 8 Wichita State 2/22 77-58 W 19-63 .302 4-13 .308 16-30 .533 15-21-36 21 3 9 1 7 at Evansville 2/27 72-66 W 27-57 .474 8-17 .471 4-4 1.000 7-20-27 13 20 17 3 7 at Southern Illinois 3/1 74-69 W 26-70 .371 7-16 .438 10-13 .769 16-16-32 18 14 12 3 14 Drake 3/6 53-50 W 21-53 .396 1-8 .125 7-11 .636 8-26-34 18 9 12 3 4 Creighton 3/8 63-55 W 24-62 .387 4-17 .235 3-9 <td>at Indiana State</td> <td>2/9</td> <td>73-101</td> <td>L</td> <td>35-63</td> <td>.556</td> <td>11-21</td> <td>.524</td> <td>20-29</td> <td>.690</td> <td>7-20-27</td> <td>26</td> <td>20</td> <td>10</td> <td>2</td> <td>15</td> <td></td>	at Indiana State	2/9	73-101	L	35-63	.556	11-21	.524	20-29	.690	7-20-27	26	20	10	2	15	
Wichita State 2/22 77-58 W 19-63 .302 4-13 .308 16-30 .533 15-21-36 21 3 9 1 7 at Evansville 2/27 72-66 W 27-57 .474 8-17 .471 4-4 1.000 7-20-27 13 20 17 3 7 at Southern Illinois 3/1 74-69 W 26-70 .371 7-16 .438 10-13 .769 16-16-32 18 14 12 3 14 Drake 3/6 53-50 W 21-53 .396 1-8 .125 7-11 .636 8-26-34 18 9 12 3 4 Creighton 3/8 63-55 W 24-62 .387 4-17 .235 3-9 .333 9-22-31 20 3 9 1 8 vs. Bradley 3/13 72-62 W 25-68 .368 2-12 .167 10-12 .833 11-23-34 21 11 11 3 8 <	at Bradley	2/15	72-76	L	28-70	.400	3-8	.375	17-27	.630	21-27-48	18	15	11	11	12	
at Evansville 2/27 72-66 W 27-57 .474 8-17 .471 4-4 1.000 7-20-27 13 20 17 3 7 at Southern Illinois 3/1 74-69 W 26-70 .371 7-16 .438 10-13 .769 16-16-32 18 14 12 3 14 Drake 3/6 53-50 W 21-53 .396 1-8 .125 7-11 .636 8-26-34 18 9 12 3 4 Creighton 3/8 63-55 W 24-62 .387 4-17 .235 3-9 .333 9-22-31 20 3 9 1 8 vs. Bradley 3/13 72-62 W 25-68 .368 2-12 .167 10-12 .833 11-23-34 21 11 11 3 8 vs. Indiana State 3/14 54-83 L 26-60 .433 7-16 .438 24-32 .750 16-24-40 18 10 9 1 15	SMS	2/20	91-81	W	28-65	.431	7-21	.333	18-28	.643	14-17-31	26	7	7	2	8	
at Southern Illinois 3/1 74-69 W 26-70 .371 7-16 .438 10-13 .769 16-16-32 18 14 12 3 14 14 15 15 15 16 16 16 16 17 16 16 17 16 16 17 16 16 17 16 16 17 16 16 17 16 16 17 17 17 17 17 17 17 17 17 17 17 17 17	Wichita State	2/22	77-58	W	19-63	.302	4-13	.308	16-30	.533	15-21-36	21	3	9	1	7	
Drake 3/6 53-50 W 21-53 .396 1-8 .125 7-11 .636 8-26-34 18 9 12 3 4 Creighton 3/8 63-55 W 24-62 .387 4-17 .235 3-9 .333 9-22-31 20 3 9 1 8 vs. Bradley 3/13 72-62 W 25-68 .368 2-12 .167 10-12 .833 11-23-34 21 11 11 3 8 vs. Indiana State 3/14 54-83 L 26-60 .433 7-16 .438 24-32 .750 16-24-40 18 10 9 1 15	at Evansville	2/27	72-66	W	27-57	.474	8-17	.471	4-4	1.000	7-20-27	13	20	17	3	7	
Creighton 3/8 63-55 W 24-62 .387 4-17 .235 3-9 .333 9-22-31 20 3 9 1 8 vs. Bradley 3/13 72-62 W 25-68 .368 2-12 .167 10-12 .833 11-23-34 21 11 11 3 8 vs. Indiana State 3/14 54-83 L 26-60 .433 7-16 .438 24-32 .750 16-24-40 18 10 9 1 15	at Southern Illinois	3/1	74-69	W	26-70	.371	7-16	.438	10-13	.769	16-16-32	18	14	12	3	14	
vs. Bradley 3/13 72-62 W 25-68 .368 2-12 .167 10-12 .833 11-23-34 21 11 11 3 8 vs. Indiana State 3/14 54-83 L 26-60 .433 7-16 .438 24-32 .750 16-24-40 18 10 9 1 15	Drake	3/6	53-50	W	21-53	.396	1-8	.125	7-11	.636	8-26-34	18	9	12	3	4	
vs. Indiana State 3/14 54-83 L 26-60 .433 7-16 .438 24-32 .750 16-24-40 18 10 9 1 15	Creighton	3/8	63-55	W	24-62	.387	4-17	.235	3-9	.333	9-22-31	20	3	9	1	8	
	vs. Bradley	3/13	72-62	W	25-68	.368	2-12	.167	10-12	.833	11-23-34	21	11	11	3	8	
at Baylor 3/20 56-58 L 20-68 .294 2-11 .182 16-22 .727 16-23-39 15 14 8 6 13	vs. Indiana State	3/14	54-83	L	26-60	.433	7-16	.438	24-32	.750	16-24-40	18	10	9	1	15	
	at Baylor	3/20	56-58	L	20-68	.294	2-11	.182	16-22	.727	16-23-39	15	14	8	6	13	

2002-03 Situation Chart



2002-03 Scoring/Rebounding/Assist Chart

	04 Faas	11 Larsen	13 Hager	24 Kautzky	25 King	32 Berry	42 Miller	43 Sorrell	44 Swisher	45 Cook	52 Helle
at UMKC	0-0-0	5-2-0	0-3-1	DNP	11-5-0	5-3-1	23-5-4	0-2-0	18-2-1	12-11-2	0-1-0
at Iowa	4-0-1	2-2-3	9-4-0	DNP	2-3-0	15-1-0	25-5-0	0-4-0	11-4-0	0-4-1	0-3-0
at Houston	2-0-0	4-3-6	6-2-0	DNP	8-7-2	5-1-4	26-6-2	2-2-0	19-6-2	2-7-2	0-0-0
vs. Sam Houston State	4-3-0	3-2-0	7-10-2	DNP	6-1-1	9-3-78	18-8-5	6-4-0	17-8-3	8-15-0	10-7-0
Iowa State	DNP	0-5-1	0-1-0	DNP	DNP	20-3-2	22-5-5	7-3-0	10-7-2	6-13-2	0-0-0
Missouri	0-0-1	6-1-0	0-1-0	DNP	DNP	5-1-5	20-4-0	16-3-0	22-5-1	6-9-3	2-3-0
Arkansas State	2-1-0	5-5-4	DNP	DNP	DNP	27-2-3	17-4-0	5-7-0	7-1-2	6-9-1	1-3-0
Minnesota	0-0-0	0-0-0	DNP	DNP	DNP	3-3-3	23-2-2	9-8-0	19-6-0	8-11-3	0-0-0
at Northern Illinois	3-2-1	7-0-2	4-2-0	0-0-0	DNP	3-0-5	15-5-2	11-8-0	14-3-3	10-15-0	0-5-1
at Drake	0-0-0	6-3-0	0-0-0	DNP	DNP	5-2-6	11-1-1	3-8-0	14-6-0	12-12-0	0-1-0
at Creighton	6-1-0	2-4-2	4-7-0	0-0-0	DNP	9-1-4	18-4-4	12-6-1	8-4-4	6-4-0	0-0-0
Illinois State	4-2-0	5-2-1	4-5-1	0-0-1	DNP	5-1-3	8-4-0	9-7-0	13-3-1	18-14-3	3-4-0
Indiana State	0-0-0	0-2-0	DNP	DNP	DNP	8-1-4	32-3-4	12-7-1	19-6-4	17-13-3	0-0-0
Bradley	4-1-0	6-6-3	5-2-0	1-2-0	DNP	13-4-4	12-3-2	9-6-0	14-3-2	16-15-3	DNP
at SMS	0-1-0	0-0-3	0-5-0	0-0-1	DNP	19-0-5	5-2-2	0-1-0	11-3-1	12-17-2	4-1-0
at Wichita State	0-0-0	3-1-3	2-1-0	DNP	DNP	11-0-4	21-4-5	4-9-0	15-9-1	22-12-3	0-0-0
Evansville	6-0-1	3-5-5	0-2-0	0-1-0	DNP	8-1-2	28-3-3	3-5-0	9-5-4	16-18-5	1-2-0
Southern Illinois	1-1-1	5-3-1	2-2-0	0-0-0	DNP	5-3-5	24-3-5	15-7-0	11-9-2	20-17-3	0-5-0
at Illinois State	0-1-0	0-0-1	DNP	DNP	DNP	6-4-2	13-4-7	4-3-0	34-8-2	12-11-1	2-1-0
at Indiana State	0-1-0	6-1-1	3-3-0	0-0-0	DNP	8-3-1	15-3-5	4-5-0	14-4-2	17-9-0	6-7-0
at Bradley	0-0-0	3-2-0	2-5-0	DNP	DNP	22-6-7	18-5-4	6-5-0	11-10-3	10-12-4	DNP
SMS	0-0-0	2-1-0	2-2-0	DNP	DNP	18-4-4	21-3-3	8-5-1	26-7-4	14-17-2	0-0-0
Wichita State	0-0-0	3-1-1	2-0-0	0-0-0	DNP	12-2-6	20-7-3	5-1-0	19-5-1	12-19-1	4-1-1
at Evansville	DNP	0-0-4	2-1-0	DNP	DNP	8-2-4	21-4-4	2-3-1	27-8-1	11-11-1	1-2-0
at Southern Illinois	0-0-0	0-1-1	0-1-0	DNP	DNP	5-3-7	24-7-2	8-7-0	15-10-4	22-8-0	0-1-0
Drake	0-0-0	0-5-0	DNP	DNP	DNP	5-0-4	2-0-0	11-9-2	26-8-1	9-10-2	0-0-0
Creighton	2-2-0	2-7-3	0-0-0	DNP	DNP	10-3-1	DNP	13-10-0	21-8-2	15-14-2	DNP
vs. Bradley	DNP	0-1-0	0-0-0	DNP	DNP	11-1-1	8-9-4	11-3-1	36-11-3	6-12-3	DNP
vs. Indiana State	0-1-0	3-2-2	3-2-0	2-2-0	DNP	3-4-3	10-4-2	6-2-0	17-6-3	10-14-1	0-0-0

When:	UNI is ahead at halftime UNI is tied at halftime UNI is behind at halftime	Then:	UNI is 12-1 UNI is 1-0 UNI is 5-11
When: When:	UNI shoots less than 30% from the floor UNI shoots 30-39.9% from the floor UNI shoots 40-49.9% from the floor UNI shoots more than 50% from the floor	Then: Then:	UNI is 0-1 UNI is 5-8 UNI is 12-3 UNI is 1-0
When: When:	Opp. shoots under 30% from the floor Opp. shoots 30-39.9% from the floor Opp. shoots 40-49.9% from the floor Opp. shoots more than 50% from the floor	Then: Then:	UNI is 3-1 UNI is 11-1 UNI is 4-7 UNI is 0-3
When:	UNI outshoots opponents UNI ties opponents in shooting Opponents outshoot UNI	Then:	UNI is 13-2 UNI is 1-0 UNI is 4-10
When:	UNI outrebounds opponents UNI ties opponents in rebounds Opponents outrebound UNI	Then:	UNI is 16-6 UNI is 0-1 UNI is 2-5

When:	UNI commits fewer turnovers	Then:	UNI is 5-2
When:	UNI ties opponents in turnovers	Then:	UNI is 0-1
When:	UNI commits more turnovers	Then:	UNI is 13-9
When:	UNI scores less than 50 points	Then:	UNI is 0-0
When:	UNI scores 50-59 points	Then:	UNI is 1-4
When:	UNI scores 60-69 points	Then:	UNI is 4-3
When:	UNI scores 70-79 points	Then:	UNI is 9-4
When:	UNI scores more than 80 points	Then:	UNI is 4-1
When:	Opp. scores less than 50 points	Then:	UNI is 1-0
When:	Opp. scores 50-59 points	Then:	UNI is 9-1
When:	Opp. scores 60-69 points	Then:	UNI is 7-2
When:	Opp. scores 70-79 points	Then:	UNI is 0-1
When:	Opp. scores more than 80 points	Then:	UNI is 1-8
Overtin	ne Games:	Then:	UNI is 0-0
vs. Ran	ked Teams:	Then:	UNI is 0-1



MVC All-Game Statistics

		CODIA	IC OFFER	ICE	
#	Team	G	IG OFFEI W-L	Pts	Avg/G
1.	Indiana State	31	22-9	2480	80.0
2.	Creighton	33	24-9	2446	74.1
3.	Wichita State	28	14-14	1991	71.1
4.	SMS	31	18-13	2189	70.6
5.	UNI	30	18-12	2112	70.4
6.	Bradley	28	13-15	1879	67.1
7.		27	11-16	1809	67.0
8.	Southern Illinois	27	7-20	1705	63.1
9.	Drake	28	16-12	1762	62.9
10.	Illinois State	28	7-21	1661	59.3
#	Team	G G	IG DEFE	Avg/G	
1.	Drake	28	1659	59.2	
2.	SMS	31	1969	63.5	
3.	Indiana State	31	2074	66.9	
4.	Creighton	33	2210	67.0	
5.	Bradley	28	1917	68.5	
6.	Illinois State	28	1926	68.8	
7.	UNI	30	2076	69.2	
8.	Wichita State	28	1978	70.6	
9.	Evansville Southern Illinois	27 27	2002 2026	74.1 75.0	
ı U.			NG MAR		
#	Team	G	OFF	DEF	Margin
1.	Indiana State	31	80.0	66.9	+13.1
2.	Creighton	33	74.1	67.0	+7.2
3.	SMS	31	70.6	63.5	+7.1
4.		28	62.9	59.2	+3.7
5 .		30	70.4	69.2	+1.2 +0.5
6. 7.	Wichita State Bradley	28 28	71.1 67.1	70.6 68.5	+0.5 -1.4
/. 8.	Evansville	28	67.0	74.1	-1.4 -7.1
9.	Illinois State	28	59.3	68.8	-9.5
-	Southern Illinois	27	63.1	75.0	-11.9
	FREE	THRO	W PERC	ENTAG	
#	Team	G	FTM	FTA	Pct
1.	Indiana State	31	626	824	.760
2.	UNI	30	483	645	.749
3.	SMS	31	456	613	.744
4.	Creighton	33	405	551 481	.735
E		27		401	.711
5.	Southern Illinois	27	342	57/	602
6.	Drake	28	397	574 624	.692 691
6. 7.	Drake Bradley	28 28	397 431	624	.691
6. 7. 8.	Drake	28 28 28	397 431 356	624 521	.691 .683
6. 7. 8. 9.	Drake Bradley Illinois State	28 28	397 431	624	.691
6. 7. 8. 9.	Drake Bradley Illinois State Evansville Wichita State	28 28 28 27 28	397 431 356 390 473	624 521 572 697 NTAGE	.691 .683 .682 .679
6. 7. 8. 9. 10.	Drake Bradley Illinois State Evansville Wichita State Team	28 28 28 27 28 D GOA	397 431 356 390 473 L PERCE FG	624 521 572 697 NTAGE	.691 .683 .682 .679
6. 7. 8. 9. 10.	Drake Bradley Illinois State Evansville Wichita State Team SMS	28 28 27 28 D GOA G 31	397 431 356 390 473 L PERCE FG 759	624 521 572 697 NTAGE FGA 1657	.691 .683 .682 .679 Pct .458
6. 7. 8. 9. 10.	Drake Bradley Illinois State Evansville Wichita State Team SMS Indiana State	28 28 28 27 28 .D GOA G 31 31	397 431 356 390 473 L PERCE FG 759 818	624 521 572 697 NTAGE FGA 1657 1871	.691 .683 .682 .679 Pct .458 .437
6. 7. 8. 9. 10.	Drake Bradley Illinois State Evansville Wichita State FIEL Team SMS Indiana State Evansville	28 28 28 27 28 D GOA G 31 31 27	397 431 356 390 473 L PERCE FG 759 818 629	624 521 572 697 NTAGE FGA 1657 1871 1516	.691 .683 .682 .679 Pct .458 .437 .415
6. 7. 8. 9. 10. 1. 2. 3.	Drake Bradley Illinois State Evansville Wichita State Team SMS Indiana State Evansville UNI	28 28 27 28 D GOA G 31 31 27 30	397 431 356 390 473 L PERCE FG 759 818 629 734	624 521 572 697 NTAGE FGA 1657 1871 1516 1794	.691 .683 .682 .679 Pct .458 .437 .415
6. 7. 8. 9. 10. ‡ 1. 2. 3. 4. 5.	Drake Bradley Illinois State Evansville Wichita State Team SMS Indiana State Evansville UNI Drake	28 28 27 28 D GOA G 31 31 27 30 28	397 431 356 390 473 L PERCE FG 759 818 629	624 521 572 697 NTAGE FGA 1657 1871 1516 1794 1508	.691 .683 .682 .679 Pct .458 .437 .415 .409 .405
6. 7. 8. 9. 10. 1 1. 2. 3. 4 . 5. 6.	Drake Bradley Illinois State Evansville Wichita State Team SMS Indiana State Evansville UNI	28 28 27 28 D GOA G 31 31 27 30	397 431 356 390 473 L PERCE FG 759 818 629 734 611	624 521 572 697 NTAGE FGA 1657 1871 1516 1794	.691 .683 .682 .679 Pct .458 .437 .415
6. 7. 8. 9. 10. # 1. 2. 3. 4. 5. 6. 7.	Drake Bradley Illinois State Evansville Wichita State Team SMS Indiana State Evansville UNI Drake Creighton	28 28 28 27 28 D GOA G 31 31 27 30 28 33	397 431 356 390 473 L PERGE FG 759 818 629 734 611 891	624 521 572 697 NTAGE FGA 1657 1871 1516 1794 1508 2203	.691 .683 .682 .679 Pct .458 .437 .415 .409 .405 .404
6. 7. 8. 9. 10. 1 1. 2. 3. 4 . 5. 6. 7. 8. 9.	Drake Bradley Illinois State Evansville Wichita State Team SMS Indiana State Evansville UNI Drake Creighton Bradley Wichita State Illinois State	28 28 28 27 28 D GOA 31 31 27 30 28 33 28 28 28	397 431 356 390 473 L PERCE FG 759 818 629 734 611 891 674 688 598	624 521 572 697 NITAGE FGA 1657 1871 1516 1794 1508 2203 1683	.691 .683 .682 .679 Pct .458 .437 .415 .409 .405 .404
6. 7. 8. 9. 10. 1 1. 2. 3. 4 . 5. 6. 7. 8. 9.	Drake Bradley Illinois State Evansville Wichita State Team SMS Indiana State Evansville UNI Drake Creighton Bradley Wichita State	28 28 28 27 28 D GOA 31 31 27 30 28 33 28 28	397 431 356 390 473 L PERCE FG 759 818 629 734 611 891 674 688	624 521 572 697 NITAGE FGA 1657 1871 1516 1794 1508 2203 1683 1725	.691 .683 .682 .679 Pct .458 .437 .415 .409 .405 .404 .400 .399
6. 7. 8. 9. 10. # 1. 2. 3. 4. 5. 6. 7. 8. 9. 10.	Drake Bradley Illinois State Evansville Wichita State Team SMS Indiana State Evansville UNI Drake Creighton Bradley Wichita State Illinois State Southern Illinois	28 28 27 28 27 28 D GOA 31 31 27 30 28 33 28 28 28 27 D GOA	397 431 356 390 473 L PERCE FG 759 818 629 734 611 891 674 688 598 620 L PCT DI	624 521 572 697 NTAGE FGA 1657 1871 1508 2203 1683 1725 1527 1623	.691 .683 .682 .679 Pct .458 .437 .415 .409 .405 .404 .400 .399 .392 .382
6. 7. 8. 9. 10. 4 1. 2. 3. 4 . 5. 6. 7. 8. 9. 10. 4	Drake Bradley Illinois State Evansville Wichita State Team SMS Indiana State Evansville UNI Drake Creighton Bradley Wichita State Illinois State Southern Illinois Team	28 28 28 27 28 D GOA 31 31 27 30 28 33 28 28 28 27 D GOA	397 431 356 390 473 L PERGE FG 759 818 629 734 611 891 674 688 598 620 L PCT DI FG	624 521 572 697 NTAGE FGA 1657 1871 1516 1794 1508 2203 1683 1725 1527 1623 FENSE FGA	.691 .683 .682 .679 Pct .458 .437 .415 .409 .404 .400 .399 .392 .382
6. 7. 8. 9. 10. 1. 2. 3. 4. 5. 6. 7. 8. 9. 10. 1. 1. 1. 1. 1. 1. 1. 1. 1. 1. 1. 1. 1. 1	Drake Bradley Illinois State Evansville Wichita State Team SMS Indiana State Evansville UNI Drake Creighton Bradley Wichita State Illinois State Southern Illinois Team Drake	28 28 27 28 D GOA 31 31 27 30 28 33 28 28 27 D GOA	397 431 356 390 473 L PERGE FG 759 818 629 734 611 891 674 688 598 620 L PCT DE FG 572	624 521 572 697 NITAGE FGA 1657 1871 1516 1794 1508 2203 1683 1725 1527 1623 FFAN 1594	.691 .683 .682 .679 Pct .458 .437 .415 .409 .405 .404 .400 .399 .392 .382 Pct .359
6. 7. 8. 9. 10. ‡ 1. 2. 3. 4. 5. 6. 7. 8. 9. 10. ‡ 1. 2.	Drake Bradley Illinois State Evansville Wichita State Evansville Wichita State Team SMS Indiana State Evansville UNI Drake Creighton Bradley Wichita State Illinois State Southern Illinois Team Drake UNI	28 28 28 27 28 D GOA 31 31 27 30 28 33 28 28 28 27 D GOA G 33 28 28 28 28 28 28 28 27	397 431 356 390 473 L PERGE FG 759 818 629 734 611 891 674 688 598 620 L PCT DI FG 7572 747	624 521 572 697 NTAGE FGA 1657 1871 1516 1794 1508 2203 1683 1725 1527 1623 FFENSE FGA 1594 1888	.691 .683 .682 .679 Pct .458 .437 .415 .409 .405 .404 .400 .399 .392 .382 Pct .359 .396
6. 7. 8. 9. 10. † 1. 2. 3. 4. 5. 6. 7. 8. 9. 10. † 1. 2. 3.	Drake Bradley Illinois State Evansville Wichita State Team SMS Indiana State Evansville UNI Drake Creighton Bradley Wichita State Illinois State Southern Illinois Team Drake UNI SMS	28 28 28 27 28	397 431 356 390 473 L PERCE FG 759 818 629 734 611 891 674 688 598 620 L PCT DI FG 572 747	624 521 572 697 NITAGE FGA 1657 1871 1516 1794 1508 2203 1725 1527 1623 FFANSI FGA 1598 1598 1598 1598 1598 1598 1598 1598	.691 .683 .682 .679 Pct .458 .437 .415 .409 .405 .404 .400 .399 .392 .382 Pct .359 .396 .400
6. 7. 8. 9. 10. # 1. 2. 3. 4. 5. 6. 7. 8. 9. 10. # 1. 2. 3. 4. 4.	Drake Bradley Illinois State Evansville Wichita State Team SMS Indiana State Evansville UNI Drake Creighton Bradley Wichita State Illinois State Southern Illinois Team Drake UNI SMS Evansville	28 28 28 27 28 31 31 27 26 28 30 31 27 27 28 30 28 28 28 27 28 30 31 27 27 27 27 28 30 31 27 27 27 28 30 31 27 27 28 30 31 27 31 27 31 27 31 27 31 31 27	397 431 356 390 473 L PERCE FG 759 818 629 734 611 891 674 688 598 620 L PCT DI FG 572 747 732 724	624 521 572 697 NIAGE FGA 1556 1598 2203 1725 1527 1623 FFA 1598 1594 1888 1725 1527 163 1594	.691 .683 .682 .679 Pct .458 .437 .415 .409 .404 .400 .399 .392 .382 Pct .359 .404 .400
6. 7. 8. 9. 10. # 1. 2. 3. 4. 5. 6. 7. 8. 9. 10. # 1. 2. 3. 4. 5.	Drake Bradley Illinois State Evansville Wichita State Team SMS Indiana State Evansville UNI Drake Creighton Bradley Wichita State Illinois State Southern Illinois Team Drake UNI Southern Illinois Team Drake UNI Drake	28 28 28 27 28	397 431 356 390 473 L PERCE FG 759 818 629 734 611 891 674 688 598 620 L PCT DI FG 572 747 732 724 739	624 521 572 697 NTAGE FGA 1657 1871 1516 2203 1683 1725 1527 1623 FFGA 1594 1892 1892 1786 1786	.691 .683 .682 .679 Pct .458 .437 .415 .409 .405 .404 .400 .399 .392 .382 Pct .359 .406 .400 .405 .404
6. 7. 8. 9. 10. # 1. 2. 3. 4. 5. 6. 7. 8. 9. 10. # 1. 2. 3. 4. 5. 6.	Drake Bradley Illinois State Evansville Wichita State FIEL Team SMS Indiana State Evansville UNI Drake Creighton Bradley Wichita State Illinois State Southern Illinois Team Drake UNI SMS Evansville Indiana State Bradley	28 28 28 27 28 G 31 31 27 30 28 28 28 28 27 D GOA G 33 28 28 28 27 D GOA G 31 27 31 28 28 28 32 32 31 27 31 28	397 431 356 390 473 L PERGE FG 759 818 629 734 611 891 674 688 598 620 L PCT DI FG 572 747 732 724 739 680	624 521 572 672 673 1871 1516 1508 2203 1683 1725 1527 1623 1527 1623 1786 1832 1786 1783 1783 1783 1636	.691 .683 .682 .679 Pct .458 .437 .415 .409 .405 .404 .400 .399 .392 .382 Pct .359 .400 .405 .400 .405 .401 .405 .401 .405 .401 .405 .401 .401 .401 .401 .401 .401 .401 .401
6. 7. 8. 9. 10. # 1. 2. 3. 4. 5. 6. 7. 8. 9. 10. # 1. 2. 3. 4. 5. 6. 7. 8. 9. 10. # 1. 2. 3. 4. 5. 6. 7.	Drake Bradley Illinois State Evansville Wichita State Evansville Wichita State Team SMS Indiana State Evansville UNI Drake Creighton Bradley Wichita State Illinois State Southern Illinois Team Drake UNI SMS Evansville Indiana State Bradley Southern Illinois	28 28 28 27 28 31 31 32 28 28 27 27 30 GOA G 28 30 31 27 31 27 31 28 27 27 31 28 27	397 431 356 390 473 L PERCE FG 759 818 629 734 611 891 674 688 598 620 L PCT DE FG 572 747 732 724 739 680 697	624 521 572 672 673 674 1871 1516 1508 1724 1508 1725 1527 1527 1623 1786 1783 1783 1783 1783 1783 1783 1783 1783	.691 .683 .682 .679 Pct .458 .437 .415 .409 .405 .404 .400 .399 .392 .382 Pct .359 .396 .400 .405 .414 .416 .422
6.7.8.9.10. # 1.2.3.4.5.6.7.8.9.10. # 1.2.3.4.5.6.7.8.9.10.	Drake Bradley Illinois State Evansville Wichita State FIEL Team SMS Indiana State Evansville UNI Drake Creighton Bradley Wichita State Illinois State Southern Illinois Team Drake UNI SMS Evansville Indiana State Bradley	28 28 28 27 28 G 31 31 27 30 28 28 28 28 27 D GOA G 33 28 28 28 27 D GOA G 31 27 31 28 28 28 32 32 31 27 31 28	397 431 356 390 473 L PERCE FG 759 818 629 734 611 891 674 688 598 620 L PCT DI FG 572 747 732 724 739 680 697 657	624 521 572 697 NTAGE 697 1657 1871 1516 2203 1683 1725 1623 1594 1892 1786 1783 1636 1783 1636 1786 1786 1786 1786 1786 1786 1786 178	.691 .683 .682 .679 Pct .458 .437 .415 .409 .405 .404 .400 .399 .392 .382 Pct .359 .400 .405 .400 .405 .401 .405 .401 .405 .401 .405 .401 .401 .401 .401 .401 .401 .401 .401
6.7.8.9.10. # 1.2.3.4.5.6.7.8.9.10. # 1.2.3.4.5.6.7.8.9.	Drake Bradley Illinois State Evansville Wichita State Evansville Wichita State Team SMS Indiana State Evansville UNI Drake Creighton Bradley Wichita State Illinois State Southern Illinois Team Drake UNI SMS Evansville Indiana State Bradley Southern Illinois Wichita State	28 28 28 27 28	397 431 356 390 473 L PERCE FG 759 818 629 734 611 891 674 688 598 620 L PCT DI FG 572 747 732 724 739 680 697 657 677	624 521 572 697 NTAGE FGA 1657 1871 1516 2203 1683 1725 1623 FGA 1594 1832 1786 1786 1786 1786 1786 1786 1786 1786	.691 .683 .682 .679 Pct .458 .437 .415 .409 .400 .399 .392 .382 Pct .359 .400 .405 .401 .406 .405 .405 .406 .406 .407 .407 .408 .408 .409 .409 .409 .409 .409 .409 .409 .409
6.7.8.9.10. # 1.2.3.4.5.6.7.8.9.10. # 1.2.3.4.5.6.7.8.9.	Drake Bradley Illinois State Evansville Wichita State Team SMS Indiana State Evansville UNI Drake Creighton Bradley Wichita State Illinois State Southern Illinois Team Drake UNI Wichita State Southern Illinois SMS Evansville Indiana State Bradley Southern Illinois Wichita State Illinois State Bradley Southern Illinois Wichita State Illinois State Illinois State Creighton	28 28 28 27 28 31 31 27 30 28 28 28 27 D GOA G 28 33 31 27 31 28 27 27 28 28 33 31 27 31 28 27 28 28 33 31	397 431 356 390 473 L PERCE FG 759 818 629 734 611 891 674 688 598 620 L PCT DE FG 572 747 732 724 739 680 697 657 677 796	624 521 572 697 NTAGE FGA 1657 1871 1516 2203 1683 1725 1623 FGA 1594 1832 1786 1786 1786 1786 1786 1786 1786 1786	.691 .683 .682 .679 Pct .458 .437 .415 .409 .405 .404 .400 .399 .392 .382 Pct .359 .400 .405 .414 .416 .422 .424 .429 .436
6.7.8.9.10. # 1.2.3.4.5.6.7.8.9.10. # 1.2.3.4.5.6.7.8.9.10.	Drake Bradley Illinois State Evansville Wichita State FIET Team SMS Indiana State Evansville UNI Drake Creighton Bradley Wichita State Illinois State Southern Illinois Team Drake UNI SMS Evansville Indiana State Bradley Southern Illinois Wichita State Illinois State Illinois State	28 28 28 27 28 31 31 27 30 28 28 28 27 D GOA G 28 33 31 28 28 27 D GOA G 28 30 31 27 31 28 27 27 28 28 33 FIELD	397 431 356 390 473 L PERCE FG 759 818 629 734 611 891 674 688 598 620 L PCT DE FG 572 747 732 724 739 680 697 657 677 796 GOAL PE	624 521 572 697 NTAGE FGA 1657 1871 1516 2203 1683 1725 1623 FGA 1594 1832 1786 1786 1786 1786 1786 1786 1786 1786	.691 .683 .682 .679 Pct .458 .437 .415 .409 .405 .404 .400 .399 .392 .382 Pct .359 .400 .405 .414 .416 .422 .424 .429 .436
6.7.8.9.10. # 1.2.3.4.5.6.7.8.9.10. # 1.2.3.4.5.6.7.8.9.	Drake Bradley Illinois State Evansville Wichita State Evansville Wichita State Team SMS Indiana State Evansville UNI Drake Creighton Bradley Wichita State Illinois State Southern Illinois FIEL Team Drake UNI SMS Evansville Indiana State Bradley Southern Illinois Wichita State Illinois State Bradley Southern Illinois Wichita State Illinois State Creighton 3-POINT Team	28 28 28 27 28 31 31 27 30 28 28 28 27 D GOA G 28 33 31 27 31 28 27 27 28 28 33 31 27 31 28 27 28 28 33 31	397 431 356 390 473 L PERCE FG 759 818 629 734 611 891 674 688 598 620 L PCT DE FG 572 747 732 724 739 680 697 657 677 796	624 521 572 697 NTAGE FGA 1657 1871 1516 2203 1683 1725 1623 FGA 1594 1832 1786 1786 1786 1786 1786 1786 1786 1786	.691 .683 .682 .679 Pct .458 .437 .415 .409 .405 .404 .400 .399 .392 .382 Pct .359 .400 .405 .414 .416 .422 .424 .429 .436
6.7.8.9.10. # 1.2.3.4.5.6.7.8.9.10. # 1.2.3.4.5.6.7.8.9.10.	Drake Bradley Illinois State Evansville Wichita State Evansville Wichita State Team SMS Indiana State Evansville UNI Drake Creighton Bradley Wichita State Illinois State Southern Illinois FIEL Team Drake UNI SMS Evansville Indiana State Bradley Southern Illinois Wichita State Illinois State Bradley Southern Illinois Wichita State Illinois State Creighton 3-POINT Team	28 28 27 28 31 31 32 28 28 28 27 D GOA G 31 31 31 27 30 28 28 28 27 D GOA G 28 30 31 27 31 28 28 33 31 27 28 28 33 37 EFELD G	397 431 356 390 473 L PERGE FG 759 818 629 734 611 891 674 688 598 620 L PCT DI FG 732 724 739 680 697 657 776 677 796 GOAL PE	624 521 572 697 697 697 697 1871 1516 2203 1683 1725 1527 1623 1524 1623 1786 1786 1786 1788 1832 1786 1786 1786 1788 1848 1786 1788 1848 1848 1848 1848 1848 1848 1848	.691 .683 .682 .679 Pct .458 .437 .415 .409 .405 .404 .400 .399 .392 .382 Pct .359 .396 .400 .405 .414 .416 .422 .424 .429 .436 IAGE Pct
6.7.8.9.10. # 1.2.3.4.5.6.6.7.8.9.10. # 1.2.3.4.1.5.6.6.7.8.9.10.	Drake Bradley Illinois State Evansville Wichita State Evansville Wichita State Evansville UNI Drake Creighton Bradley Wichita State Illinois State Southern Illinois Team Drake UNI SMS Evansville Indiana State Bradley Southern Illinois Wichita State Illinois State UNI SMS Evansville Indiana State Illinois State Illinois State Illinois State Illinois State Illinois State Illinois State Creighton Team Indiana State	28 28 28 27 28 31 31 22 32 28 28 28 28 27 D GOA G 28 30 31 27 31 28 28 27 D GOA G 31 31 28 33 31 27 31 31 33 30 FIELD G 31 31 33 30	397 431 356 390 473 L PERCE FG 759 818 828 629 734 611 891 674 688 598 620 L PCT DE FG 572 724 739 680 697 657 677 677 677 677 796 GOAL PE FG 218	624 521 572 697 NTAGE 697 1657 1871 1516 2203 1683 1725 1527 1623 2786 1594 1888 1594 1888 1594 1786 1786 1786 1786 1786 1787 1888 1879 1879 1879 1879 1879 1879	.691 .683 .682 .679 Pct .458 .437 .415 .409 .400 .399 .392 .382 Pct .359 .406 .400 .405 .414 .416 .422 .424 .429 .436 AGE Pct .394 .390 .3957
6.7.8.9.10. # 1.2.3.4.5.6.6.7.8.9.10. # 1.2.3.4.1.5.6.6.7.8.9.10.	Drake Bradley Illinois State Evansville Wichita State FIEL Team SMS Indiana State Evansville UNI Drake Creighton Bradley Wichita State Illinois State Southern Illinois Team Drake UNI SMS Evansville Indiana State Bradley Southern Illinois Wichita State Illinois State Bradley Southern Illinois Wichita State Illinois State Creighton 3-POINT Team Indiana State SMS UNI	28 28 28 27 28 31 31 32 28 28 28 27 27 30 G G G G G G 28 30 31 27 27 31 28 28 28 28 27 27 31 28 33 31 27 31 31 31 31 31 31 31 31 31 31 31 31 31	397 431 356 390 473 L PERCE FG 759 818 629 734 611 891 674 688 598 620 L PCT DI FG 572 747 732 724 739 680 697 657 677 796 GOAL PE FG 218 215	624 521 572 697 NTAGE 697 1657 1871 1516 2203 1683 1725 1623 1594 1888 1832 1786 1783 1636 1548 1579 1825 1848 1879 1825 1848 1859 1859 1859 1859 1859 1859 1859 185	.691 .683 .682 .679

5.	Evansville		27	161	478	.337	
6. 7.	Drake Illinois State		28 28	143 109	451 364	.317	
8.	Southern Illinois		27	123	415	.296	i
9.	Bradley Wichita State		28 28	100 142	377 540	.265	
10.		IT FI			T DEFE		,
#	Team		G	FG	FGA	Pct	
1.	Indiana State		31	176	586	.300	
2.	Bradley SMS		28 31	146 187	465 595	.314	
4.	Creighton		33	94	299	.314	
5.	Drake		28	143	446	.321	
6. 7.	Southern Illinois Illinois State		27 28	144 137	447 420	.322	
8.	UNI		30	138	421	.328	
9.	Wichita State Evansville		28 27	164	466 546	.352	
10.		ERI	UNDI	193 *		.353	
#	Team	LDC	G		Avg/G		
1.	UNI		30	1274	42.5		
2.	Bradley Wichita State		28 28	1104 1093	39.4 39.0		
4.	Evansville		27	1048	38.8		
5.	Southern Illinois		27	1027	38.0		
6. 7.	Creighton Drake		33 28	1249 1058	37.8 37.8		
8.	Illinois State		28	1033	36.9		
9.	SMS Indiana State		31	1108	35.7 35.0		
10.		ERI	UNDIN	1085 VC DEE			
#	Team		G		Avg/G	100	
1.	SMS		31	1069	34.5		
2. 3.	Illinois State		28 30	990 1112	35.4 37.1		
4.	Drake		28	1043	37.2		
5.	Bradley		28	1075	38.4		
6. 7.	Wichita State Creighton		28 33	1078 1290	38.5 39.1		
8.	Indiana State		31	1235	39.8		
9.	Evansville		27	1087	40.3		
9.	Evansville Southern Illinois	REBO	27 27	1087 1100	40.3 40.7		
9. 10.	Evansville Southern Illinois Team	G	27 27 DUNDI Reb	1087 1100 NG MA Avg	40.3 40.7 RGIN OPP	Transaction Control	/largin
9. 10. #	Evansville Southern Illinois Team UNI	G 30	27 27 DUNDII Reb 1274	1087 1100 NG MA Avg 42.5	40.3 40.7 RGIN OPP 1112	37.1	+5.4
9. 10.	Evansville Southern Illinois Team	G	27 27 DUNDI Reb	1087 1100 NG MA Avg	40.3 40.7 RGIN OPP	Transaction Control	Control Control
9. 10. # 1. 2. 3. 4.	Evansville Southern Illinois F Team UNI Illinois State SMS Bradley	G 30 28 31 28	27 27 DUNDI Reb 1274 1033 1108 1104	1087 1100 NG MA Avg 42.5 36.9 35.7 39.4	40.3 40.7 IRGIN OPP 1112 990 1069 1075	37.1 35.4 34.5 38.4	+5.4 +1.5 +1.3 +1.0
9. 10. # 1. 2. 3. 4. 5.	Evansville Southern Illinois Team UNI Illinois State SMS Bradley Drake	G 30 28 31 28 28	27 27 DUNDI Reb 1274 1033 1108 1104 1058	1087 1100 NG MA Avg 42.5 36.9 35.7 39.4 37.8	40.3 40.7 RGIN OPP 1112 990 1069 1075 1043	37.1 35.4 34.5 38.4 37.2	+5.4 +1.5 +1.3 +1.0 +0.5
9. 10. # 1. 2. 3. 4.	Evansville Southern Illinois F Team UNI Illinois State SMS Bradley	G 30 28 31 28	27 27 DUNDI Reb 1274 1033 1108 1104	1087 1100 NG MA Avg 42.5 36.9 35.7 39.4	40.3 40.7 IRGIN OPP 1112 990 1069 1075	37.1 35.4 34.5 38.4	+5.4 +1.5 +1.3 +1.0
9. 10. # 1. 2. 3. 4. 5. 6. 7. 8.	Evansville Southern Illinois Team UNI Illinois State SMS Bradley Drake Wichita State Creighton Evansville	G 30 28 31 28 28 28 28 33 27	27 27 DUNDII Reb 1274 1033 1108 1104 1058 1093 1249 1048	1087 1100 NG MA Avg 42.5 36.9 35.7 39.4 37.8 39.0 37.8 38.8	40.3 40.7 IRGIN OPP 1112 990 1069 1075 1043 1078 1290 1087	37.1 35.4 34.5 38.4 37.2 38.5 39.1 40.3	+5.4 +1.5 +1.3 +1.0 +0.5 +0.5 -1.2 -1.4
9. 10. # 1. 2. 3. 4. 5. 6. 7. 8. 9.	Evansville Southern Illinois Team UNI Illinois State SMS Bradley Drake Wichita State Creighton Evansville Southern Illinois	G 30 28 31 28 28 28 28 27 27	27 27 DUNDII Reb 1274 1033 1108 1104 1058 1093 1249 1048 1027	1087 1100 NG MA Avg 42.5 36.9 35.7 39.4 37.8 39.0 37.8 38.8 38.0	40.3 40.7 RGIN OPP 1112 990 1069 1075 1043 1078 1290 1087 1100	37.1 35.4 34.5 38.4 37.2 38.5 39.1 40.3 40.7	+5.4 +1.5 +1.3 +1.0 +0.5 +0.5 -1.2 -1.4 -2.7
9. 10. # 1. 2. 3. 4. 5. 6. 7. 8.	Evansville Southern Illinois Team UNI Illinois State SMS Bradley Drake Wichita State Creighton Evansville Southern Illinois	G 30 28 31 28 28 28 28 33 27 27 31	27 27 DUNDII Reb 1274 1033 1108 1104 1058 1093 1249 1048	1087 1100 NG MA Avg 42.5 36.9 35.7 39.4 37.8 39.0 37.8 38.8 38.0 35.0	40.3 40.7 RGIN OPP 1112 990 1069 1075 1043 1078 1290 1087 1100 1235	37.1 35.4 34.5 38.4 37.2 38.5 39.1 40.3	+5.4 +1.5 +1.3 +1.0 +0.5 +0.5 -1.2 -1.4
9. 10. # 1. 2. 3. 4. 5. 6. 7. 8. 9. 10.	Evansville Southern Illinois Team UNI Illinois State SMS Bradley Drake Wichita State Creighton Evansville Southern Illinois Indiana State	G 30 28 31 28 28 28 28 33 27 27 31	27 27 27 27 27 20 20 20 20 20 20 20 20 20 20 20 20 20	1087 1100 NG MA Avg 42.5 36.9 35.7 39.4 37.8 39.0 37.8 38.8 38.0 35.0 D SHO	40.3 40.7 RGIN OPP 1112 990 1069 1075 1043 1078 1290 1087 1100 1235	37.1 35.4 34.5 38.4 37.2 38.5 39.1 40.3 40.7 39.8	+5.4 +1.5 +1.3 +1.0 +0.5 +0.5 -1.2 -1.4 -2.7 -4.8
9. 10. # 1. 2. 3. 4. 5. 6. 7. 8. 9. 10. # 1. 1. 1. 1. 1. 1. 1. 1. 1. 1. 1. 1. 1. 1	Evansville Southern Illinois Team UNI Illinois State SMS Bradley Drake Wichita State Creighton Evansville Southern Illinois Indiana State	G 30 28 31 28 28 28 28 33 27 27 31	27 27 27 27 27 20 27 27 27 27 27 27 27 27 27 27 27 27 27	1087 1100 NG MA Avg 42.5 36.9 35.7 39.4 37.8 39.0 37.8 38.8 38.0 35.0 D SHO	40.3 40.7 RGIN OPP 1112 990 1069 1075 1043 1078 1290 1087 1100 1235 IS ICks 135	37.1 35.4 34.5 38.4 37.2 38.5 39.1 40.3 40.7 39.8	+5.4 +1.5 +1.3 +1.0 +0.5 +0.5 -1.2 -1.4 -2.7 -4.8
9. 10. # 1. 2. 3. 4. 5. 6. 7. 8. 9. 10.	Evansville Southern Illinois Team UNI Illinois State SMS Bradley Drake Wichita State Creighton Evansville Southern Illinois Indiana State Team Drake Evansville Bradley	G 30 28 31 28 28 28 28 33 27 27 31	27 27 Reb 1274 1033 1108 1104 1058 1093 1249 1048 1027 1085 CGKE G 28 27 28	1087 1100 NG MA Avg 42.5 36.9 35.7 39.4 37.8 39.0 37.8 38.8 38.0 35.0 D SHO	40.3 40.7 IRGIN OPP 1112 990 1069 1075 1043 1078 1290 1087 1100 1235 IS ccks 135 123 116	37.1 35.4 34.5 38.4 37.2 38.5 39.1 40.3 40.7 39.8 Avg/ / 4.8 4.5 4.1	+5.4 +1.5 +1.3 +1.0 +0.5 +0.5 -1.2 -1.4 -2.7 -4.8
9. 10. # 1. 2. 3. 4. 5. 6. 7. 8. 9. 10. # 1. 2. 3. 4.	Evansville Southern Illinois Team UNI Illinois State SMS Bradley Drake Wichita State Creighton Evansville Southern Illinois Indiana State Team Drake Evansville Bradley Creighton	G 30 28 31 28 28 28 28 33 27 27 31	27 27 27 Reb 1274 1033 1108 1108 1093 1249 1048 1027 1085 CGKE G 28 27 28 33	1087 1100 NG MA Avg 42.5 36.9 35.7 39.4 37.8 39.0 37.8 38.8 38.0 35.0 D SHO	40.3 40.7 IRGIN OPP 1112 990 1075 1043 1078 1290 1087 1100 1235 IS ICKS 135 123 116 127	37.1 35.4 34.5 38.4 37.2 38.5 39.1 40.3 40.7 39.8 Avg/ / 4.8 4.5 4.1 3.8	+5.4 +1.5 +1.3 +1.0 +0.5 +0.5 -1.2 -1.4 -2.7 -4.8 G 2 6 4 5
9. 10. # 1. 2. 3. 4. 5. 6. 7. 8. 9. 10. # 1. 2. 3. 4. 5. 4. 5.	Evansville Southern Illinois Team UNI Illinois State SMS Bradley Drake Wichita State Creighton Evansville Southern Illinois Indiana State Team Drake Evansville Bradley Creighton UNI	G 30 28 31 28 28 28 28 33 27 27 31	27 27 27 Reb 1274 1033 1108 1104 1058 1093 1249 1048 1027 1085 CGKE G 28 27 28 33 30	1087 1100 NG MA Avg 42.5 36.9 35.7 39.4 37.8 39.0 37.8 38.8 38.0 35.0 D SHO	40.3 40.7 IRGIN OPP 1112 990 1075 1043 1078 1290 1087 1100 1235 IS ICKS 135 123 116 127 111	37.1 35.4 34.5 38.4 37.2 38.5 39.1 40.3 40.7 39.8 Avg/ 4.8 4.5 3.7	+5.4 +1.5 +1.3 +1.0 +0.5 +0.5 -1.2 -1.4 -2.7 -4.8
9. 10. # 1. 2. 3. 4. 5. 6. 7. 8. 9. 10. # 1. 2. 3. 4. 5. 6. 7. 7. 9. 10. # 1. 2. 3. 4. 5. 6. 7.	Evansville Southern Illinois Team UNI Illinois State SMS Bradley Drake Wichita State Creighton Evansville Southern Illinois Indiana State Team Drake Evansville Bradley Creighton UNI Southern Illinois Wichita State	G 30 28 31 28 28 28 28 33 27 27 31	27 27 27 Reb 1274 1008 1108 1108 11093 1093 1048 1027 1085 G 28 27 28 33 30 27 28	1087 1100 NG MA Avg 42.5 36.9 35.7 39.4 37.8 39.0 37.8 38.8 38.0 35.0 D SHO	40.3 40.7 IRGIN OPP 1112 990 1069 1075 1043 1078 1290 1087 1100 1235 IS cks 123 116 127 1111 87 66	37.1 35.4 34.5 38.4 37.2 38.5 39.1 40.3 40.7 39.8 4.5 4.1 3.8 3.7 3.2 2.3	+5.4 +1.5 +1.3 +1.0 +0.5 -1.2 -1.4 -2.7 -4.8 G 2 6 4 5 5
9. 10. # 1. 2. 3. 4. 5. 6. 7. 8. 9. 10. # 1. 2. 3. 4. 5. 6. 7. 8. 9. 10.	Evansville Southern Illinois Team UNI Illinois State SMS Bradley Drake Wichita State Creighton Evansville Southern Illinois Indiana State Team Drake Evansville Bradley Creighton UNI UNI Southern Illinois Wichita State	G 30 28 31 28 28 28 28 33 27 27 31	27 27 27 DUNDII Reb 1274 1033 1104 1058 1093 1249 1048 1027 1085 C 28 27 28 33 30 27 28 33	1087 1100 NG MA Avg 42.5 36.9 35.7 39.4 37.8 39.0 37.8 38.8 38.0 35.0 D SHO	40.3 40.7 IRGIN OPP 1112 990 1069 1075 1043 1078 1290 1087 1100 1235 IS icks 135 116 127 111 87 66 64	37.1 35.4 34.5 38.4 37.2 38.5 39.1 40.3 40.7 39.8 4.5 4.1 3.8 3.7 3.2 2.3 2.0	+5.4 +1.5 +1.3 +1.0 +0.5 +0.5 -1.2 -1.4 -2.7 -4.8 G G G O O O O O O O O O O
9. 10. # 1. 2. 3. 4. 5. 6. 7. 8. 9. 10. # 1. 2. 3. 4. 5. 6. 7. 8. 9. 10. #	Evansville Southern Illinois Team UNI Illinois State SMS Bradley Drake Wichita State Creighton Evansville Southern Illinois Indiana State Team Drake Evansville Bradley Creighton UNI Southern Illinois Wichita State	G 30 28 31 28 28 28 28 33 27 27 31	27 27 27 Reb 1274 1008 1108 1108 11093 1093 1048 1027 1085 G 28 27 28 33 30 27 28	1087 1100 NG MA Avg 42.5 36.9 35.7 39.4 37.8 39.0 37.8 38.8 38.0 35.0 D SHO	40.3 40.7 IRGIN OPP 1112 990 1069 1075 1043 1078 1290 1087 1100 1235 IS cks 123 116 127 1111 87 66	37.1 35.4 34.5 38.4 37.2 38.5 39.1 40.3 40.7 39.8 4.5 4.1 3.8 3.7 3.2 2.3	+5.4 +1.5 +1.3 +1.0.5 +0.5 -1.2 -1.4 -2.7 -4.8 G G G G G G G G G G G G G G G G G G G
9. 10. # 1. 2. 3. 4. 5. 6. 7. 8. 9. 10. # 1. 2. 3. 4. 5. 6. 7. 8. 9. 10. #	Evansville Southern Illinois Team UNI Illinois State SMS Bradley Drake Wichita State Creighton Evansville Southern Illinois Indiana State Team Drake Evansville Bradley Creighton UNI Southern Illinois Wichita State Illinois Bradley Creighton UNI Southern Illinois	G 30 28 31 28 28 28 28 33 27 27 31	27 27 27 DUNDII Reb 1274 1033 1108 1104 1058 1249 1048 1027 1048 27 28 27 28 27 28 33 30 27 28 31 31 28	1087 1100 NG MA Avg 42.5 36.9 35.7 39.4 37.8 39.0 37.8 38.8 38.0 35.0 D SHO	40.3 40.7 IRGIN OPP 1112 990 1075 1043 1078 1290 1087 1100 1235 IS ICKS 135 123 116 127 111 87 66 64 64 64	37.1 35.4 34.5 38.4 37.2 38.5 39.1 40.3 40.7 39.8 4.5 4.1 3.8 3.7 3.2 2.0 2.0	+5.4 +1.5 +1.3 +1.0.5 +0.5 -1.2 -1.4 -2.7 -4.8 G G G G G G G G G G G G G G G G G G G
9. 10. # 1. 2. 3. 4. 5. 6. 7. 8. 9. 10. # 1. 2. 3. 4. 5. 6. 7. 8. 9. 10. # 10. # 10.	Evansville Southern Illinois Team UNI Illinois State SMS Bradley Drake Wichita State Creighton Evansville Southern Illinois Indiana State Team Drake Evansville Bradley Creighton UNI Southern Illinois Wichita State Indiana State SMS Illinois State	G 30 28 31 28 28 28 28 33 27 27 31	27 27 27 Reb 1274 1033 1108 1104 1058 1093 1249 1048 1027 1085 G 28 27 28 33 30 27 28 31 28 ASS G	1087 1100 NG MA Avg 42.5 36.9 35.7 39.4 37.8 38.8 38.0 37.8 Blo	40.3 40.7 IRGIN OPP 1112 990 1069 1075 1043 1078 1290 1087 1100 1235 IS IS IS IS IS IS IS IS IS IS	37.1 35.4 34.5 38.5 39.1 40.7 39.8 4.5 4.1 3.8 4.5 4.1 3.8 4.5 4.1 3.8 4.5 4.1 4.1 4.1 4.1 4.1 4.1 4.1 4.1 4.1 4.1	+5.4 +1.5 +1.3 +1.0 +0.5 +0.5 -1.2 -1.4 -2.7 -4.8 G G 2 2 6 6 4 4 5 5 5 O 0 2 2 6 6 6 6 6 1
9. 10. # 1. 2. 3. 4. 5. 6. 7. 8. 9. 10. # 1. 2. 3. 4. 5. 6. 7. 8. 9. 10.	Evansville Southern Illinois Team UNI Illinois State SMS Bradley Drake Wichita State Creighton Evansville Southern Illinois Indiana State Team Drake Evansville Bradley Creighton UNI Southern Illinois Wichita State Indiana State SMS Illinois State	G 30 28 31 28 28 28 28 33 27 27 31	27 27 27 27 27 28 8cb 1104 1033 1108 1104 1058 1093 1249 1048 1027 1048 27 28 27 28 27 28 33 30 27 28 31 31 28	1087 1100 NG MA Avg 42.5 36.9 35.7 39.4 37.8 38.8 38.0 37.8 Blo	40.3 40.7 IRGIN OPP 1112 990 1069 1075 1043 1078 1290 1087 1100 1235 IS ICKS 135 123 116 127 111 87 66 64 64 48	37.1 35.4 34.5 38.5 39.1 40.7 39.8 4.5 4.1 3.8 3.7 3.2 2.0 2.0 1.7	+5.4 +1.5 +1.3 +1.0 +0.5 +0.5 -1.2 -1.4 -2.7 -4.8 G 2 2 6 6 6 6 6 1 1 G 2 2
9. 10. # 1. 2. 3. 4. 5. 6. 7. 8. 9. 10. # 1. 2. 3. 4. 5. 6. 7. 8. 9. 10. # 1. 2. 3.	Evansville Southern Illinois Team UNI Illinois State SMS Bradley Drake Wichita State Creighton Evansville Southern Illinois Indiana State Team Drake Evansville Bradley Creighton UNI Southern Illinois Wichita State Indiana State SMS Illinois State Team Evansville Indiana State Evansville Indiana State SMS Illinois State	G 30 28 31 28 28 28 28 33 27 27 31	27 27 27 27 27 28 27 28 27 28 27 28 27 28 27 28 31 31 28 27 31 28	1087 1100 NG MA Avg 42.5 36.9 35.7 39.4 37.8 38.8 38.0 37.8 Blo	40.3 40.7 IRGIN OPP 1112 990 1069 1075 1043 1290 1087 1100 1235 IS ICKS 135 123 116 127 111 87 66 64 64 48 48	37.1 35.4 34.5 38.5 39.1 40.3 40.7 39.8 Avg// 4.8 4.5 4.1 3.8 3.7 2.2 2.3 2.0 2.0 1.7 Avg// 16.5 15.3 14.5	+5.4 +1.5 +1.3 +1.0 +1.5 +0.5 -1.2 -1.4 -1.8 G 2 2 6 6 4 4 5 5 0 2 2 6 6 6 6 6 6 1 1 G 2 9 9 4 4
9. 10. # 1. 2. 3. 4. 5. 6. 7. 8. 9. 10. # 1. 2. 3. 4. 5. 6. 7. 8. 9. 10. # 1. 2. 3. 4.	Evansville Southern Illinois Team UNI Illinois State SMS Bradley Drake Wichita State Creighton Evansville Southern Illinois Indiana State Team Drake Evansville Bradley Creighton UNI Southern Illinois Wichita State Indiana State SMS Illinois State Indiana State Evansville Indiana State Bradley SMS Illinois State Bradley SMS	G 30 28 31 28 28 28 28 33 27 27 31	27 27 27 DUNDII Reb 1274 1093 1108 1104 1058 1093 1249 1048 1027 1085 G 28 27 28 33 30 27 28 31 31 28 ASSS G 27 31 28 31	1087 1100 NG MA Avg 42.5 36.9 35.7 39.4 37.8 38.8 38.0 37.8 Blo	40.3 40.7 IRGIN OPP 1112 990 1069 1075 1043 1078 1290 1087 1100 1235 IS IS IS IS IS IS IS IS IS IS	37.1 35.4 34.5 38.5 39.1 40.7 39.8 4.5 4.1 39.8 4.5 4.1 3.2 2.0 2.0 1.7 4.8 4.9 4.8 4.5 4.1 4.1 4.1 4.1 4.1 4.1 4.1 4.1 4.1 4.1	+5.4 +1.5 +1.3 +1.0 +0.5 +0.5 -1.2 -1.4 -2.7 -4.8 G 2 2 6 6 6 6 6 6 6 1
9. 10. # 1. 2. 3. 4. 5. 6. 7. 8. 9. 10. # 1. 2. 3. 4. 5. 6. 7. 8. 9. 10. # 1. 2. 3.	Evansville Southern Illinois Team UNI Illinois State SMS Bradley Drake Wichita State Creighton Evansville Southern Illinois Indiana State Team Drake Evansville Bradley Creighton UNI Southern Illinois Wichita State Indiana State SMS Illinois State Team Evansville Indiana State Evansville Indiana State SMS Illinois State	G 30 28 31 28 28 28 28 33 27 27 31	27 27 27 27 27 28 27 28 27 28 27 28 27 28 27 28 31 31 28 27 31 28	1087 1100 NG MA Avg 42.5 36.9 35.7 39.4 37.8 38.8 38.0 37.8 Blo	40.3 40.7 IRGIN OPP 1112 990 1069 1075 1043 1290 1087 1100 1235 IS ICKS 135 123 116 127 111 87 66 64 64 48 48	37.1 35.4 34.5 38.5 39.1 40.3 40.7 39.8 Avg// 4.8 4.5 4.1 3.8 3.7 2.2 2.3 2.0 2.0 1.7 Avg// 16.5 15.3 14.5	+5.4 +1.5 +1.3 +1.0 +0.5 +0.5 -1.2 -1.4 -2.7 -4.8 G 2 2 6 6 6 6 6 1 1 G 2 2 9 4 4 9 9 5 5
9. 10. # 1. 2. 3. 4. 5. 6. 7. 8. 9. 10. # 1. 2. 5. 6. 7. 8. 9. 10. \$.	Evansville Southern Illinois Team UNI Illinois State SMS Bradley Drake Wichita State Creighton Evansville Southern Illinois Indiana State Team Drake Evansville Bradley Creighton UNI Southern Illinois Wichita State Indiana State Illinois State Illinois State Illinois State Evansville Bradley Creighton UNI Southern Illinois Wichita State Indiana State SMS Illinois State Bradley SMS Southern Illinois Creighton Drake	G 30 28 31 28 28 28 28 33 27 27 31	27 27 27 27 DUNDII Reb 1274 1038 1104 1058 1093 1249 1048 1027 1085 G 28 27 28 33 30 27 28 31 31 28 31 28 31 28 31 28 31 28	1087 1100 NG MA Avg 42.5 36.9 35.7 39.4 37.8 38.8 38.0 37.8 Blo	40.3 40.7 IRGIN OPP 1112 990 1069 1075 1043 1078 1290 1087 1100 1235 IS icks 135 135 123 116 127 111 87 66 64 64 48 48 446 477 407 443 374 446 360	37.1 35.4 34.5 34.5 38.4 37.2 38.5 39.1 40.7 39.8 4.8 4.5 4.1 3.8 3.7 3.2 2.0 2.0 1.7 4.2 13.8 14.5 14.2 13.8 14.5 14.2 13.8 14.5 14.2 14.2 14.2 14.2 14.2 14.2 14.2 14.2	+5.4 +1.5 +1.3 +1.0 +1.5 +1.5 +1.3 +1.0 +1.5 +1.2 -1.4 +1.5 +1.5 +1.2 +1.2 +1.4 +1.5 +1.2 +1.2 +1.2 +1.2 +1.2 +1.2 +1.2 +1.2
9. 10. # 1. 2. 3. 4. 5. 6. 7. 8. 9. 10. # 1. 2. 3. 4. 5. 6. 7. 8. 9. 10. # 1. 2. 3. 4. 5. 6. 7. 8. 9. 10.	Evansville Southern Illinois Team UNI Illinois State SMS Bradley Drake Wichita State Creighton Evansville Southern Illinois Indiana State Team Drake Evansville Bradley Creighton UNI Southern Illinois Wichita State Indiana State SMS Illinois State Indiana State Evansville Indiana State SMS Southern Illinois Creighton UNI Team Evansville Indiana State SMS Southern Illinois Creighton Drake UNI	G 30 28 31 28 28 28 28 33 27 27 31	27 27 27 DUNDII Reb 1274 1093 1108 1093 1249 1048 1027 1085 G 28 27 28 33 30 27 28 31 31 28 ASS G 27 31 328 330 330 31 328 330 330 330 330 330 330 330 330 330 33	1087 1100 NG MA Avg 42.5 36.9 35.7 39.4 37.8 38.8 38.0 37.8 Blo	40.3 40.7 IRGIN OPP 1112 990 1069 1075 1043 1078 1290 1087 1100 1235 IS ICKS 135 123 116 127 111 87 66 64 64 48 ISS ISS ISS ISS ISS ISS ISS IS	37.1 35.4 34.5 38.5 39.1 40.3 49.7 39.8 4.5 4.1 3.8 3.7 3.2 2.0 2.0 1.7 4.8 4.8 4.5 4.1 3.8 4.5 4.1 3.8 4.5 4.1 4.3 4.5 4.1 4.0 7 4.0 4.0 7 4.0 4.0 7 4.0 4.0 4.0 4.0 4.0 4.0 4.0 4.0 4.0 4.0	+5.4 +1.5 +1.3 +1.0 +0.5 +0.5 -1.2 -1.4 -2.7 -4.8 GG 2 6 6 6 6 6 6 1 1 GG 2 9 9 9 5 5 2 6 6 6 7
# 1. 2. 3. 4. 5. 6. 7. 8. 9. 10. # 1. 2. 3. 4. 5. 6. 7. 8. 9. 10. # 1. 2. 3. 4. 5. 6. 7. 8. 9. 10.	Evansville Southern Illinois Team UNI Illinois State SMS Bradley Drake Wichita State Creighton Evansville Southern Illinois Indiana State Team Drake Evansville Bradley Creighton UNI Southern Illinois Wichita State Indiana State Illinois State Illinois State Illinois State Evansville Bradley Creighton UNI Southern Illinois Wichita State Indiana State SMS Illinois State Bradley SMS Southern Illinois Creighton Drake	G 30 28 31 28 28 28 28 33 27 27 31	27 27 27 27 DUNDII Reb 1274 1038 1104 1058 1093 1249 1048 1027 1085 G 28 27 28 33 30 27 28 31 31 28 31 28 31 28 31 28 31 28	1087 1100 NG MA Avg 42.5 36.9 35.7 39.4 37.8 38.8 38.0 37.8 Blo	40.3 40.7 IRGIN OPP 1112 990 1069 1075 1043 1078 1290 1087 1100 1235 IS icks 135 135 123 116 127 111 87 66 64 64 48 48 446 477 407 443 374 446 360	37.1 35.4 34.5 34.5 38.4 37.2 38.5 39.1 40.7 39.8 4.8 4.5 4.1 3.8 3.7 3.2 2.0 2.0 1.7 4.2 13.8 14.5 14.2 13.8 14.5 14.2 13.8 14.5 14.2 14.2 14.2 14.2 14.2 14.2 14.2 14.2	+5.4 +1.5 +1.3 +1.0 +0.5 +0.5 -1.2 -1.4 -2.7 -4.8 G 2 2 6 6 6 6 6 6 1 1 G 2 9 9 4 4 9 9 5 5 2 6 6 6 7 7 8

			STE				
	Team		G	Ste		Avg/	
١.	Indiana State		31		395	12.7	
3.	Creighton Bradley		33 28		394 315	11.9	
	Wichita State		28		301	11.2 10.7	
	SMS		31		298	9.6	
ì.	Southern Illinois		27		252	9.3	13
	Drake		28		249	8.8	
3.	Evansville		27		224	8.3	
9.	Illinois State		28 30		215 183	7.6 6.1	
υ.	ON	THE		RMAR		0.1	U
	Team	G	T	Avg	OPP	Avg I	Margin
	Indiana State	31	472	15.2	747	24.1	+8.87
2.	Creighton	33	489	14.8	677	20.5	+5.70
	Wichita State	28	469	16.8	561	20.0	+3.29
	Bradley SMS	28 31	541 581	19.3 18.7	565 553	20.2 17.8	+0.86
).).	Drake	28	510	18.2	484	17.3	-0.93
1	Southern Illinois	27	576	21.3	489	18.1	-3.22
3.	UNI	30	560	18.7	440	14.7	-4.00
3.	Illinois State	28	567	20.2	436	15.6	-4.68
Э.	Evansville	27	589	21.8	459	17.0	-4.81
			_	IOVER		0	D. C.
	Team Indiana State	G	Ast 477	Avg 15.4	Turn 472	Avg 15.2	Ratio 1.01
	Creighton	33	446	13.5	489	14.8	0.91
	SMS	31	443	14.3	581	18.7	0.76
ŀ.	Evansville	27	446	16.5	589	21.8	0.76
Ö.	Bradley	28	407	14.5	541	19.3	0.75
). 7	Wichita State Drake	28	341	12.2	469	16.8	0.73
3.	UNI	28 30	360 380	12.9 12.7	510 560	18.2 18.7	0.71 0.68
3.	Southern Illinois	27	374	13.9	576	21.2	0.65
0.		28	327	11.7	567	20.2	0.58
)FFE		REBOU	INDS		
	Team Wichita State		G 28		No. 442	Avg/ 15.7	
)	Bradley		28		44Z 436	15.7	
3.	Creighton		33		511	15.4	
1.	UNI		30		446	14.8	7
Ď.	Southern Illinois		27		371	13.7	
). 7.	Illinois State Indiana State		28		376	13.4	
3.	Evansville		31 27		393 323	12.6	
).	Drake		28		314	11.2	
	SMS		31		342	11.0	
		DEFE	NSIVE	REBOU	NDS		71 T
	Team		G		No.	Avg/	
	UNI Evansville		30 27	100	328	27.6 26.8	
3.	Drake		28		725 744	26.5	
	SMS		31		766	24.7	
	Southern Illinois		27		656	24.3	
ì.	Bradley		28		668	23.8	
	Illinois State		28		657	23.4	
	Wichita State Creighton		28 33		651 738	23.2 22.3	
	Indiana State		31		738 692	22.3	
		OINT		GOALS			
	Team		G		FG	Avg/	G
	Creighton		33		259	7.8	35
	Indiana State		31		218	7.0	
3.	SMS		31		215	6.9	
5.	Evansville UNI		27 30		161 161	5.9 5.3	
	Drake		28		143	5.1	
	Wichita State		28		142	5.0	
	Southern Illinois		27		123	4.5	6
3.	Illinois State		28		109	3.8	
3.).			28		100	3.5	1
3.).	Bradley		20				
3.).			20				
3.).			20				
3.			20				
3.).			20				

MVC Individual All-Game Statistics



	SCORING								
#	Player-Team	G FG	3FG	FT	Pts	Avg/G			
1.	Mennen, Kourtney-INS	31 190	82	116	578	18.6			
2.	Miller, Katie-UNI	29 149	53	158	509	17.6			
3.	Gray, Jamie-UE	27 172	22	101	467	17.3			
4.	Swisher, Amy-UNI	30 208	32	70	518	17.3			
5.	Neneman, Christy-CU	33 194	38	130	556	16.8			
6.	Bennett, Carla-DU	28 177	0	103	457	16.3			
7.	Dixon, Carlesa-WSU	25 144	29	85	402	16.1			
8.	McDowell, Molly-SIU	27 130	34	113	407	15.1			
9.	Buckner, Angela-WSU	28 151	6	109	417	14.9			
10.	Koch, Kari-SMS	31 163	52	78	456	14.7			


	FREE THROW PCT	(Min	. 2.0 m	ade pe	er game)
#	Player-Team	G	FTM	FTA	Pct	
1.	McDowell, Molly-SIU	27	113	125	.904	
2.	Miller, Katie-UNI	29	158	182	.868	
3.	Mennen, Kourtney-INS	31	116	135	.859	
4.	Lingor, Jenni-SMS	31	80	97	.825	
5.	Koch, Kari-SMS	31	78	95	.821	
6.	Neneman, Christy-CU	33	130	159	.818	
7.	Boeglin, Melanie-INS	31	139	172	.808	
8.	Sides, Mandy-BU	26	53	68	.779	
9.	Dixon, Carlesa-WSU	25	85	110	.773	
10.	Swisher, Amy-UNI	30	70	91	.769	

	REBOUNDING										
#	Player-Team	G	OFF	DEF	TOT	Avg/G					
1.	Buckner, Angela-WSU	28	126	240	366	13.1					
2.	Cook, Alex-UNI	30	100	260	360	12.0					
3.	Gray, Jamie-UE	27	76	220	296	11.0					
4.	Bennett, Carla-DU	28	66	172	238	8.5					
5.	Dixon, Carlesa-WSU	25	76	103	179	7.2					
6.	Burchill, Allison-DU	28	62	129	191	6.8					
7.	Neneman, Christy-CU	33	67	151	218	6.6					
8.	Swisher, Amy-UNI	30	66	119	185	6.2					
9.	Williams, Dena-BU	28	57	114	171	6.1					
10.	Berwanger, Katie-SIU	27	80	78	158	5.9					

	S	TEALS			
#	Player-Team	G	S	Avg/G	
1.	Boeglin, Melanie-INS	31	117	3.77	
2.	Koch, Kari-SMS	31	97	3.13	
3.	Spanheimer, Laura-CU	33	93	2.82	
4.	Mosley, Ja'Nae'-DU	28	75	2.68	
5.	Banks, April-WSU	27	72	2.67	
6.	Love, Rasheeda-BU	28	66	2.36	
7.	Lingor, Jenni-SMS	31	64	2.06	
8.	McDowell, Molly-SIU	27	54	2.00	
9.	Phillips, Hillary-SIU	27	52	1.93	
10.	Neneman, Christy-CU	33	63	1.91	

	FIELD GOAL PCT	(Min.	3.0 ma	ade pe	r game)
#	Player-Team	G	FG	FGA	Pct
1.	Chelleen, Ashley-BU	28	108	191	.565
2.	Bennett, Carla-DU	28	177	321	.551
3.	Hayes, Jenna-UE	27	134	252	.532
4.	Tierney, Meg-SMS	31	116	233	.498
5.	Dixon, Carlesa-WSU	25	144	296	.486
6.	Banks, April-WSU	27	92	190	.484
7.	Koch, Kari-SMS	31	163	340	.479
8.	Cook, Alex-UNI	30	129	278	.464
9.	Boeglin, Melanie-INS	31	114	247	.462
10.	Gray, Jamie-UE	27	172	375	.459


	3-POINT FG PCT (M	lin. 1.0 r	nade pe	r game)	
#	Player-Team	G	3FG	FGA	Pct
1.	Spanheimer, Laura-CU	33	77	168	.458
2.	Mennen, Kourtney-INS	31	82	192	.427
3.	Kirby, Alissa-UE	27	53	125	.424
4.	Verhoff, Lisa-INS	30	42	101	.416
5 .	Miller, Katie-UNI	29	53	130	.408
6.	Lingor, Jenni-SMS	31	71	175	.406
7.	Koch, Kari-SMS	31	52	129	.403
8.	Klaassen, Sarah-SMS	31	38	95	.400
9.	Chambers, Natalie-INS	31	32	82	.390
10.	Berry, Emily-UNI	29	59	153	.386



	3-POIN	FG M	ADE		
#	Player-Team	G	3FG	Avg/G	
1.	Mennen, Kourtney-INS	31	82	2.65	
2.	Spanheimer, Laura-CU	33	77	2.33	
3.	Lingor, Jenni-SMS	31	71	2.29	
4.	Finch, Dayna-CU	30	63	2.10	
5.	Berry, Emily-UNI	29	59	2.03	
6.	Kirby, Alissa-UE	27	53	1.96	
7.	Campbell, Cammie-UE	27	51	1.89	
8.	Miller, Katie-UNI	29	53	1.83	
9.	Huggins, Tisharria-WSU	28	51	1.82	
10.	Koch, Kari-SMS	31	52	1.68	

	ASSI	STS		
#	Player-Team	G	Α	Avg/G
1.	Boeglin, Melanie-INS	31	169	5.45
2.	Love, Rasheeda-BU	28	125	4.46
3.	Hohenberger, Morgan-SMS	31	132	4.26
4.	Kirby, Alissa-UE	27	112	4.15
5.	King, Raeven-WSU	28	109	3.89
6.	McDowell, Molly-SIU	27	103	3.81
7.	Berry, Emily-UNI	29	107	3.69
8.	Koch, Kari-SMS	31	112	3.61
9.	Snyder, Kendra-UE	25	85	3.40
10.	Neneman, Christy-CU	33	106	3.21

	BLOCK	ED SHO	TS		
#	Player-Team	G	В	Avg/G	
1.	Bennett, Carla-DU	28	63	2.25	
2.	Hayes, Jenna-UE	27	53	1.96	
3.	Williams, Dena-BU	28	40	1.43	
4.	Sorrell, Katie-UNI	30	32	1.07	
5.	Hager, Cassie-UNI	24	23	0.96	
6.	Gray, Jamie-UE	27	25	0.93	
7.	Busbey, Stephanie-SMS	21	19	0.90	
8.	McDowell, Molly-SIU	27	23	0.85	
9.	Seltzer, Heidi-UE	26	21	0.81	
10.	Phillips, Hillary-SIU	27	21	0.78	



	ASSIST/TURNOVER RA	TIC	(Mi	n. 3.0	assis	ts/ga	me)
#	Team	G	Α	Avg	T	Avg	Ratio
1.	Boeglin, Melanie-INS	31	169	5.5	75	2.4	2.25
2.	Love, Rasheeda-BU	28	125	4.5	89	3.2	1.40
3.	King Raeven-WSU	28	109	3.9	84	3.0	1.30
4.	Neneman, Christy-CU	33	106	3.2	88	2.7	1.20
5.	Kirby, Alissa-UE	27	112	4.1	93	3.4	1.20
6.	Berry, Emily-UNI	29	107	3.7	100	3.4	1.07
7.	Hohenberger, Morgan-SMS	31	132	4.3	128	4.1	1.03
8.	McDowell, Molly-SIU	27	103	3.8	102	3.8	1.01
9.	Koch, Kari-SMS	31	112	3.6	112	3.6	1.00
10.	Huggins, Tisharria-WSU	28	89	3.2	95	3.4	0.94

	OFFENSIV			A 10	
#	Player-Team	G	No.	Avg/G	
1.	Buckner, Angela-WSU	28	126	4.50	
2.	Cook, Alex-UNI	30	100	3.33	
3.	Dixon, Carlesa-WSU	25	76	3.04	
4.	Berwanger, Katie-SIU	27	80	2.96	
5.	Gray, Jamie-UE	27	76	2.81	
6.	Bailey, Sara-BU	25	61	2.44	
7.	Skrabalova, Zora-ILS	28	67	2.39	
8.	Bennett, Carla-DU	28	66	2.36	
9.	Chelleen, Ashley-BU	28	62	2.21	
Bu	rchill, Allison-DU	28	62	2.21	

	DEFENSIV	DEFENSIVE REBOUNDS					
#	Player-Team	G	No.	Avg/G	Т		
1.	Cook, Alex-UNI	30	260	8.67			
2.	Buckner, Angela-WSU	28	240	8.57			
3.	Gray, Jamie-UE	27	220	8.15			
4.	Bennett, Carla-DU	28	172	6.14			
5.	Burchill, Allison-DU	28	129	4.61			
6.	Neneman, Christy-CU	33	151	4.58			
7.	Head, Maureen-DU	26	110	4.23			
8.	Dixon, Carlesa-WSU	25	103	4.12			
9.	Williams, Dena-BU	28	114	4.07			
10.	Swisher, Amy-UNI	30	119	3.97			



MVC Conference Games Only Statistics


		CORIN	G OFFEN	ISE		
#`	Team	G	W-L	Pts	Avg/G	
1.	Indiana State Creighton	18 18	13-5 13-5	1449 1346	80.5 74.8	
3.	UNI	18	12-6	1285	71.4	
4.	SMS	18	11-7	1282	71.2	
5.	Wichita State	18	8-10	1260	70.0	
6.	Evansville	18	5-13	1214	67.4	
7.	Bradley	18	9-9	1209	67.2	
8.	Drake	18	11-7	1134	63.0	
9.	Southern Illinois Illinois State	18 18	3-15 5-13	1124 1066	62.4 59.2	
10.	7.11.1.2.12		G DEFEN		39.2	
#	Team	G	Pts	Avg/G		
1.	Drake	18	1043	57.9		
2.	SMS	18	1112	61.8		
3.	Creighton	18	1182	65.7		
4. 5.	Illinois State Bradley	18 18	1212 1220	67.3 67.8		
6.	UNI	18	1234	68.6		
7.	Indiana State	18	1263	70.2		
8.	Wichita State	18	1313	72.9		
9.	Southern Illinois	18	1395	77.5		
	Evansville	18	1395	77.5		
#	Team	SCORIN G	IG MAR	GIN DEF	Margin	
1.	Indiana State	18	80.5	70.2	+10.3	
2.	SMS	18	71.2	61.8	+9.4	
3.	Creighton	18	74.8	65.7	+9.1	
4.	Drake	18	63.0	57.9	+5.1	
5.	UNI	18	71.4	68.6	+2.8	
6. 7.	Bradley Wichita State	18 18	67.2 70.0	67.8 72.9	-0.6 -2.9	
8.	Illinois State	18	59.2	67.3	-8.1	
9.	Evansville	18	67.4	77.5	-10.1	
10.	Southern Illinois	18	62.4	77.5	-15.1	
			N PERC			
1.	Team Indiana State	G 18	FTM 376	FTA 476	Pct .790	
	UNI	18	300	396	.758	
3.	SMS	18	264	361	.731	
4.	Creighton	18	198	280	.707	
5.	Drake	18	265	376	.705	
6.	Illinois State	18	227	324	.701	
7. 8.	Wichita State Southern Illinois	18 18	332 207	477 299	.696 .692	
9.	Evansville	18	254	372	.683	
	Bradley	18	273	400	.683	
	FIEL	D GOA	L PERCE	NTAGE		
#	Team	G	FG	FGA	Pct	
1.	SMS Indiana State	18 18	449 469	1001 1059	.449 .443	
3.	UNI	18	445	1070	.416	
4.	Drake	18	391	941	.416	
5.	Evansville	18	422	1021	.413	
6.	Creighton	18	501	1236	.405	
7.	Bradley	18	435	1087	.400	
8. 9.	Illinois State Wichita State	18 18	383 423	977 1101	.392	
	Southern Illinois	18	413	1098	.384 .376	
			PCT DI			
#	Team	G	FG	FGA	Pct	
1.	Drake	18	352	1039	.339	
2.	Bradley	18	411	1062	.387	
3.	SMS UNI	18 18	411 445	1046 1127	.393 . 395	
5.	Evansville	18	507	1208	.420	
6.	Southern Illinois	18	469	1114	.420	
7.	Creighton	18	422	1000	.422	
8.	Indiana State	18	446	1029	.433	
9.	Illinois State	18	431	982	.439	
10.	Wichita State	18	437	984	.444	
	3-DUINIT	FIELD (GOAL PI			
μ		^	FO			
#	Team	G 18	FG 135	FGA 329	Pct .410	
# 1. 2.		G 18 18	FG 135 120	329 322	.410 .373	
1. 2. 3.	Team Indiana State SMS UNI	18 18 18	135 120 95	329 322 262	.410 .373 .363	
1. 2.	Team Indiana State SMS	18 18	135 120	329 322	.410 .373	

5.	Evansville		18	116	333	.348	
6. 7.	Drake Southern Illinois		18 18	87 91	252 283	.345	
8.	Illinois State		18	73	240	.304	
9.	Bradley Wichita State		18 18	66 82	226 348	.292	
10.	3-POIN	T EII					
#	Team		G	FG	FGA	Pct	
1.	SMS		18	99	337	.294	
2.	Drake Creighton		18 18	96 62	296 190	.324	
4.	Bradley		18	114	348	.328	
5. 6.	Illinois State Indiana State		18 18	88 112	267 333	.330 .336	
7.	UNI		18	86	253	.340	
8.	Southern Illinois		18	107	312	.343	
9. 10.	Evansville Wichita State		18 18	138 109	375	.368	
		EB0	UNDIN				
#	Team		G	Reb	Avg/G		
1. 2.	UNI Bradley		18 18	783 746	43.5 41.4		
3.	Wichita State		18	700	38.9		
4.	Drake		18	698 691	38.8		
5. 6.	Creighton Evansville		18 18	690	38.4 38.3		
7.	Southern Illinois		18	681	37.8		
8. 9.	SMS Illinois State		18 18	669 638	37.2 35.4		
10.	Indiana State		18	580	32.2		
		EBO	UNDIN	IG DE Reb			
1.	Team Illinois State		G 18	620	Avg/G 34.4		
2.	SMS		18	626	34.8		
<i>3</i> . 4.	UNI Drake		18 18	639 653	35.5 36.3		
5.	Wichita State		18	688	38.2		
6. 7.	Bradley Indiana State		18 18	695 720	38.6		
	mulana State		10	/ ZU	40.0		
8. 9.	Creighton Evansville		18 18	730 742	40.6 41.2		
8. 9.	Creighton Evansville Southern Illinois	ED	18 18 18	730 742 763	40.6 41.2 42.4		
8. 9. 10.	Creighton Evansville Southern Illinois	G	18 18 18 DUNDIN TEAM	730 742 763	40.6 41.2 42.4 IRGIN OPP	Avg M	largin
8. 9. 10. #	Creighton Evansville Southern Illinois Team UNI	G 18	18 18 18 DUNDIN TEAM 783	730 742 763 NG MA Avg 43.5	40.6 41.2 42.4 ARGIN OPP 639	35.5	+8.0
8. 9. 10.	Creighton Evansville Southern Illinois	G	18 18 18 DUNDIN TEAM	730 742 763 NG MA Avg	40.6 41.2 42.4 IRGIN OPP		
8. 9. 10. # 1. 2. 3. 4.	Creighton Evansville Southern Illinois Team UNI Bradley Drake SMS	G 18 18 18 18	18 18 DUNDIN TEAM 783 746 698 669	730 742 763 VG MA Avg 43.5 41.4 38.8 37.2	40.6 41.2 42.4 ARGIN OPP 639 698 653 626	35.5 38.6 36.3 34.8	+8.0 +2.8 +2.5 +2.4
8. 9. 10. # 1. 2. 3. 4. 5.	Creighton Evansville Southern Illinois Team UNI Bradley Drake SMS Illinois State	G 18 18 18 18	18 18 18 DUNDIN TEAM 783 746 698 669 638	730 742 763 VG MA Avg 43.5 41.4 38.8 37.2 35.4	40.6 41.2 42.4 RGIN OPP 639 698 653	35.5 38.6 36.3 34.8 34.4	+8.0 +2.8 +2.5 +2.4 +1.0
8. 9. 10. # 1. 2. 3. 4. 5. 6. 7.	Creighton Evansville Southern Illinois Team UNI Bradley Drake SMS SMS Wichita State Wichita State Creighton	G 18 18 18 18 18 18	18 18 18 DUNDIN TEAM 746 698 669 638 700 691	730 742 763 NG MA Avg 43.5 41.4 38.8 37.2 35.4 38.9 38.4	40.6 41.2 42.4 ARGIN OPP 639 698 653 626 620 688 730	35.5 38.6 36.3 34.8 34.4 38.2 40.6	+8.0 +2.8 +2.5 +2.4 +1.0 +0.7 -2.2
8. 9. 10. # 1. 2. 3. 4. 5. 6. 7. 8.	Creighton Evansville Southern Illinois Team UNI Bradley Drake SMS Illinois State Wichita State Creighton Evansville	G 18 18 18 18 18 18 18 18	18 18 18 18 DUNDIN TEAM 783 746 698 669 638 700 691 690	730 742 763 NG MA Avg 43.5 41.4 38.8 37.2 35.4 38.9 38.4 38.3	40.6 41.2 42.4 IRGIN OPP 639 698 653 626 620 688 730 742	35.5 38.6 36.3 34.8 34.4 38.2 40.6 41.2	+8.0 +2.8 +2.5 +2.4 +1.0 +0.7 -2.2 -2.9
8. 9. 10. # # 1. 2. 3. 4. 5. 6. 7. 8. 9.	Creighton Evansville Southern Illinois Team UNI Bradley Drake SMS Illinois State Wichita State Creighton Evansville	G 18 18 18 18 18 18	18 18 18 DUNDIN TEAM 746 698 669 638 700 691	730 742 763 NG MA Avg 43.5 41.4 38.8 37.2 35.4 38.9 38.4	40.6 41.2 42.4 ARGIN OPP 639 698 653 626 620 688 730	35.5 38.6 36.3 34.8 34.4 38.2 40.6	+8.0 +2.8 +2.5 +2.4 +1.0 +0.7 -2.2
8. 9. 10. # 1. 2. 3. 4. 5. 6. 7. 8. 9. 10.	Creighton Evansville Southern Illinois Team UNI Bradley Drake SMS Illinois State Wichita State Creighton Evansville Southern Illinois Indiana State	G 18 18 18 18 18 18 18 18 18 18	18 18 18 DUNDIN TEAM 746 698 669 638 700 691 690 681 580	730 742 763 NG MA Avg 43.5 41.4 38.8 37.2 35.4 38.9 38.4 38.3 37.8 32.2 D SHO	40.6 41.2 42.4 IRGIN OPP 639 698 653 626 620 688 730 742 763 720	35.5 38.6 36.3 34.8 34.4 38.2 40.6 41.2 42.4	+8.0 +2.8 +2.5 +2.4 +1.0 +0.7 -2.2 -2.9 -4.6
8. 9. 10. # # 1. 2. 3. 4. 5. 6. 7. 8. 9.	Creighton Evansville Southern Illinois Team UNI Bradley Drake SMS Illinois State Wichita State Creighton Evansville Southern Illinois	G 18 18 18 18 18 18 18 18 18 18	18 18 18 DUNDIN TEAM 746 698 669 638 700 691 690 681 580	730 742 763 VG MA Avg 43.5 41.4 38.8 37.2 35.4 38.9 38.4 38.3 37.8 32.2	40.6 41.2 42.4 IRGIN OPP 698 653 626 620 688 730 742 763 720	35.5 38.6 36.3 34.8 34.4 38.2 40.6 41.2 42.4	+8.0 +2.8 +2.5 +2.4 +1.0 +0.7 -2.2 -2.9 -4.6
8. 9. 10. # 1. 2. 3. 4. 5. 6. 7. 8. 9. 10. # 1. 2.	Creighton Evansville Southern Illinois Team UNI Bradley Drake SMS Illinois State Wichita State Creighton Evansville Southern Illinois Indiana State Team Drake Bradley	G 18 18 18 18 18 18 18 18 18 18	18 18 18 18 DUNDIN TEAM 783 746 698 669 638 700 691 690 681 580 OCKE G BI	730 742 763 VG MA Avg 43.5 41.4 38.8 37.2 35.4 38.9 38.4 38.3 37.8 32.2 D SHO ocks 100 82	40.6 41.2 42.4 IRGIN OPP 639 698 653 626 620 688 730 742 763 720 TS Avg/G 5.56 4.56	35.5 38.6 36.3 34.8 34.4 38.2 40.6 41.2 42.4	+8.0 +2.8 +2.5 +2.4 +1.0 +0.7 -2.2 -2.9 -4.6
8. 9. 10. # 1. 2. 3. 4. 5. 6. 7. 8. 9. 10. # 1. 2. 3.	Creighton Evansville Southern Illinois Team UNI Bradley Drake SMS Illinois State Wichita State Creighton Evansville Southern Illinois Indiana State Team Drake Bradley Creighton	G 18 18 18 18 18 18 18 18 18 18	18 18 18 18 DUNDIN TEAM 783 746 698 669 638 700 691 690 681 580 DOKE G B 18 18	730 742 763 VG MAV 43.5 41.4 38.8 37.2 35.4 38.9 38.4 38.3 37.8 32.2 D SHO 0 ecks 100 82 73	40.6 41.2 42.4 IRGIN OPP 639 698 653 626 620 688 730 742 763 720 TS Avg/G 5.56 4.56 4.06	35.5 38.6 36.3 34.8 34.4 38.2 40.6 41.2 42.4	+8.0 +2.8 +2.5 +2.4 +1.0 +0.7 -2.2 -2.9 -4.6
8. 9. 10. # 1. 2. 3. 4. 5. 6. 7. 8. 9. 10. # 1. 2. 3. 4. 4.	Creighton Evansville Southern Illinois Team UNI Bradley Drake SMS SMS Illinois State Wichita State Creighton Evansville Southern Illinois Indiana State Team Drake Bradley Creighton UNI Evansville	G 18 18 18 18 18 18 18 18 18 18	18 18 18 18 18 18 17 17 18 18 18 18 18 18 18 18 18	730 742 763 NG M.P. Avg 43.5 41.4 38.8 37.2 38.4 38.3 37.8 32.2 D SHO 00cks 100 82 73 72 72	40.6 41.2 42.4 IRGIN OPP 698 653 626 620 688 730 742 763 720 TS Avg/G 4.56 4.06 4.00 4.00	35.5 38.6 36.3 34.8 34.4 38.2 40.6 41.2 42.4	+8.0 +2.8 +2.5 +2.4 +1.0 +0.7 -2.2 -2.9 -4.6
8. 9. 10. # 1. 2. 3. 4. 5. 6. 7. 8. 9. 10. # 1. 2. 3. 4. 6.	Creighton Evansville Southern Illinois Team UNI Bradley Drake SMS Illinois State Wichita State Creighton Evansville Southern Illinois Indiana State Team Drake Bradley Creighton UNI Evansville Southern Illinois	G 18 18 18 18 18 18 18 18 18 18	18 18 18 18 18 18 18 19 10 10 10 10 10 10 10 10 10 10 10 10 10	730 742 763 IG M/A Avg 43.5 41.4 38.8 37.2 35.4 38.9 38.8 32.2 D SHO ocks 100 82 73 72 58	40.6 41.2 42.4 IRGIN OPP 698 653 626 620 688 730 742 763 720 TS Avg/G 4.56 4.06 4.00 4.00 3.22	35.5 38.6 36.3 34.8 34.4 38.2 40.6 41.2 42.4	+8.0 +2.8 +2.5 +2.4 +1.0 +0.7 -2.2 -2.9 -4.6
8. 9. 10. # 1. 2. 3. 4. 5. 6. 7. 8. 9. 10. # 1. 2. 3. 4. 4.	Creighton Evansville Southern Illinois Team UNI Bradley Drake SMS SMS Illinois State Wichita State Creighton Evansville Southern Illinois Indiana State Team Drake Bradley Creighton UNI Evansville	G 18 18 18 18 18 18 18 18 18 18	18 18 18 18 18 18 17 17 18 18 18 18 18 18 18 18 18	730 742 763 NG M.P. Avg 43.5 41.4 38.8 37.2 38.4 38.3 37.8 32.2 D SHO 00cks 100 82 73 72 72	40.6 41.2 42.4 IRGIN OPP 698 653 626 620 688 730 742 763 720 TS Avg/G 4.56 4.06 4.00 4.00	35.5 38.6 36.3 34.8 34.4 38.2 40.6 41.2 42.4	+8.0 +2.8 +2.5 +2.4 +1.0 +0.7 -2.2 -2.9 -4.6
8. 9. 10. # 1. 2. 3. 4. 5. 6. 7. 8. 9. 10. # 1. 2. 3. 4. 6. 7. 8. 9.	Creighton Evansville Southern Illinois Team UNI Bradley Drake SMS Illinois State Wichita State Creighton Evansville Southern Illinois Indiana State Team Drake Bradley Creighton UNI Evansville Southern Illinois SMS Wichita State Indiana State	G 18 18 18 18 18 18 18 18 18 18	18 18 18 18 18 18 18 18 18 746 698 669 638 700 691 690 681 18 18 18 18 18 18	730 742 763 Avg Avg 4 41.4 38.8 37.2 35.4 38.9 38.4 38.3 37.2 D SHO 0 cks 100 82 72 72 72 58 44 43 93 64 93 93 93 94 94 95	40.6 41.2 42.4 IRGIN OPP 639 698 653 626 620 688 730 742 763 720 TS Avg/G 4.06 4.00 4.00 3.22 2.44 2.17 2.00	35.5 38.6 36.3 34.8 34.4 38.2 40.6 41.2 42.4	+8.0 +2.8 +2.5 +2.4 +1.0 +0.7 -2.2 -2.9 -4.6
8. 9. 10. # 1. 2. 3. 4. 5. 6. 7. 8. 9. 10. # 1. 2. 3. 4. 6. 7. 8. 9.	Creighton Evansville Southern Illinois Team UNI Bradley Drake SMS Illinois State Wichita State Creighton Evansville Southern Illinois Indiana State Team Drake Bradley Creighton UNI Evansville Southern Illinois SMS Wichita State	G 18 18 18 18 18 18 18 18 18 18	18 18 18 18 18 18 18 18 18 746 698 669 638 700 691 690 681 18 18 18 18 18 18 18 18 18	730 742 763 Avg Avg 5 41.4 38.8 37.2 35.4 38.9 38.4 38.3 32.2 D SHO ocks 100 82 72 72 72 58 44 43 39 36 36 32	40.6 41.2 42.4 IRGIN OPP 639 698 653 626 620 742 763 720 TS Avg/G 5.56 4.06 4.00 4.00 3.22 2.44 2.17	35.5 38.6 36.3 34.8 34.4 38.2 40.6 41.2 42.4	+8.0 +2.8 +2.5 +2.4 +1.0 +0.7 -2.2 -2.9 -4.6
8. 9. 10. # 1. 2. 3. 4. 5. 6. 7. 8. 9. 10. # 1. 2. 3. 4. 6. 7. 8. 9. 10. # 1. 2. 3. 4. 6. 7. 8. 9. 10. # # 1. 4. 6. 7. 8. 9. 10.	Creighton Evansville Southern Illinois Team UNI Bradley Drake SMS SMS Wichita State Creighton Evansville Southern Illinois Indiana State Team Drake Bradley Creighton UNI Evansville Southern Illinois SMS Wichita State Illinois SMS Wichita State Illinois State	G 18 18 18 18 18 18 18 18 18 18	18 18 18 18 18 18 18 18 18 746 698 669 638 669 681 818 18 18 18 18 18 18 18 18 18 18 18	730 742 763 VG MA Avg 43.5 41.4 38.8 37.2 35.4 38.9 38.4 38.3 37.8 37.8 37.8 37.8 37.8 37.8 37.8	40.6 41.2 42.4 IRGIN OPP 639 698 653 626 620 688 730 742 763 720 TS Avg/G 4.06 4.06 4.00 3.22 2.44 2.17 2.00 1.78 Avg/G	35.5 38.6 36.3 34.8 34.4 38.2 40.6 41.2 42.4	+8.0 +2.8 +2.5 +2.4 +1.0 +0.7 -2.2 -2.9 -4.6
8. 9. 10. # 1. 2. 3. 4. 5. 6. 7. 8. 9. 10. # 1. 2. 3. 4. 6. 7. 8. 9. 10. # 1.	Creighton Evansville Southern Illinois Team UNI Bradley Drake SMS Illinois State Wichita State Creighton Evansville Southern Illinois Indiana State Team Drake Bradley Creighton UNI Evansville Southern Illinois SMS Wichita State Indiana State Illinois State Illinois State	G 18 18 18 18 18 18 18 18 18 18	18 18 18 18 18 18 18 18 746 698 669 690 691 690 00CKE G Bi 18 18 18 18 18 18 18 18 18 18 18 18 18	730 742 763 VG MA Avg 43.5 41.4 38.8 37.2 35.4 38.9 38.4 38.3 37.8 32.2 D SHO ocks 72 72 72 72 72 72 72 73 73 72 72 73 73 72 72 73 73 73 72 72 73 73 73 73 73 75 75 75 75 75 75 75 75 75 75 75 75 75	40.6 41.2 42.4 IRGIN OPP 639 698 653 626 620 688 730 742 763 720 TS Avg/G 4.06 4.06 4.00 3.22 2.44 2.17 2.00 1.78 Avg/G 16.94	35.5 38.6 36.3 34.8 34.4 38.2 40.6 41.2 42.4	+8.0 +2.8 +2.5 +2.4 +1.0 +0.7 -2.2 -2.9 -4.6
8. 9. 10. # 1. 2. 3. 4. 5. 6. 7. 8. 9. 10. # 1. 2. 3. 4. 6. 7. 8. 9. 10. # 1. 2. 3. 4. 6. 7. 8. 9. 10. # # 1. 4. 6. 7. 8. 9. 10.	Creighton Evansville Southern Illinois Team UNI Bradley Drake SMS SMS Wichita State Creighton Evansville Southern Illinois Indiana State Team Drake Bradley Creighton UNI Evansville Southern Illinois SMS Wichita State Illinois SMS Wichita State Illinois State	G 18 18 18 18 18 18 18 18 18 18	18 18 18 18 18 18 18 18 18 746 698 669 638 669 681 818 18 18 18 18 18 18 18 18 18 18 18	730 742 763 VG MA Avg 43.5 41.4 38.8 37.2 35.4 38.9 38.4 38.3 37.8 37.8 37.8 37.8 37.8 37.8 37.8	40.6 41.2 42.4 IRGIN OPP 639 698 653 626 620 688 730 742 763 720 TS Avg/G 4.06 4.06 4.00 3.22 2.44 2.17 2.00 1.78 Avg/G	35.5 38.6 36.3 34.8 34.4 38.2 40.6 41.2 42.4	+8.0 +2.8 +2.5 +2.4 +1.0 +0.7 -2.2 -2.9 -4.6
8. 9. 10. # 1. 2. 3. 4. 6. 7. 8. 9. 10. # 1. 2. 3. 4. 6. 7. 8. 9. 10. # 1. 2. 3. 4.	Creighton Evansville Southern Illinois Team UNI Bradley Drake SMS SMS Illinois State Wichita State Creighton Evansville Southern Illinois Indiana State Team Drake Bradley Creighton UNI Evansville Southern Illinois SMS Wichita State Illinois State Illinois State Illinois State Illinois State SMS Team Evansville Fouthern Illinois SMS Wichita State Illinois State Illinois State	G 18 18 18 18 18 18 18 18 18 18	18 18 18 18 18 18 18 18 18 18 18 18 18 1	730 742 763 VG MP Avg 43.54 41.4 38.8 37.2 35.4 38.9 38.4 38.3 37.8 32.2 D SHO ocks 100 82 73 72 72 58 44 39 36 32 ISTS sists 305 287 282 254	40.6 41.2 42.4 IRGIN OPP 639 698 653 626 620 688 730 742 763 720 TS Avg/G 4.06 4.00 3.22 2.44 2.17 2.07 1.78 Avg/G 16.94 15.94 15.967 14.11	35.5 38.6 36.3 34.8 34.4 38.2 40.6 41.2 42.4	+8.0 +2.8 +2.5 +2.4 +1.0 +0.7 -2.2 -2.9 -4.6
8. 9. 10. # 1. 2. 3. 4. 5. 6. 7. 8. 9. 10. # 1. 2. 3. 4. 6. 7. 8. 9. 10. # 1. 2. 3.	Creighton Evansville Southern Illinois Team UNI Bradley Drake SMS Illinois State Wichita State Creighton Evansville Southern Illinois Indiana State Team Drake Bradley Creighton UNI Evansville Southern Illinois Indiana State Illinois SMS Wichita State Indiana State Illinois State Illinois State	G 18 18 18 18 18 18 18 18 18 18	18 18 18 18 18 18 18 18 18 18 18 18 18 1	730 742 763 VG MA Avg 43.5 41.4 38.8 37.2 35.4 38.9 38.4 38.3 37.8 32.2 D SHO D SHO 100 ecks 100 ecks 44 39 36 32 72 72 72 72 72 72 72 72 72 72 72 72 72	40.6 41.2 42.4 IRGIN OPP 639 698 653 626 620 688 730 742 763 720 TS Avg/G 4.06 4.06 4.00 3.22 2.44 2.17 2.00 1.78 Avg/G 16.94 15.67 4.11 13.94	35.5 38.6 36.3 34.8 34.4 38.2 40.6 41.2 42.4	+8.0 +2.8 +2.5 +2.4 +1.0 +0.7 -2.2 -2.9 -4.6
8. 9. 10. # 1. 2. 3. 4. 5. 6. 7. 8. 9. 10. # 1. 2. 3. 4. 6. 7. 8. 9. 10. # 1. 2. 3. 4. 5. 6. 7.	Creighton Evansville Southern Illinois Team UNI Bradley Drake SMS Millinois State Wichita State Creighton Evansville Southern Illinois Indiana State Team Drake Bradley Creighton UNI Evansville Southern Illinois SMS Wichita State Indiana State Illinois State Illinois State Team Evansville Indiana State Illinois State Creighton UNI Team Evansville Indiana State Illinois State Creighton UNI Southern Illinois	G 18 18 18 18 18 18 18 18 18 18	18	730 742 763 Avg Avg 43.5 41.4 38.8 37.2 35.4 38.9 38.4 38.3 32.2 D SHO ocks 100 82 72 72 72 72 72 73 36 32 ISTS sists 305 305 2254 2254 2241	40.6 41.2 42.4 IRGIN OPP 639 698 653 626 620 688 730 742 763 720 TS Avg/G 5.56 4.06 4.00 3.22 2.44 2.17 2.00 1.78 Avg/G 16.94 15.67 14.11 13.94 13.39	35.5 38.6 36.3 34.8 34.4 38.2 40.6 41.2 42.4	+8.0 +2.8 +2.5 +2.4 +1.0 +0.7 -2.2 -2.9 -4.6
# 1.2 2 3 4 4 5 . 6 6 7 7 8 8 9 . 10 . # 1 2 2 3 4 4 5 . 6 6 7 7 8 . 9 . 10 . # 1 2 2 3 . 4 4 . 5 . 6 6 7 7 8 .	Creighton Evansville Southern Illinois Team UNI Bradley Drake SMS Illinois State Wichita State Creighton Evansville Southern Illinois Indiana State Team Drake Bradley Creighton UNI Evansville Southern Illinois SMS Wichita State Illinois State Illinois State Illinois State Team Evansville Southern Illinois SMS Wichita State Illinois State Illinois State State Team Evansville Southern Illinois SMS Creighton UNI Southern Illinois STATE OTHERNOON STATE SOUTHERNOON UNI SOUTHERNOON UNI SOUTHERNOON Drake	G 18 18 18 18 18 18 18 18 18 18	18 18 18 18 18 18 18 18 18 18 18 18 18 1	730 742 763 VG M/ Avg 43.54 41.4 38.8 37.2 35.4 38.9 38.4 38.3 37.8 30.2 D SH0 ocks 100 82 73 72 72 58 44 39 36 32 USTS sists 305 287 282 254 251 242 241 240	40.6 41.2 42.4 IRGIN OPP 639 698 653 626 620 688 730 742 763 720 TS Avg/G 4.00 4.00 3.22 2.44 2.17 2.00 1.78 Avg/G 16.94 15.94 15.94 15.94 11.13.44 13.39 13.33	35.5 38.6 36.3 34.8 34.4 38.2 40.6 41.2 42.4	+8.0 +2.8 +2.5 +2.4 +1.0 +0.7 -2.2 -2.9 -4.6
# 1. 2. 3. 4. 5. 6. 7. 8. 9. 10. # 1. 2. 3. 4. 5. 6. 7. 8. 9. 10. # 1. 2. 3. 4. 5. 6. 7. 8. 9. 10.	Creighton Evansville Southern Illinois Team UNI Bradley Drake SMS Millinois State Wichita State Creighton Evansville Southern Illinois Indiana State Team Drake Bradley Creighton UNI Evansville Southern Illinois SMS Wichita State Indiana State Illinois State Illinois State Team Evansville Indiana State Illinois State Creighton UNI Team Evansville Indiana State Illinois State Creighton UNI Southern Illinois	G 18 18 18 18 18 18 18 18 18 18	18	730 742 763 Avg Avg 43.5 41.4 38.8 37.2 35.4 38.9 38.4 38.3 32.2 D SHO ocks 100 82 72 72 72 72 72 73 36 32 ISTS sists 305 305 2254 2254 2241	40.6 41.2 42.4 IRGIN OPP 639 698 653 626 620 688 730 742 763 720 TS Avg/G 5.56 4.06 4.00 3.22 2.44 2.17 2.00 1.78 Avg/G 16.94 15.67 14.11 13.94 13.39	35.5 38.6 36.3 34.8 34.4 38.2 40.6 41.2 42.4	+8.0 +2.8 +2.5 +2.4 +1.0 +0.7 -2.2 -2.9 -4.6

		STE				
Team		1.00		Avg/G		
Bradley		18	210	11.67		
Wichita State		18	193	10.72		
SMS		18	178	9.89		
UNI		18	87	4.83		
T	_				A 1	V 1
7.5.00.00	1.77					+9.06
Creighton	18	242	13.4	375	20.8	+7.39
Wichita State	18	296	16.4	343	19.1	+2.61
SMS	18	324	18.0	337	18.7	+0.72
						-0.28 -2.22
						-3.17
Southern Illinois	18	377	20.9	308	17.1	-3.83
UNI	18	324	18.0	232	12.9	-5.11
					16.2	-5.17
Team					Ava	Ratio
Indiana State	18	287	15.9	262	14.6	1.10
Creighton	18	251	13.9	242	13.4	1.04
						0.79
						0.78
UNI	18	242	13.4	324	18.0	0.75
Drake	18	240	13.3	327	18.2	0.73
						0.67
						0.64
Team		G	No.	Avg/G		
UNI		18	276	15.33		
Southern Illinois		18	251	13.94		
Drake						
Indiana State		18	193	10.72		
	EFE					
UNI		18	No. 507	Avg/G 28.17		
Drake		18	492	27.33		
		18	478	26.56		
Wichita State		18	416	23.11		
Creighton		18	409	22.72		
	DIN				E	
Team		G	3FG	Avg/G		
SMS		18	120	6.67		
Evansville		18	116	6.44		
UNI		18	95	5.28		
Wichita State		18	82	4.83		
Illinois State		18	73	4.06		
				0.07		
Bradley		18	66	3.67		
		18	66	3.67		
	Indiana State Creighton Bradley Wichita State SMS Southern Illinois Evansville Drake Illinois State UNI Team Indiana State Creighton Wichita State SMS Bradley Drake Illinois State SMS Bradley Drake Southern Illinois UNI Evansville AS Team Indiana State Creighton Evansville SMS Bradley Drake Wichita State Southern Illinois Illinois State Southern Illinois Illinois State Southern Illinois Illinois State Team UNI Drake Wichita State Creighton UNI Drake Wichita State Creighton UNI Drake Wichita State Creighton UNI Southern Illinois Illinois State SMS Evansville Drake Indiana State Indiana State Indiana State Illinois State Illinois State Indiana State SMS Southern Illinois Illinois State Indiana State Vichita State Creighton Illinois State Indiana State SMS Southern Illinois Drake	Indiana State Creighton Bradley Wichita State SMS Southern Illinois Evansville Drake Illinois State UNI Team G Indiana State 18 Creighton 18 Wichita State 18 SMS 18 Bradley 18 Drake 18 Illinois State 18 Couthern Illinois 18 UNI 18 Evansville 18 Team G Indiana State 18 Illinois State 18 Southern Illinois 18 UNI 18 Evansville 18 Evansville 18 SMS 18 Bradley 18 UNI 18 Evansville 18 SMS 18 Bradley 18 UNI 18 Evansville 18 SMS 18 Bradley 18 UNI 18 Evansville 18 Southern Illinois 18 Illinois State 18 Creighton 18 Evansville 18 Southern Illinois 18 Illinois State 18 Southern Illinois 18 Illinois State 18 Southern Illinois 18 Illinois State 18 Southern Illinois Illinois State SMS Evansville Drake 18 Illinois State SMS Evansville Bradley SMS Southern Illinois UNI Team Creighton Illinois State Illinois State SMS Evansville UNI Southern Illinois UNI Team Creighton Illinois State SMS Evansville UNI Southern Illinois Drake	Team	Team G Steals Indiana State 18 247 Creighton 18 230 Bradley 18 178 SMS 18 178 Southern Illinois 18 154 Evansville 18 152 Drake 18 152 Illinois State 18 152 Illinois State 18 252 Illinois State 18 296 16.4 SMS 18 242 13.4 Indiana State 18 296 16.4 SMS 18 224 13.4 Wichita State 18 327 18.2 Bradley 18 322 18.0 Bradley 18 327 18.2 Illinois State 18 343 19.1 Southern Illinois 18 237 18.2 Illinois State 18 287 15.9 Creighton 18	Team G St=am Avy/G Indiana State 18 247 13.72 Creighton 18 230 12.78 Bradley 18 193 10.72 SMS 18 178 9.89 Southern Illinois 18 154 8.56 Evansville 18 154 8.66 Drake 18 154 8.06 UNI 18 154 8.06 UNI 18 154 8.06 UNI 18 262 14.6 425 Creighton 18 262 14.4 245 Wichita State 18 296 16.4 242 SMS 18 224 14.3 333 Bradley 18 324 18.0 337 Bradley 18 324 18.0 232 Evansville 18 324 18.0 232 Evansville 18	Team

MVC Individual Conference Games Statistics





	SCORING OFFENSE							
#	Player-Team	G	FG	3FG	FT	Pts	Avg/G	
1.	Mennen, Kourtney-INS	18	100	47	72	319	17.7	
2.	Gray, Jamie-UE	18	111	18	74	314	17.4	
3.	Miller, Katie-UNI	17	81	32	99	293	17.2	
4.	Koch, Kari-SMS	18	109	33	57	308	17.1	
5.	Swisher, Amy-UNI	18	125	20	37	307	17.1	
6.	Bennett, Carla-DU	18	122	0	62	306	17.0	
7.	Neneman, Christy-CU	18	106	21	72	305	16.9	
8.	McDowell, Molly-SIU	18	92	23	78	285	15.8	
9.	Buckner, Angela-WSU	18	94	4	74	266	14.8	
10.	Cook, Alex-UNI	18	98	0	65	261	14.5	

	RE	BOUN	DING	ì		7	
#	Player-Team	G	OFF	DEF	TOT	Avg/G	
1.	Buckner, Angela-WSU	18	79	168	247	13.7	
2.	Cook, Alex-UNI	18	63	170	233	12.9	
3.	Gray, Jamie-UE	18	55	143	198	11.0	
4.	Bennett, Carla-DU	18	41	107	148	8.2	
5.	Burchill, Allison-DU	18	32	87	119	6.6	
6.	Swisher, Amy-UNI	18	40	76	116	6.4	
7.	Neneman, Christy-CU	18	37	78	115	6.4	
8.	Dixon, Carlesa-WSU	16	47	55	102	6.4	
9.	Chelleen, Ashley-BU	18	47	66	113	6.3	
10.	Head, Maureen-DU	16	23	71	94	5.9	

	FIELD GOAL PCT (I	Min. 3.0 n	nade pe	r game)	
#	Player-Team	G	FG	FGA	Pct
1.	Bennett, Carla-DU	18	122	214	.570
2.	Chelleen, Ashley-BU	18	86	154	.558
3.	Verhoff, Lisa-INS	18	64	122	.525
4.	Hayes, Jenna-UE	18	91	176	.517
5.	Cook, Alex-UNI	18	98	196	.500
	Donovan, Katie-ILS	18	54	108	.500
7.	Tierney, Meg-SMS	18	71	146	.486
8.	Koch, Kari-SMS	18	109	225	.484
9.	Banks, April-WSU	17	54	113	.478
10.	Boeglin, Melanie-INS	18	71	152	.467

ASSISTS							
#	Player-Team	G	Α	Avg/G			
1.	Love, Rasheeda-BU	18	95	5.28			
2.	Boeglin, Melanie-INS	18	92	5.11			
3.	Kirby, Alissa-UE	18	78	4.33			
4.	Berry, Emily-UNI	18	73	4.06			
5.	Koch, Kari-SMS	18	72	4.00			
6.	King, Raeven-WSU	18	70	3.89			
7.	McDowell, Molly-SIU	18	68	3.78			
8.	Neneman, Christy-CU	18	66	3.67			
9.	Snyder, Kendra-UE	16	58	3.62			
10.	Hohenberger, Morgan-SMS	18	63	3.50			


#	Player-Team	G	FTM	FTA	Pct
1.	Verhoff, Lisa-INS	18	41	43	.953
2.	McDowell, Molly-SIU	18	78	87	.897
3.	Miller, Katie-UNI	17	99	111	.892
4.	Mennen, Kourtney-INS	18	72	84	.857
5.	Boeglin, Melanie-INS	18	94	110	.855
6.	Koch, Kari-SMS	18	57	67	.851
7.	Mosley, Ja'Nae'-DU	18	46	56	.821
В.	Head, Maureen-DU	16	33	41	.805
9.	Neneman, Christy-CU	18	72	90	.800
0.	Bailey, Sara-BU	15	34	43	.791

STEALS							
#	Player-Team	G	S	Avg/G			
1.	Boeglin, Melanie-INS	18	77	4.28			
2.	Koch, Kari-SMS	18	63	3.50			
3.	Banks, April-WSU	17	47	2.76			
4.	Mosley, Ja'Nae'-DU	18	49	2.72			
5.	Spanheimer, Laura-CU	18	46	2.56			
6.	Love, Rasheeda-BU	18	43	2.39			
7.	Burns, Jenny-CU	18	39	2.17			
8.	Mennen, Kourtney-INS	18	38	2.11			
9.	Phillips, Hillary-SIU	18	36	2.00			
	Dixon, Carlesa-WSU	16	32	2.00			

	3-POINT FG PCT (N	lin. 1.0 n	nade pe	r game)	
#	Plyaer-Team	G	3FG	FGA	Pct.
1.	Verhoff, Lisa-INS	18	30	59	.508
2.	Kirby, Alissa-UE	18	37	82	.451
3.	Waterman, Va'Nicia-BU	18	24	57	.421
4.	Lingor, Jenni-SMS	18	39	93	.419
5.	Jones, Danette-SIU	18	18	43	.419
6.	Spanheimer, Laura-CU	18	36	87	.414
7.	Mennen, Kourtney-INS	18	47	114	.412
8.	McCormack, Jaci-ILS	18	37	91	.407
9.	Miller, Katie-UNI	17	32	80	.400
10.	Berry, Emily-UNI	18	36	91	.396

	3-POINT FGS MADE								
#	Player-Team	G	3FG	Avg/G					
1.	Mennen, Kourtney-INS	18	47	2.61					
2.	Campbell, Cammie-UE	18	41	2.28					
3.	Lingor, Jenni-SMS	18	39	2.17					
4.	Finch, Dayna-CU	18	38	2.11					
5.	McCormack, Jaci-ILS	18	37	2.06					
	Kirby, Alissa-UE	18	37	2.06					
7.	Berry, Emily-UNI	18	36	2.00					
	Spanheimer, Laura-CU	18	36	2.00					
9.	Huggins, Tisharria-WSU	18	35	1.94					
10.	Kappel, Mandy-DU	18	34	1.89					





	BLOCKED SHOTS								
#	Player-Team	G	В	Avg/G					
1.	Bennett, Carla-DU	18	50	2.78					
2.	Williams, Dena-BU	18	28	1.56					
3.	Hayes, Jenna-UE	18	27	1.50					
4.	Sorrell, Katie-UNI	18	20	1.11					
5.	Gray, Jamie-UE	18	19	1.06					
6.	Busbey, Stephanie-SMS	16	16	1.00					
7.	Chelleen, Ashley-BU	18	17	0.94					
8.	Hoffman, Amy-CU	14	13	0.93					
9.	McDowell, Molly-SIU	18	15	0.83					
	Cook, Alex-UNI	18	15	0.83					

	ASSIST/TURNOVER	RATIO	(Mir	1. 3.0 a	ssist	s/gar	ne)
#	Player-Team	G/	sst	Avg	Turn	Avg	Ratio
1.	Boeglin, Melanie-INS	18	92	5.1	41	2.3	2.24
2.	Spanheimer, Laura-CU	18	56	3.1	27	1.5	2.07
3.	Neneman, Christy-CU	18	66	3.7	42	2.3	1.57
4.	Love, Rasheeda-BU	18	95	5.3	65	3.6	1.46
5.	Berry, Emily-UNI	18	73	4.1	60	3.3	1.22
6.	King, Raeven-WSU	18	70	3.9	58	3.2	1.21
7.	Kirby, Alissa-UE	18	78	4.3	65	3.6	1.20
8.	Koch, Kari-SMS	18	72	4.0	65	3.6	1.11
9.	McDowell, Molly-SIU	18	68	3.8	63	3.5	1.08
10.	Miller, Katie-UNI	17	54	3.2	55	3.2	0.98

OFFENSIVE REBOUNDS							
#	Player-Team	G	No.	Avg/G	_		
1.	Buckner, Angela-WSU	18	79	4.39			
2.	Cook, Alex-UNI	18	63	3.50			
3.	Gray, Jamie-UE	18	55	3.06			
4.	Dixon, Carlesa-WSU	16	47	2.94			
5.	Berwanger, Katie-SIU	18	52	2.89			
6.	Chelleen, Ashley-BU	18	47	2.61			
7.	Sorrell, Katie-UNI	18	45	2.50			
8.	Skrabalova, Zora-ILS	18	44	2.44			
9.	Banks, April-WSU	17	41	2.41			
10.	Wessling, Teresa-CU	18	43	2.39			

	DEFENSIVE REBOUNDS							
#	Player-Team	G	No.	Avg/G				
1.	Cook, Alex-UNI	18	170	9.44				
2.	Buckner, Angela-WSU	18	168	9.33				
3.	Gray, Jamie-UE	18	143	7.94				
4.	Bennett, Carla-DU	18	107	5.94				
5.	Burchill, Allison-DU	18	87	4.83				
6.	Head, Maureen-DU	16	71	4.44				
7.	Neneman, Christy-CU	18	78	4.33				
8.	Swisher, Amy-UNI	18	76	4.22				
9.	Tierney, Meg-SMS	18	71	3.94				
10.	Hohenberger, Morgan-SMS	18	66	3.67				
	Chelleen, Ashley-BU	18	66	3.67				



Missouri Valley Conference Honors

MVC STANDI	VGS						
	Cor	nfer	ence	C	ver	all	
	W	L	Pct	W	L	Pct	
Creighton	13	5	.722	24	9	.727	
Indiana State	13	5	.722	22	9	.710	
UNI	12	6	.667	18	12	.600	
SMS	11	7	.611	18	13	.581	
Drake	11	7	.611	16	12	.571	
Bradley	9	9	.500	13	15	.464	
Wichita State	8	10	.444	14	14	.500	
Evansville	5	13	.278	11	16	.407	
Illinois State	5	13	.278	7	21	.250	
Southern Illinois	3	15	.167	7	20	.259	

All-Conference First Team

Carla Bennett, Drake Melanie Boeglin, Indiana State Angela Buckner, Wichita State

Alex Cook, UNI

Jamie Gray, Evansville Kari Koch, SMS Kourtney Mennen, Indiana State

Katie Miller, UNI

Christy Neneman, Creighton


Amy Swisher, UNI

All-Conference (HM)

Sara Bailey, Bradley Carlesa Dixon, Wichita State Jenni Lingor, SMS Molly McDowell, Southern Illinois Laura Spanheimer, Creighton

All-Freshman Team

Melanie Boeglin, Indiana State Cammie Campbell, Evansville Ashley Chelleen, Bradley Kari Koch, SMS Lisa Verhoff, Indiana State Kristi Woodard, Creighton



All Defensive Team

Melanie Boeglin, Indiana State

Alex Cook, UNI

Rasheeda Love, Bradley Ja'Nae' Mosley, Drake Laura Spanheimer, Creighton

MVC Honors

Most Valuable Player:

Christy Neneman, Creighton

Newcomer of the Year:

Meg Tierney, SMS

Freshman of the Year:

Kari Koch, SMS

Defensive Player of the Year:

Laura Spanheimer, Creighton

Prairie Farms Scholar-Athlete of the Year:

Kourtney Mennen, Indiana State

Rawlings MVC Coach of the Year:

Jim Wiedie, Indiana State

State Farm All-Tournament Team

Amy Swisher, UNI

Kourtney Mennen, Indiana State Melanie Boeglin, Indiana State Jenni Lingor, SMS MVP -- Kari Koch, SMS

Players of the Week

Nov. 25 - Dena Williams, Bradley

Dec. 2 - Carlesa Dixon, Wichita State

Dec. 9 -- Jamie Gray, Evansville

Dec. 16 – Jamie Gray, Evansville

Dec. 23 – Christy Neneman, Creighton

 ${\sf Dec.\ 30-Melanie\ Boeglin,\ Indiana\ State}$

Jan. 6 -- Jamie Gray, Evansville Jan. 13 -- Angela Buckner, Wichita State

Jan. 20 – Tisharria Huggins, Wichita State

Jan. 27 - Kourtney Mennen, Indiana State

Feb. 3 - Alex Cook, UNI

Feb. 10 -- Carla Bennett, Drake Feb. 17 – Jaci McCormack, Illinois State

Feb. 24 - Amy Swisher, UNI

Mar. 3 – Mandy Kappel, Drake Mar. 10 – Jenni Lingor, SMS

Scholar-Athlete First Team

Carla Bennett, Drake Jenny Burns, Creighton Dayna Finch, Creighton Jenna Hayes, Evansville

Kourtney Mennen, Indiana State

Katie Miller, UNI


Laura Spanheimer, Creighton

Scholar-Athlete Second Team

Sara Bailey, Bradley
Angela Buckner, Wichita State
Allison Burchill, Drake
Nicole Lehman, SMS
Molly McDowell, Southern Illinois
Kristen Stewart, Indiana State

Scholar-Athlete (HM)

Katie Berwanger, Southern Illinois Stephanie Busbey, SMS Genny Mueller, Bradley



2003 STATE FARM TOURNAMENT RESULTS

Quarterfinals

#1 Creighton 70, #8 Illinois State 54 #2 Indiana State 81, #7 Wichita State 60 #3 UNI 72, #6 Bradley 62 #4 SMS 61, #5 Drake 59

Semifinals

#4 SMS 81, #1 Creighton 70 #2 Indiana State 83, #3 UNI 54

Championship

#4 SMS 75, #2 Indiana State 70







UNI Individual Records

Statistic	Career	Season	Game
Points	1,701 Diane Roberts (1985-88)	545 Allison Starr (2000)	40 Diane Roberts vs. Illinois State (3/1/85)
Points Per Game Average	16.84 Diane Roberts (1985-88)	19.46 Allison Starr (2000)	4
Games Played	116 Katie Miller (2000-03)	31 Tami Schebler (1982)	
		31 Betty Davis (1982) 31 Lisa Geske (1982)	
Minutes Played	3,305 Allison Starr (1997-2000)	1079 Diane Roberts (1985)	60 Ann Miller vs. Drake (1/23/93)
Minutes Per Game	35.9* Diane Roberts (1985-88)	38.54 Diane Roberts (1985)	.,,,
Field Goals Made	664 Diane Roberts (1985-88)	216 Diane Roberts (1985)	17 Diane Roberts vs. Illinois State (3/1/85)
Field Goals Attempted	1,552 Diane Roberts (1985-88)	485 Amy Swisher (2003)	31 Diane Roberts vs. Illinois State (3/1/85)
Field Goal Percentage	.547 Abbi Schutte (2000-02)	.619 Barb Bennett (1999)	1.000 Stephanie Davis (9-9) vs. Creighton (2/20/90) 1.000 Cindy Robbins (8-8) vs. Bradley (2/27/93)
3-Point FG Made	202 Nadine Brandt (1998-02)	73 Molly Kelly (1990)	7 Nadine Brandt vs. Canisius (12/4/98)
			7 Nadine Brandt vs. Illinois State (1/11/98)
3-Point FG Attempted	559 Nadine Brandt (1998-02)	187 Ann Miller (1993)	7 Molly Kelly vs. Wichita State (1/20/90) 15 Nadine Brandt vs. Iowa State (12/20/98)
3-1 oilit i d Attempted	339 Naume Brandt (1930-02)	107 Alii Willer (1333)	15 Nadine Brandt vs. Canisius (12/4/98)
			15 Karen Fenske vs. Wichita State (1/16/95)
			15 Molly Kelly vs. Wichita State (1/20/90)
3-Point FG Percentage	.483 Kris Huffman (1986-89)	.459 Molly Kelly (1990)	1.000 Emily Berry (3-3) at Drake (1/19/02)
			1.000 Nadine Brandt (3-3) vs.Bradley (1/12/02)
	•		1.000 Amy Swisher (3-3) at DePaul (3/16/01)
			1.000 Allison Starr (3-3) vs. UMKC (11/26/99) 1.000 Mary Koch (3-3) vs. Western Illinois (11/17/98)
			1.000 Karen Fenske (3-3) vs. Southern Illinois (2/18/95)
			1.000 Molly Kelly (3-3) vs. Creighton (2/20/90)
3-Pointers Per Game	1.98 Nadine Brandt (1998-02)	2.70 Molly Kelly (1990)	
Free Throws Made	411 Katie Miller (2000-03)	160 Allison Starr (2000)	16 Deb Drenth vs. Northwestern (2/21/81)
Free Throws Attempted	501 Allison Starr (1997-2000)	204 Allison Starr (2000)	19 Deb Drenth vs. Northwestern (2/21/81)
			19 Deb Drenth vs. Eastern Illinois (1/19/80)
Cros Throw Paraentage	924 Vatia Millar (2000 02)	000 Vetic Miller (2002)	19 Helen Walker vs. St. Cloud State (12/10/77)
Free Throw Percentage	.824 Katie Miller (2000-03)	.868 Katie Miller (2003)	1.000 Katie Miller (15-15) vs. Wichita St. (2/25/2000) 1.000 Kary Dawson (12-12) vs. Wichita State (3/8/01)
			1.000 Katie Miller (12-12) vs. SMS (2/27/2000)
			1.000 Ann Miller (12-12) vs. Southern Illinois (1/11/92)
			1.000 Jill Jameson (11-11) vs. UW-Milwaukee (11/24/90)
			1.000 Kary Dawson (10-10) vs. Creighton (1/26/01)
			1.000 Nicki Rohde (10-10) vs. Creighton (12/5/86)
Offensive Rebounds	245 Allison Starr (1997-2000)	100 Alex Cook (2003)	1.000 Katie Miller (10-10) at Wichita State (1/26/03) 11 Julie Street vs. Southern Illinois (3/5/94)
Defensive Rebounds	466 Allison Starr (1997-2000)	260 Alex Cook (2003)	19 Allison Starr vs. Wichita State (2/25/2000)
Total Rebounds	788 Tami Schebler (1981-84)	360 Alex Cook (2003)	22 Allison Starr vs. Wichita State (2/25/2000)
Rebounds Per Game	8.9 Alex Cook (2002-present)	12.0 Alex Cook (2003)	
Personal Fouls Disqualifications	346 Sandy Grabowski (1986-89) 29 Sandy Grabowski (1986-89)	106 Sandy Grabowski (1986) 14 Sandy Grabowski (1986)	5 Many times
Assists	475 Kelley Westhoff (1994-97)	180 Kelley Westhoff (1997)	13 Kelley Westhoff vs. Wichita State (1/13/97)
			13 Kelley Westhoff vs. Evansville (12/31/96)
A :	4 57 17 11 147 11 77 1400 4 071	7.00 (/ 11 14/ // / / / / / / / / / / / / / / /	13 Kelley Westhoff vs. Bradley (2/24/96)
Assists Per Game	4.57 Kelley Westhoff (1994-97)	7.20 Kelley Westhoff (1997)	12 Lauratha Maralassas Nicharaka (40/00/00)
Turnovers	473 Loretha Mosley (1988-91)	125 Betty Davis (1981) 125 Loretha Mosley (1989)	12 Loretha Mosley vs. Nebraska (12/28/89) 12 Laura Garman vs. Eastern Illinois (1/12/83)
		125 Loretha Mosley (1990)	12 Kathy Konigsmark vs. Northeast Missouri (1/10/81)
		125 Kary Dawson (1998)	12 Carmen Hernandez vs. Iowa State (12/11/78)
Blocked Shots	149 Tami Schebler (1981-84)	66 Carol Hogen (1983)	7 Tami Schebler vs. Western Illinois (2/29/84)
			7 Tami Schebler vs. Iowa (12/1/83)
Display Char D. O.	0.00 0111 (4000 00)	0.07 T: 0-1 11 (4004)	7 Carol Hogen vs. Nebraska-Omaha (11/19/82)
Blocked Shots Per Game Steals	2.22 Carol Hogen (1982-83) 279 Deb Drenth (1980-83)	2.37 Tami Schebler (1984) 84 Deb Drenth (1983)	9 Allison Starr vs. Tulsa (12/8/99)
Steals Per Game	2.54 Allison Starr (1997-2000)	3.00 Deb Drenth (1983)	J AIIISUII Stail vs. 1015d (12/0/33)
	0) 80 Nikki Spettel (1998-2001)	47 Nikki Spettel (2001)	5 Nikki Spettel vs. Bradley (2/10/01)
onarges takell (silice 33-0	0/00 NIKKI OPELLEI (1330°2001)	TI MIKKI SPELLEI (2001)	5 HINN Speciel vs. bladiey (2/10/01)



SEASE T		A		-
UNI I	eam and	Uppone	ent Recor	

Statistic	UNI Season	UNI Game	Opponent Individual
Points Scored	2207, 1981-82	107 vs. Creighton (2/20/90)	51, Wanda Ford, Drake (2/15/86)
Points Allowed	2281, 1984-85	114 vs. Drake (2/8/85)	40, Diane Roberts, UNI vs. Illinois St. (3/1/85)
Field Goals Made	933, 1981-82	41 vs. Illinois-Chicago (1/17/83) 41 vs. Marycrest (12/11/81)	23, Wanda Ford, Drake (2/15/86)
Field Goals Attempted	2016, 1981-82	91 vs. Drake (1/23/93)	36, Wanda Ford, Drake (2/15/86)
ield Goal Percentage	.463, 1981-82	.678 vs. Creighton (2/20/90)	1.000, Theia Hudson (8-8), Southern Illinois (2/15/98)
3-Point Field Goals Made	161, 2002-03	11 vs. Iowa State (12/20/98)	8, Stacy Frese, Iowa State (12/20/98)
		11 vs. Chicago State (11/14/98)	8, Melody Howard, SMS (2/3/94)
		11 vs. Drake (2/24/01)	
		11 at Bradley (2/15/03)	
		11 vs. lowa State (12/8/02)	
3-Point Field Goals Attemp	ots 451, 2002-03	30 vs. Iowa State (12/20/98)	12, Lynette Pestel, St. Louis (1/7/94)
		30 vs. Iowa State (12/21/97)	12, Lynda Kukla, Valparaiso (11/30/91)
		30 vs. Minnesota (12/15/95)	12, Kathy Halligan, Creighton (2/20/90)
3-Point Field Goal Pct.	.432, 1989-90	1.000 (4-4) vs. Indiana St. (2/5/87)	1.000 (6-6) Lindsey Wilson (6-6), Iowa State (12/20/00)
			1.000 (4-4) Meredith Jackson, Southern Illinois (2/27/97)
			1.000 (3-3) eight times, last by Jennifer Jolley, Bradley (2/10/01)
ree Throws Made	483, 2002-03	36 vs. SMS (2/18/01)	17, Tricia Wakley, Drake (2/8/96)
ree Throws Attempted	670, 1999-2000	49 vs. SMS (2/18/01)	21, Tricia Wakley, Drake (2/8/96)
ree Throw Percentage	.749, 2002-03	1.000 (12-12) at Creighton (1/5/03)	1.000 (10-10), Kandi Kaster, Simpson (1/21/78)
		1.000 (8-8) vs. Illinois St. (1/2/87)	1.000 (9-9), Diane Scherer, St. Cloud State (1/21/83)
			1.000 (8-8), Shameka Robinson, Indiana State (12/28/98)
			1.000 (8-8), Amy Amstutz, Indiana State (1/9/98)
			1.000 (8-8), Brenna Doty (8-8), Buffalo (11/26/96)
			1.000 (8-8), Julie Lein (8-8), Indiana State (1/31/91)
			1.000 (8-8), LuAnn Robinson (8-8), Illinois State (2/24/90)
Offensive Rebounds	446, 2002-03	35 vs. Illinois State (1/16/92)	11, Michelle Kirby, Northern Arizona (12/1/89)
Defensive Rebounds	828, 2002-03	43 vs. Southern Illinois (2/2/03)	13, Nicole McBean, Drake (2/1/97)
			13, Charissa Gardner, Buffalo (12/28/95)
			13, Adrienne Clark, Drake (3/7/92)
Total Rebounds	1274, 2002-03	65 vs. Concordia (1/9/81)	24, Wanda Ford, Drake (2/8/85)
			24, Tracy Manual, Illinois-Chicago (12/20/83)
Assists	432, 1989-90	28 vs. Creighton (2/20/90)	16, Joe Hanig, Western Illinois (3/1/90)
urnovers	868, 1978-79	46 vs. Iowa State (12/11/78)	13, Sue Berens, Morningside (1/31/81)
Blocked Shots	149, 1981-82	12 at Bradley (2/15/03)	9, Melinda Hieber, SW Texas State (12/2/89)
		12 vs. Iowa State (12/9/83)	
		12 vs. Nebraska-Omaha (11/19/82)	
teals	364, 1981-82	26 vs. Marycrest (1/28/80)	9, Nafeesah Brown, Nebraska (12/28/93)
(I	E0 007 (0001)	4.040	9, Shavonda Averette, Indiana State (1/12/89)
Attendance	59,237 (2001)	4,048 vs. Iowa State (12/20/00)	8,768 at Iowa State (12/19/99)

Miscellaneous Records/Accomplishments

Consecutive Starts:	96, Allison Starr (1997-2000)	Consecutive Home Wins:	10, Nov. 19, 1980-Feb. 3, 1981
Consecutive Games:	114, Tami Schebler (1981-84)	Consecutive Road Wins:	5, twice, last Dec. 12, 1981-Jan. 8, 1982
Consecutive Free Throws:	53, Katie Miller (2000) (8 games)	Consecutive Losses:	17, Dec. 17, 1983-Feb. 24, 1984
UNI Triple-Doubles: Kris Huffman vs.	Eastern Illinois 12pts-10reb10ast. (1/31/86)	Consecutive Home Losses:	11, Jan. 19, 1979-Jan. 24, 1980
Opponent Triple-Doubles: Shelli I	Braud, Bradley 14pts10reb11ast. (2/13/88)	Consecutive Road Losses:	23, Feb. 23, 1983-Jan. 5, 1985
Debbie Esche, N	orthern State 11pts11reb10turn. (1/22/83)	Points Per Game Scored:	73.7, 1974-75
Two Teams, Combined Points:	218, Drake 112, UNI 106 (4ot) (1/23/93)	Points Per Game Allowed:	83.6, 1978-79
UNI Points (Half):	58, Chicago State (2/25/93)	Best Opp. FG Pct. (Game):	.689 (31-45) Kansas (12/6/94)
Opponent Points (Half):	71, Kansas (12/6/94)	Best UNI FG Pct. (Half):	.740 (20-27) vs. Creighton (2/20/90)
Most Overtimes:	4 vs. Drake (1/23/93)	Best Opp. FG Pct. (Half):	.750 (18-24) SMS (1/29/98)
Most Games:	31, 1981-82	Worst UNI FG Pct. (Game):	.222 (12-54) vs. SMS (1/30/99)
Most Wins:	22, 1981-82	Worst Opp. FG Pct. (Game):	.206 (13-63) Chicago State (11/14/98)
Most Losses:	25, 1983-84	Worst UNI FG Pct. (Half):	.157 (6-38) vs. Wyoming (12/6/92)
Winning Percentage:	.889, 1971-72	Worst Opp. FG Pct. (Half):	.111 (3-27) St. Louis (1/21/93)
Consecutive Wins:	10 Mar 5 1971-Feb 25 1972		



Individual Records

Points

- Diane Roberts vs. Illinois State (3/1/85) 40
- Ann Miller vs. Chicago State (2/25/93)
- Ann Miller vs. Drake (1/23/93)
- Amy Swisher vs. Bradley (3/13/03)
- Amy Swisher at Illinois State (2/7/03)
- Diane Braun vs. Buena Vista (1/25/75) 34
- 34 Connie Shafar vs. Luther (12/14/68)
- Loretha Mosley vs. Oklahoma (12/5/89)

Field Goals Made

- Diane Roberts vs. Illinois State (3/1/85) 17
- Amy Swisher vs. Illinois State (2/7/03) 15
- Amy Swisher vs. Bradley (3/13/03)
- Kris Huffman vs. Drake (1/18/86)
- Diane Roberts vs. Eastern Illinois (1/31/86) 14
- Tami Schebler vs. Illinois-Chicago (1/17/83) 14
- 13 Cindy Harms vs. Chicago State (1/18/89)
- Tami Schebler vs. Bradley (3/2/84)

Field Goals Attempted

- 31 Diane Roberts vs. Illinois State (3/1/85)
- Amy Swisher vs. UW Green Bay (12/13/01)
- 25 Amy Swisher vs. Drake (3/6/03)
- Katie Miller at Houston (11/29/02)
- 24 Allison Starr vs. Bradley (1/2/2000)
- 24 Cindy Harms vs. Chicago State (1/18/89)
- Deb Drenth vs. Loras (12/7/81)
- Amy Swisher vs. Bradley (3/13/03)

Three-Point Field Goals Made

- Nadine Brandt vs. Canisius (12/4/98)
- Nadine Brandt vs. Illinois State (1/11/98)
- Molly Kelly vs. Wichita State (1/20/90)
- Emily Berry at Bradley (2/15/03)
- Katie Miller vs. Evansville (1/31/03)
- Emily Berry vs. Iowa State (12/8/02) 6
- 6 Kary Dawson vs. Drake (2/21/99)
- Kary Dawson vs. Chicago State (11/14/98) 6
- Ann Miller vs. Western Illinois (1/23/92)

Three-Point Field Goals Att.

- Nadine Brandt v.s Iowa State (12/20/98)
- Nadine Brandt vs. Canisius (12/4/98) 15 Karen Fenske vs. Wichita State (1/16/95)
- Molly Kelly vs. Wichita State (1/20/90) 15
- Karen Fenske vs. Indiana State (1/28/95) 14
- Traci Amos vs. Minnesota (12/30/93) 14
- Ann Miller vs. Drake (2/6/93)

Free Throws Made

- Deb Drenth vs. Northwestern (2/21/81) 16 Katie Miller vs. SMS (2/20/03) 15
- Katie Miller vs. Arkansas State (12/13/02) 15
- Katie Miller vs. Wichita State (2/25/2000) 15
- 15 Jen Steffens vs. Weber State (11/23/96)
- Ann Miller vs. Chicago State (2/25/93)

Free Throws Attempted

- 19 Deb Drenth vs. Northwestern (2/21/81)
- Deb Drenth vs. Eastern Illinois (1/19/80)
- Helen Walker vs. St. Cloud St. (12/10/77)
- Katie Miller vs. Arkansas State (12/13/02) 18
- Jen Steffens vs. Weber State (11/23/96) 18
- 17 Katie Miller vs. SMS (2/20/03)
- Katie Miler vs. Wichita State (2/28/02) 16 Allison Starr vs. SMS (2/27/2000) 16
- 16 Ann Miller vs. Drake (1/23/93)

Offensive Rebounds

- Julie Street vs. Southern Illinois (3/5/94)
- Jen Steffens vs. Weber State (11/23/96)
- Barb Bennett vs. SMS (1/9/99)
- 9 Carol Hogen vs. Augustana (11/20/82)
- 8 Alex Cook vs. Bradley (1/19/03)
- Stephanie Davis vs. Wyoming (12/30/90)

Defensive Rebounds

- 19 Allison Starr vs. Wichita State (2/25/2000) 17
- Alex Cook vs. Wichita State (2/22/03)
- Alex Cook vs. SMS (2/20/03)
- Alex Cook at Northern Illinois (12/30/02)

- Alex Cook vs. Southern Illinois (2/2/03)
- 12 Alex Cook vs. Creighton (3/8/03)
- 12 Alex Cook vs. Evansville (1/31/03)
- 12 Ann Miller vs. Chicago State (2/25/93)
- Julie Street vs. Wichita State (1/14/93) 12
- 12 Loretha Mosley vs. Drake (1/12/91) Tami Schebler vs. Augustana (11/20/82)

Total Rebounds

- 22 Allison Starr vs. Wichita State (2/25/2000)
- Alex Cook vs. Wichita State (2/22/03)
- Loretha Mosley vs. Drake (1/12/91)
- Lisa Geske vs. Illinois-Chicago (2/12/83)
- Theresa Parks vs. Grand View (1/28/78)
- 18 Alex Cook vs. Evansville (1/31/03)
- 18 Amy Swisher vs. Southern III. (2/21/02) Katie McFadden vs. Chicago State (2/25/93)

Assists

- 13 Kellev Westhoff vs. Wichita State (1/13/97)
- 13 Kelley Westhoff vs. Evansville (12/31/96)
- Kelley Westhoff vs. Bradley (2/24/96)
- Anne Otten vs. SMS (1/25/86)
- Loretha Mosley vs. So. Illinois (2/10/90)

Turnovers

- Loretha Mosley vs. Nebraska (12/28/89) 12
- 12 Laura Garman vs. Eastern Illinois (1/12/83)
- Kathy Konigsmark vs. NE Missouri (1/10/81)
- Loretha Mosley vs. Iowa State (12/5/89) 11
- Karen Gorman vs. Bradley (1/4/85)

Blocked Shots

- Tami Schebler vs. Western Illinois (2/29/84)
- Tami Schebler vs. lowa (12/1/83)
- Carol Hogen vs. Neb.-Omaha (11/19/82)
- Abbi Schutte vs. Wichita State (2/28/02) 6
- 6 Abbi Schutte vs. Lipscomb (11/17/01)

Steals

- Allison Starr vs. Tulsa (12/8/99)
- 8 Nikki Spettel vs. UW-Green Bay (11/19/00)
- 8 Allison Starr vs. Tulsa (12/11/98)
- Kelley Westhoff vs. Evansville (12/31/96)
- Ann Miller vs. Bradley (1/11/93)

Minutes Played

- Ann Miller vs. Drake (1/23/93) 6n
- Nikki Dillard vs. Drake (1/23/93)
- Katie McFadden vs. Drake (1/23/93)
- Barb Bennett vs. Wichita State (2/25/00)
- 45 Kris Huffman vs. Eastern Illinois (1/31/86) Diane Roberts vs. Eastern Illinois (1/31/86)

Charges Taken

- (stat started in 1999-2000)
- Nikki Spettel vs. Bradley (2/10/01) Nikki Spettel vs. Southern Illinois (1/8/01)
- Nikki Spettel vs. Drake (1/28/01)
- Nikki Spettel vs. Drake (1/2/00)

Team Records

Points Scored (Game)

- 107 vs. Creighton (2/20/90)
- vs. Drake (1/23/93)
- vs. Northwestern (2/9/76) vs. SMS (2/18/01)
- vs. Western Illinois (3/6/85) 96

Points Scored (Half)

- vs. Chicago State (2nd) (2/25/93)
- vs. SMS (2nd) (2/20/03)
- vs. Bradley (1st) (1/24/98)
- vs. SMS (2/18/01)
- 56 vs. Eastern Illinois (2nd) (2/4/89)

vs. Creighton (2nd) (2/20/90)

- vs. Western Illinois (2nd) (2/29/84) 2 Teams Combined Points
- vs. Drake (106-112) (1/23/93) vs. Drake (81-114) (2/8/85)
- vs. Creighton (107-80) (2/20/90)
- vs. Creighton (72-113) (12/5/87)

vs. Washington St. (73-112) (12/2/94)

Margin of Victory

- vs. Chicago State (95-37) (1/18/89)
- vs. Northwestern (101-48) (2/19/76)
- vs. Iowa Wesleyan (75-24) (2/4/74)

Field Goals Made

- 41 vs. Illinois-Chicago (1/17/83)
- vs. Marycrest (12/11/81)
- vs. Creighton (2/20/90)
- vs. Northeast Missouri State (2/6/81)
- vs. Marycrest (2/1/82)
- vs. Wartburg (11/19/80)
- vs. Loras (11/24/80)

Field Goals Attempted

- vs. Drake (1/23/93)
- vs. Concordia (III.) (1/19/81)
- vs. St. Ambrose (11/28/83)
- 85 vs. Wartburg (11/19/80)
- 85 vs. Loras (2/8/80)

Best Field Goal Pct. (Game)

- vs. Creighton (2/20/90)
- .623 vs. SMS (2/25/88)
- .615 vs. Bradley (2/27/93)
- .609 vs. Illinois State (1/25/90)
- .609 vs. Bradley (1/4/85)
- vs. Western Illinois (2/29/84)
- .600 vs. Maryland-Balt. County (11/29/86)

.600 vs. Western Illinois (2/4/84)

- Worst Field Goal Pct. (Game)
- .222 vs. SMS (1/30/99) .242 vs. Creighton (2/4/93)
- .246 vs. lowa State (12/2/86)
- 247 vs. Wyoming (12/6/92)

.247 vs. Wichita State (2/22/93)

- Best Field Goal Pct. (Half)
- vs. Creighton (2/20/90) .730 vs. Western Illinois (2/4/84)
- .727 vs. lowa State (2/17/79)

vs. NE Missouri State (2/6/81) .708 vs. Wis.-Milwaukee (12/14/96)

- Worst Field Goal Pct. (Half)
- .157 vs. Wyoming (12/6/92)
- vs. Evansville (3/1/97) .172 vs. Drake (1/27/84)

.172 vs. William Penn (12/21/79)

- **Three-Point Field Goals Made**
- at Bradley (2/15/03)
- vs.lowa State (12/8/02)
- vs. Drake (2/24/01) vs. Iowa State (12/20/98) 11
- vs. Chicago State (11/14/98)
- vs. UW-Green Bay (12/13/01) vs. Canisius (12/4/98)

10 vs. Bradley (1/24/98)

- Three-Point Field Goals Att.
- vs. Iowa State (12/20/98)
- vs. Iowa State (12/21/97) vs. Minnesota (12/15/95)
- vs. Evansville (2/1/01) 27
- 26 at Bradley (2/15/03) 26 vs. Canisius (12/4/98)

vs. Wichita State (2/6/97)

- Free Throws Attempted 49 vs. SMS (2/18/01)
- 46 vs. Weber State (11/23/96) vs. Iowa State (12/11/78)
- vs. Winona State (1/22/83) Free Throws Made
- 36 vs. Wichita State (12/29/01)

34 vs. Weber State (11/23/96)

vs. SMS (2/20/03)

35 vs. SMS (2/27/00)

vs. SMS (2/18/01)

- Free Throw Pct. (min. 8 att.)
- 1.000 at Creighton (12-12) (1/5/03) 1.000 vs. Illinois State (8-8) (1/2/87)
- .946 vs. SMS (35-37) (2/20/03)
- .941 vs. Wichita State (16-17) (2/23/99)
- vs. St. Francis (14-15) (11/26/82) .923 vs. Creighton (24-26) (12/20/91)
- vs. East. Illinois (11-12) (1/12/83)

Offensive Rebounds

- 35 vs. Illinois State (1/16/92) vs. Sam Houston State (11/30/02)
- 28 vs. Drake (12/30/97)

vs. Evansville (3/1/97)

- **Defensive Rebounds**
- 43 at Illinois State (2/7/03) 42 vs. Chicago State (11/14/98)
- 39 vs. Niagara (11/29/96)
- 38 vs. Bradley (1/4/99)
- 38 vs. Evansville (1/18/96)
- vs. Chicago State (2/25/93) 38 vs. Wichita State (1/18/91)

- **Total Rebounds**
- 65 vs. Concordia (1/9/81) 64 vs. Sam Houston State (11/30/02)
- 60 vs. Evansville (1/18/96) vs. Illinois State (1/16/92) 60
- 59 vs. Southern III. (1/24/02)

vs. Northeastern Illinois (11/15/97)

- **Personal Fouls**
- 35 vs. Drake (2/8/96) 33 vs. Drake (1/23/93)
- vs. Wisconsin (1/16/96) vs. Nebraska (12/18/94)
- **Assists** 28
- vs. Creighton (2/20/90) 27 vs. St. Louis (1/17/94)
- vs. Wichita State (1/7/93) 26 26 vs. Loras (11/24/80)
- **Turnovers**
- 46 vs. Iowa State (12/11/78) 44 vs. lowa (1/26/79)

vs. Wisconsin-La Crosse (2/6/79)

vs. William Penn (12/21/79)

41

11

- **Blocked Shots** 12
- at Bradley (2/15/03) 12 vs. Iowa State (12/9/83)

vs. Nebraska-Omaha (11/19/82) vs. Loras (12/7/81)

- vs. Western Illinois (12/18/82) 10 10 vs. Mount Mercy (1/3/83)
- Steals
- 26 vs. Marycrest (1/28/80)
- vs. So. III.-Edwardsville (1/30/83) 25 vs. Marquette (12/19/88)
- **Home Attendance**
- 4,048 vs. Iowa State (12/20/00) 2,225 vs. Iowa State (12/20/98)
- 1,922 vs. SW Missouri State (1/30/99) 1.762 vs. Bradley (2/25/89)
- 1,751 vs. SMS (2/18/01) 1,691 vs. Iowa State (12/8/02)
- 1.673 vs. Drake (3/4/2000) 1,624 vs. Creighton (3/8/03)
- 1,559 vs. Drake (1/28/01) **Road Attendance** 8,768 at Iowa State (12/19/99)
- 8.594 at SMS (2/8/97) 8,328 at SMS (1/20/01)
- 8,181 at SMS (3/9/01) 8,060 vs. Wichita State (3/8/01) (at SMS)

UNIPANTHERS.COM



All-Time	: Coachi	ng Records	
Tony DiCecco	115-109	1995-Present	8 yrs.
Wanda Green	78-59	1968-78	10 yrs.
J. D. Anderson	59-55	1980-84	4 yrs.
Kim Mayden	36-96	1984-89	5 yrs.
Terri Lasswell	35-125	1989-95	6 yrs.
Sandra Williamson	7-40	1978-80	2 yrs.

All-I lilli	c Guaciii	ny necoras	
Tony DiCecco	115-109	1995-Present	8 yrs.
Wanda Green	78-59	1968-78	10 yrs.
J. D. Anderson	59-55	1980-84	4 yrs.
Kim Mayden	36-96	1984-89	5 yrs.
Terri Lasswell	35-125	1989-95	6 yrs.
Sandra Williamson	7-40	1978-80	2 yrs.

All-Time (Ivertime (Games	(G-14)


L 69-73	vs. Evansville (Jan 26, 2002)
W 70-68	vs. Bradley (Jan. 12, 2002)
L 76-73	vs. DePaul (March 16, 2001)
L 75-65	vs. Drake (Jan. 28, 2001)
L 69-68	vs. Brigham Young (Dec. 7, 2000)
W 83-80	vs. Wichita State (Feb. 25, 2000)
L 61-58	vs. Indiana State (March 4, 1999)
L 67-60	vs. Indiana State (Feb. 7, 1998)
W 87-82	vs. Bradley (Feb. 24, 1996)
W 79-77	vs. Evansville (Feb. 16, 1996)
W 82-78	vs. Illinois State (Feb. 17, 1994)
L 76-71	vs. Drake (Feb. 6, 1993)
L 112-106	vs. Drake (Jan. 23, 1993) (4 OT)
L 88-85	vs. Valparaiso (Nov. 30, 1990)
L 60-56	vs. Drake (Feb. 3, 1989)
L 60-58	vs. Southern Illinois (Feb. 4, 1988)
L 59-54	vs. DePaul (Feb. 11, 1983)
L 79-76	vs. Grand View (Jan. 19, 1983)
W 90-87	vs. Simpson (Jan. 21, 1978)
L 73-70	vs. Wisconsin-La Crosse (Dec. 3, 1976)

MVC	Tournament Appo	earances (3-8)

MVC	Iournament Appearai	1ces (3-8)
3/15/03	vs. Indiana State (@Drake)	L, 54-83
3/14/03	vs. Bradley (@Drake)	W, 72-62
3/7/02	vs. Evansville (@SMS)	L 68-70
3/9/01	at SMS	L 86-54
3/8/01	vs. Wichita St. (@SMS)	W 78-67
3/10/00	vs. Drake (@SMS)	L 80-65
3/9/00	vs. Wichita St. (@SMS)	W 62-50
3/4/99	vs. Indiana St. (@Drake)	L 61-58 (OT)
3/5/98	at SMS	L 82-58
3/7/96	vs. SMS (@Drake)	L 83-67
3/4/93	at Creighton	L 86-73

MVC Game of the Week Appearances (3-5)

1/19/03	vs. Bradley	W 80-64
1/26/02	vs. Evansville	L 69-73 (OT)
1/19/02	at Drake	W 81-66
1/28/01	vs. Drake	L 75-65 (OT)



1/20/	01 at	SMS	L 90-81
2/27/	00 vs	. SMS	W 75-6
1/2/0	0 at	Drake	L 78-69
2/21/	99 at	Drake	L 81-69

UN	ii vs. Kankeu Opponents (5-14)
12/22/02	#13 Minnesota 69, at UNI 62
12/8/02	#24 Iowa State 65, at UNI 58
12/22/01	at #10 Iowa State 95, UNI 55
3/9/01	at #16 SMS 86, UNI 54
2/18/01	at UNI 99, #13 SMS 81
1/20/01	at #14 SMS 90, UNI 81
12/20/00	#5 Iowa State 97, at UNI 73
12/2/00	UNI 74, #24 Illinois 70 (Cedar Rapids, IA)
12/19/99	at #14 Iowa State 98, UNI 54
12/20/98	#16 lowa State 80, at UNI 73
2/11/98	at #25 SMS 73, at UNI 66
1/29/98	at #25 SMS 94, UNI 59
2/27/92	at #10 SMS 86, UNI 45
2/1/92	#18 SMS 89, at UNI 44
1/29/87	#16 Southern Illinois 87, at UNI 67
1/5/87	at #19 Southern Illinois 98, UNI 65
12/3/76	UNI 70, #16 Illinois St. 55 (La Crosse, WI)

he Week

Gateway/N	/IVC Players of th
Feb. 3, 2003	Alex Cook
Feb. 24, 2003	Amy Swisher
Mar. 3, 2002	Amy Swisher
Feb. 19, 2001	Kary Dawson
Feb. 28, 2000	Allison Starr
Jan. 17, 2000	Allison Starr
Jan. 18, 1999	Allison Starr
Feb. 9, 1998	Allison Starr
Nov. 25, 1996	Jen Steffens
Feb. 12, 1996	Erin Fox
March 8, 1994	Julie Street
March 1, 1993	Ann Miller
Dec. 21, 1993	Ann Miller
Jan. 19, 1987	Robyn Knapp
Jan. 20, 1986	Kris Huffman
Jan. 14, 1985	Diane Roberts

MVC Newcomer of the Year

Katie Miller

	MVC AII-Fr
2000-01	Amy Swisher
1997-98	Nadine Brandt
1996-97	Allison Starr

MVC All-Defensive Team

2002-03	Alex Cook
2000-01	Nikki Spettel
1999-00	Nikki Spettel
1999-00	Allison Starr (MVP)
1998-99	Allison Starr
1997-98	Allison Starr

2002-03	Amy Swisher
2000-01	Abbi Schutte
1999-00	Allison Starr

MVC Scholar-Athlete of the Week

	••••••		
Feb. 23, 2001		Abbi Schutte	
Jan. 19, 2001		Jill Seidl	
Jan. 5, 2001		Nikki Spettel	
Dec. 15, 2000		Abbi Schutte	
Dec. 8, 2000		Nadine Brandt	
Jan. 21, 2000		Allison Starr	



MVC Scholar-Athlete Team

	MVC Scholar-Athle
2002-03	Katie Miller (1st)
2001-02	Kara Opp (2nd)
2001-02	Abbi Schutte (2nd)
2001-02	Nadine Brandt (HM)
2001-02	Katie Miller (HM)
2000-01	Abbi Schutte (2nd)
2000-01	Katie Miller (HM)
2000-01	Kara Opp (HM)
1999-00	Allison Starr (2nd)
1998-99	Nikki Spettel (HM)
1997-98	Shannan Kadner (HM)
1997-98	Mary Koch (HM)
1997-98	Adrienne Miskell (HM)
1997-98	Jen Steffens (HM)
1996-97	Karen Fenske (HM)
1996-97	Shannan Kadner (HM)
1996-97	Kate Lawler (HM)
1996-97	Adrienne Miskell (HM)
1996-97	Jen Steffens (HM)
1996-97	Kelley Westhoff (HM)
1995-96	Karen Fenske (HM)
1995-96	Kate Lawler (HM)
1995-96	Jen Steffens (HM)
1995-96	Kelley Westhoff (HM)
1994-95	Karen Fenske (HM)
1994-95	Kate Lawler (HM)
1994-95	Kelley Westhoff (HM)
1993-94	Wendy McCoy (HM)
4000 00	144 1 14 0 (11114)

erence Selections

Wendy McCoy (HM)

Cataura	WANTE All Comfo
	y/MVC All-Confe
2002-03	Alex Cook
2002-03	Katie Miller
2002-03	Amy Swisher
2001-02	Amy Swisher (1st)
2001-02	Abbi Schutte (HM)
2000-01	Abbi Schutte (1st)
2000-01	Kary Dawson (1st)
1999-00	Allison Starr (1st)
1998-99	Allison Starr (1st)
1998-99	Barb Bennett (HM)
1997-98	Allison Starr (1st)
1996-97	Kelley Westhoff (HM)
1993-94	Julie Street (HM)
1992-93	Ann Miller (1st)
1989-90	Loretha Mosley (HM)
1987-88	Kris Huffman (HM)
1986-87	Diane Roberts (2nd)
1985-86	Diane Roberts (HM)
1984-85	Diane Roberts (1st)

1992-93



					402.85				
A	I-Time S	Stats (All pla			after 1	978-7	9 season)
Name Diane Roberts Allison Starr	Yrs. GP 1985-88 101 1997-00 108	GS MIN 100 1936* 96 3305	FG FGA 664 1552 490 1208	FG% 3FG3FGA 3FG .428 53 138 .3		FT% REB .726 676 .754 711	AVG 6.7 171 6.6 278	TO BK ST 275 25 135	PTS AVE 1701 16.8 1463 13.5
Deb Drenth	1980-83 111	111	559 1184	.472	331 449	.737 758	6.8 292	311 101 279	1449 13.1
Amy Swisher	2001-present 89	68 2654	543 1255		39 204 262 26 411 499	. 779 519 .824 490	5.8 169 4.2 217		1374 15.4 1343 11.6
Katie Miller Kris Huffman	2000-03 116 1986-89 104	73 3172 92 1505*	421 1177 539 1173		83 188 230	.817 475	4.6 322		1294 12.4
Tami Schebler	1981-84 114	106	558 1144	.488	142 243	.584 788	6.9 46		1268 11.1
Kary Dawson Cindy Harms	1998-01 99 1986-89 100	95 2881 64 1210*	354 1004 410 873		35 274 359 40 209 291	.763 348 .718 368	3.5 340 3.7 46		1133 11.4 1045 10.5
Loretha Mosley	1988-91 102	79 2957	408 924	.442 0 5 .0	00 220 380	.579 462	4.5 425	473 26 194	1036 10.2
Lisa Geske	1980-83 108	86	438 1038 373 864		160 249 00 270 423	.643 521 .638 700	4.8 108 7.1 166		1036 9.6 1016 10.3
Julie Street Betty Davis	1990, 92-94 99 1980-83 112	77 2886 68	373 864 426 1102	.432 0 8 .0	147 253	.581 308	2.8 261	420 25 218	999 8.9
Jill Jameson	1989-92 101	52 2554	414 937		47 . 134 172	.779 244	2.4 157	217 12 113	979 9.7
Nadine Brandt Ann Miller	1998-02 112 1992-93 54	46 2369 54 1890	298 855 280 717		61 84 105 07 207 264	.800 281 .784 311	2.5 154 5.8 185	146 5 75 187 14 130	882 7.9 870 16.1
Kate Lawler	1994-97 99	60 2135	304 813	.374 75 223 .3	36 186 242	.769 365	3.7 113	225 24 74	869 8.8
Jen Steffens Sandy Grabowski	1995-98 98 1986-89 103	64 2084 77 1255*	267 752 314 642		230 270 386 100 165 288	.699 550 .573 562	5.6 49 5.5 59	223 18 102 249 27 98	833 8.5 793 7.7
Nicki Rohde	1987-90 104	92 2385*	286 706	.405 8 19 .4	21 194 278	.698 466	4.5 240	274 11 134	774 7.4
Abbi Schutte	2000-02 60	59 1814 92 3093	289 528 272 660		000 164 254 000 183 288	.646 401 .635 631	6.7 37 5.9 145	114 79 50 186 40 187	742 12.4 727 6.8
Nikki Spettel Barb Bennett	1998-01 107 1998-00 82	92 3093 14 1528	272 660	.556 0 0	176 241	.730 420	5.1 46	149 87 36	716 8.7
Traci Amos	1991-94 102	75 2868	270 831		266 87 129 200 171 293	.674 221 .584 469	2.2 254 4.4 58	348 1 123 166 60 81	710 7.0 703 6.6
Katie McFadden Mary Koch	1990-94 107 1996-99 102	33 1887 27 1885	266 592 224 620		000 171 293 177 107 147	.728 251	2.5 139	215 9 75	630 6.2
Lynn Cuvelier-Hach	1984-85 54	47 960*	247 739	.334	111 171	.649 242	4.5 84	139 34 54 263 27 53	615 11.6 612 5.8
Chris Robbins Carol Hogen	1991-94 105 1982-83 55	79 2271 50	234 451 240 497	.519 0 0 .483	144 280 94 139	.514 427 .676 417	4.1 97 7.6 59	263 27 53 100 122 120	612 5.8 574 10.4
Sue Grove	1980-81 51	51	218 407	.536	138 182	.758 280	5.5 61	172 4 51	574 11.3
Lisa Laughlin Molly Kelly	1981-84 98 1987-90 86	21 51 1962*	224 638 195 506	.351 .385 109 259 .4	81 123 321 41 54	.659 128 .759 148	1.3 188 1.7 219	197 9 74 239 4 73	549 5.6 540 6.3
Shannan Kadner	1995-98 100	44 1426	218 464	.470 0 0	102 146	.699 260	2.6 35	105 20 33	538 5.4
Pat Zalesky Stephanie Davis	1979-80 47 1990-92 73	25* 36 1311	203 416 212 432	.488	127 241 000 104 176	.527 426 .591 283	9.1 27 3.9 33	172 25 38 145 12 73	532 11.3 528 7.2
Erin Fox	1996-98 46	28 1071	148 387	.382 39 115 .3	339 185 234	.791 123	2.7 94	135 2 41	520 11.3
Kathy Konigsmark	1980-81 52 1994-97 98	47 41 1954	197 506 174 606	.389287 89 359 .2	97 132 248 49 95	.735 149 .516 180	2.9 151 1.8 83	233 1 100 180 10 81	491 9.4 486 5.0
Karen Fenske Kelley Westhoff	1994-97 104	85 2939	168 465		254 131 198	.662 408	3.9 475	323 24 172	483 4.6
Alex Cook	2002-present 60 1992-95 93	31 1648 40 1729	182 427 167 498		100 118 173 231 134 207	. 682 534 .647 163	8.9 82 1.8 124	148 30 69 186 1 138	482 8.0 471 5.1
Nikki Dillard Robyn Knapp	1986-87 49	29	194 441		286 80 120	.667 221	4.5 105	169 9 54	470 9.6
Adrienne Miskell	1995-98 100 2002-present 53	11 1249	155 374 140 347	.414 0 0 . 403 88 223 .3	159 243 195 94 123	.654 341 . 764 113	3.4 24 2.1 167	106 21 39 176 7 44	469 4.7 462 8.7
Emily Berry Anne Otten	1985-86 49	51 1625 41 773*	140 347 154 374	.412	124 179		4.4 169		432 8.8
Laura Volbrecht	1992-95 81	33 1168	156 343		321 100 181	.552 243 .580 197	3.0 33 3.6 24		421 5.1 385 7.1
Karen Mehrkens Karen Gorman	1998-99 54 1985 28	52 958 25 994	158 321 153 331	.492 0 0 .462	69 119 75 106		2.4 100		381 13.6
Kim Smythe	1985-88 106	33 833*	152 394	.386 0 0 419 0 7 .0	75 138 000 63 84		3.2 47 3.1 33	123 3 43 99 23 57	379 3.6 349 4.4
Kathy Kolstedt Cindy Hanson	1988-91 79 1983, 85 48	28 1175 22 690*	143 341 136 294	.419 0 7 .0 .463	000 63 84 47 104		5.4 33		329 6.9
Laura Garman	1984 26	20	126 314	.401	77 111	.694 79	2.9 91	111 1 32	329 12.6
Kate Cline Katie Sorrell	2000-02 86 1999-03 73	39 1162 25 931	119 252 100 199		000 65 130 000 83 133	.624 200	3.1 24 2.7 7	87 26 21 73 32 13	303 3.5 283 3.9
Jill Seidl	1998-01 107	22 1460	92 249	.369 11 40 .2	275 65 95	.684 139	1.3 154	189 10 52	260 2.4
Celeste Combs Kara Opp	1981-84 74 2000-Pr. 79	15 65 1717	103 239 73 231	.431 .316 16 53 .3	28 42 302 43 80		3.0 18 1.8 142		245 3.3 205 2.6
Wendy McCoy	1993-94 42	13 701	77 195	.395 20 73 .2	274 17 23	.739 74	1.8 54		191 4.5
Jessica Johnson Cindy Bowers	1995-98 68 1981-84 79	15 669 8	60 125 78 209	.480 0 0 .373	67 92 28 48		1.9 24 1.4 60		187 2.8 184 2.3
Mary Sir	1979 22		77 179	.430	28 49	.571 64	2.9	63	178 7.9
Linda Steiner Ann LaFrentz	1989-92 43 1991 27	3 448 1 357	58 164 64 148		381 18 33 200 23 29	.545 61 .793 73	1.4 34 2.7 11		158 3.7 152 5.6
Tiffany Sibley	1993 15	5 308	53 159	.333 18 66 .2	273 25 38	.658 31	2.1 28	39 2 23	149 9.9
Cathy Bates Emilie Krug	1984-85 24 1979-80 25	13 156* 2	63 161 59 123	.391 .480	20 26 24 40		3.7 18 3.8 7		146 6.1 142 5.7
Carrie Jaspers	1993-96 75	2 638	53 98	.541 0 0	32 62	.516 135	1.8	36 16 21	138 1.8
Angel Robertson Melanie Willadser	1992 26 n 1993-94 27	25 609 11 391	54 154 52 118	.351 9 27 .3 .441 0 0	333 16 31 20 26		4.4 38 2.0 30		133 5.1 124 4.6
Lori Freshwater	1984 26	8	47 93	.505	13 22	.591 91	3.5 10	40 19 0	119 4.6
Becky Simonson	1993-96 68 1983-86 58	2 444 15 399*	51 150 48 134	.340 0 0 .358	13 30 19 37	.433 93 .514 76	1.4 8 1.3 38		115 1.7 115 2.0
Brenda Kappel Mary Goodwin	1981-82 43	6	47 119	.395	21 34	.618 49	1.1 71	87 2 51	115 2.7
Karen Amrhein	1989-92 88 1979-80 33	22 1107 0*	50 155 44 117	.323 0 1 .0 .376	000 28 48 19 34		0.9 89 1.9 2		113 1.3 104 3.2
Krista Nelson Cami Rolinger	1979-80 33 1986-87 27	1	32 75	.427 0 0	25 39	.641 64	2.4 15	21 0 11	89 3.3
Sara Larsen	2003-present 30 1979 15	2 544	30 101 35 69	.297 15 48 .3	312 13 23 18 31	.565 78	2.6 50 2.9		88 2.9 88 5.9
Lois Rogers	13/3 15		33 69	.507	- 10 31	.501 42	2.0	10	00 0.0

60---

Fran Reis Angella Welch Angie Mohr Vaune Kalec Ky Petersen Britt Stahl Ann Mosher Janet Wilson Tess Ira Chris Shafer Angela Bock Cassie Hager Heidi Munz Barb Wisnieski Jo Frieden Chris Wilson Nancy Winchip Amanda Faas Becky Grady Lisa Strub Toby Harbin Erin Stoffregen Gwen Ubben Amy Helle Amanda Truax Leann Gilbert Cindy Kadich Danelle VanderPlas Briettney Davis Tara King Lisa Gronoski Rhonda Wiebold Stephanie Schulewitz Lynette Tiarks Stephanie Miller Jackie Peeler Deanna Samuelsor Sue Beavers Karla Lambert Sue Tyler Laura Roquet Kate Hanneman Jess Boline Diane Peelen Julie Smith Jan Leavens Marcia Green Rachel Kautzky Kris Gebert Teri Breck Lori Knapp Diane Kopriva Esthyr Ropa Tracy Sayles Jennifer Berger Maura Young and * indicates	1994 7 2003-present 4 1991 19 1987-90 32 2 1984 15 1980-81 16 1985 8 1984 18	0 305 4 308	24 99 35 68 36 106 23 69 23 105 30 54 26 96 29 91 25 50 27 78 22 34 19 71 16 67 16 60 18 70 16 37 16 37 11 30 28 29 39 17 41 11 30 9 32 16 37 11 30 9 32 16 37 17 41 11 30 9 32 16 37 17 41 11 30 9 32 16 37 17 41 11 30 9 32 16 37 17 41 11 30 9 32 16 37 17 41 11 30 9 32 16 37 17 41 18 28 19 36 10 9 24 14 10 13 10 32 10	.242 15 64 .515 0 0 .340 3 21 .333556 0 0 .271286333 0 0 .346 8 27 .647 0 1 .268 11 33 .533281287257257257257257257257257257257257257257333 1 1 1 .432333 1 1 1 .432250251 1 6 .333 1 5 .375 1 4 .257 4 14 .257 4 14 .257 4 14 .257 4 14 .257 4 14 .257 4 14 .257 4 14 .257 4 14 .2573003153333003153003153003153333003153333003153333003155633003155633003153333003153333003153333333003333333003333003333003333003333003003000	.234 20 12 .143 6 34 .200 25 16 25 16 13 12 .296 10 .000 13 .333 8 13 5 5 16 1.00 14 16 1.00 14 3 10	27	40	21 37 7 27 24 35 61 16 53 8 24 8 32 9 6 17 10 27 11 24 16 12 24 15 13 12 24 14 13 30 15 15 19 16 20 17 27 18 20 19 10 10 10 10 10 10 10 11 11 11 11 11 11	0 10 83 1.3 5 11 82 3.2 2 15 81 3.1 80 3.6 0 7 77 1.4 13 9 76 3.0 75 3.6 66 3.5 3 4 63 5.7 19 11 62 1.0 4 8 61 1.5 23 4 57 2.4 0 15 57 1.4 1 3 2 56 5.6 47 2.2 1 3 42 1.5 0* 5* 41 1.3 2 9 38 1.4 0 10 38 1.8 1 2 38 1.9 2 8 35 3.5 0 5 35 8.8 4 5 35 1.4 3 4 34 1.3 0 3 34 1.2 2 8 35 35 1.4 3 4 34 1.3 0 1 2 38 1.9 2 8 35 3.5 0 5 35 8.8 4 5 35 1.4 3 1.2 1 5 32 2.3 0 7 30 1.2 0 10 29 4.1 1 5 32 2.3 0 7 30 1.2 0 10 29 6.8 0 11 26 1.4 0 5 21 0.7 0 1 21 1.4 1 3 19 0.8 1 1 1 1 1 1.8 1 1 9 0.8 1 1 1 1 1 1.8 1 1 9 0.8 1 1 1 5 0.5 0 1 1 5 1.0 0 1 1 2 4 1.0 0 1 2 2 0.5 0 1 2 0.5 0 1 0 0.0 0 0 0 0.0 0 0 0 0 0.0 0 0 0 0 0.0 0 0 0 0	
--	---	-------------	---	--	--	----	----	---	---	--

Players Befor	e 1978-79	(stats inco	omplete)	Lois Hartman	1970-72	4	42	Laurie Anderson	1975	n/a	n/a	Lori Kluber	1973-74	n/a	n/a
Name	Years	Games*	Points*	Kathy Wallace	1969-71	2	33	Sherry Anderson	1971	n/a	n/a	Cindy Larson	1978	n/a	n/a
Helen Walker	1975-78	67	858	Linda Jennings	1976	7	30	Debbie Bachman	1976-77	n/a	n/a	Jill Little	1972	n/a	n/a
Kathy Shogren	1973-76	47	712	Marcia Finn	1973-75	2	25	Donna Bacus	1976	n/a	n/a	Michelle McDonald	1976	n/a	n/a
Patty Stockman	1974-77	47	693	Carla Pletsch	1970-72	3	22	Dana Bainbridge	1977	n/a	n/a	Lynn McFadden	1972	n/a	n/a
Barb Wahlstrom	1974-77	43	540	Jan Stamper	1978	7	14	Vicky Bowman	1973	n/a	n/a	Janet Messerschmidt	1976-77	n/a	n/a
Laura Risvold	1977-79	53	403	Nancy Miller	1973-76	4	14	Susan Bruahn	1971	n/a	n/a	Kris Meyer	1971-73	n/a	n/a
Carmen Hernandez	1978-80	64	383	Deb Busch	1971-72	1	12	Sue Burns	1975	n/a	n/a	Janie Montgomery	1969-70	n/a	n/a
Diane Braun	1973-76	64 32	361	Sandra Baker	1975-76	2	10	Beverly Case	1971-72	n/a	n/a	Connie Neal	1978	n/a	n/a
Theresa Parks	1976-78	44	356	Mary Tietge	1972-74	1	10	Lisa Charipar	1977	n/a	n/a	Mary Rasmussen	1974	n/a	n/a
Paula Shroeder	1977-79	29	322	Deb Saunders	1975	3	10	Karen Christensen	1969-70	n/a	n/a	Phyllis Reynolds	1980	n/a	n/a
Rachel Harmening	1977-79	38	290	Pat Shav	1973-75	3	8	Deena Collins	1973	n/a	n/a	Marce Rhoads	1974	n/a	n/a
Sherri Luett	1976-77	31	272	Judy Reise	1969	1	8	Colette Cook	1978	n/a	n/a	Ellen Rickert	1975-76	n/a	n/a
Pat Joachim	1973-75	19	269	Gwen Larson	1970-72	1	8	Debra Craft	1973	n/a	n/a	Diana Rickertson	1972	n/a	n/a
Janeen Benson	1976-77	35	249	Sue Huebner	1975-77	1	2	Cheryl Crawford	1969-70	n/a	n/a	Deann Runge	1985	n/a	n/a
Kris McCartney	1975-78	35 45	219	Theresa Kennedy	1978	3	0	Darlene Destival	1971-72	n/a	n/a	Doris Schweer	1971	n/a	n/a
Beth Andreini	1978-80	53	197	Kim Gibbs	1978	2	0	Lori Duhrkopf	1976-77	n/a	n/a	Susie Shinn	1974	n/a	n/a
Linda Alloway	1970-72	9	149	Raejean Paulson	1971	n/a	n/a	Sherry Ebensberger	1972-73	n/a	n/a	Sue Smith	1969	n/a	n/a
Jenny Diercks	1975-77	24	115	Diane Sulentic	1970-71	n/a	n/a	Terry Engler	1972	n/a	n/a	Carrie Sorenson	1972	n/a	n/a
Jo Lynn Moeller	1973-76	27	104	Janan Haugen	1971	n/a	n/a	Beverley George	1969	n/a	n/a	Evelyn Stewart	1970	n/a	n/a
LaVonne Pierson	1971-72	6	78	Maarie Burman	1971-73	n/a	n/a	Kris Groh	1972	n/a	n/a	Nanette Tollakson	1976-77	n/a	n/a
Kay Whitaker	1972-74	2	60	Jan Meier	1970-72	n/a	n/a	Kristi Harper	1977	n/a	n/a	Donna Troyna	1974-75	n/a	n/a
Deb Kaune	1974	2	60	Mary Anderson	1969	n/a	n/a	Peggy Hensel	1971-72	n/a	n/a	Paula Vanderbeek	1978	n/a	n/a
Allegra Hanson	1977-78	16	53	Jo Hoffmeier	1969-70	n/a	n/a	Kristi Hensley	1977	n/a	n/a	Tracy Wentzien	1978	n/a	n/a
Mary Phillipson	1975-78	16	52	Carol Abbott	1975-76	n/a	n/a	Diane Hesson	1974	n/a	n/a	Corrine Windus	1969	n/a	n/a
Kay Schiltz	1978-79	15	49	Cathy Abbott	1977-78	n/a	n/a	Donna Hunt	1969-70	n/a	n/a	Robin Wumkes	1973	n/a	n/a
Connie Shafar	1969	2	46	Jennith Alberti	1973	n/a	n/a	Rona Ira	1972	n/a	n/a				
Liz McKee	1969-70	2	45	Teresa Allen	1972-73	n/a	n/a	Kay Joachim	1970	n/a	n/a				



The Last Time It Happened...

What Happened

Player had 25-29 points
Player had 30-39 points
Player had 40+ points
Player had 5+ three-pointers
Player had 10-15 rebounds
Player had 15+ rebounds
Player had 10 assists
Player had 8 steals
Player had 4 blocked shots

Player had a double-double Player had a triple-double

Player had 40 minutes

Player had 8 turnovers

By UNI Player

26, Amy Swisher vs. Drake (3/6/03) 36, Amy Swisher vs. Bradley (3/13/03)

40, Diane Roberts, Illinois St. (3/1/85)

6, Emily Berry at Bradley (2/15/03)

11, Sarah Larsen at Baylor (3/20/03)

19, Alex Cook vs. Wichita State (2/22/03)

10, Kary Dawson vs. III.-Chicago (11/17/97)

8, Nikki Spettel vs. UW-Green Bay (11/19/00)

4, Cassie Hager at Bradley (2/15/03)

21p-10r, Amy Swisher at Baylor (3/20/03)

12p-10r-10a, Kris Huffman vs. E. Illinois (1/31/86)

40, Sarah Larsen at Baylor (3/20/03)

40, Katie Miller at Baylor (3/20/03)

8, Amy Swisher at Indiana State (2/9/03)

8, Alex Cook at Indiana State (2/9/03)

By Opponent Player

28, Molly McDowell (3/1/03)

30, Chandi Jones, Houston (11/29/02)

49, Jackie Stiles, SW Missouri State (1/20/01)

5, Lisa Verhoff, Indiana State (2/9/03)

14, Sophia Young, Baylor (3/20/03)

16, Jamie Gray, Evansville (1/26/02)

15. Erica Vicente, SW Missouri St. (1/20/01)

10. Kari Koch, SMS (1/23/03)

4, Dena Williams, Bradley (2/15/03)

17p-10r, Sophie Young, Baylor (3/20/03)

14p-10r-11a, Shelli Braud, Bradley (2/13/88)

40, Laura Spanheimer, Creighton (3/8/03)

8, Chandi Jones, Houston (11/29/02)

What Happened

Team had 80+ points

Team had 80 points and lost

Team had 90+ points

Team had 90 points and lost

Team had 100+ points

Team had 50 points in a half

Team had 50 points or less
Team had 50 pts. or less & won

Team had 40 points or less

Team had 50 rebounds

Team had 20 off. rebounds

Team had 35 def. rebounds

Team had 20 assists

Team had 15 steals Team had 6 blocked shots

Team had 30 turnovers

Team had 9 turnovers or less

Team made 50% FG

Team made 55% FG

Team made 60% FG

Team made 50% FG and lost

Team made less than 25% FG

Team made 10 three-pointers

Team made 0 three-pointers

Team had 5 players w/ 10+ pts.

Team had 6 players w/10+ pts.

Team had 5 starters w/10+ pts.
Team had all who played score

No players with 10+ points

By UNI Team

91, SMS (2/20/03)

88-90, Indiana State (1/11/03)

91, SMS (2/20/03)

106-112 (40T), Drake (1/23/93)

106, Drake (1/23/93)

51, Indiana State (2nd) (1/11/03)

46, Drake (3/4/00)

48-46, Buena Vista (3/1/74)

38, SMS (2/9/95)

57, Southern Illinois (2/2/03)

24, Bradley (2/15/03)

37, Wichita State (2/22/03)

20, Evansville (1/31/03)

17, Sam Houston State (11/30/02)

12, Bradley (2/15/03)

30, SMS (3/5/98)

9, Illinois State (1/4/02)

51.0, Bradley (3/13/03)

58.5, Drake (1/19/02)

60.0 vs. Nebraska (11/24/01)

60.0 vs. Nebraska (11/24/01)

22.2, SW Missouri St. (1/30/99)

11, Bradley (2/15/03)

0, Butler (11/27/99)

SMS (1/20/01)

Creighton (2/20/90)

Northern Arizona (12/30/94)

Southern Illinois (1/24/02)

Nevada (11/22/96)

By Opponent Team

83, Indiana State (3/14/03)

91-81, SMS (2/20/03)

101, Indiana State (2/9/03)

Has never happened in 63 games of 90+ pts.

101, Indiana State (2/9/03)

50, Indiana State (1st) (2/9/03)

49, Sam Houston State (11/30/02)

47-44, Wartburg (11/30/77)

37, Chicago State (1/18/89)

56, Arkansas State (12/13/02)

21, Bradley (2/15/03)

43, Iowa (11/26/02)

20, Evansville (2/27/03)

15, Indiana State (3/14/03)

11, Bradley (2/15/03) 31, UMKC (11/26/99)

8, Baylor (3/20/03)

55.6, Indiana State (2/9/02)

55.6, Indiana State (2/9/02)

64.2, SMS (1/29/98)

54.9, Illinois State (3/3/01)

22.6, Southern Illinois (1/24/02)

11, Indiana State (2/9/02)

0, SMS (2/18/01)

Bradley (3/13/03)

Southern Illinois (1/8/01)

Indiana State (1/11/03)

Southern Illinois (1/24/02) BYU (12/11/99)

What Happened

Overtime win Overtime loss

Away crowd over 5,000 Home crowd over 4,000

Home sellout Technical foul

Home loss

Away win Neutral site win Beat a ranked team

Postseason Game

Lost to a ranked team

Miscellaneous by UNI

70-68 vs. Bradley (1/12/02) 69-73 at Evansville (1/26/02)

5,739 at SMS (1/23/03) 4,048 vs. lowa State (12/20/00) at UNI-Dome

2,145 vs. Drake (2/17/02) UNI Bench vs. SMS (2/20/03) 90-88 vs. Indiana State (1/11/03)

74-69 at Southern Illinois (3/1/03) 72-62 vs. Bradley (3/13/03) in Des Moines, Iowa

72-62 vs. Bradiey (3/13/03) in Des Mol 65-58 vs. #24 Iowa State (12/8/02) 69-62 vs. #11 Minnesota (12/22/02) Lost 58-56 at Baylor (3/20/03) -- WNIT

62

Yearly Leaders (



2002-03 Amy Swisher, Jr. 518 2001-02 Amy Swisher, So. 482 2000-01 Kary Dawson, Sr. 427 1999-00 Allison Starr, Sr. 545 1998-99 Allison Starr, Jr. 322 1997-98 Allison Starr, So. 398 1996-97 Kate Lawler, Jr. 365 1994-95 Laura Volbrecht, Sr. 287 1993-94 Julie Street, Sr. 331 1992-93 Ann Miller, Sr. 472 1991-92 Ann Miller, Jr. 398 1990-91 Jill Jameson, Jr. 320 1988-90 Jill Jameson, So. 325 1987-89 Cindy Harms, Sr. 345 1987-89 Cindy Harms, Sr. 439 1985-86 Diane Roberts, Jr. 439 1985-86 Diane Roberts, Fr. 541 1983-84 Laura Garman, Jr. 439 1982-83 Deb Drenth, Sr. 355 1981-82 Deb Drenth, Sr. 369 1978-79 Pat		Points			
2001-02 Amy Swisher, So. 482 2000-01 Kary Dawson, Sr. 427 1999-00 Allison Starr, Sr. 545 1998-99 Allison Starr, Sr. 322 1997-98 Allison Starr, So. 398 1996-97 Kate Lawler, Sr. 322 1995-96 Kate Lawler, Jr. 365 1994-95 Laura Volbrecht, Sr. 287 1993-94 Julie Street, Sr. 331 1992-93 Ann Miller, Jr. 398 1990-91 Jill Jameson, Jr. 320 1988-89 Cindy Harms, Sr. 345 1987-88 Kris Huffman, Jr. 418 1986-87 Diane Roberts, Jr. 439 1985-86 Diane Roberts, Fr. 541 1984-85 Diane Roberts, Fr. 541 1982-83 Deb Drenth, Sr. 355 1980-81 Lisa Geske, So. 369 1979-80 Deb Drenth, Fr. 288 1977-78 Helen Walker, Jr. 287 1977-77 He		Name, Yr.	Pts.	G	Avg.
2000-01 Kary Dawson, Sr. 427 1999-00 Allison Starr, Sr. 545 1998-99 Allison Starr, Jr. 322 1997-98 Allison Starr, So. 398 1996-97 Kate Lawler, Sr. 322 1995-96 Kate Lawler, Jr. 365 1994-95 Laura Volbrecht, Sr. 287 1993-94 Julie Street, Sr. 331 1992-93 Ann Miller, Jr. 398 1991-92 Ann Miller, Jr. 398 1990-91 Jill Jameson, Jr. 320 1980-90 Jill Jameson, So. 325 1987-88 Kris Huffman, Jr. 418 1986-87 Diane Roberts, Jr. 439 1985-86 Diane Roberts, So. 346 1984-85 Diane Roberts, Fr. 541 1983-84 Laura Garman, Jr. 329 1980-81 Lias Geske, So. 369 1979-80 Deb Drenth, Sr. 355 1981-89 Pat Zalesky, Jr. 291 1977-78 H	-03	Amy Swisher, Jr.		30	17.3
1999-00 Allison Starr, Sr. 545 1998-99 Allison Starr, Jr. 322 1997-98 Allison Starr, So. 398 1996-97 Kate Lawler, Sr. 322 1995-96 Kate Lawler, Jr. 365 1994-95 Laura Volbrecht, Sr. 287 1993-94 Julie Street, Sr. 331 1992-93 Ann Miller, Jr. 398 1992-94 Julie Street, Sr. 472 1991-92 Ann Miller, Jr. 398 1990-91 Jill Jameson, Jr. 320 1980-90 Jill Jameson, So. 325 1988-89 Cindy Harms, Sr. 445 1987-88 Kris Huffman, Jr. 439 1985-86 Diane Roberts, Jr. 439 1986-87 Diane Roberts, Fr. 541 1984-85 Diane Roberts, Fr. 541 1982-83 Deb Drenth, Sr. 355 1981-82 Deb Drenth, Jr. 443 1980-81 Lisa Geske, So. 369 1977-78 Pa	-02	Amy Swisher, So.	482	30	16.1
1998-99 Allison Starr, Jr. 322 1997-98 Allison Starr, So. 398 1995-96 Kate Lawler, Sr. 365 1994-95 Laura Volbrecht, Sr. 287 1993-94 Julie Street, Sr. 331 1992-93 Ann Miller, Sr. 472 1991-92 Juli Jameson, Jr. 320 1988-89 Jill Jameson, Jr. 325 1987-88 Kris Huffman, Jr. 418 1986-87 Diane Roberts, Jr. 439 1984-85 Diane Roberts, Fr. 541 1983-84 Laura Garman, Jr. 329 1982-83 Deb Drenth, Sr. 355 1981-82 Deb Drenth, Sr. 355 1981-82 Deb Drenth, Jr. 443 1980-80 Leb Drenth, Fr. 288 1979-80 Deb Drenth, Fr. 288 1977-78 Helen Walker, Jr. 291 1977-78 Helen Walker, Jr. 267 1973-74 Kathy Shogren, Sr. 280 1973-74 Yet	-01	Kary Dawson, Sr.	427	29	14.7
1997-98 Allison Starr, So. 398 1996-97 Kate Lawler, Sr. 322 1995-96 Kate Lawler, Jr. 365 1994-95 Laura Volbrecht, Sr. 287 1993-94 Julie Street, Sr. 331 1992-93 Ann Miller, Sr. 472 1991-92 Ann Miller, Jr. 398 1990-91 Jill Jameson, Jr. 325 1988-89 Jill Jameson, So. 325 1988-88 Cindy Harms, Sr. 448 1987-88 Kris Huffman, Jr. 439 1986-87 Diane Roberts, Jr. 439 1984-85 Diane Roberts, Fr. 541 1983-84 Laura Garman, Jr. 329 1982-83 Deb Drenth, Sr. 355 1981-82 Deb Drenth, Jr. 443 1980-81 Lisa Geske, So. 369 1979-80 Deb Drenth, Fr. 288 1977-78 Helen Walker, Jr. 291 1977-78 Kethy Shogren, Sr. 280 1973-74 Kathy	-00	Allison Starr, Sr.	545	28	19.5
1996-97 Kate Lawler, Sr. 322 1995-96 Kate Lawler, Jr. 365 1994-95 Laura Volbrecht, Sr. 287 1993-94 Julie Street, Sr. 331 1992-93 Ann Miller, Sr. 472 1991-92 Ann Miller, Jr. 398 1990-91 Jill Jameson, Jr. 320 1988-89 Cindy Harms, Sr. 345 1987-88 Kris Huffman, Jr. 418 1986-87 Diane Roberts, Jr. 439 1985-86 Diane Roberts, Fr. 541 1983-84 Laura Garman, Jr. 329 1982-83 Deb Drenth, Sr. 355 1980-81 Lisa Geske, So. 369 1979-80 Deb Drenth, Jr. 281 1978-79 Pat Zalesky, Jr. 291 1977-78 Helen Walker, Jr. 267 1975-76 Kathy Shogren, Jr. 218 1973-74 Pat Stockman, Fr. 141 1972-73 Kathy Shogren, Fr. 98 1970-71 Linda	-99	Allison Starr, Jr.	322	27	11.9
1995-96 Kate Lawler, Jr. 365 1994-95 Laura Volbrecht, Sr. 287 1993-94 Julie Street, Sr. 331 1992-93 Ann Miller, Sr. 472 1991-92 Ann Miller, Jr. 398 1990-91 Jill Jameson, Jr. 320 1989-90 Jill Jameson, So. 325 1988-89 Cindy Harms, Sr. 445 1987-88 Kris Huffman, Jr. 418 1987-80 Diane Roberts, Jr. 439 1985-86 Diane Roberts, Fr. 541 1985-86 Diane Roberts, Fr. 541 1983-84 Laura Garman, Jr. 329 1982-83 Deb Drenth, Sr. 355 1981-82 Deb Drenth, Jr. 443 1980-81 Lisa Geske, So. 369 1979-80 Deb Drenth, Fr. 288 1978-79 Pat Zalesky, Jr. 291 1977-78 Helen Walker, Jr. 267 1974-75 Kathy Shogren, Jr. 218 1973-74 Yeat S	-98	Allison Starr, So.	398	27	14.7
1994-95 Laura Volbrecht, Sr. 287 1993-94 Julie Street, Sr. 331 1992-93 Ann Miller, Sr. 472 1991-92 Ann Miller, Jr. 398 1990-91 Jill Jameson, Jr. 320 1989-90 Jill Jameson, So. 325 1988-89 Cindy Harms, Sr. 345 1987-88 Kris Huffman, Jr. 418 1986-87 Diane Roberts, Jr. 439 1985-86 Diane Roberts, Jr. 346 1984-85 Diane Roberts, Fr. 541 1983-84 Laura Garman, Jr. 329 1982-83 Deb Drenth, Sr. 355 1981-82 Deb Drenth, Jr. 443 1980-81 Lisa Geske, So. 369 1979-80 Deb Drenth, Fr. 288 1978-79 Pat Zalesky, Jr. 291 1977-78 Helen Walker, Jr. 267 1974-75 Kathy Shogren, Sr. 280 1973-74 Pat Stockman, Fr. 141 1972-73 Kathy	-97	Kate Lawler, Sr.	322	26	12.4
1993-94 Julie Street, Sr. 331 1992-93 Ann Miller, Sr. 472 1991-92 Ann Miller, Jr. 398 1990-91 Jill Jameson, Jr. 320 1988-89 Jill Jameson, So. 325 1987-88 Kris Huffman, Jr. 418 1986-87 Diane Roberts, Jr. 439 1986-86 Diane Roberts, Fr. 541 1984-85 Diane Roberts, Fr. 541 1983-84 Laura Garman, Jr. 329 1982-83 Deb Drenth, Sr. 355 1981-82 Deb Drenth, Jr. 443 1980-81 Lisa Geske, So. 369 1979-80 Deb Drenth, Fr. 288 1978-79 Pat Zalesky, Jr. 291 1977-78 Helen Walker, Sr. 374 1975-76 Kathy Shogren, Sr. 280 1973-74 Pat Stockman, Fr. 141 1972-73 Kathy Shogren, Fr. 98 1970-71 Linda Alloway 149 198-69 Connie Shafa	-96	Kate Lawler, Jr.	365	26	14.0
1992-93 Ann Miller, Sr. 472 1991-92 Ann Miller, Jr. 398 1990-91 Jill Jameson, Jr. 320 1988-90 Jill Jameson, So. 325 1988-89 Cindy Harms, Sr. 345 1987-88 Kris Huffman, Jr. 418 1986-87 Diane Roberts, Jr. 439 1984-85 Diane Roberts, Fr. 541 1983-84 Laura Garman, Jr. 329 1982-83 Deb Drenth, Sr. 355 1981-82 Deb Drenth, Jr. 443 1980-81 Lisa Geske, So. 369 1979-80 Deb Drenth, Fr. 288 1978-79 Pat Zalesky, Jr. 291 1977-78 Helen Walker, Jr. 267 1975-76 Kathy Shogren, Sr. 280 1973-74 Yet Stockman, Fr. 141 1972-73 Kathy Shogren, Fr. 98 1970-71 Linda Alloway 149 1986-69 Connie Shafar 46	-95	Laura Volbrecht, Sr.	287	26	11.0
1991-92 Ann Miller, Jr. 398 1990-91 Jill Jameson, Jr. 320 1989-90 Jill Jameson, So. 325 1988-89 Cindy Harms, Sr. 345 1987-88 Kris Huffman, Jr. 418 1986-87 Diane Roberts, Jr. 439 1985-86 Diane Roberts, Fr. 541 1984-85 Diane Roberts, Fr. 541 1983-84 Laura Garman, Jr. 329 1981-82 Deb Drenth, Sr. 355 1981-82 Deb Drenth, Jr. 443 1980-81 Lisa Geske, So. 369 1979-80 Deb Drenth, Fr. 288 1978-79 Pat Zalesky, Jr. 291 1977-78 Helen Walker, Sr. 374 1975-76 Kathy Shogren, Sr. 280 1973-74 Yeat Stockman, Fr. 141 1972-73 Kathy Shogren, Fr. 98 1970-71 Linda Alloway 149 198-69 Connie Shafar 46	-94	Julie Street, Sr.	331	26	12.7
1990-91 Jill Jameson, Jr. 320 1988-90 Jill Jameson, So. 325 1988-89 Cindy Harms, Sr. 345 1987-88 Kris Huffman, Jr. 418 1986-87 Diane Roberts, Jr. 439 1985-86 Diane Roberts, Fr. 541 1984-85 Diane Roberts, Fr. 541 1983-84 Laura Garman, Jr. 329 1982-83 Deb Drenth, Sr. 355 1980-81 Lisa Geske, So. 369 1979-80 Deb Drenth, Fr. 288 1978-79 Pat Zalesky, Jr. 291 1977-78 Helen Walker, Sr. 374 1975-76 Kathy Shogren, Jr. 280 1973-74 Kathy Shogren, Jr. 218 1972-73 Kathy Shogren, Fr. 98 1970-71 Linda Alloway 149 1968-69 Connie Shafar 46	-93	Ann Miller, Sr.	472	27	17.5
1989-90 Jill Jameson, So. 325 1988-89 Cindy Harms, Sr. 345 1987-88 Kris Huffman, Jr. 418 1986-87 Diane Roberts, Jr. 439 1985-86 Diane Roberts, So. 346 1984-85 Diane Roberts, Fr. 541 1983-84 Laura Garman, Jr. 329 1982-83 Deb Drenth, Sr. 355 1981-82 Deb Drenth, Jr. 443 1980-81 Lisa Geske, So. 369 1979-80 Deb Drenth, Fr. 288 1978-79 Pat Zalesky, Jr. 291 1977-78 Helen Walker, Sr. 374 1976-77 Kelhy Shogren, Jr. 267 1974-75 Kathy Shogren, Jr. 218 1973-74 Pat Stockman, Fr. 141 1972-73 Kathy Shogren, Fr. 98 1970-71 Linda Alloway 149 1968-69 Connie Shafar 46	-92	Ann Miller, Jr.	398	27	14.7
1988-89 Cindy Harms, Sr. 345 1987-88 Kris Huffman, Jr. 418 1986-87 Diane Roberts, Jr. 439 1985-86 Diane Roberts, So. 346 1984-85 Diane Roberts, Fr. 541 1983-84 Laura Garman, Jr. 329 1982-83 Deb Drenth, Sr. 355 1981-82 Deb Drenth, Jr. 443 1980-81 Lisa Geske, So. 369 1979-80 Deb Drenth, Fr. 288 1978-79 Pat Zalesky, Jr. 291 1977-78 Helen Walker, Sr. 374 1975-76 Kathy Shogren, Sr. 280 1973-74 Pat Stockman, Fr. 218 1973-74 Pat Stockman, Fr. 141 1972-73 Kathy Shogren, Fr. 98 1970-71 Linda Alloway 149 1986-69 Connie Shafar 46	-91	Jill Jameson, Jr.	320	27	11.9
1987-88 Kris Huffman, Jr. 418 1986-87 Diane Roberts, Jr. 339 1985-86 Diane Roberts, So. 346 1984-85 Diane Roberts, Fr. 541 1983-84 Laura Garman, Jr. 329 1982-83 Deb Drenth, Sr. 355 1981-82 Deb Drenth, Jr. 443 1980-81 Lisa Geske, So. 369 1979-80 Deb Drenth, Fr. 288 1978-79 Pat Zalesky, Jr. 291 1977-78 Helen Walker, Sr. 374 1976-77 Helen Walker, Jr. 267 1974-75 Kathy Shogren, Sr. 280 1973-74 Pat Stockman, Fr. 141 1972-73 Kathy Shogren, Fr. 98 1970-71 Linda Alloway 149 1986-69 Connie Shafar 46	-90	Jill Jameson, So.	325	27	12.0
1986-87 Diane Roberts, Jr. 439 1985-86 Diane Roberts, So. 346 1984-85 Diane Roberts, Fr. 541 1983-84 Laura Garman, Jr. 329 1982-83 Deb Drenth, Sr. 355 1981-82 Deb Drenth, Jr. 443 1980-81 Lisa Geske, So. 369 1979-80 Deb Drenth, Fr. 288 1978-79 Pat Zalesky, Jr. 291 1977-78 Helen Walker, Sr. 374 1976-77 Helen Walker, Sr. 267 1975-76 Kathy Shogren, Sr. 280 1974-75 Kathy Shogren, Jr. 218 1973-74 Pat Stockman, Fr. 141 1972-73 Kathy Shogren, Fr. 98 1970-71 Linda Alloway 149 1968-69 Connie Shafar 46	-89	Cindy Harms, Sr.	345	24	14.4
1985-86 Diane Roberts, So. 346 1984-85 Diane Roberts, Fr. 541 1983-84 Laura Garman, Jr. 329 1982-83 Deb Drenth, Sr. 355 1981-82 Deb Drenth, Jr. 443 1980-81 Lisa Geske, So. 369 1979-80 Deb Drenth, Fr. 288 1978-79 Pat Zalesky, Jr. 291 1977-78 Helen Walker, Sr. 374 1976-77 Helen Walker, Jr. 267 1975-76 Kathy Shogren, Sr. 280 1974-75 Kathy Shogren, Jr. 218 1973-74 Pat Stockman, Fr. 141 1972-73 Kathy Shogren, Fr. 98 1970-71 Linda Alloway 149 1968-69 Connie Shafar 46	-88	Kris Huffman, Jr.	418	26	16.1
1984-85 Diane Roberts, Fr. 541 1983-84 Laura Garman, Jr. 329 1982-83 Deb Drenth, Sr. 355 1980-81 Lisa Geske, So. 369 1979-80 Deb Drenth, Fr. 288 1978-79 Pat Zalesky, Jr. 291 1977-78 Helen Walker, Sr. 374 1976-77 Helen Walker, Jr. 267 1975-76 Kathy Shogren, Jr. 218 1973-74 Pat Stockman, Fr. 141 1972-73 Kathy Shogren, Fr. 98 1970-71 Linda Alloway 149 1968-69 Connie Shafar 46	-87	Diane Roberts, Jr.	439	26	16.9
1983-84 Laura Garman, Jr. 329 1982-83 Deb Drenth, Sr. 355 1981-82 Deb Drenth, Jr. 443 1980-81 Lisa Geske, So. 369 1979-80 Deb Drenth, Fr. 288 1978-79 Pat Zalesky, Jr. 291 1977-78 Helen Walker, Sr. 374 1976-77 Helen Walker, Jr. 267 1975-76 Kathy Shogren, Sr. 280 1974-75 Kathy Shogren, Jr. 218 1973-74 Pat Stockman, Fr. 141 1972-73 Kathy Shogren, Fr. 98 1970-71 Linda Alloway 149 1968-69 Connie Shafar 46	-86	Diane Roberts, So.	346	21	16.5
1982-83 Deb Drenth, Sr. 355 1981-82 Deb Drenth, Jr. 443 1980-81 Lisa Geske, So. 369 1979-80 Deb Drenth, Fr. 288 1978-79 Pat Zalesky, Jr. 291 1977-78 Helen Walker, Sr. 374 1976-77 Helen Walker, Jr. 267 1975-76 Kathy Shogren, Sr. 280 1974-75 Kathy Shogren, Jr. 218 1973-74 Pat Stockman, Fr. 141 1972-73 Kathy Shogren, Fr. 98 1970-71 Linda Alloway 149 1968-69 Connie Shafar 46	-85	Diane Roberts, Fr.	541	28	19.3
1981-82 Deb Drenth, Jr. 443 1980-81 Lisa Geske, So. 369 1979-80 Deb Drenth, Fr. 288 1978-79 Pat Zalesky, Jr. 291 1976-77 Helen Walker, Sr. 374 1975-76 Kathy Shogren, Sr. 280 1974-75 Kathy Shogren, Jr. 218 1973-74 Pat Stockman, Fr. 141 1972-73 Kathy Shogren, Fr. 98 1970-71 Linda Alloway 149 1968-69 Connie Shafar 46	-84	Laura Garman, Jr.	329	26	12.6
1980-81 Lisa Geske, So. 369 1979-80 Deb Drenth, Fr. 288 1978-79 Pat Zalesky, Jr. 291 1977-78 Helen Walker, Sr. 374 1976-77 Helen Walker, Jr. 267 1975-76 Kathy Shogren, Sr. 280 1974-75 Kathy Shogren, Jr. 218 1973-74 Pat Stockman, Fr. 141 1972-73 Kathy Shogren, Fr. 98 1970-71 Linda Alloway 149 1968-69 Connie Shafar 46	-83	Deb Drenth, Sr.	355	28	12.7
1979-80 Deb Drenth, Fr. 288 1978-79 Pat Zalesky, Jr. 291 1977-78 Helen Walker, Sr. 374 1976-77 Helen Walker, Jr. 267 1975-76 Kathy Shogren, Sr. 280 1974-75 Kathy Shogren, Jr. 218 1973-74 Pat Stockman, Fr. 141 1972-73 Kathy Shogren, Fr. 98 1970-71 Linda Alloway 149 1968-69 Connie Shafar 46	-82	Deb Drenth, Jr.	443	30	14.8
1978-79 Pat Zalesky, Jr. 291 1977-78 Helen Walker, Sr. 374 1976-77 Helen Walker, Jr. 267 1975-76 Kathy Shogren, Sr. 280 1974-75 Kathy Shogren, Jr. 218 1973-74 Pat Stockman, Fr. 141 1972-73 Kathy Shogren, Fr. 98 1970-71 Linda Alloway 149 1968-69 Connie Shafar 46	-81	Lisa Geske, So.	369	28	13.2
1977-78 Helen Walker, Sr. 374 1976-77 Helen Walker, Jr. 267 1975-76 Kathy Shogren, Sr. 280 1974-75 Kathy Shogren, Jr. 218 1973-74 Pat Stockman, Fr. 141 1972-73 Kathy Shogren, Fr. 98 1970-71 Linda Alloway 149 1968-69 Connie Shafar 46	-80	Deb Drenth, Fr.	288	25	11.5
1976-77 Helen Walker, Jr. 267 1975-76 Kathy Shogren, Sr. 280 1974-75 Kathy Shogren, Jr. 218 1973-74 Pat Stockman, Fr. 141 1972-73 Kathy Shogren, Fr. 98 1970-71 Linda Alloway 149 1968-69 Connie Shafar 46	-79	Pat Zalesky, Jr.	291	22	13.2
1975-76 Kathy Shogren, Sr. 280 1974-75 Kathy Shogren, Jr. 218 1973-74 Pat Stockman, Fr. 141 1972-73 Kathy Shogren, Fr. 98 1970-71 Linda Alloway 149 1968-69 Connie Shafar 46	-78	Helen Walker, Sr.	374	21	17.8
1974-75 Kathy Shogren, Jr. 218 1973-74 Pat Stockman, Fr. 141 1972-73 Kathy Shogren, Fr. 98 1970-71 Linda Alloway 149 1968-69 Connie Shafar 46	-77	Helen Walker, Jr.	267	19*	14.1
1973-74 Pat Stockman, Fr. 141 1972-73 Kathy Shogren, Fr. 98 1970-71 Linda Alloway 149 1968-69 Connie Shafar 46	-76	Kathy Shogren, Sr.	280	19	14.7
1972-73 Kathy Shogren, Fr. 98 1970-71 Linda Alloway 149 1968-69 Connie Shafar 46	-75	Kathy Shogren, Jr.	218	15*	14.5
1970-71 Linda Alloway 149 9 1968-69 Connie Shafar 46	-74	Pat Stockman, Fr.	141	13	10.8
1968-69 Connie Shafar 46	-73	Kathy Shogren, Fr.	98	7*	14.0
	-71	Linda Alloway	149	9	16.6
Rebounds	-69	Connie Shafar	46	2*	23.0
Vear Name Vr Reh				G	Δνα

	Rebounds			
Year	Name, Yr.	Reb.	G	Avg.
2002-03	Alex Cook, So.	360	30	12.0
2001-02	Amy Swisher, So.	224	30	7.5
2000-01	Nikki Spettel, Sr.	197	29	6.8
1999-00	Allison Starr, Sr.	236	28	8.4
1998-99	Allison Starr, Jr.	187	27	6.0
1997-98	Jen Steffens, Sr.	173	27	6.4
1996-97	Adrienne Miskell, Jr.	136	26	5.2
1995-96	Kate Lawler	170	26	6.5
1994-95	Laura Volbrecht, Sr.	158	26	6.1
1993-94	Julie Street, Sr.	223	26	8.6
1992-93	Julie Street, Jr.	188	25	7.5
1991-92	Julie Street, So.	206	27	7.6
1990-91	Loretha Mosley, Sr.	155	27	5.7
1989-90	Nicki Rohde, Sr.	137	27	5.1
1988-89	Sandy Grabowski, Sr.	174	25	7.0
1987-88	Diane Roberts, Sr.	145	26	5.6
1986-87	Diane Roberts, Jr.	183	26	7.0
1985-86	Sandy Grabowski, Fr.	161	27	6.0
1984-85	Diane Roberts, Fr.	207	28	7.4
1983-84	Tami Schebler, Sr.	199	27	7.4
1982-83	Carol Hogen, Sr.	211	28	7.5
1981-82	Tami Schebler, So.	208	31	6.7
1980-81	Deb Drenth, So.	224	28	8.0
1979-80	Pat Zalesky, Sr.	204	25	8.2
1978-79	Pat Zalesky, Jr.	222	22	10.1

10/0/0	rat Zalosky, or.	222	22	
	Assists			
Year	Name, Yr.	Ast.	G	
2002-03	Emily Berry, So.	107	29	
2001-02	Amy Swisher, So.	63	30	
2000-01	Kary Dawson, Sr.	106	29	
1999-00	Allison Starr, Sr.	105	28	
1998-99	Kary Dawson, So.	78	27	
1997-98	Kary Dawson, Fr.	94	27	
1996-97	Kelley Westhoff, Sr.	180	25	
1995-96	Kelley Westhoff, Jr.	155	27	
1994-95	Kelley Westhoff, So.	84	26	
1993-94	Traci Amos, Sr.	90	25	
1992-93	Ann Miller, Sr.	105	27	
1991-92	Ann Miller, Jr.	80	27	
1990-91	Loretha Mosley, Sr.	101	27	

1989-90	Loretha Mosley, Jr.	126	25
1988-89	Loretha Mosley, So.	117	25
1987-88	Loretha Mosley, Fr.	81	25
1986-87	Kris Huffman, So.	85	26
1985-86	Kris Huffman, Fr.	107	27
1984-85	Karen Gorman, So.	100	28
1983-84	Laura Garman, Jr.	91	26
1982-83	Deb Drenth, Sr.	101	28
1981-82	Deb Drenth, Jr.	74	30
1980-81	Betty Davis, So.	80	28
1979-80	Carmen Hernandez, Sr.	75	25

1373-00	Carrier Fierrancez, Si.	15	20
	Minutes		
Year	Name, Yr.	Min.	G
2002-03	Katie Miller, Sr.	1023	29
2001-02	Amy Swisher, So.	952	30
2000-01	Nikki Spettel, Sr.	1014	29
1999-00	Allison Starr, Sr.	1052	28
1998-99	Nadine Brandt, So.	817	27
1997-98	Allison Starr, So.	820	27
1996-97	Kelley Westhoff, Sr.	862	25
1995-96	Kelley Westhoff, Jr.	893	27
1994-95	Karen Fenske, So.	805	26
1993-94	Julie Street, Sr.	886	26
1992-93	Ann Miller, Sr.	991	27
1991-92	Ann Miller, Jr.	899	27
1990-91	Jill Jameson, Jr.	822	27
1989-90	Nicki Rohde, Sr.	875	27
1988-89	Nicki Rohde, Jr.	772	25
1987-88	Diane Roberts, Sr.	857	26
1984-85	Diane Roberts, Fr.	1079	28
	Dlaska		

	Blocks			
Year	Name, Yr.	В	G	
2002-03	Katie Sorrell, Sr.	32	30	
2001-02	Abbi Schutte, Sr.	54	30	
2000-01	Abbi Schutte, Jr.	24	29	
1999-00	Barb Bennett, Jr.	32	28	
1998-99	Barb Bennett, So.	35	27	
1997-98	Barb Bennett, Fr.	20	27	
1996-97	Kate Lawler, Sr.	10	26	
1995-96	Carrie Jaspers, Sr.	12	26	
1994-95	Becky Simonson, Jr.	11	17	
1993-94	Katie McFadden, Sr.	21	26	
1992-93	Katie McFadden, Jr.	20	27	
1991-92	Katie McFadden, So.	11	26	
1990-91	Kathy Kolstedt, Sr.	8	27	
	Anne LaFrentz, Jr.	8	27	
1989-90	Loretha Mosley, Jr.	13	25	
1988-89	Cindy Harms, Sr.	13	24	
	Kris Huffman, Sr.	13	25	
1987-88	Kris Huffman, Jr.	8	26	
1986-87	Cindy Harms, So.	17	26	
1985-86	Cindy Harms, Fr.	16	25	
1984-85	Lynn Cuvelier-Hach, Sr.	23	28	
1983-84	Tami Schebler, Sr.	64	27	
1982-83	Carol Hogen, Sr.	66	28	
1981-82	Carol Hogen, Jr.	56	27	
1980-81	Tami Schebler, Fr.	27	28	
1979-80	Emilie Krug, So.	32	25	
	Ctasla			ė

	Steals				
Year	Name, Yr.	S	G	Т	
2002-03	Alex Cook, So.	42	30		
2001-02	Amy Swisher, So.	38	30		
2000-01	Nikki Spettel, Sr.	62	29		
1999-00	Allison Starr, Sr.	74	28		
1998-99	Allison Starr, Jr.	69	27		
1997-98	Allison Starr, So.	75	27		
1996-97	Allison Starr, Fr.	56	26		
1995-96	Kelley Westhoff, Jr.	61	27		
1994-95	Nikki Dillard, Sr.	45	23		
1993-94	Nikki Dillard, Jr.	50	23		
1992-93	Ann Miller, Sr.	66	27		
1991-92	Ann Miller, Jr.	64	27		
1990-91	Loretha Mosley, Sr.	42	27		
1989-90	Jill Jameson, So.	41	27		
1988-89	Loretha Mosley, So.	56	25		
1987-88	Loretha Mosley, Fr.	63	25		
1986-87	Diane Roberts Ir	48	26		

1985-86	Anne Otten, Sr.	49	22
1984-85	Karen Gorman, So.	43	28
1983-84	Laura Garman, Jr.	32	26
1982-83	Deb Drenth, Sr.	84	28
1981-82	Deb Drenth, Jr.	71	30
1980-81	Deb Drenth, So.	72	28
1979-80	Kathy Konigsmark, Jr.	53	25
		_	

1979-80	Kathy Konigsmark, Jr.	53	25
	Field Goals N	lade	
Year	Name, Yr.	FG	G
2002-03	Amy Swisher, Jr.	208	30
2001-02	Amy Swisher, So.	187	30
2000-01	Abbi Schutte, Sr.	162	29
1999-00	Allison Starr, Sr.	170	28
1998-99	Barb Bennett, So.	112	27
1997-98	Allison Starr, So.	142	27
1996-97	Kate Lawler, Sr.	110	26
1995-96	Kate Lawler, Jr.	130	26
1994-95	Laura Volbrecht, Sr.	103	26
1993-94	Julie Street, Sr.	130	26
1992-93	Ann Miller, Sr.	154	27
1991-92	Ann Miller, Jr.	126	27
1990-91	Jill Jameson, Jr.	134	27
1989-90	Jill Jameson, So.	142	27
1988-89	Cindy Harms, Sr.	130	24
	Kris Huffman, Jr.	130	25
1987-88	Kris Huffman, Jr.	178	26
1986-87	Diane Roberts, Jr.	163	26
1985-86	Diane Roberts, So.	140	21
1984-85	Diane Roberts, Fr.	216	28
1983-84	Tami Schebler, Sr.	129	27
1982-83	Tami Schebler, Jr.	143	28
1981-82	Tami Schebler, So.	179	31
1980-81	Lisa Geske, So.	160	28
1979-80	Deb Drenth, Fr.	115	25

13/3-00	Den Dieliui, II.	113	23	
1978-79	Pat Zalesky, Jr.	111	22	
	3-Point Field Go	als Ma	de	
Year	Name, Yr.	3FG	G	
2002-03	Emily Berry, So.	59	29	
2001-02	Nadine Brandt, Sr.	40	30	
2000-01	Kary Dawson, Sr.	55	29	
1999-00	Allison Starr, Sr.	45	28	
1998-99	Nadine Brandt, So.	54	27	
1997-98	Nadine Brandt, Fr.	59	27	
1996-97	Kate Lawler, Sr.	31	26	
1995-96	Karen Fenske, Jr.	29	26	
1994-95	Traci Amos, Sr.	32	25	
1993-94	Ann Miller, Jr.	51	27	
1992-93	Linda Steiner, So.	16	19	
1991-92	Molly Kelly, Sr.	73	27	
1990-91	Molly Kelly, Jr.	20	25	
1987-88	Diane Roberts, Sr.	23	26	
1986-87	Diane Roberts, Jr.	30	26	
	Fron Throws	Mada		

	C. Thursday	A I .	
Year	Free Throws N	nade FT	G
0.00	Name, Yr.	/elle/	1000
2002-03	Katie Miller, Sr.	158	29
2001-02	Katie Miller, Jr.	111	30
2000-01	Kary Dawson, Sr.	136	29
1999-00	Allison Starr, Sr.	160	28
1998-99	Allison Starr, Jr.	101	27
1997-98	Allison Starr, So.	79	27
1996-97	Adrienne Miskell, Jr.	85	26
1995-96	Erin Fox, Fr.	97	27
1994-95	Laura Volbrecht, Sr.	74	26
1993-94	Julie Street, Sr.	71	26
1992-93	Ann Miller, Sr.	112	27
1991-92	Ann Miller, Jr.	95	27
1990-91	Loretha Mosley, Sr.	56	27
1989-90	Loretha Mosley, Jr.	84	25
1988-89	Cindy Harms, Jr.	70	24
1987-88	Diane Roberts, Sr.	62	26
1986-87	Diane Roberts, Jr.	83	26
1985-86	Anne Otten, Sr.	69	22
1984-85	Diane Roberts, Fr.	109	28
1983-84	Laura Garman, Jr.	77	26
1982-83	Deb Drenth, Sr.	87	28
1981-82	Deb Drenth, Jr.	101	30
1980-81	Sue Grove, Sr.	88	28

1979-80	Deb Drenth, Fr.	58	25
1978-79	Pat Zalesky, Jr.	70	20

19/8-/9	Pat Zalesky, Jr.	/0	20	
Field G	oal Percentage (m	in. 5	att./g	ame)
Year	Name, Yr.	Pct.	FG	FGA
2002-03	Alex Cook, So.	.464	129	278
2001-02	Amy Swisher, So.	.420	187	445
2000-01	Abbi Schutte, Sr.	.553	162	293
1999-00	Barb Bennett, Jr.	.541	124	229
1998-99	Barb Bennett, So.	.619	112	181
1997-98	Karen Mehrkens, Jr.	.500	80	160
1996-97	Shannan Kadner, Jr.	.506	78	154
1995-96	Shannan Kadner, So.	.475	97	204
1994-95	Laura Volbrecht, Sr.	.488	103	211
1993-94	Katie McFadden, Sr.	.482	78	162
1992-93	Chris Robbins, Jr.	.529	73	138
1991-92	Jill Jameson, Sr.	.395	73	185
1990-91	Stephanie Davis, So.	.459	84	183
1989-90	Stephanie Davis, Fr.	.514	92	179
1988-89	Sandy Grabowski, Sr.	.515	118	229
1987-88	Kris Huffman, Jr.	.507	178	351
1986-87	Cindy Harms, So.	.489	115	235
1985-86	Sandy Grabowski, Fr.	.488	79	162
1984-85	Diane Roberts, Fr.	.482	216	448
1983-84	Tami Schebler, Sr.	.442	129	292
1982-83	Tami Schebler, Jr.	.467	143	306
1981-82	Tami Schebler, So.	.533	179	336
1980-81	Sue Grove, Sr.	.541	118	218
1979-80	Sue Grove, Jr.	.529	100	189
1978-79	Pat Zalesky, Jr.	.536	111	207

3-Poin	3-Point Field Goal Pct. (min. 2 att./game)				
Year	Name, Yr.	Pct.	3FG	3FGA	
2002-03	Katie Miller, Sr.	.408	53	130	
2001-02	Nadine Brandt, Sr.	.354	40	113	
2000-01	Nadine Brandt, Jr.	.389	49	126	
1999-00	Allison Starr, Sr.	.381	45	118	
1998-99	Nadine Brandt, So.	.340	54	159	
1997-98	Allison Starr, So.	.376	35	93	
1996-97	Kate Lawler, Sr.	.352	31	88	
1995-96	Kate Lawler, Jr.	.361	26	72	
1994-95	Kate Lawler, So.	.302	16	53	
1993-94	Traci Amos, Sr.	.258	32	124	
1992-93	Traci Amos, Jr.	.304	28	92	
1991-92	Ann Miller, Jr.	.342	51	149	
1990-91	Not enough attempt	s to qu	alify		
1989-90	Molly Kelly, Sr.	.459	73	155	
1988-89	Molly Kelly, Jr.	.357	20	56	
1987-88	Diane Roberts, Sr.	.404	23	57	
1986-87	Diane Roberts, Jr.	.370	30	81	

1986-87	Diane Hoberts, Jr.	.3/0	30	81
Free T	hrow Percentage (i	min. 2	att./g	ame)
Year	Name, Yr.	Pct.		IFTA
2002-03	Katie Miller, Sr.	.868	158	182
2001-02	Katie Miller, Jr.	.804	111	138
2000-01	Kary Dawson, Sr.	.861	136	158
1999-00	Katie Miller, Fr.	.837	87	104
1998-99	Allison Starr, Jr.	.765	101	132
1997-98	Allison Starr, So.	.738	79	107
	Jen Steffens, Sr.	.738	45	61
1996-97	Erin Fox, So.	.859	55	64
1995-96	Erin Fox, Fr.	.795	97	122
1994-95	Jen Steffens, Fr.	.650	65	100
1993-94	Nikki Dillard, Jr.	.639	39	61
1992-93	Ann Miller, Sr.	.778	112	144
1991-92		.792	95	120
1990-91	Jill Jameson, Jr.	.780	46	59
	Loretha Mosley, Jr.	.661	84	127
1988-89	Kris Huffman, Sr.	.881	52	59
1987-88	Kris Huffman, Jr.	.873	55	63
1986-87	Diane Roberts, Jr.	.830	83	100
1985-86	Kris Huffman, Fr.	.750	51	68
	Anne Otten, Sr.	.750	69	92
1984-85	Karen Gorman, So.	.707	75	106
1983-84	Tami Schebler, Sr.	.704	38	54
1982-83		.737	87	118
1981-82		.759	101	133
1980-81	Sue Grove, Sr.	.800	88	110
1979-80	, , , , , , , , , , , , , , , , , , , ,		46	61
1978-79	Vaune Kalec, So.	.739	34	45



1968-69 (5-		
Coach: Wanda Gre	en (1st)
Upper Iowa (12/7)	W	60-39
Luther (12/14)	W	79-44
at lowa (1/12)	W	50-48
at Graceland (2/1)	W	42-38
Central Missouri State (2/1)	W	40-29
lowa Wesleyan (2/15)	L	51-53

1969-70 (2-4) Coach: Wanda Green (2nd)			
Graceland (12/13)	W	34-31	
lowa (1/10)	W	57-50	
at Luther (1/31)	L	31-34	
lowa (2/14)	L	50-52	
Luther (2/20)	L	51-59	
at Iowa Wesleyan (2/28)	L	48-52	

1970-71 (7-	4)	
Coach: Wanda Gre	en (3	Brd)
at Graceland (12/12)	L	42-55
Upper Iowa (12/14)	W	77-39
Iowa Weselyan (1/9)	W	52-48
at Iowa (1/16)	W	58-46
lowa (2/6)	L	36-48
Northern Illinois (2/13)	W	51-42
at Luther (2/20)	Γ.	40-46
Luther (2/26)	W	58-50
* vs. Iowa Wesleyan (3/5)	L	42-60
* vs. Briar Cliff (3/5)	W	69-34
* vs. Luther (3/6)	W	47-31
* Iowa State Basketball Tourname	ent in lo	wa City

1971-72 (8- Coach: Wanda Gre		4th)
Graceland (12/11)	W	46-45
lowa (1/8)	W	57-45
Upper Iowa (1/14)	W	58-36
at Luther (1/15)	W	39-35
Upper Iowa (2/4)	W	48-35
at Iowa (2/5)	W	44-41
Luther (2/11)	W	57-42
* vs. Iowa Wesleyan (2/25)	W	52-49
* vs. Luther (2/26)	L	42-49
*Iowa State Basketball Tour	namei	nt Game

1972-73 (10- Coach: Wanda Gre		5th)
at lowa (12/3)	W	41-33
at Wartburg (12/9)	W	62-45
Wartburg (1/6)	W	75-43
Upper Iowa (1/12)	W	73-26
at Luther (1/13)	W	67-55
Luther (1/20)	L	27-34
at Graceland (2/3)	L	35-56
lowa (2/9)	W	64-30
Central Missouri State (2/11) W	67-64
* at Luther (2/17)	W	31-30
* vs. Graceland (2/18)	W	54-49
* vs. Westmar (2/18)	L	41-56
# vs. Mankato St. (3/8)	W	49-37
# vs. Wayne State (3/9)	L	50-52
# at Central Missouri St. (3/	10)L	40-49
*lowa Women's Intercollegi	ate Ba	ısketball
Champs. in Decorah		
#4th @AIAW Region VI Tour	ney in	

Coach: Wanda G		
Luther (12/7)	W	57-41
at Iowa (12/8)	W	65-53
Iowa State (1/12)	W	73-38
Graceland (1/19)	W	77-45
at Buena Vista (2/1)	W	54-49
Westmar (2/2)	L	65-68
at Iowa Wesleyan (2/9)	W	75-24
lowa (2/16)	W	85-46
at Luther (2/23)	W	54-39
* vs. lowa (2/28)	W	60-45
* vs. Grand View (2/28)	L	42-51
* vs. Buena Vista (3/1)	W	48-46
* vs. Westmar (3/2)	L	33-50
*4th @lowa Women's Basket Decorah	tball Cha	mps. in

1974-75 (8-	9)	
Coach: Wanda Gr	een (7th)
at Grand View (12/6)	L	47-65
Wartburg (12/7)	L	51-53
Iowa Wesleyan (12/7)	L	50-51
NIACC (12/13)	W	66-64
at Graceland (12/14)	W	58-41
Luther (1/17)	L	66-81
at Iowa State (1/18)	L	51-72
Westmar (1/24)	W	91-53
Buena Vista (1/25)	W	86-43
#vs. NW Missouri St. (1/31)) L	70-74
#vs. Wisconsin-La Crosse (2	2/1)L	67-73
lowa (2/8)	W	83-39
at Wartburg (2/14)	W	53-47
% at Luther (2/15)	L	69-73
* vs. William Penn (2/21)	L	56-74
* vs. Dordt (2/22)	W	64-49
* vs. Iowa State (2/23)	W	73-68
#Game played in Decorah, I	owa	
%Northeast Iowa Playoff Ga	ame	
*State College Tourney in Lo	eMars.	lowa

1975-76 (14-5)			
Coach: Wanda Gre	en (Bth)	
Drake (12/3)	W	84-39	
William Penn (12/5)	L	53-58	
Wartburg (12/9)	W	63-46	
NIACC (12/11)	L	80-74	
Graceland (12/13)	W	71-40	
Mt. Mercy (1/16)	W	78-69	
at Iowa Wesleyan (1/17)	W	70-46	
Luther (1/21)	W	81-53	
Iowa State (1/24)	W	77-50	
at Wartburg (1/27)	W	77-47	
at NW Missouri St. (1/30)	W	70-66	
\$vs. Central Missouri St. (1/	31)W	78-68	
at Luther (2/4)	L	60-68	
Grand View (2/6)	L	70-74	
!Clarke (2/13)	W	66-38	
!Luther (2/14)	W	74-64	
* vs. Northwestern (2/19)	W	101-48	
* vs. Grand View (2/20)	W	85-79	
* vs. William Penn (2/21)	L	58-75	
\$ Game played in Maryville,	Mo.		
!District 11 Championship			
*AIAW State Tournament in	LeMa	rs, Iowa	

1976-77 (10-		
Coach: Wanda Gre		
Wartburg (11/30)	W	62-37
lvs. #16 Illinois State (12/3)	W	70-55
!at Wisconsin-La Crosse (12	/4)L70)-73 (ot)
Luther (12/8)	V,V	73-57
at Graceland (12/11)	W	78-39
at Drake (12/13)	L	54-76
at Mt. Mercy (1/14)	W	82-66
Iowa Wesleyan (1/15)	W	64-45
at Wartburg (1/17)	L	38-39
NIACC (1/19)	W	65-49
William Penn (1/22)	L	48-65
at Iowa State (1/25)	L	65-81
at Grand View (1/29)	W	74-72
at Luther (2/2)	L	71-73
#vs. Wisconsin-La Crosse (2,	/4) L	58-60
#vs. Central Missouri (2/5)	L	62-66
#vs. Central Michigan (2/5)	W	69-48
at Simpson (2/14)	W	70-64
* vs. Luther (2/17)	L	58-74
* vs. Iowa State (2/19)	L	73-82
#Games played in Normal, II	linois	
*AIAW State Tournament in		City,
lowa		

lowa !La Crosse Invite in La Crosse, Wisconsin

Wartburg (11/30) 44-47 at William Penn (12/3) 50-78 Luther (12/6) 57-67 lvs. St. Cloud State (12/10) 55-57 Iowa State (12/13) 71-82 #vs. Wisconsin-La Crosse (1/13)L 42-75 at Illinois State (1/14) 50-91 Mt. Mercy (1/20) 63-73 Simpson (1/21) W 90-87 (ot) at lowa (1/27) L 54-74 at Grand View (1/28) 79-59 at Wartburg (1/31) 58-60 - 1 at Drake (2/3) L 44-77 \$vs. North Dakota (2/4) 68-50 \$vs. Luther (2/4) 54-57 at Luther (2/8) 62-67 Wisconsin-La Crosse (2/10) L 66-68 Drake (2/17) 45-66 South Dakota (2/18) 68-53 *at Drake (2/24) 67-93 * vs. Iowa State (2/25) 52-87 !Game played in La Crosse, Wisconsin #Game played in Normal, Illinois

1978-79 (2-20))	
Coach: Sandra William	ISOI	ı (1st)
at Iowa (11/27)	L	61-106
Drake (11/30)	L	58-77
Luther (12/5)	L	57-72
!vs. Wisconsin-Eau Claire (12)	/8)W	62-52
!vs. St. Cloud State (12/9)	L	76-87
!vs. Northern Michigan (12/9)	L	64-75
lowa State (12/11)	L	68-88
Wartburg (12/15)	W	70-44
at NIACC (12/16)	L	69-87
Mt. Mercy (1/19)	L	56-84
William Penn (1/20)	L	58-93

\$Drake Invite in Des Moines, Iowa *AIAW State Tournament in Des Moines,

lowa



at Wartburg (1/24)	1	86-90	
lowa (1/26)	ī	50-95	
at Grand View (1/27)	ī	58-104	
at Luther (1/31)	ī	64-75	
1 , ,	-		
at South Dakota (2/3)	L	59-81	
Wisconsin-La Crosse (2/6)	L	58-106	
at Drake (2/11)	L	60-92	
at Simpson (2/15)	L	69-71	
at Iowa State (2/17)	L	64-88	
* at Drake (2/22)	L	43-107	
* vs. Iowa State (2/23)	L	51-95	
!Games played in La Crosse, Wisconsin			
*lowa Women's State Tourne	y in	Des	
Moines, Iowa			

1979-80 (5-20) Coach: Sandra Williamson (2nd)!vs. Loras (11/23) W 72-55

!vs. Loras (11/23)	W	72-55
!vs. Central (11/24)	L	59-62
at South Dakota St. (11/30)	W	69-64
at South Dakota (12/1)	L	55-63
^lowa State (12/7)	L	57-80
^Eastern Illinois (12/8)	L	66-85
^Luther (12/12)	L	49-57
at Drake (12/15)	L	53-77
Northern Illinois (12/17)	L	62-84
William Penn (12/21)	L	51-91
Western Illinois (1/5)	L	80-84
at Emporia State (1/9)	L	73-93
at Pittsburg State (1/10)	L	69-79
at NW Missouri State (1/12)	L	59-79
at Eastern Illinois (1/17)	L	71-100
at Western Illinois (1/19)	L	75-89
St. Ambrose (1/24)	L	60-65
at Nebraska-Omaha (1/26)	L	59-73
Marycrest (1/28)	W	78-57
St. Cloud State (2/1)	L	64-67
at William Penn (2/4)	L	43-77
at Luther (2/6)	W	57-50
Loras (2/8)	W	85-57
South Dakota (2/9)	L	87-89
at St. Ambrose (2/15)	L	69-85
!St. Ambrose Tourney in Dave		
^Peach Basket Invite in Ceda	r Fal	is, lowa

1980-81 (18-10) Coach: J.D. Anderson (1st) Wartburg (11/19) W 84-51 SW Missouri State (11/21) W 74-71 at Drake (11/22) L 63-91

Warrensburg, Mo.

W

90-41

Loras (11/24)





		200
^Mankato State (12/5)	W	80-67
^Eastern Illinois (12/6)	W	78-70
at NE Missouri State (12/12)	W	75-74
at Marycrest (12/13)	W	90-81
SW State (Minn.) (12/16)	W	65-46
at Northern Illinois (1/8)	L	76-86
!vs. Concordia (1/9)	W	87-59
!vs. NE Missouri State (1/10)	L	75-79
Wisconsin-Stevens Point (1/1	3)W	66-61
#vs. Lincoln (III.) (1/16)	L	71-82
#vs. Northern Illinois (1/17)	W	74-64
\$vs. Minnesota-Duluth (1/23)	W	73-58
\$vs. Wisconsin-La Crosse (1/	24)L	76-86
\$vs. St. Cloud State (1/24)	L	50-78
at Loras (1/27)	W	80-55
Simpson (1/30)	W	86-60
Morningside (1/31)	W	70-60
St. Ambrose (2/3)	W	54-49
at St. Cloud State (2/7)	L	65-67
Augustana (III.) (2/11)	L	55-58
William Penn (2/13)	L	49-71
Northwestern (2/21)	W	84-69
*vs. St. Ambrose (2/27)	L	62-76
*vs. Northwestern (2/28)	W	91-78
^Peach Basket Invite in Ceda	r Falls	, Iowa
!Northern Illinois Invite in De	Kalb, I	Ilinois
#St. Ambrose Tourney in Dav		
\$Mankato State Tourney in M	1ankat	.0,
Minn.		
* ALANA/ Ctata Taurnou in Dalle	Lavere	

*AIAW State Tourney in Pella	la, lowa	Pella,	y in	Tourney	State	*AIAW
------------------------------	----------	--------	------	---------	-------	-------

1981-82 (22-9)

Coach: J.D. Anderso	on ((2nd)
at Wartburg (11/18)	W	83-55
St. Ambrose (11/20)	W	67-51
!at Nebraska-Omaha (11/27)	L	54-71
!vs. Wyoming (11/28)	L	72-79
^SW Missouri State (12/4)	W	71-66
^WisMilwaukee (12/5)	W	80-55
Loras (12/7)	W	80-66
&vs. Marycrest (12/11)	W	87-59
&at Augustana (III.) (12/12)	W	66-52
Grand View (12/15)	L	72-76
at South Dakota St.(12/18)	W	73-43
at Augustana (S.D.) (12/19)	W	66-60
at Central (1/7)	W	71-64
at Grand View (1/8)	W	71-63
\$vs. North Central (IL) (1/15)	W	71-66

#vs. Northern State (1/22) W 72-67

\$at Northern Illinois (1/16)

#Luther (1/19)

	vs. Grand View (1/23)	L	51-52
	lowa (1/26)	L	68-74
	Marycrest (2/1)	W	95-64
	Northwestern (2/5)	W	79-55
	NE Missouri State (2/6)	W	89-72
	Central (2/9)	W	74-53
	at Marquette (2/12)	L	68-72
	at WisMilwaukee (2/13)	W	71-61
	Upper Iowa (2/15)	W	81-62
	* vs. St. Ambrose (2/19)	L	65-71
	* vs. NE Missouri St. (3/11)	W	68-60
	* vs. William Penn (3/12)	L	58-67
	* vs. SE Missouri St. (3/13)	W	59-56
	!Nebraska-Omaha Pepsi Clas	ssic	
	^Peach Basket Invite at UNI		
	&Augustana (III.) Tourney		
\$Northern Illinois Tourney in DeKalb, IL			
#Mankato State Tourney in Mankato, MN			
	*AIAW Region 6 Tourney in I	argo	N.D.
	- 1		

Women's athletics joined Division I 1982-83 (17-11) Coach: J.D. Anderson (3rd)

Coach: J.D. Anderso	on	(3rd)
!vs. Nebraska-Omaha (11/19)	W	78-62
!at Augustana (S.D.) (11/20)	W	57-45
#vs. St. Francis (11/26)	W	78-58
#vs. Oklahoma City (11/27)	L	55-62
#vs. WiscLa Crosse (11/28)	L	58-70
St. Cloud State (12/3)	W	62-58
Mankato State (12/3)	L	69-71
at St. Ambrose (12/7)	W	73-57
William Penn (12/8)	W	74-52
	W	78-47
Western Illinois (12/18)		
Mt. Mercy (1/8)	W	77-48
at NE Missouri State (1/11)	W	73-63
at lowa (1/12)	L	65-66
Marquette (1/15)	W	76-45
Illinois-Chicago (1/17)	W	91-72
at Central (1/18)	L	61-73
at Grand View (1/19)		76-79 (ot
*vs. St. Cloud State (1/21)	L	56-72
*vs. Winona State (1/22)	W	83-51
*vs. Northern State (1/22)	L	60-74
at St. Louis (1/29)	W	67-36
at SIU-Edwardsville (1/30)	W	81-59
Augustana (S.D.) (2/5)	L	71-72
at Mt. Mercy (2/8)	W	67-52
at DePaul (2/11)	L	54-59 (ot
at Illinois-Chicago (2/12)	W	65-54
Wisconsin-Milwaukee (2/18)	W	81-80
at Iowa State (2/19)	L	66-77
!Augustana Invite in Sioux Falls, !	S.D.	
#Nebraska-Omaha Pepsi Classic in		aha, Neb.
^Peach Basket Classic at UNI		

1983-84 (2-25, 1-17 Gateway, 10th place) Coach: J.D. Anderson (4th)

*Mankato State University Tournamemt

Coach: J.D. Ande	rson (4	4th)
at Missouri (11/19)	L	47-110
at Central Missouri (11/21)	L	61-88
St. Ambrose (11/28)	L	46-68
lowa (12/1)	L	62-71
St. Cloud State (12/2)	L	63-78
lowa State (12/9)	W	73-65
at Loyola (12/17)	L	58-94
at Illinois-Chicago (12/20)	L	44-74
at Wisconsin (12/21)	L	48-76
SW Missouri State (1/4)	L	58-81
Wichita State (1/6)	L	57-100
at Eastern Illinois (1/12)	L	51-77
at Southern Illinois (1/14)	L	47-79

Indiana State (1/19)	L	65-68
Illinois State (1/21)	L	60-80
at Drake (1/27)	L	41-85
at Bradley (2/2)	L	55-104
at Western Illinois (2/4)	L	63-88
Southern Illinois (2/9)	L	37-83
Eastern Illinois (2/11)	L	57-86
at Illinois State (2/16)	L	42-75
at Indiana State (2/18)	L	49-70
Drake (2/24)	L	68-88
Western Illinois (2/29)	W	95-88
Bradley (3/2)	L	76-77
at Wichita State (3/5)	L	59-88
at SW Missouri State (3/7)	L	59-83

1984-85 (5-23, 3-15 Gateway, tie 9th place) Coach: Kim Mayden (1st)

at St. Ambrose (11/28)	L	46-7
at Wisconsin (12/1)	L	52-6
at Iowa State (12/6)	L	60-97
St. Cloud State (12/8)	L	53-84
Eastern Washington (12/13)	L	60-80
Ilinois-Chicago (12/19)	L	65-84
Loyola (12/22)	L	62-80
Bradley (1/4)	L	70-99
Western Illinois (1/6)	L	69-103
Grand View (1/9)	W	77-73
Drake (1/11)	W	80-79
DePaul (1/15)	L	59-77
at Southern Illinois (1/17)	L	51-53
at Eastern Illinois (1/19)	L	59-79
SW Missouri State (1/24)	L	65-89
Wichita State (1/26)	L	75-89
at Illinois State (2/1)	L	65-99
at Indiana State (2/3)	L	71-83
at Drake (2/8)	L	81-114
Loras (2/11)	W	82-52
Eastern Illinois (2/14)	L	76-80
Southern Illinois (2/16)	L	57-68
at Wichita State (2/21)	W	56-5
at SW Missouri State (2/23)	L	68-98
Indiana State (2/27)	L	58-62
Illinois State (3/1)	L	68-98
at Bradley (3/4)	L	74-87
at Western Illinois (3/6)	W	96-86

1985-86 (9-18, 4-14 Gateway, tie 8th place) Coach: Kim Mayden (2nd)


	~~~	
#vs. Nevada-Las Vegas (11/22)	L	65-79
#vs. Texas-El Paso (11/23)	W	73-65
Montana State (11/30)	W	73-69
Wisconsin (12/3)	L	48-72
Iowa State (12/11)	L	70-84
William Penn (12/13)	L	68-76
Winona State (12/21)	W	89-77
at Western Illinois (1/2)	W	74-72
at Bradley (1/4)	L	63-75
Illinois State (1/9)	L	64-86
Indiana State (1/11)	L	72-73
Loras (1/13)	W	88-70
Drake (1/18)	L	76-86
at Wichita State (1/23)	L	61-78
at SW Missouri State (1/25)	W	82-81
Eastern Illinois (1/31)	W	87-78
Southern Illinois (2/1)	L	47-84
at Indiana State (2/7)	L	50-85
at Illinois State (2/9)	L	62-83
St. Ambrose (2/12)	W	77-69
at Drake (2/15)	L	60-97
SW Missouri State (2/20)	W	80-74
Wichita State (2/22)	L	57-88
at Southern Illinois (2/28)	L	40-69
at Eastern Illinois (3/1)	L	56-80
Bradley (3/3)	L	75-98
at Western Illinois (3/5)	L	71-72
#Arizona State Dial Classic in Te	empe, A	rizona

#### 1986-87 (6-20, 4-14 Gateway, 9th place) Coach: Kim Mayden (3rd

Coach: Kim Wayde	ப (3	raj	
Maryland-Baltimore Co. (11/29)	W	84-68	
at Iowa State (12/2)	L	41-76	
#at Northern Illinois (12/5)	L	72-86	
#vs. Missouri (12/6)	L	54-85	
Illinois-Chicago (12/11)	W	95-84	
Chicago State (12/20)	L	76-82	
Drake (12/30)	W	64-61	
at Eastern Illinois (1/3)	L	78-87	
at #19 Southern Illinois (1/5)	L	65-98	
Ilinois State (1/8)	L	65-81	
ndiana State (1/11)	W	84-78	
at Western Illinois (1/15)	W	81-75	
at Bradley (1/17)	L	68-86	
Wichita State (1/24)	L	72-95	
SW Missouri State (1/26)	L	82-93	
#16 Southern Illinois (1/29)	L	64-87	
Eastern Illinois (1/31)	L	70-81	
Creighton (2/3)	L	75-82	
at Indiana State (2/5)	L	70-81	
at Illinois State (2/7)	L	59-79	
Bradley (2/12)	L	82-90	
Western Illinois (2/14)	W	56-52	
at SW Missouri State (2/19)	L	63-95	
at Wichita State (2/21)	L	55-75	
at Marquette (2/25)	L	64-78	
at Drake (2/28)	L	61-90	
Northern Illinois Invite in DeKalb, Illinois			

#### 1987-88 (9-17, 4-14 Gateway, 9th place) Coach: Kim Mayden (4th)

at Stetson (11/27)	L	76-82
at Florida Southern (11/28)	W	62-55
Loras (12/2)	W	86-66
at Creighton (12/5)	L	72-113
at Illinois-Chicago (12/10)	W	73-55
at Chicago State (12/12)	W	68-48
lowa State (12/19)	L	66-88
at Wichita State (12/29)	L	54-103
at SW Missouri State (12/31)	L	66-85
Illinois State (1/2)	L	72-86
Indiana State (1/4)	L	72-85
at Eastern Illinois (1/7)	L	66-78
at Southern Illinois (1/9)	L	39-71
Bradley (1/14)	W	87-79
Western Illinois (1/16)	L	72-75
at Drake (1/23)	L	53-77
at Indiana State (1/28)	L	80-85
at Illinois State (1/30)	L	67-89
Southern Illinois (2/4)	L	58-60 (ot)
Eastern Illinois (2/6)	L	75-90
at Western Illinois (2/11)	W	75-72
at Bradley (2/13)	L	72-98
Wisconsin-Green Bay (2/18)	W	61-54
Drake (2/20)	L	52-67
SW Missouri State (2/25)	W	90-80
Wichita State (2/27)	W	80-58



51-58

74-42





#### 1988-89 (7-18, 4-14 Gateway, tie 9th place) Poach: Kim Mayden (5th)

Coach: Kim Mayde	en (5	oth)
at St. Louis (11/27)	L	42-67
at Arkansas State (11/29)	L	73-89
at Wisconsin-Green Bay (12/9)	L	54-80
#vs. Colorado State (12/10)	L	56-60
#Marquette (12/19)	W.	68-61
Illinois-Chicago (12/21)	W	65-55
SW Missouri State (1/2)	L	62-73
Wichita State (1/4)	W	84-77
at Eastern Illinois (1/7)	L	59-69
at Southern Illinois (1/9)	L	43-56
Indiana State (1/12)	L	67-72
Illinois State (1/14)	L	68-93
Chicago State (1/18)	W	95-37
at Drake (1/21)	L	72-108
at Bradley (1/26)	L	57-60
at Western Illinois (1/28)	L	83-101
Southern Illinois (2/2)	L	59-79
Eastern Illinois (2/4)	W	91-81
at Illinois State (2/9)	L	65-83
at Indiana State (2/11)	L	67-75
Drake (2/18)	L	61-70
Western Illinois (2/23)	L	77-86
Bradley (2/25)	W	76-62
at Wichita State (3/1)	W	83-78
at SW Missouri State (3/3)	L	64-69
#Micconcin-Groon Ray Tourney in	Groo	n Ray M/I

#### #Wisconsin-Green Bay Tourney in Green Bay, Wi 1989-90 (5-22, 2-16 Gateway, 10th place) Coach: Terri Lasswell (1st)

Coach: Terri Lassw	/ell	(1st)
Central Missouri State (11/25)	L	66-86
#vs. Northern Arizona (12/1)	W	59-55
#at SW Texas State (12/2)	L	38-56
at Iowa State (12/5)	L	52-76
!at Wisconsin-Green Bay (12/8)	L	50-79
!vs. Oklahoma (12/9)	L	76-78
at Nebraska (12/22)	L	48-80
Bradley (1/2)	L	62-68
Western Illinois (1/4)	W	84-66
Drake (1/6)	L	69-77
at Southern Illinois (1/11)	L	59-78
at Eastern Illinois (1/13)	L	67-79
SW Missouri State (1/18)	L	56-65
Wichita State (1/20)	L	68-83
at Illinois State (1/25)	L	68-82
at Indiana State (1/27)	L	68-81
Chicago State (2/1)	W	77-58
at Drake (2/3)	L	56-60 (ot)
Eastern Illinois (2/8)	L	62-77
Southern Illinois (2/10)	L	61-75
at Wichita State (2/16)	L	67-68
at SW Missouri State (2/18)	L	48-73
Creighton (2/20)	W	107-80
Indiana State (2/22)	W	69-67

Illinois State (2/24)	L	58-81	
at Western Illinois (3/1)	L	77-88	
at Bradley (3/3)	L	68-88	
#SW TX St. Coca Cola Jamboree in San Marcos, TX			
!Days Inn Phoenix Classic in Green Bay, WI			

#### 1990-91 (6-21, 3-15 Gateway, tie 9th place) Coach: Terri Lasswell (2nd

Coach: lerri Lassw	eli (2	zna )
Wisconsin-Milwaukee (11/2	4)W	68-64
Wisconsin-Green Bay (11/26	6) L	60-78
at Creighton (12/2)	L	58-93
at Chicago State (12/8)	W	63-54
at Illinois-Chicago (12/10)	L	64-66
Nebraska (12/14)	L	56-71
lowa State (12/16)	L	56-67
at Colorado State (12/29)	W	53-49
at Wyoming (12/30)	L	48-67
at Western Illinois (1/2)	L	71-78
at Bradley (1/4)	L	60-75
Illinois State (1/6)	L	66-72
Indiana State (1/8)	W	71-64
at Drake (1/12)	L	66-81
at Wichita State (1/18)	W	65-57
at SW Missouri State (1/20)	L	43-87
Eastern Illinois (1/24)	L	61-68
Southern Illinois (1/26)	L	48-74
at Indiana State (1/31)	L	76-97
at Illinois State (2/2)	L	63-80
Drake (2/9)	L	47-68
SW Missouri State (2/14)	L	47-74
Wichita State (2/16)	W	68-56
at Southern Illinois (2/21)	L	40-82
at Eastern Illinois (2/23)	L	64-68
Bradley (2/28)	L	50-90
Western Illinois (3/2)	L	67-69

#### 1991-92 (4-23, 3-15 Gateway, 10th place) Coach: Terri Lasswell (3rd)

Guacii. Icili Lassw	en (	oruj
at WiscMilwaukee (11/26)	L	66-78
Valparaiso (11/30)	L 8	5-88 (ot)
!at Kansas (12/6)	L	34-82
!vs. St. John's (12/7)	L	54-70
at Iowa State (12/14)	L	46-64
Creighton (12/20)	L	61-87
Illinois-Chicago (12/22)	L	60-62
Colorado State (12/29)	W	71-68
Drake (1/4)	L	58-72
at Eastern Illinois (1/9)	L	69-74
at Southern Illinois (1/11)	L	59-67
Illinois State (1/16)	L	59-79
Indiana State (1/18)	L	53-58
at Western Illinois (1/23)	L	85-92
at Bradley (1/25)	L	75-87
Wichita State (1/30)	L	71-82
#18 SW Missouri State (2/1)	L	44-89
Southern Illinois (2/6)	W	60-59
Eastern Illinois (2/8)	W	76-62
at Indiana State (2/13)	L	40-80
at Illinois State (2/15)	L	54-75
Bradley (2/20)	L	78-81
Western Illinois (2/22)	W	75-68
at #10 SW Missouri St. (2/27)	L	45-86
at Wichita State (2/29)	L	70-86
Northeastern Illinois (3/5)	L	60-66
at Drake (3/7)	L	59-69
!Dial Classic in Lawrence, Kansas	S	

#### Joined Missouri Valley 1992-93 (10-17, 4-12 Missouri Valley, tie 7th place) Coach: Terri Lasswell (4th)

at Missouri-Kansas City (12/1)	L	41-57
at Kansas State (12/3)	L	55-61
Wyoming (12/6)	*L	52-62
at Western Illinois (12/8)	W	65-62
at Northeastern Illinois (12/10)	W	66-58
at Valparaiso (12/12)	W	82-72
Iowa State (12/20)	W	68-50
at Illinois State (1/9)	L	67-72
at Bradley (1/11)	L	73-79
Wichita State (1/14)	W	75-69
SW Missouri State (1/18)	L	63-84
at St. Louis (1/21)	W	78-59
at Drake (1/23)	Li	106-112 (4ot)
Creighton (1/25)	L	66-90
Southern Illinois (1/28)	L	62-86
Indiana State (1/30)	W	74-69
at Creighton (2/4)	L	41-76
Drake (2/6)	L	71-76 (ot)
Kansas (2/9)	L	73-75
at Indiana State (2/11)	W	78-59
at Southern Illinois (2/13)	L	68-92
at SW Missouri State (2/18)	L	54-84
at Wichita State (2/22)	L	52-87
Chicago State (2/25)	W	95-61
Bradley (2/27)	W	87-75
Illinois State (3/1)	L	66-67
** at Creighton (3/4)	L	73-86
** MVC Tournament in Omaha, I	Nebra	ska

#### 1993-94 (6-20, 2-14 Missouri Valley, 9th place) Coach: Terri Lasswell (5th)

Western Illinois (11/16)	L	56-65
Missouri-Kansas City (11/29)	W	69-62
!vs. Western Michigan (12/3)	L	72-94
!vs. Morehead State (12/4)	W	80-75
at Arizona State (12/18)	L	69-84
at Northern Arizona (12/20)	L	56-60
Nebraska (12/28)	L	65-77
Minnesota (12/30)	L	59-90
at Southern Illinois (1/2)	L	61-75
at Indiana State (1/4)	L	50-70
Wichita State (1/7)	L	69-86
SW Missouri State (1/9)	L	46-80
at Bradley (1/15)	L	73-89
St. Louis (1/17)	W	80-66
at Illinois State (1/20)	L	59-67
at Chicago State (1/22)	W	80-62
Drake (1/27)	L	50-80
Creighton (1/29)	L	68-81
at SW Missouri State (2/3)	L	55-87
at Wichita State (2/5)	L	59-67
Bradley (2/11)	L	53-73
Illinois State (2/17)	W	82-78 (ot)
at Creighton (2/24)	L	62-91
at Drake (2/26)	L	64-80
Indiana State (3/3)	L	63-77
Southern Illinois (3/5)	W	75-64
!Indiana Full-o-Pep Classic in Blo	omin	gton, Ind.

#### 1994-95 (4-22, 1-17 Missouri Valley, 10th place) Coach: Terri Lasswell (6th)

Ocaciii Iciii Eassi	CIII (	
!at Washington State (12/2)	L	73-112
!vs. Utah (12/3)	L	48-89
Kansas (12/6)	L	38-83
at Minnesota (12/10)	L	44-89
at Nebraska (12/18)	L	56-87
at Missouri-Kansas City (12/20)	W	82-62
Wisconsin-Milwaukee (12/28)	W	67-47
Northern Arizona (12/30)	W	71-70
at Bradley (1/4)	L	48-87
Creighton (1/7)	L	62-83

at Drake (1/9)	L	61-88
Wichita State (1/16)	L	69-86
SW Missouri State (1/18)	L	62-81
at Evansville (1/21)	L	59-69
at Southern Illinois (1/23)	L	53-63
Illinois State (1/26)	W	63-56
Indiana State (1/28)	L	54-70
Drake (2/2)	L	62-81
at Creighton (2/5)	L	68-83
at SW Missouri State (2/9)	L	38-71
at Wichita State (2/11)	L	50-78
Evansville (2/16)	L	62-68
Southern Illinois (2/18)	L	64-78
at Indiana State (2/23)	L	59-79
at Illinois State (2/26)	L	51-77
Bradley (3/4)	L	56-72
!Dial Classic in Pullman, Washing	ton	

#### 1995-96 (7-20, 6-12 Missouri Valley, 8th place) Coach: Tony DiCecco (1st)

	71-95		
	64-68		
Ī	66-96		
_	68-80		
_	68-47		
-	65-73		
_	85-88		
_	70-86		
_	65-76		
_	64-83		
_	62-68		
	67-73		
_	68-95		
_	78-60		
L	59-83		
L	63-75		
Ĺ	63-75		
Ĺ	76-82		
W	91-88		
W	78-76		
W	79-77 (ot)		
L	54-84		
L	67-77		
W	87-82 (ot)		
L	69-75		
W	76-67		
L	67-83		
!Dial Soap Classic in Lawrence, Kansas			
	oines, Iowa		
	W L L L L L W W W L L W L W L W L Stans		



#### 1996-97 (10-16, 5-13 Missouri Valley, 9th place) Coach: Tony DiCecco (2nd)

Coach: long Dicec	CU (	Znuj
#at Nevada (11/22)	L	53-70
#vs. Weber State (11/23)	W	93-75
Buffalo (11/26)	L	67-75
Niagara (11/29)	W	85-56
at Wisconsin (12/3)	L	50-97
Iowa State (12/8)	W	74-73
at WiscMilwaukee (12/14)	W	78-60
at Cal State-Northridge (12/22)	W	77-51
Southern Illinois (12/29)	L	68-71
Evansville (12/31)	W	76-64
at Creighton (1/3)	L	68-73
at Drake (1/5)	L	74-90
SW Missouri State (1/11)	L	64-80
Wichita State (1/13)	L	64-80
at Bradley (1/18)	L	65-69
at Indiana State (1/23)	W	61-60
at Illinois State (1/25)	L	61-71
Creighton (1/30)	W	75-71
Drake (2/1)	L	73-78
at Wichita State (2/6)	L	72-79
at SW Missouri State (2/8)	L	58-66
Bradley (2/15)	L	51-58
Indiana State (2/20)	W	67-61
Illinois State (2/22)	L	66-68
at Southern Illinois (2/27)	L	75-84
at Evansville (3/1)	W	61-58
#Nevada Invite in Reno, Nevada		

#### 1997-98 (14-13, 8-10 Missouri Valley, 7th place) Coach: Tony DiCecco (3rd)

at Northeastern Illinois (11/15)	W	75-67
at Illinois-Chicago (11/17)	W	87-65
at Cal State-Fullerton (11/24)	W	84-74
at Pepperdine (11/26)	L	70-80
at Northern Illinois (12/3)	W	91-70
Chicago State (12/8)	W	89-55
Northeastern Illinois (12/14)	W	82-68
at Iowa State (12/21)	L	60-77
at Creighton (12/28)	L	66-82
at Drake (12/30)	L	79-99
Wichita State (1/2)	L	67-85
at Indiana State (1/9)	W	72-64
at Illinois State (1/11)	L	70-83
Southern Illinois (1/17)	W	68-54
Evansville (1/19)	W	80-69
Bradley (1/24)	W	89-71
at #25 SW Missouri St. (1/29)	L	59-94
at Wichita State (1/31)	L	67-69
Illinois State (2/5)	W	78-68
Indiana State (2/7)	L 6	0-67 (ot)
#25 SW Missouri State (2/11)	L	66-73
at Evansville (2/13)	W	63-60
at Southern Illinois (2/15)	W	61-47
at Bradley (2/21)	L	57-60





Creighton (2/26)	W	78-72
Drake (2/28)	L	59-89
** at SW Missouri State (3/5)	L	58-82
** MVC Tournament Game in Spi	ringfie	ld, Mo.

#### 1998-99 (19-8, 12-6 Missouri Valley, 3rd place) Coach: Tony DiCecco (4th)

at Chicago State (11/14)	W	86-51
Western Illinois (11/17)	W	90-54
Illinois-Chicago (11/20)	W	81-52
Northern Illinois (11/29)	W	76-48
%vs. Canisius (12/4)	W	86-79
%vs. High Point (12/5)	W	86-48
at Tulsa (12/11)	W	70-46
#16 Iowa State (12/20)	L	73-80
Indiana State (12/28)	L	58-63
Illinois State (12/30)	W	65-49
at Bradley (1/4)	W	66-55
at Southern Illinois (1/7)	W	75-47
at SW Missouri State (1/9)	L	67-80
Drake (1/14)	W	84-73
Creighton (1/16)	W	64-59
at Wichita State (1/21)	W	56-53
Bradley (1/28)	W	78-61
SW Missouri State (1/30)	L	53-69
Southern Illinois (2/4)	W	65-51
Evansville (2/6)	W	58-54
at Evansville (2/11)	L	57-60
at Creighton (2/16)	W	66-55
at Drake (2/21)	L	69-81
Wichita State (2/23)	W	71-54
at Indiana State (2/26)	W	75-66
at Illinois State (2/28)	L	61-74
**vs. Indiana State (3/4)	L58	-61 (OT
%Central Florida Univ. Classic		
**MVC Tournament in Des N	/loines	, lowa

#### 1999-2000 (15-13, 10-8 Missouri Valley, 5th place) Coach: Tony DiCecco (5th)

Oklahoma State (11/15)	L	55-73
#at UMKC (11/26)	W	73-56
#vs. Butler (11/27)	L	58-74
%at Syracuse (12/3)	L	63-64
%vs. Memphis (12/4)	W	70-60
Tulsa (12/8)	W	60-54
Brigham Young (12/11)	W	70-45
at #14 Iowa State (12/19)	L	54-98
at Drake (1/2)	L	69-78

at Cauthan III::- (1/0)	14/	F7 40
at Southern Illinois (1/8)	W	57-49
at Evansville (1/10)	L	63-75
Illinois State (1/13)	W	72-53
Indiana State (1/15)	W	77-62
Bradley (1/22)	W	70-59
at SW Missouri State (1/27)	L	41-59
at Wichita State (1/29)	L	47-60
Evansville (2/5)	L	52-58
Southern Illinois (2/7)	W	71-57
at Illinois State (2/10)	W	73-53
at Indiana State (2/12)	W	69-66
at Bradley (2/19)	W	71-57
Creighton (2/22)	L	72-78
Wichita State (2/25)	W 83	3-80 (OT)
SW Missouri State (2/27)	W	75-67
at Creighton (3/2)	L	59-66
Drake (3/4)	L	46-87
&vs. Wichita State (3/9)	W	62-50
&vs. Drake (3/10)	L	65-80
!Preseason WNIT in Stillwater	, OK	
#UMKC Thanksgiving Classic in	Kansas (	City, MO
%Carrier Classic in Syracuse, I	VY	
&MVC Tournament in Springfie		


#### 2000-01 (18-11, 12-6 Missouri Valley, 3rd place) Coach: Tony DiCecco (6th)

Coach: Tony DiCed	cco (f	5th)
at Western Illinois (11/17)	W	86-71
Wisconsin-Green Bay (11/19)	W	67-59
! vs. Marquette (11/24)	W	69-62
! at St. Mary's (11/25)	L	57-65
UMKC (11/29)	W	79-60
# vs. #24 Illinois (12/2)	W	74-70
at Brigham Young (12/7)	L 68	3-69 (OT
#5 Iowa State (12/20)	L	73-97
at Indiana State (12/30)	W	64-49
at Illinois State (1/1)	W	76-65
Evansville (1/4)	W	72-68
at Southern Illinois (1/8)	W	83-74
Bradley (1/13)	W	80-52
at Wichita State (1/18)	W	70-52
at #14 SW Missouri St. (1/20)	L	81-90
Creighton (1/26)	W	71-61
Drake (1/28)	L 65	5-75 (OT
at Evansville (2/1)	L	55-80
Southern Illinois (2/4)	W	79-55
at Bradley (2/10)	L	65-70
Wichita State (2/16)	W	58-49
#13 SW Missouri State (2/18)	W	99-80
at Creighton (2/22)	L	64-78

at Drake (2/24)	L	69-91
Indiana State (3/1)	W	62-55
Illinois State (3/3)	W	80-76
&vs. Wichita State (3/8)	W	78-67
&at #16 SW Missouri St. (3/9)	L	54-86
^at DePaul (3/16)	L 73	3-76 (OT
! St. Mary's Thanksgiving Classi	c, Mora	ga, CA
# Blimpie's Blast, Cedar Rapids,	IA	
& MVC Tournament in Springfiel	d, M0	
^ Women's National Invitational	Tourna	ment

#### 2002-03 (18-12, 12-6 Missouri Valley, 3rd place) Coach: Tony DiCecco (6th)

at UMKC (11/22)	W	74-66
at Iowa (11/26)	L	68-98
at Houston! (11/29)	L	74-92
at Sam Houston State (11/30)	W	88-49
Iowa State (12/8)	W	65-58
Missouri (12/11)	L	77-89
Arkansas State (12/13)	W	70-66
Minnesota (12/22)	L	62-69
at Northern Illinois (12/30)	W	67-52
at Drake (1/2)	L	51-62
at Creighton (1/5)	L	65-86
Illinois State (1/9)	W	69-55
Indiana State (1/11)	L	88-90
Bradley (1/19)	W	80-64
at SMS (1/23)	L	51-90
at Wichita State (1/26)	W	78-64
Evansville (1/31)	W	74-55
Southern Illinois (2/2)	W	83-53
at Illinois State (2/7)	W	71-59
at Indiana State (2/9)	L	73-101
at Bradley (2/15)	L	72-76
SMS (2/20)	W	91-81
Wichita State (2/22)	W	77-58
at Evansville (2/27)	W	72-66
at Southern Illinois (3/1)	W	74-69
Drake (3/6)	W	53-50
Creighton (3/8)	W	63-55
vs. Bradley% (3/13)	W	72-62
vs. Indiana State% (3/14)	L	54-83
at Baylor& (3/20)	L	56-58
!Houston Tournament, Houston,	Texas	
%Missouri Valley Conference To	urname	ent, Des
Moines, Iowa		
&WNIT 1st Round, Waco, Texas		





## All-Time Records

Opponent	Record	First Game	Last Game
Arizona State	0-1	1993-94	1993-94
Arkansas	1-0	2001-02	2001-02
Arkansas State	1-1	1988-89	2002-03
Augustana (III.)	1-1	1980-81	1981-82
Augustana (S.D.)	2-1	1975-76	1982-83
Bradley	12-28	1983-84	2002-03
Briar Cliff	1-0	1970-71	1970-71
Brigham Young	1-1	1999-00	2000-01
Buena Vista	3-0	1973-74	1974-75
Buffalo	0-2	1995-96	1996-97
Butler	0-1	1999-00	1999-00
Cal State-Northridge	1-0	1996-97	1996-97
Cal State-Fullerton	1-0	1997-98	1997-98
Canisius	1-0	1998-99	1998-99
Central (Iowa)	2-2	1979-80	1982-83
Central Florida	1-0	2001-02	2001-02
Central Michigan	1-0		
Central Missouri State	3-4	1976-77	1976-77
		1968-69	1989-90
Chicago State	8-1	1986-87	1998-99
Clarke	1-0	1975-76	1975-76
Colorado State	2-1	1988-89	1991-92
Concordia	1-0	1980-81	1980-81
Creighton	8-20	1986-87	2002-03
DePaul	0-3	1982-83	2000-01
Dordt .	1-0	1974-75	1974-75
Drake	7-44	1975-76	2002-03
Eastern Illinois	4-17	1994-95	1991-92
Eastern Washington	0-1	1984-85	1984-85
Emporia State	0-1	1979-80	1979-80
Evansville	10-9	1994-95	2002-03
Fairfield	0-0	2003-04	2002-03
Florida Southern	1-0	1987-88	1987-88
Graceland	8-2	1968-69	1976-77
Grand View	5-7	1973-74	1984-85
Hampton	0-1	2001-02	2001-02
Hawaii	0-0	2003-04	2003-04
High Point			
0	1-0	1998-99	1998-99
Houston	0-1	2002-03	2002-03
Illinois	1-0	2000-01	2000-01
Illinois-Chicago	7-4	1982-83	1998-99
Illinois State	13-29	1976-77	2002-03
Indiana State	15-27	1983-84	2002-03
lowa	11-9	1968-69	2002-03
Iowa State	7-23	1973-74	2002-03
Iowa Wesleyan	5-4	1968-69	1976-77
Kansas	0-4	1991-92	1995-96
Kansas State	0-1	1992-93	1992-93
Lincoln (III.)	0-1	1980-81	1980-81
Lipscomb	1-0	2001-02	2001-02
Loras	8-0	1979-80	1987-88
Loyola (III.)	0-2	1983-84	1984-85
Luther	14-16	1968-69	1981-82
Mankato State	2-1	1972-73	1982-83
Marquette	3-2	1981-82	
Marycrest	4-0		2000-01
Maryland-Baltimore Co.		1979-80	1981-82
	1-0	1986-87	1986-87
Memphis	1-0	1999-00	1999-00
Minnesota	0-4	1993-94	2001-02
Minnesota-Duluth	1-0	1980-81	1980-81
Missouri	0-3	1983-84	2001-02
Missouri-Kansas City/UMKC	6-1	1992-93	2002-03
Montana State	1-0	1985-86	1985-86
Morehead State	1-0	1993-94	1993-94
Morningside	1-0	1980-81	1980-81
Mt. Mercy	4-2	1975-76	1982-83
Nebraska	0-5	1989-90	2001-02

Nevada	0-1		
Nevada-Las Vegas	0-1	1996-97	1996-97
•		1985-86	1985-86
Niagara North Central	1-1 1-0	1995-96 1981-82	1996-97
North Dakota	1-0	1901-02	1981-82 1977-78
North Iowa Area Community College	2-2		
Northern Arizona	2-2	1974-75	1978-79
Northeastern Illinois		1989-90	1994-95
	3-1	1991-92	1997-98
NE Missouri State Northern Illinois	4-1	1980-81	1982-83
	5-4	1970-71	2002-03
Northern Michigan	0-1	1978-79	1978-79
Northern State	1-1	1981-82	1982-83
NW Missouri State	1-2	1974-75	1979-80
Northwestern	4-0	1975-76	1981-82
Oklahoma	0-1	1989-90	1989-90
Oklahoma City	0-1	1982-83	1982-83
Oklahoma State	0-1	1999-00	1999-00
Pepperdine	0-1	1997-98	1997-98
Pittsburg State (Kan.)	0-1	1979-80	1979-80
St. Ambrose	4-6	1979-80	1985-86
St. Cloud State	1-8	1977-78	1984-85
St. Francis (III.)	1-0	1982-83	1982-83
St. John's	0-1	1991-92	1991-92
St. Joseph's (Pa.)	0-1	1995-96	1995-96
St. Louis	3-1	1982-83	1993-94
St. Mary's (Calif.)	0-1	2000-01	2000-01
Sam Houston State	1-0	2002-03	2002-03
Simpson	3-1	1976-77	1980-81
South Dakota	1-3	1977-78	1979-80
South Dakota State	2-0	1979-80	1981-82
SE Missouri State	1-0	1981-82	1981-82
Southern IIICarbondale	13-27	1983-84	2002-03
Southern IIIEdwardsville	1-0	1982-83	1982-83
Southwest Missouri State	8-35	1980-81	2002-03
SW State (Minn.)	1-0	1980-81	1980-81
SW Texas State	0-1	1989-90	1989-90
Stetson	0-1	1987-88	1987-88
Syracuse	0-1	1999-00	1999-00
Tennessee-Martin	1-0	2001-02	2001-02
Tennessee Tech	0-0	2003-04	2003-04
Texas-El Paso	1-0	1985-86	1985-86
Tulsa	2-0	1998-99	1999-00
Upper Iowa	6-0	1968-69	1981-82
Utah	0-1	1994-95	1994-95
Valparaiso	1-1	1991-92	1992-93
Wartburg	9-5	1972-73	1981-82
Washington State	0-1	1994-95	1994-95
Wayne State	0-1	1972-73	1972-73
Weber State	1-0	1996-97	1996-97
Western Illinois	12-13	1979-80	2000-01
Western Michigan	0-1	1993-94	1993-94
Westmar	1-3	1972-73	1974-75
Wichita State	17-25	1983-84	2002-03
William Penn	1-11	1974-75	1985-86
Winona State	2-0	1982-83	1985-86
Wisconsin-Madison	0-5	1983-84	1996-97
Wisconsin-Eau Claire	1-0	1978-79	1978-79
Wisconsin-Eau Claire Wisconsin-Green Bay	2-4		
·		1987-88	2001-02
Wisconsin-La Crosse Wisconsin-Milwaukee	0-8	1974-75	1982-83
	6-1	1981-82	1996-97
Wisconsin-Stevens Point	1-0	1980-81	1980-81
Wyoming	0-3	1981-82	1992-93
,			





# Houston

November 24, 2003 • 7:05 p.m.

at Cedar Falls, IA . West Gym

#### Series History:

UH leads 1-0 at Houston: UH leads 1-0 at Cedar Falls: First meeting



JOE CURL Head Coach

# Wisconsin-Milwaukee

December 2, 2003 • 7:00 p.m.

at Cedar Falls, IA . West Gym

#### Series History:

UNI leads 6-1 at Milwaukee: 2-1 at Cedar Falls: 3-0 at Neutral Site: 1-0



**SANDY BOTHAM** 

**Head Coach** 

# General Information Location Houston, Texas 77204 Founded 1927 Enrollment 32,296 Nickname Cougars School Colors Scarlet and White Home Court Hofheinz Pavilion Capacity 8,479 Conference Conference USA President Dr. Arthur K. Smith Athletics Director Dave Maggard Ticket Office Phone 816-235-TEAM

Coachir	ng Staff
Head Coach	Joe Curl
Alma Mater/Year	Wayne State/1978
Record at School (Yrs	)72-77 (5)
Career Record (Yrs)	210-177 (13)
WBB Office Phone	713-743-9460
Best Time to Contact	CoachMornings
Assistant Coaches	Todd Buchanan
***************************************	David Jones
	DeJuena Chizer
Athletic Trainer	TBA

Sports Information	
WBB SID	Amy Abramczyk
Home Phone	832-434-2336
E-mailaabı	ramcz@mail.uh.edu
Office Phone	713-743-9391
Fax	713-743-9411
Press Row Phone	713-743-9477
Web Addressw	ww.uhcougars.com
Mailing Address	
Athle	etics/Alumni Center

Team Information	
2002-03 Record	15-13
2002-03 Conference Record6-	8/T-7th
Starters Returning/Lost	4/1
Letterwinners Returning/Lost	9/4

.3100 Cullen Bldv.

....Houston, TX 77004

2003-04 Schedule		
Nov. 21-22	Iowa Tournament, Iowa City	
Nov. 24	at UNI	
Nov. 28	New Mexico State %	
Nov. 30	Alcorn State %	
Dec. 3	at Georgia	
Dec. 7	Purdue	
Dec. 16	Texas-San Antonio	
Dec. 19	at North Texas	
Dec. 30	at Texas A&M	
Jan. 3	at Alabama	
Jan. 7	Texas A&M-Corpus Christi	
Jan. 9	at Memphis*	
Jan. 11	at Saint Louis*	
Jan. 14	at Wichita State	
Jan. 18	at TCU*	
Jan. 23	Cincinnati*	
Jan. 25	Louisville*	
Jan. 31	at South Florida*	
Feb. 2	at UAB*	
Feb. 6	Southern Miss*	
Feb. 8	Tulane*	
Feb. 13	at Charlotte*	
Feb. 15	at East Carolina*	
Feb. 20	Depaul*	
Feb. 22	Marquette*	

% Houston Classic Tournament, Houston, TX

Conference USA Tournament

* Conference Game

Feb. 27

Value of the second of the sec
General Information
Location Milwaukee, WI 53201-1885
Founded
Enrollment
NicknamePanthers
School ColorsBlack and Gold
Home CourtKlotsche Center
Capacity
Conference Horizon League
Chancellor Dr. Nancy Zimpher
Athletics Director Bud Haidet
Ticket Office Phone 414-229-5886

Coaching Staff		
Head Coach	Sandy Botham	
Alma Mater/Year	Notre Dame, 1988	
Record at School (Yrs)		
Career Record (Yrs)	134-88 (8)	
WBB Office Phone	414-229-4405	
Assistant Coaches	Joe Conroy	
	Lea Robinson	
	.Nicole Luchsinger	
Athletic Trainer	Mark Cole	

Sports	nformation
WBB SID	Kevin O'Connor
WBB Contact	Bret Seymour
E-mail	bseymour@uwm.edu
Office Phone	414-229-4593
Cell Phone	414-305-5987
Fax	414-229-6759
Web Addressw	ww.uwmpanthers.com
Mailing Address .	
	.2512 E. Hartford Ave.
	Merrill Hall G 16
	Milwaukee, WI 53201

Team Information	
2002-03 Record	.15-13
2002-03 Conference Record11-5,	/T-2nd
Starters Returning/Lost	4/1
Letterwinners Returning/Lost	7/4

	2003-04 Schedule
Nov. 11	UW-Parkside (ex)
Nov. 15	Wisconsin AAU (ex)
Nov. 21	vs Northwestern State!
Nov. 22	vs DePaul or Ball State!
Nov. 25	at Purdue
Nov. 29	vs Florida State #
Nov. 30	vs Harvard or Liberty #
Dec. 2	at UNI
Dec. 11	at New Hampshire
Dec. 22	at Wisconsin*
Dec. 30	at UW-Green Bay*
Jan. 3	Illinois-Chicago*
Jan. 6	Marquette
Jan. 8	Butler*
Jan. 10	Loyola*
Jan. 15	at Cleveland State*
Jan. 22	at Wright State*
Jan. 24	at Butler*
Jan. 29	Detroit*
Jan. 31	Youngstown State*
Feb. 5	Wright State*
Feb. 7	at Detroit*
Feb. 12	IPFW
Feb. 14	Cleveland State*
Feb. 19	at Illinois-Chicago*
Feb. 21	at Loyola*
Feb. 26	UW-Green Bay*
Feb. 28	at Younstown State*
Mar. 2-7	Horizon League Tournament
! Moran H	ealty Classic, Chicago IL

# Seminole Classic, Tallahassee, FL Horizon League Conference Game



# Illinois-Chicago

December 4, 2003 • 7:00 p.m.

at Chicago, IL . UIC Pavilion

#### Series History:

UNI leads 7-4 at Chicago: 2-1 at Cedar Falls: 5-3





LISA RYCKBOSCH Head Coach

# Hawkeyes

December 8, 2003 • 7:05 p.m.

at Cedar Falls, IA . UNI Dome

#### Series History:

UNI leads 11-9

at Iowa City: teams are tied 5-5 at Cedar Falls: UNI leads 5-4 at Neutral Site: UNI leads 1-0



LISA BLUDER Head Coach

#### 

Coaching Staff
Head Coach Lisa Ryckbosch
Alma Mater/Year Loyola, IL/1984
Record at School (Yrs)17-11 (1)
Career Record (Yrs)
WBB Office Phone312-355-1359
Best Time to Contact Coach .Contact SID
Assistant Coaches Kevin McManaman
Sadiaa Jones
Athletic Trainer

the same of the sa	
Sports Inf	ormation
WBB SID	Mike Cassidy
E-mail	cassidy@uic.edu
Office Phone	312-413-8199
Fax	312-996-5882
WBB Assistant SID .	Matt Brendich
Email	brendich@uic.edu
Office Phone	312-996-5881
Press Row Phone	312-413-5712
Web Address	www.uicflames.com
Mailing Address	
	mes Athletic Center
	W. Roosevelt Road

......Chicago, IL 60608

Team Information	
2002-03 Record	17-11
2002-03 Conference Record 1	1-5/2nd
Starters Returning/Lost	2/3
Letterwinners Returning/Lost	5/8

Chicago Challengers (ex)

INOV. III	cilicago cilaliengers (ex)
Nov. 24	Eastern Illinois
Nov. 26	at Brown
Nov. 28	at Holy Cross
Dec. 4	UNI
Dec. 6	at Air Force Academy
Dec. 12	DePaul
Dec. 14	at Illinois State
Dec. 18	Northwestern
Dec. 20	Portland State (DH)
Dec. 30	at Loyola*
Jan. 3	at UW-Milwaukee*
Jan. 5	Cleveland State* (DH)
Jan. 8	at Youngstown State*
Jan. 11	at Western Kentucky
Jan. 17	Wright State* (DH)
Jan. 19	UW-Green Bay*
Jan. 22	at Detroit*
Jan. 24	at Cleveland State*
Jan. 29	Youngstown State*
Jan. 31	Detroit*
Feb. 4	Loyola*
Feb. 7	at IPFW
Feb. 12	at Butler*
Feb. 14	at Wright State*
Feb. 19	UW-Milwaukee*
Feb. 21	Butler*
Feb. 28	at UW-Green Bay
Mar. 2-8	Horizon League Women's
	Championships

General Information
Location lowa City, IA 52242
Founded
Enrollment28,311
Nickname
School Colors Black and Gold
Home Court Carver Hawkeve Arena
Capacity
Conference
Interim PresidentDr. Sandy Boyd
Athletics Director
Ticket Office Phone
nicket unice Phone 319-335-9309
On a shirt of Chaff
Coaching Staff
Head CoachLisa Bluder
Alma Mater/Year
Record at School (Yrs)57-36 (3)
Career Record (Yrs)
WBB Office Phone319-335-9258
Best Time to Contact Coach Mornings
Assistant Coaches Jan Jensen
Jeni Fitzgerald
Michael Morgan
Athletic Trainer John Mason
Consider Information
Sports Information WBB SIDMatthew Weitzel
Home Phone319-335-1232
E-mail
Office Phone319-335-9411
Fax
Press Row Phone319-335-7284
Mailing Address Iowa Sports Information
157 Carver Hawkeye Arena

Letterwinners Returning/Lost .....11/4

	2003-04 Schedule
Nov. 6	Athletes in Action (ex)
Nov. 13	South Dakota State (ex)
Nov. 21	vs. Butler #
Nov. 22	Consolation and
	Championship Game #
Nov. 28	vs. St. Joseph's %
Nov. 29	Consolation and
	Championship Game %
Dec. 3	at Iowa State
Dec. 5	at Marquette
Dec. 8	at UNI
Dec. 12	Kansas State
Dec. 21	Drake
Dec. 28	Creighton
Dec. 30	at Missouri
Jan. 2	Illinois
Jan. 8	at Penn State
Jan. 11	at Minnesota
Jan. 15	Indiana
Jan. 18	Wisconsin
Jan. 25	Michigan
Jan. 29	at Northwestern
Feb. 1	at Michigan State
Feb. 5	Ohio State
Feb. 10	Purdue
Feb. 12	at Wisconsin
Feb. 15	at Indiana
Feb. 19	Minnesota*
Feb. 22	Penn State
Feb. 26	at Purdue
Feb. 29	at Illinois
Mar. 4-8	Big Ten Conference
	Tournament, Indianapolis, IN

# KCRG-TV 9 Hawkeye Challenge % FIU Thanksgiving Tournament



# Utah - Wyoming

December 10, 2003 • 7:05 p.m.

at Cedar Falls, IA . West Gym

#### Series History:

Wyoming leads 3-0 at Laramie: 0-1 at Cedar Falls: 0-1 at Neutral Site: 0-1



Nov. 6



JOE LEGERSKI Head Coach

# Missouri-Kansas City

December 14, 2003 • 3:05 p.m.

at Cedar Falls, IA . West Gym

#### Series History:

UNI leads 6-1

at Kansas City: UNI leads 3-1 at Cedar Falls: UNI leads 3-0



KANGARO DANA EIKENBERG

**Head Coach** 

General Information
Location Laramie, Wyoming Founded 1886 Enrollment 12,766 Nickname Cowgirls School Colors Brown and Gold Home Court Arena Auditorium Capacity 15,028 Conference Mountain West Conference President Dr. Phillip L. Dubois Athletics Director Gary Barta Ticket Office Phone 800-922-9461
Coaching Staff
Head Coach Joe Legerski

Coaching Sta	ff
Head Coach	Joe Legerski
Alma Mater/Year Wy	oming/1979/
Record at School (Yrs)	First Year
Career Record (Yrs)	First Year
WBB Office Phone3	07-766-3715
Best Time to Contact Coach	.Contact SID
Assistant Coaches	Jaime White
	ld Mattinson
Bla	ine Peterson

Sports Information
WBB SID Amy Dambro
Home Phone
Emailmontross@uwyo.edu
Office Phone307-766-2256 or 2269
Fax
Press Row Phone307-766-2222
Web Address www.wyomingatletics.com
Mailing Address
Sports Information Office
P.O. Box 3414
Laramie, Wyoming 82071-3414

Team Information	
2002-03 Record	18-12
2002-03 Conference Record	7-7/6th
Starters Returning/Lost	7/7
Letterwinners Returning/Lost	2/3

1404. 0	/ ladino otato
Nov. 22	at Denver
Nov. 24	Washington State
Nov. 28	Southern Utah
Dec. 6	at Texas Tech
Dec. 10	at UNI
Dec. 13	at Montana State-Billings
Dec. 19	Portland
Dec. 28	at Colorado
Dec. 30	Cal State Northridge
Jan. 2	Northern Arizona
Jan. 4	Navy
Jan. 7	at Weber State
Jan. 10	Eastern Washington
Jan. 15	Utah*
Jan. 17	BYU*
Jan. 22	at San Diego State*
Jan. 24	at UNLV*
Jan. 31	Colorado State*
Feb. 5	Air Force*
Feb. 7	New Mexico*
Feb. 12	at BYU*
	at Utah*
Feb. 19	UNLV*
Feb. 21	San Diego State*
Feb. 28	at Colorado State*
Mar. 4	at New Mexico*
Mar. 6	at Air Force*
Mar. 10-13	Mountain West Conference
	Tournament, Denver, CO
*MWC Gan	nes

Adams State

General Information
Location Kansas City, MO 64110-2499
Founded
Enrollment
Nickname
School Colors Blue and Gold
Home Court Municipal Auditorium
Capacity
Conference Mid-Continent
Chancellor Dr. Martha Gilliland
Athletics Director Robert Thomas
Ticket Office Phone 816-235-TEAM
TIONOL CHILD I HOHO
Coaching Staff
Head Coach Dana Eikenberg
Alma Mater/Year Penn State/1992
Record at School (Yrs)
Career Record (Yrs)
WBB Office Phone816-235-1020
Best Time to Contact CoachMornings
Assistant Coaches Jody Adams
Susan Koering
Erin Olson
Athletic Trainer Deanna Bennett
Athletic ItalilerDealilla bellilett
Sports Information
Sports Information WBB SIDTy Goos
Home Phone785-830-9289
E-mailgoost@umkc.edu
Office Phone816-235-5838
Fax
Press Row Phone
Web Address .www.umkckangaroos.com
Mailing Address
5100 Rockhil Rd.

Mailing Address
5100 Rockhil Rd.
Team Information
Team Information 2002-03 Record14-14
2002-03 Record14-14

	2003-04 Schedule
Nov. 14	St. Louis Goldstar (ex)
Nov. 21	at Kansas
Nov. 23	Creighton
Nov. 26	at Western Michigan
Nov.29	vs. Monmouth%
Nov. 30	vs. Akron or South Florida
Dec. 3	Southeast Missouri State
Dec. 7	Minnesota
Dec. 14	at UNI
Dec. 18	Southwest Texas State
Dec. 30	at West Virginia
Jan. 3	Oral Roberts*
Jan. 5	at Chicago State*
Jan. 10	Centenary*
Jan.12	Valpariaiso*
Jan. 15	at Texas A&M- Corpus Christ
Jan. 19	Western Illinois*
Jan. 24	at Oakland*
Jan. 26	IUPUI*
Jan. 31	at Southern Utah*
Feb. 2	at Oral Roberts*
Feb. 9	Oakland*
Feb. 14	at Valparaiso*
Feb. 16	at Western Illinois*
Feb. 21	Chicago State*
Feb. 23	at Centenary*
Feb. 28	at IUPUI*
Mar. 1	Southern Utah*
Mar. 6-9 l	Mid-Continent Conference
	Tournament
	lorida Best Western Roundball
Classic To	ournament, Tampa, FL

* Mid-Continent Conference Game



# Tennessee Tech

December 22, 2003 • 5:00 p.m.

at Honolulu, Hawaii . Stan Sheriff Center

#### Series History:

First Meeting



**BILL WORRELL Head Coach** 

# **Fairfield**

#### December 23, 2003 • TBA

at Honolulu, Hawaii . Stan Sheriff Center

#### Series History:

First Meeting





**DIANE NOLAN** 

**Head Coach** 

General Information		
Location	Cookeville, TN 38505	
Founded	1915	
Enrollment		
Nickname	Golden Eaglettes	
School Colors	Purple and Gold	
Home Court	Eblen Center	
Capacity	10,152	
President	Dr. Robert Bell	
Interim Athletics Di	rector. Mike Hennigan	
Ticket Office Phone	931-372-3940	

#### Head Coach......Bill Worrell Alma Mater/Year.. Tennessee Tech/1968 Career Record (Yrs)......346-162 (17) WBB Office Phone . . . . . . 931-372-3921 Associate Head Coach . . . . . Amy Brown Assistant Coach . . . . . Stacie Childress Athletic Trainer . . . . . . . David T. Green

Sports Information		
WBB SID	Rob Schabert	
Home Phone	931-526-2576	
Office Phone	931-372-3088	
Fax	931-372-6139	
Web Address. www.tnte	ch.edu/athletics/	
Mailing Address		
Cool	keville, TN 38505	

Team Information	
2002-03 Record	12-17
2003-03 Conference Record 6-1	0/6th
Starters Returning/Lost	5/0
Letterwinners Returning/Lost	8/2

2003-04 Schedule			
Nov. 17	Cumberland University (ex)		
Nov. 21	at Middle Tennessee State		
Nov. 24	University of Memphis		
Nov. 30	University of Evansville		
Dec. 3	Southern Illinois University		
Dec. 6	at Western Kentucky		
Dec. 15	at University of Alabama		
Dec. 17	at UAB		
Dec. 22	vs. UNI %		
Dec. 23	Consolation/Championship		
	Game		
Jan. 3	University of Mississippi		
Jan. 8	at Eastern Illinois*		
Jan. 10	at Southeast Missouri*		
Jan. 15	at Morehead State*		
Jan. 17	at Eastern Kentucky*		
Jan. 22	Southeast Missouri State*		
Jan. 24	Eastern Illinois University*		
Jan. 27	Austin Peay*		
Jan. 31	at Tennessee State*		
Feb. 4	at East Tennessee State		
Feb. 5	Samford University*		
Feb. 7	Jacksonville State*		
Feb. 12	Murray State*		
Feb. 14	Tennessee-Martin*		
Feb. 19	at Jacksonville State*		
Feb. 21	at Samford University*		
Feb. 24	at Austin Peay*		
Feb. 28	Morehead State*		
Mar. 2-6	Ohio Valley Conference		
0/ 11 1	Tournament		
% University	of Hawaii Tournament,		

Honolulu, Hawaii

Ohio Valley Conference Game

General Information
LocationFairfield, Connecticut
Founded
Enrollment
Nickname Stags
School Colors Red and White
Home Court Arena at Harbor Yard
Capacity
Conference Metro Atlantic Athletic
President Rev. Aloysius P. Kelley
Athletics Director Eugene P. Doris
Ticket Office Phone 203-254-4000
Coaching Staff
Head Coach Dianne Nolan
Alma Mater/Year Glassboro St./1973
Record at School (Yrs) 408-290 (25)
Career Record (Yrs)
WBB Office Phone203-254-4000
Best Time to Contact Coach .Contact SID
Assistant Coaches John Paladino
Chris Lindwall
Paige Sauer
Athletic TrainerMatt Letko
Sports Information
WBB SID Patrick Moran
Office Phone 203-254-4000 Ext. 4116
Emailpmoran@mail.fairfield.edu
Fax
Press Row Phone203-345-2500
Web Addresswww.fairfieldstags.com

WBB SID Patrick Morar	1
Office Phone 203-254-4000 Ext. 4116	)
Emailpmoran@mail.fairfield.edu	ı
Fax	,
Press Row Phone203-345-2500	)
Web Addresswww.fairfieldstags.com	1

Team Information
2002-03 Record12-17
2002-03 Conference Record9-9/6th
Starters Returning/Lost
Letterwinners Returning/Lost 12/1

	20	03-04 Schedule
Nov. 23		at Villanova
Nov. 26		at Northeastern
Nov. 29		Coca-Cola Classic
		Massachusetts
Nov. 30		Brown or Delaware
Dec. 4		Manhattan*
Dec. 6		at St. John's
Dec. 8		Seton Hall
Dec. 22		at Hawaii
Dec. 23		vs. UNI or Tennessee Tech
Dec. 29		vs. UNC-Wilmington
Dec. 30		vs. Dartmouth or Kansas
Jan. 5		Siena*
Jan. 9		at Canisius*
Jan. 11		at Niagara*
Jan. 15		at Saint Peter's*
Jan. 18		at Manhattan*
Jan. 22		Marist*
Jan. 25		Loyola (MD)*
Jan. 28		at Rider*
Jan. 30		at Siena*
Feb. 5		Saint Peter's*
Feb. 7		at Iona*
Feb. 14		Canisius*
Feb. 16		Niagara*
Feb. 20		at Marist*
Feb. 22		lona*
Feb. 26		Rider*
Feb. 29		at Loyola (MD)*
* Metro	Atla	ntic Game



# Hawaii

#### December 23, 2003 • TBA

at Honolulu, Hawaii . Stan Sheriff Center

#### Series History:

First Meeting



**VINCE GOO** 

**Head Coach** 

# Iowa State

December 30, 2003 • 7:00 p.m.

at Ames. IA . Hilton Coliseum

#### Series History:

ISU leads 23-7 at Ames: ISU leads 12-0 at Cedar Falls: ISU leads 8-5 at neutral sites: ISU leads 3-1



**BILL FENNELLY** 

**Head Coach** 

General In	formation
Location	Honolulu, Hawaii
Founded	1907
Enrollment	
Nickname	Rainbow Wahine
School Colors Gree	n, White, Black and
Home Court	.Stan Sheriff Center
Capacity	
Conference .Western	Athletic Conference
President	Evan S. Dobelle
Athletics Director	Herman Frazier
Ticket Office Phone	808-956-4481

#### Head Coach . . . . . . . . . . . . Vince Goo Alma Mater/Year .Southern Oregon/1969 Record at School (Yrs) . . . . . 326-146 (16) WBB Office Phone ......808-956-8185 Best Time to Contact Coach ... Mornings Assistant Coaches .................Da Houl ......Gavin Petersen

.....Serenda Valdez

#### **Sports Information** WBB SID . . . . . . . . . Neal Iwamoto Office Phone ............808-956-9748 Email .....niwamoto@hawaii.edu Press Row Phone .......808-956-9408 Web Address

http://uhathletics.hawaii.edu
Mailing Address

Team Information
2002-03 Record
2002-03 Conference Record 9-9/T-4th
Starters Returning/Lost
Letterwinners Returning/Lost7/6

	2003-04 Schedule	
Nov. 22	vs. Lipscomb%	
Nov. 23	Consolation/Championship	
	Game %	
Nov. 28	vs. Hartford #	
Nov. 29	TBA #	
Nov. 30	TBA #	
Dec. 14	vs. Saint Mary's !	
Dec. 16	vs. Texas-Arlington!	
Dec. 22	vs. Fairfield @	
Dec. 23	vs. UNI	
Jan. 3	at Fresno State*	
Jan. 5	at Nevada*	
Jan. 8	at San Jose State*	
Jan. 15	SMU*	
Jan. 17	Louisiana Tech*	
Jan. 22	at UTEP	
Jan. 24	at Boise State*	
Jan. 29	Rice*	
Jan. 31	Tulsa*	
Feb. 6	San Jose State*	
Feb. 12	at Louisiana Tech*	
Feb. 14	at SMU*	
Feb. 19	Boise State*	
Feb. 21	UTEP*	
Feb. 26	at Tulsa*	
Feb. 28	at Rice*	
Mar. 4	Nevada*	

Jan. 29 Jan. 31 Feb. 6 Feb. 12 Feb. 14	Rice* Tulsa* San Jose State* at Louisiana Tech* at SMU*	WBB Office Phone515-294-3436 Best Time to Contact Coach Mornings Assistant CoachesRobin PingetonLatoja HarrisJodi Steyer
Feb. 19 Feb. 21	Boise State* UTEP*	Athletic Trainer
Feb. 26	at Tulsa*	Sports Information
Feb. 28	at Rice*	WBB SIDErin Rosacker
Mar. 4	Nevada*	Home Phone
Mar. 6	Fresno State*	E-mailedavison@iastate.edu
Mar. 9-13	Western Athletic Conference	Office Phone515-294-5778
	Tournament	Fax
% Waikiki	Beach Marriott Resort Classic,	Press Row Phone515-294-6178
Honolulu, I	41	Web Address www.cyclones.com
# Rainbow Wahine Classic, Honolulu, HI		Mailing Address
! Hawai'l Invitational, Honolulu, HI		
@ Ala Moana Hotel Paradise Classic,		Jacobson Athletic Building
Honolulu, I	HI	

General Information
Location Ames, IA 50011 Founded 1858 Enrollment 27,823 Nickname Cyclones School Colors Cardinal and Gold Home Court Hilton Coliseum Capacity 14,092 Conference Big 12 President Dr. Gregory Geoffroy Athletics Director Bruce Van De Velde Ticket Office Phone 515-294-1816
Coaching Staff
Head Coach

Coaching Staff
Head CoachBill Fennelly
Alma Mater/Year William Penn/1979
Record at School (Yrs)174-75 (8)
Career Record (Yrs)
WBB Office Phone515-294-3436
Best Time to Contact CoachMornings
Assistant CoachesRobin Pingeton
Latoja Harris
Jodi Steyer
Athletic Trainer Denise Harklau

Sports Information	
WBB SIDErin Rosacker	
Home Phone	
-mailedavison@iastate.edu	
Office Phone	
ax	
Press Row Phone515-294-6178	
Web Address www.cyclones.com	
Mailing Address	
Jacobson Athletic Building	

Ames, IA 5001	1
Team Information	
2002-03 Record	3
2002-03 Conference Record7-9/8th	1
Starters Returning/Lost	2
Letterwinners Returning/Lost7/4	1

2	003-04 Schedule
Nov. 9	Minnesota State (ex)
Nov. 16	South Dakota (ex)
Nov. 22	@ Cleveland State
Nov. 28	vs. Virginia Tech %
Nov. 29	Consolation/Championship
	Game %
Dec. 3	lowa
Dec. 7	@ Wisconsin
Dec. 10	@ Drake
Dec. 12	vs. Texas Southern #
Dec. 13	Consolation/Championship
	Game #
Dec. 21	Washington
Dec. 30	UNI
Jan. 3	Eastern Illinois
Jan. 10	at Nebraska*
Jan. 14	Texas Tech*
Jan. 17	at Texas*
Jan. 20	Oklahoma*
Jan. 25	Colorado*
Jan. 28	at Oklahoma State*
Jan. 31	at Texas A&M*
Feb. 4	Kansas State*
Feb. 7	Missouri*
Feb. 11	at Colorado*
Feb. 14	Baylor*
Feb. 17	at Kansas*
Feb. 21	Nebraska*
Feb. 25	at Kansas State*
Feb. 28	at Missouri*
Mar. 4	Kansas*
Mar. 11-13	Big 12 Conference

Tournament, Dallas, TX

% Paradise Jam, St. Thomas, Virgin

#Cyclone Classic, Ames, IA

* Big 12 Conference Game



## Illinois State

January 2, 2004 • 7:05 p.m.

at Normal, IL . Redbird Arena

March 4, 2004 • 7:05 p.m.

at Cedar Falls, IA . West Gym

#### Series History:

ISU leads 29-13 at Normal: ISU leads 17-4 at Cedar Falls: ISU leads 12-8 at Neutral Site: UNI leads 1-0





**ROBIN PINGETON Head Coach** 

## Indiana State

January 4, 2004 • 2:00 p.m. (EST) at Terre Haute, IN . Hulman Center

March 6, 2004 • 3:05 p.m.

at Cedar Falls, IA . West Gym

#### Series History:

ISU leads 27-15 at Terre Haute: ISU leads 15-6 at Cedar Falls: ISU leads 10-9 at Neutral Site: ISU leads 2-0



JIM WIEDIE **Head Coach** 

#### **General Information** Location . . . . . . . . Normal, IL 61790 School Colors ......Red and White Home Court ..........Redbird Arena Conference . . . . . . . . . . Missouri Valley President . . . . . . . . . . . Dr. Al Bowman Athletics Director . . . . Perk Weisenburger Ticket Office Phone . . . . . . 309-438-8000

Coaching	Staff
Head Coach	Robin Pingeton
Alma Mater/Year	St. Ambrose/1990
Record at School (Yrs)	(1)
Career Record (Yrs)	194-76 (8)
WBB Office Phone	309-438-2567
Best Time to Contact C	oachMornings
Assistant Coaches	Willie Cox
	Randy Norton
Athletic Trainer	Yvonne Logan

Sports Info	ormation
WBB SID	Tom Lamonica
Home Phone	309-454-5634
E-mail	.talamon@ilstu.edu
Office Phone	309-438-5746
Fax	309-438-5634
Press Row Phone	309-438-5950
Mailing Address .Illin	ois State University
	. Campus Box 7130
	rmal, IL 61790-7130

Team Information	
2002-03 Record	Ī
2002-03 Conference Record5-13/8th	ı
Starters Returning/Lost	)
Letterwinners Returning/Lost11/3	

2	003-04 Schedule
Nov. 9	Truman State (ex)
Nov. 16	Odyssey (ex)
Nov. 26	Air Force
Nov. 30	Western Michigan
Dec. 2	at Ball State
Dec. 6	vs. Illinois at United Center
Dec. 14	Illinois-Chicago
Dec. 16	at IUPUI
Dec. 18	Portland State
Dec. 21	at Butler
Dec. 30	Portland
Jan. 2	UNI*
Jan. 4	Bradley*
Jan. 10	at Creighton*
Jan. 12	at Drake*
Jan. 16	Evansville*
Jan. 18	Southern Illinois*
Jan. 24	Indiana State*
Jan. 31	at Wichita State*
Feb. 6	Creighton*
Feb. 8	Drake*
Feb. 12	at Evansville*
Feb. 14	at Southern Illinois*
Feb. 22	at Indiana State*
Feb. 26	SMS*
Feb. 29	Wichita State*
Mar. 4	at Bradley*
Mar. 6	at UNI*
Mar. 11-13	Missouri Valley Conference
	Tournament, Springfield, MO
* Missouri	Valley Conference Game

General Information  Location Terre Haute, IN 47809  Founded 1865  Enrollment 11,484  Nickname Sycamores  School Colors Royal Blue and White  Home Court Hulman Center  Capacity 10,200  Conference Missouri Valley  President Dr. Lloyd Benjamin III  Athletics Director Andrea Myers  Ticket Office Phone 812-237-3737
Coaching Staff  Head Coach Jim Wiedie  Alma Mater/Year Kent State/1988  Record at School (Yrs) 42-39 (3)  Career Record (Yrs) 42-39 (3)  WBB Office Phone 812-237-8357  Best Time to Contact Coach Mornings  Assistant Coaches Megan Lanham Jeff Hans Julie Grant  Athletic Trainer Lori Vancza
Sports Information
WBB SID Ace Hunt Home Phone 812-877-9531 E-mail ahunt7@ indstate.edu Office Phone 812-237-4159 Fax 812-237-4157 Press Row Phone 812-237-3654
Web Address .web.indstate.edu/athletics Mailing AddressStudent Services Bldg. Indiana State University Room A-15

Sports Information
WBB SID Ace Hunt
Home Phone812-877-9531
E-mailahunt7@ indstate.edu
Office Phone
Fax
Press Row Phone812-237-3654
Web Address .web.indstate.edu/athletics
Mailing Address Student Services Bldg.
Indiana State University Room A-15
Terre Haute, IN 47809

Team Information	
2002-03 Record22-9	
2002-03 Conference Record 13-5/T-1s	
Starters Returning/Lost	
Letterwinners Returning/Lost7/4	

2	003-04 Schedule
Nov. 9	vs. Southern Illinois-
	Edwardsville (ex)
Nov. 13	Northern Kentucky (ex)
Nov. 22	vs. North Texas %
Nov. 23	vs. Indiana/Cornell %
Nov. 28	Wright State
Dec. 6	vs. Ball State #
Dec. 11	Miami, Ohio
Dec. 13	Cincinnati
Dec. 20	at Western Illinois
Dec. 23	at IPFW
Dec. 30	at Eastern Illinois
Jan. 2	Bradley*
Jan. 4	UNI*
Jan. 8	at Creighton*
Jan. 10	at Drake*
Jan. 16	Southern Illinois*
Jan. 18	Evansville*
Jan. 24	at Illinois State*
Jan. 29	at SMS*
Jan. 31	at Wichita State*
Feb. 6	Drake*
Feb. 8	Creighton*
Feb. 12	at Southern Illinois*
Feb. 15	at Evansville*
Feb. 22	Illinois State*
Feb. 27	Wichita State*
Feb. 29	SMS*
Mar. 4	at Bradley*
Mar. 6	at UNI
Mar. 11-13	Missouri Valley Conference .
	Tournament, Springfield, MO
	Classic, Bloomington, IN
	tate Classic, Valparaiso, IN
* Missouri	Valley Conference Game



## Southwest Missouri State

January 8, 2004 • 7:05 p.m.

at Cedar Falls, IA . West Gym

February 7, 2004 • 1:35 p.m.

at Springfield, MO . Hammons Student Center

#### Series History:

SMS leads 35-8 at Springfield: SMS leads 20-1 at Cedar Falls: SMS leads 14-7 at Neutral Site: SMS leads 1-0



KATIE ABRAHAMSON-HENDERSON Head Coach

2003-04 Schedule

## Wichita State

January 10, 2004 • 3:05 p.m. Cedar Falls, IA • West Gym February 5, 2004 • 7:00 p.m.

At Wichita, KS • 0'Shaugnessy Hall **Series History:** 

WSU leads 25-17 at Wichita: WSU leads 14-6 at Cedar Falls: WSU leads 11-9 at Neutral Site; UNI lead 2-0



JANE ALBRIGHT Head Coach

#### 

Coaching Staff
Head Coach
Alma Mater/Year lowa/1990
Record at School (Yrs)18-13 (1)
Career Record (Yrs) 18-13 (1)
WBB Office Phone417-836-4136
Best Time to Contact Coach Mornings
Assistant Coaches Scott Norris
Stephanie Guidi
Terri Flournoy
Athletic Trainer

Sports Ir	nformation
WBB SID	Michael DeFord
Home Phone	
E-mail	.mdd424t@smsu.edu
Office Phone	417-836-5402
Fax	
Press Row Phone .	
Web Address	www.smsbears.net
Mailing Address	
	.901 S. National Ave.
	pringfield, MO 65804

Team Information
2002-03 Record18-13
2002-03 Conference Record11-7/4th
Starters Returning/Lost
Letterwinners Returning/Lost10/1

	2003-04 Schedule
Nov. 9	Oklahoma Flyers (ex)
Nov. 14	Spartak-Praha (ex)
Nov. 27	vs. West Virginia%
Nov. 28	vs. James Madison%
Nov. 29	vs. Georgia Tech%
Dec. 3	Arkansas-Pine Bluff
Dec. 6	at Oregon State
Dec. 10	at Missouri
Dec. 12	Oral Roberts
Dec. 23	Southeast Missouri State*
Jan. 1	Saint Louis
Jan. 4	Wichita State*
Jan. 8	at UNI*
Jan. 10	at Bradley*
Jan. 17	Creighton*
Jan. 19	Drake*
Jan. 22	Texas-Pan American
Jan. 24	at Southern Illinois*
Jan. 26	at Evansville*
Jan. 29	Illinois State*
Jan. 31	Illinois State*
Feb. 7	UNI*
Feb. 10	Bradley*
Feb. 13	at Drake*
Feb. 15	at Creighton*
Feb. 19	Evansville*
Feb. 21	Southern Illinois*
Feb. 26	at Illinois State*
Feb. 29	at Indiana State*
Mar. 6	at Wichita State*

Mar. 11-13 Missouri Valley Conference

Tournament, Springfield, MO

General In	formation
Location	
Founded	1895
Enrollment	15.000
Nickname	Shockers
School Colors	
Home Court	O'Shaugnessy Hall
Capacity	
Conference	
President	Dr. Donald L. Beggs
Athletics Director	
Ticket Office Phone	316-978-FANS
Coachin	g Staff
Head Coach	
Alma Mater/Year	Appalachian State
Record at School (Yrs)	0-0 (1)
0 0 10/1	040 047 (40)

Coachin	g Staff
Head Coach	Jane Albright
Alma Mater/Year	Appalachian State
Record at School (Yrs)	0-0 (1)
Career Record (Yrs)	319-247 (19)
WBB Office Phone	316-978-3257
Best Time to Contact (	CoachMornings
Assistant Coaches	Erika Lang
	Kristen Holt
	Paula Williams
Athletic Trainer	Kara Lowenburg

Information
Mike Ross
316-686-2483
mross@goshockers.com
316-978-3265
316-978-3336
316-978-3299
www.goshockers.com
Box 18
1845 Fairmount
Wichita, KS 67260

Team Information		
2001-02 Record	.14-14	
2001-02 Conference Record8-	10/6th	
Starters Returning/Lost	4/1	
Letterwinners Returning/Lost	9/2	

	003-04 Schedule
Nov. 9	NWBL (ex)
Nov. 11	Sparta Praha (ex)
Nov. 21	Arkansas
Nov. 25	Oklahoma State
Nov. 29	Toledo
Dec. 6	vs. Miami %
Dec. 7	vs. Tulane
Dec. 11	at UNC-Charlotte
Dec. 30	at Oklahoma
Jan. 2	Maine
Jan. 4	at SMS*
Jan. 8	at Bradley*
Jan. 10	at UNI*
Jan. 14	Houston*
Jan. 17	Drake*
Jan. 19	Creighton*
Jan. 22	at Southern Illinois*
Jan. 24	at Evansville*
Jan. 29	Illinois State*
Jan. 31	Indiana State*
Feb. 5	UNI*
Feb. 8	Bradley*
Feb. 13	at Creighton*
Feb. 15	at Drake*
Feb. 19	Southern Illinois*
Feb. 21	Evansville*
Feb. 27	at Indiana State*
Feb. 29	at Illinois State*
Mar. 6	SMS
Mar. 11-13	Missouri Valley Conference
	Tournament, Springfield, MO
% Oakland	Tribune Classic, San Francisco,
CA	

* Missouri Valley Conference Games



# **Bradley**

January 17, 2004 • 3:05 p.m.

Cedar Falls, IA . West Gym

February 14, 2004 • 7:05 p.m.

Peoria, IL . Robertson Memorial Field House

#### Series History:

Bradley leads 28-12 at Peoria: Bradley leads 17-3 at Cedar Falls: Bradley leads 11-9



**PAULA BUSCHER** 

**Head Coach** 

## **Drake**

January 22, 2004 • 7:00 p.m.

at Des Moines, IA . Knapp Center

February 22, 2004 • 3:05 p.m.

at Cedar Falls, IA . West Gym

#### **Series History:**

Drake leads 44-7

at Des Moines: Drake leads 26-1 at Cedar Falls: Drake leads 17-6 at Neutral Site: Drake leads 1-0



**AMY STEPHENS** 

**Head Coach** 

#### **General Information** Location . . . . . . . . . . . Peoria, IL 61625 Enrollment ......5,951 Nickname ......Braves School Colors ......Red and White Home Court ......Robertson Memorial Conference . . . . . . . . . . Missouri Valley President ......Dr. David Broski Athletics Director . . . . . . Ken Kavanagh Ticket Office Phone . . . . . . 309-677-2625

Coaching St	aff
Head Coach	Paula Buscher
Alma Mater/Year	SMS/1986
Record at School (Yrs)	39-44 (3)
Career Record (Yrs)	82-82 (6)
WBB Office Phone	309-677-2666
Best Time to Contact Coach	Mornings
Assistant Coaches	.Kemo Garber
L	akale Malone
	Margenthaler
Athletic Trainer	

Sports Information		
WBB SIDJim Rea		
Home Phone309-691-5011		
E-mailjrea@bradley.edu		
Office Phone309-677-3869		
Fax		
Press Row Phone309-677-2635		
Mailing AddressRobertson Field House		
1501 W. Bradley Avenue		
Peoria, IL 61625		

	Team Information	
2002-03	Record	13-15
2002-03	Conference Record	9-9/6th
Starters	Returning/Lost	3/2
Letterwi	nners Returning/Lost	10/3

2	003-04 Schedule
Oct. 27	Red-White Scrimmage
Nov. 1	Nebraska-Omaha (ex)
Nov. 16	Chicago Challengers (ex)
Nov. 21	at Saint Louis
Nov. 23	Missouri
Nov. 28	at Saint Mary's %
Nov. 29	vs. Weber St. or Miami%
Dec. 3	Butler
Dec. 6	at Loyola Chicago
Dec. 10	at Illinois
Dec. 18	at Western Illinois
Dec. 21	Northern Illinois
Jan. 2	at Indiana State*
Jan. 4	at Illinois State*
Jan. 8	Wichita State*
Jan. 10	Southwest Missouri State*
Jan. 17	at UNI*
Jan. 22	at Creighton*
Jan. 24	at Drake*
Jan. 31	Southern Illinois*
Feb. 2	Evansville*
Feb. 8	at Wichita State*
Feb. 10	at Southwest Missouri State
Feb. 14	UNI*
Feb. 20	Drake*
Feb. 22	Creighton*
Feb. 25	at Southern Illinois*
Feb. 29	at Evansville
Mar. 4	Illinois State*
Mar. 6	Indiana State*
Mar. 11-13	
	Tournament, Springfield,
	oncord Thanksgiving Classic,
Moraga, CA	

*Missouri Valley Conference Game

General Information
Location
Coaching Staff
Head Coach
Sports Information
WBB SID

WBB SID	Mary Ann Tierney
Home Phone	515-440-1412
E-mailmaryann	.tierney@drake.edu
Office Phone	515-271-4147
Fax	515-271-3015
Press Row Phone	515-271-4884
Mailing Address	Drake Bell Center
	27th and Forest
De	s Moines, IA 50311

Team Information		
2002-03 Record16-12		
2002-03 Conference Record11-7/T-4th		
Starters Returning/Lost3/2		
Letterwinners Returning/Lost11/2		

2	003-04 Schedule
Nov. 2	Johnson Financial (ex)
Nov. 9	Quincy (ex)
Nov. 22	at Marquette
Nov. 25	Minnesota
Nov. 29	at Dayton
Dec. 5	Michigan
Dec. 7	Maine
Dec. 10	Iowa State
Dec. 13	at St. Louis
Dec. 21	at lowa
Dec. 30	at Texas-Corpus Christi
Jan. 3	at Southern Illinois*
Jan. 5	at Evansville*
Jan. 10	Indiana State*
Jan. 12	Illinois State*
Jan. 17	at Wichita State*
Jan. 19	at Southwest Missouri State*
Jan. 22	UNI*
Jan. 24	Bradley*
Jan. 31	at Creighton*
Feb. 6	at Indiana State*
Feb. 8	at Illinois State*
Feb. 13	Southwest Missouri State*
Feb. 15	Wichita State*
Feb. 20	at Bradley*
Feb. 22	at UNI*
Feb. 29	Creighton*
Mar. 4	Southern Illinois*
Mar. 6	Evansville*
Mar. 11-13	Missouri Valley Conference
	Tournament, Springfield, MO
* Missouri '	Valley Conference Game



# Creighton

January 25, 2004 • 2:05 p.m. at Omaha, NE • Omaha Civic Auditorium February 20, 2004 • 7:05 p.m.

at Cedar Falls, IA . West Gym

#### Series History:

Creighton leads 20-8 at Omaha: Creighton leads 13-1 at Cedar Falls: Teams are Tied 7-7



JIM FLANERY Head Coach

# Southern Illinois

January 29, 2004 • 7:05 p.m. at Cedar Falls, IA • West Gym February 29, 2004 • 2:05 p.m.

at Carbondale, IL . SIU Arena

#### Series History:

SIU leads 27-13 at Carbondale: SIU leads 14-5 at Cedar Falls: SIU leads 12-9



LORI OPP Head Coach

# General Information Location ... Omaha, NE 68178 Founded ... 1878 Enrollment ... 6,297 Nickname ... Bluejays School Colors ... Blue and White Home Court ... Omaha Civic Auditorium Capacity ... 9,377 Conference ... Missouri Valley President ... Rev. John P. Schlegel Athletics Director ... Bruce Rasmussen Ticket Office Phone ... 402-280-5810

Coaching	Staff
Head Coach	Jim Flanery
Alma Mater/Year	Creighton/1987
Record at School (Yrs)	24-9 (1)
Career Record (Yrs)	24-9 (1)
WBB Office Phone	515-294-3436
Best Time to Contact Co	oachMornings
Assistant Coaches	.Jennifer Guilland
	Holly Borchers
	Jarrod Olson
Athletic Trainer	Jen Nohl

Sports Information		
WBB SID	Rob Simms	
Home Phone		
E-mail	.rsimms@creighton.edu	
Office Phone		
Fax		
Press Row Phone	402-444-3208	
Web Address	.www.gocreighton.com	
Mailing Address		
	250 California Plaza	
	Omaha, NE 68178	

Team Information		
2001-02 Record24-9		
2001-02 Conference Record 13-5/T-1st		
Starters Returning/Lost3-2		
Letterwinners Returning/Lost12-4		

Nov. 1	South Dakota (ex)
Nov. 9	Nebraska-Kearney (ex)
Nov. 21	at Northwestern
Nov. 23	at UMKC
Nov. 29	vs. Auburn !
Nov. 30	vs. Stephen F. Austin/Duke
Dec. 4	at Minnesota
Dec. 7	Michigan
Dec. 14	at Kansas State
Dec. 21	at Nebraska
Dec. 28	at lowa
Jan. 3	at Evansville*
Jan. 5	at Southern Illinois*
Jan. 8	Indiana State*
Jan. 10	Illinois State*
Jan. 17	at SMS*
Jan. 19	at Wichita State*
Jan. 22	Bradley*
Jan. 25	UNI*
Jan. 31	Drake*
Feb. 6	at Illinois State*
Feb. 8	at Indiana State*
Feb. 13	Wichita State*
Feb. 15	SMS*
Feb. 20	at UNI*
Feb. 22	at Bradley*
Feb. 29	at Drake*
Mar. 4	Evansville*
Mar. 6	Southern Illinois*
Mar. 11-13	Missouri Valley Conference
	Tournament, Springfield, MO
! Duke Tour	nament, Durham, NC

* Missouri Valley Conference Game

General Information	
General Information  Location Carbondale, IL 62901 Founded 1869 Enrollment 21,598 Nickname Salukis School Colors Maroon and White Home Court SIU Arena Capacity 10,014 Conference Missouri Valley President Dr. James Walker Athletics Director Paul Kowalczyk Ticket Office Phone TBA	
Coaching Staff  Head Coach	
Sports Information           WBB SID         Jeff Honza           Home Phone         618-447-8882           E-mail         honz@siu.edu           Office Phone         618-453-5470           Fax         618-453-2648           Press Row Phone         618-453-7600           Mailing Address         Room 118, Lingle Hall	

Team Information
2002-03 Record
2002-03 Conference Record3-15/10th

2	003-04 Schedule
Nov. 9	St. Louis Goldstar (ex)
Nov. 14	NWBL (ex)
Nov. 21	at Southeast Missouri State
Nov. 24	at Middle Tennessee State
Nov.28	vs. Long Island %
Nov. 29	vs. UAB/Arkansas State %
Dec. 3	at Tennessee Tech
Dec. 14	DePaul
Dec. 16	Southern Mississippi
Dec. 20	Northwestern
Dec.29	at Saint Louis
Jan. 3	Drake*
Jan. 5	Creighton*
Jan. 10	Evansville*
Jan. 16	Indiana State*
Jan. 18	at Illinois State*
Jan. 22	Wichita State*
Jan. 24	SMS*
Jan. 29	at UNI*
Jan. 31	at Bradley*
Feb. 7	at Evansville*
Feb. 12	Indiana State*
Feb. 14	Illinois State*
Feb. 19	at Wichita State*
Feb. 21	at SMS*
Feb. 25	Bradley*
Nov. 29	UNI*
Mar. 4	at Drake*
Mar. 6	at Creighton
Mar. 11-13	Missouri Valley Conference
	Tournament, Springfield, MO
	d Classic, Long Island, NY
* Miccouri	Valley Conference Game

* Missouri Valley Conference Game

# MVC Opponents/Series Records

# Evansville

January 31, 2004 • 3:05 p.m.

Cedar Falls, IA . West Gym

February 27, 2004 • 7:00 p.m.

at Evansville, IN . Roberts Stadium

#### Series History:

UNI leads 10-9 at Evansville: NIU leads 5-4 at Cedar Falls: UNI leads 6-3 at Neutral Site: Evansville leads 1-0



### TRICIA CULLOP

**Head Coach** 

General Information	ı
LocationEvansville, IN 47722	
Founded1854	
Enrollment2,237	
NicknamePurple Aces	
School Colors Purple, Orange and White	
Home CourtRoberts Stadium	
Capacity11,600	
ConferenceMissouri Valley	
PresidentDr. Stephen Jennings	
Athletics DirectorBill McGillis	
Ticket Office Phone812-479-2237	

Coaching	g Staff
Head Coach	Tricia Cullop
Alma Mater/Year	Purdue/1993
Record at School (Yrs).	39-46 (4)
Career Record (Yrs)	39-46 (4)
WBB Office Phone	812-479-2289
Best Time to Contact C	oachMornings
Assistant Coaches	Greg Duke
	Stacy Frese-Huber
	Sara Weaver
Athletic Trainer	Danelle Smith

Sports In	iformation
WBB SID	Tom Benson
Home Phone	812-425-8715
E-mail	tb39@evansville.edu
Office Phone	812-488-1152
Fax	812-479-2090
Press Row Phone	812-479-2001
Web Addresswv	vw.gopurpleaces.com
Mailing Address	
	.1800 Lincoln Avenue
	Evansville IN 47722

leam Information	on
2002-03 Record	11-16
2001-02 Conference Record	5-13/T-8th
Starters Returning/Lost	4/1
Letterwinners Returning/Lost.	8/5

2003-04 Schedule			
Nov. 17	Ohio Basketball Legends!		
Nov. 24	Louisville		
Nov. 26	at Austin Peay		
Dec. 1	at IUPUI		
Dec. 4	Kentucky		
Dec. 7	vs. Colorado%		
Dec. 8	vs. Penn/California%		
Dec. 11	Butler		
Dec. 15	Tennessee-Martin		
Dec. 21	Tennessee Tech		
Jan. 3	Wichita State*		
Jan. 5	SMS*		
Jan. 11	Southern Illinois*		
Jan. 16	at Drake*		
Jan. 18	at Creighton*		
Jan. 22	Indiana State*		
Jan. 25	Illinois State*		
Jan. 31	at UNI*		
Feb. 2	at Bradley*		
Feb. 10	at Southern Illinois*		
Feb. 14	Creighton*		
Feb. 16	Drake*		
Feb. 20	at Illinois State*		
Feb. 22	at Indiana State*		
Feb. 27	UNI*		
Mar. 1	Bradley*		
Mar. 6	at Wichita State*		
Mar. 8	at SMS*		
Mar. 13-15	Missouri Valley Conference		
	Tournament, Springfield, MO		
	Tribune Classic, Oakland, CA		
*Missouri \	alley Conference Game		

			0000.04	74.04	14/
	Bradley	103	2000-01	71-61	W
	eads 28-			@64-78	L
1983-84	@55-104	L	2001-02	@51-59	L
	76-77	L		65-76	L
1984-85	70-99	L	2002-03	@65-86	L
	@74-87	L		63-55	W
1985-86	@63-75	L			
	75-98	L		Drake	
1986-87	@68-86	L	(DU	leads 44-7	<u>")</u>
	82-90	L	1975-76	84-39	W
1987-88	87-79	W	1976-77	@54-76	L
1007 00	@72-98	Ĺ	1977-78	@44-77	L
1988-89	@57-60	Ĺ		45-66	L
1900-09				@67-93	Ĺ
	76-62	W	1978-79	58-77	Ĺ
1989-90	62-68	L	13/0-/3	@60-92	Ĺ
	@68-88	L			
1990-91	@60-75	L		@43-107	L
	50-90	L	1979-80	@53-77	L
1991-92	@75-87	L	1980-81	@63-91	L
	78-81	L	1983-84	@41-85	L
1992-93	@73-79	Ĺ		68-88	L
1332 30	87-75	W	1984-85	80-79	W
4000.04				@81-114	L
1993-94	@73-89	L	1985-86	76-86	Ĺ
	53-73	L	1303-00	@60-97	Ī
1994-95	@48-87	L	1000.07		_
	56-72	L	1986-87	64-61	W
1995-96	63-75	L		@61-90	L
	@87-82	W	1987-88	@53-77	L
1996-97	@65-69	L		52-67	L
	51-58	Ĺ	1988-89	@72-108	L
1997-98	89-71	W		61-70	L
1337-30			1989-90	69-77	1
4000.00	@57-60	L	1000 00	@56-60 OT	Ĺ
1998-99	@66-55	W	1990-91	@66-81	Ĺ
	68-61	W	1330-31		-
1999-00	70-59	W	1001.00	47-68	L
	@71-57	W	1991-92	58-72	L
2000-01	80-52	W		59-69	L
	@65-70	L	1992-93	@106-112	L
2001-02	70-68 OT	W		71-76 OT	L
2001 02	@52-68	Ĺ	1993-94	50-80	L
2002-03	80-64	W		@64-80	L
2002-03			1994-95	@61-88	L
	@72-76	L	1004 00	62-81	Ĺ
	(n) 72-62	W	1995-96	91-88	W
			1333-30		
COLL	reighton	03	4000.07	@67-77	L
	leads 20	-8)	1996-97	@74-90	L
1986-87	75-82	L		73-78	L
1987-88	@72-113	L	1997-98	@79-99	L
1989-90	107-80	W		58-89	L
1990-91	@58-93	L	1998-99	84-73	W
1991-92	61-87	L		@69-81	L
1992-93	66-90	L	1999-00	@69-78	L
	@41-76	L		46-87	L
	@73-86	L		(n)65-80	L
1993-94	68-81	L	2000-01	65-75 OT	Ĺ
1000 01	@62-91	Ĺ	2000 01	@69-91	Ĺ
1994-95		Ĺ	2001 02		
1994-95	62-83		2001-02	@81-66	W
	@68-83	L		58-70	L
1995-96	@67-73	L	2002-03	@65-86	L
	78-76	W		53-50	W
1996-97	@68-73	L			
	75-71	W			
1997-98	@66-82	L			
	78-72	W			
1998-99	64-59	W			
	@66-55	W			
1999-00	72-78	L			
1333-00	/Z-/0 @E0 CC	L			



# Series Records

		-51		
		ransville leads 10-	9)	
_	1994-95	@59-69	L	
		62-68	L	
	1995-96	78-60	W	
		@79-77 OT	W	
	1996-97	76-64	W	
		@61-58	W	
	1997-98	80-69	W	
		@63-60	W	
	1998-99	58-54	W	
		@57-60	L	
	1999-00	@63-75	L	
		52-58	L	
	2000-01	72-68	W	
		@55-80	L	
	2001-02	69-73 OT	L	
		@75-86	L	
		(n)68-70	L	
	2002-03	74-55	W	
		@72-62	W	

1992-93	@b/-/2	L
	66-67	L
1993-94	@59-67	L
	82-78 OT	W
1994-95	63-56	W
	@51-77	L
1995-96	@65-76	L
	69-75	L
1996-97	@61-71	L
	66-68	L
1997-98	@70-83	L
	78-68	W
1998-99	65-49	W
	@61-74	L
1999-00	72-53	W
	@73-53	W
2000-01	@76-65	W
	80-76	W
2001-02	53-44	W
	71-57	W
2002-03	69-55	W
	@71-59	W

1983-84

1984-85

1985-86

1986-87

@49-70

@71-83 58-62

72-73

84-78

@50-85

L

W

CUNI	lowa leads 11-	.9)
1968-69	@50-48	W
1969-70	57-50	W
	@50-52	L
1970-71	@58-46	W
	36-48	L
1971-72	57-45	W
	@44-41	W
1972-73	@41-33	W
	64-30	W
1973-74	@65-53	W
	85-46	W
	(n)60-45	W
1974-75	83-39	W
1977-78	@54-74	L
1978-79	@61-106	L
	50-95	L
1981-82	68-74	L
1982-83	@65-66	L
	62-71	L
2002-03	@68-98	L

	1994-95 1995-96 1999-00 2000-01 2002-03	@82-62 68-47 @73-56 79-60 @74-66	W W W W
1		chita Stat leads 25	
	1983-84	57-100	L

	972 02
	Fairfield
First	Meeting

	Hawaii
First	Meeting

	Н	ous	on	
CHI	II I	ead	s 1	-01

(HU	l leads 1-0	D)
002-03	@ 74-92	L

IIIInois-Unicago		ıgo 💮	
(UNI	leads 7-	4)	
1982-83	91-72	W	
	@65-54	W	
1983-84	@44-74	L	
1984-85	65-84	L	
1986-87	95-84	W	
1987-88	73-55	W	
1988-89	65-55	W	
1990-91	64-66	L	
1991-92	60-62	L	
1997-98	@87-65	W	
1998-99	81-52	W	

Illin	ois-Chica	igo		@70-81	L
	l leads 7-		1987-88	72-85	L
982-83	91-72	W		@80-85	L
	@65-54	W	1988-89	67-72	L
983-84	@44-74	L		@67-75	L
84-85	65-84	L	1989-90	@68-81	L
986-87	95-84	W		69-67	W
987-88	73-55	W	1990-91	71-64	W
988-89	65-55	W		@76-97	L
990-91	64-66	L	1991-92	53-58	L
991-92	60-62	L		@40-80	L
997-98	@87-65	W	1992-93	74-69	W
998-99	81-52	W		@78-59	W
			1993-94	@50-70	L
	nois Stat			63-77	L
	leads 29-	W	1994-95	54-70	L
976-77	(n)70-55			@59-79	L
977-78	@50-91	L	1995-96	@70-86	L
983-84	60-80 @42-75	L		76-67	W
004.05		L	1996-97	@61-60	W
984-85	@65-99	L		67-61	W
005.00	68-98	L	1997-98	@72-64	W
985-86	64-86	L		60-67 OT	L
000 07	@62-83	L	1998-99	58-63	L
986-87	65-81	L		@75-66	W
007.00	@59-79	L		(n)58-61 OT	L
987-88	72-86	L	1999-00	77-62	W
200 00	@67-89	L		@69-66	W
988-89	68-93	L	2000-01	@64-49	W
200 00	@65-83	L		62-55	W
989-90	@68-82	L	2001-02	67-61	W
	58-81	L		@65-70	L
990-91	66-72	L	2002-03	88-90	L
204.00	@63-80	L		@73-101	Ĺ
991-92	59-79	L			_
	@54-75	L			

	02 / 1	-
2002-03	@68-98	L
la	wa State	
(ISU	leads 23	
1973-74	73-38	W
1974-75	@51-72	L
	(n)73-68	W
1975-76	77-50	W
1976-77	@65-81	L
	(n)73-82	L
1977-78	71-82	L
	(n)52-87	L
1978-79	68-88	L
	@64-88	L
	(n)51-95	L
1979-80	57-80	L
1982-83	@66-77	L
1983-84	73-65	W
1984-85	@60-97	L
1985-86	70-84	L
1986-87	@41-76	L
1987-88	66-88	L
1989-90	@52-76	L
1990-91	56-67	L
1991-92	@46-64	L
1992-93	68-50	W
1995-96	@66-96	L
1996-97	74-73	W
1997-98	@60-77	L
1998-99	73-80	L
1999-00	@54-98	L
2000-01	73-97	L
2001-02	@55-95	L
2002-03	65-58	W
Sout	thern Illin	nois .
COLL	L 1 - 0 T	10)

1990-97	00-71	Ŀ
	@75-84	L
1997-98	68-54	W
	@61-47	W
1998-99	@75-47	W
	65-51	W
1999-00	@57-49	W
	71-57	W
2000-01	@83-74	W
	75-55	W
2001-02	79-42	W
	@55-63	L
2002-03	83-53	W
	@74-69	W
(CMC	SMS leads 36	(0.3
1990-91	@43-87	
1330-31	47-74	Ĺ
1991-92	44-89	Ĺ
1991-92		Ĺ
1002.00	@45-86	L
1992-93	63-84	_
1002.04	@54-84	L L
1993-94	46-80	
1004.05	@55-87	L
1994-95	46-80	L
1005.00	@55-87	L
1995-96	64-83	L
	@63-75	L
1000 07	(n)67-83	L
1996-97	64-80	L
1007.00	@58-66	L
1997-98	@59-94	L
	66-73	L
1000.00	@58-82	L
1998-99	@67-80	L
1000.00	53-69	L
1999-00	@41-59	L W
2000 01	75-67	
2000-01	@41-59	L W
2001.00	75-67	
2001-02	@55-56	L
2002.00	79-62	W
2002-03	@51-90	L
	91-81	W

First Meeting

1993-94 69-62

W

59-79

48-74 @40-82

@59-67 60-59

62-86 @68-92

@61-75 75-64

@53-63 64-78

59-83 @54-84

68-71

@59-78 61-75

1989-90

1990-91

1991-92

1992-93

1993-94

1994-95

1995-96

1996-97

(WSU	leads 25-	-17)	
1983-84	57-100	L	
	@59-88	L	
1984-85	75-89	L	
	@56-55	W	
1985-86	@61-78	L	
	57-88	L	
1986-87	72-95	L	
	@55-75	L	
1987-88	@54-103	L	
	80-58	W	
1988-89	84-77	W	
	@83-78	W	
1989-90	68-83	L	
	@67-68	L	
1990-91	@65-57	W	
	68-56	W	
1991-92	71-82	L	
	@70-86	L	
1992-93	75-69	W	
	@52-87	L	
1993-94	69-86	L	
	@59-67	L	
1994-95	69-86	L	
	@50-78	L	
1995-96	62-68	L	
	@76-82	L	
1996-97	64-80	L	
	@72-79	L	
1997-98	67-85	L	
	@67-69	L	
1998-99	@56-53	W	
	71-54	W	
1999-00	@47-60	L	
	83-80 OT	W	
	(n) 62-50	W	
2000-01	@70-52	W	
	58-49	W	
	(n)78-67	W	
2001-02	@81-73	W	
	87-74	W	
2002-03	@78-64	W	
	77-58	W	
Wisc	Milwau	kee	
	I leads 6-		
1981-82	(n)80-55	W	

13/0-//	(11)/0-00	VV
1977-78	@50-91	L
1983-84	60-80	L
	@42-75	L
1984-85	@65-99	L
	68-98	L
1985-86	64-86	L
	@62-83	L
1986-87	65-81	L
	@59-79	L
1987-88	72-86	L
	@67-89	L
1988-89	68-93	L
	@65-83	L
1989-90	@68-82	L
	58-81	L
1990-91	66-72	L
	@63-80	L
1991-92	59-79	L

	hern Illin leads 27-	
1983-84	@47-79	L
	37-83	L
1984-85	@51-53	L
	57-68	L
1985-86	47-84	L
	@40-69	L
1986-87	@65-98	L
	64-87	L
1987-88	@39-71	L
	58-60 OT	L
1988-89	@43-56	L

	Milwau I leads 6:	
1981-82	(n)80-55	W
	@71-61	W
1982-83	81-80	W
1990-91	68-64	W
1991-92	@66-78	L
1994-95	67-47	W
1996-97	@78-60	W

(UW leads 3-0)		
1981-82	(n)72-79	L
1990-91	@48-67	L
1992-93	52-62	L

# 003-2004 UNI Panthers Roster

































