University of Northern Iowa UNI ScholarWorks

Athletics Media Guides

Athletics

2003

# 2003 UNI Panther Football

University of Northern Iowa

Let us know how access to this document benefits you

Copyright ©2003 Athletics, University of Northern Iowa Follow this and additional works at: https://scholarworks.uni.edu/amg

Part of the Higher Education Commons

# **Recommended Citation**

University of Northern Iowa, "2003 UNI Panther Football" (2003). *Athletics Media Guides*. 295. https://scholarworks.uni.edu/amg/295

This Book is brought to you for free and open access by the Athletics at UNI ScholarWorks. It has been accepted for inclusion in Athletics Media Guides by an authorized administrator of UNI ScholarWorks. For more information, please contact scholarworks@uni.edu.

Offensive Materials Statement: Materials located in UNI ScholarWorks come from a broad range of sources and time periods. Some of these materials may contain offensive stereotypes, ideas, visuals, or language.

# UNIVERSITY OF NORTHERN IOWA







# Serine Time





# 2003 PANTHER FOOTBALL

# UNI Football...One of I-AA's Best

Center Brad Meester became UNI's highest pick in the NFL draft when he was selected by the Jacksonville Jaguars in the second round, the 60th pick overall, in 2000.

# **Consider these facts:**

- The two highest Gateway Conference NFL picks played at UNI.
- UNI had 11 players active in the professional ranks at press time, including seven in the NFL, one of which is St. Louis Rams' quarterback Kurt Warner.
- A Gateway Conference member has reached the 1-AA playoff semifinals in six of the past seven years and 10 times overall. UNI has five of those appearances.
- The Gateway has posted 23 wins against 1-A teams UNI has won eight of those games. UNI is 8-11 against 1-A teams since 1985, including five against Big Eight Conference foes.
- UNI is 83-31 (.728) against Gateway Conference opponents, leading the league in wins.
- UNI has won 10 conference titles in 18 seasons.
- The Panthers had five players honored by the Gateway Conference for academics in 2002.





- 1996, 1999 & 2000 Walter Payton Award finalists.
- 1999 & 2001 Buck Buchanan Award finalists.
- UNI boasts the league's top two career reception leaders, the league's top three career receiving yards leaders, and three of the top four career TD reception leaders.
- UNI boasts the league's career leader in TD passes and passing yardage.
- UNI has the NCAA 1-AA's second-leading career receiver in yards.
- UNI has made 10 1-AA playoff appearances, five semi-final appearances.
- UNI has a 133-34-1 (.795) overall mark at home in the Dome.
- Best home field winning percentage in the Gateway at 43-10.
- · League's first no. 1 national ranking in 1992.
- League-record 96 consecutive poll appearances from 1990-97. Since joining the Gateway, UNI has been ranked for 174 weeks, by far the conference's best.
- UNI boasts five Gateway Offensive Players of the Year, six Defensive Players of the Year, eight Coaches of the Year.
- Forty-eight Associated Press all-Americans since 1985.

Placekicker Mackenzie Hoambrecker led the nation in field goals and twice kicked five three-pointers in a game in 2002.



# 2003 Panther Football

# **2003 UNI FOOTBALL SCHEDULE**

DATE	OPPONENT	LOCATION	TIME
Aug. 30	Iowa State	Ames, IA	6:00 p.m.
Sept. 6	NORTHERN MICHIGAN	Cedar Falls, IA	4:05 p.m.
Sept. 18	Stephen F. Austin (Fox Sports Net)	Nacogdoches, TX	6:30 p.m.
Sept. 27	NORTHWESTERN STATE	Cedar Falls, IA	4:05 p.m.
	(Family Day)		
Oct. 4	Illinois State*	Normal, IL	1:30 p.m.
Oct. 11	<b>INDIANA STATE*</b>	Cedar Falls, IA	4:05 p.m.
	(Homecoming)	*	
Oct. 18	Southwest Missouri State*	Springfield, MO	1:30 p.m.
Oct. 25	Western Illinois*	Macomb, IL	1:05 p.m.
	(Gateway TV)		
Nov. 1	YOUNGSTOWN STATE*	Cedar Falls, IA	4:05 p.m.
Nov. 8	Western Kentucky*	Bowling Green, KY	4:00 p.m.
Nov. 15	SOUTHERN ILLINOIS*	Cedar Falls, IA	5:05 p.m.
*Gateway Foot	ball Conference Game/All Times Central	and Subject to Change)	

# **COVERING THE PANTHERS**

Quick Facts
Media Information4
Travel Schedule4
Media Outlets5
Gateway Football Conference6
Gateway Composite Schedule7
Cedar Falls8

# THIS IS UNI

UNI
Administration11
Traditions
Academic Support13
Strength & Conditioning14
Sports Medicine15
The UNI-Dome
Facilities

# **PREVIEWING 2003**

Personnel Analysis
Depth Chart
Rosters
Outlook
Notes

# **UNI STAFF**

Mark Farley, Head Coach	.32-34
Bill Salmon, Assoc. Head Coach	35
D.J. Vokolek, Asst. Head Coach	36
Rob Bolks, Def. Secondary	.36-37
Bill Inge, Linebackers	38

# **UNI PLAYERS**

<b>Player Biographies</b>									.44-57
2003 Recruits									.57-58

# THE OPPONENTS

lowa State
Northern Michigan
Stephen F. Austin61
Northwestern State
Illinois State62
Indiana State
Southwest Missouri State63
Western Illinois63
Youngstown State64
Western Kentucky64
Southern Illinois65
Scores vs. 2003 Opponents65
All-Time Opponent Records

# 2002 REVIEW

Results, Statistics	3
Game-by-Game Statistics72-7	3
Gateway Football Statistics74-7	7
Gateway Honors7	8
2002 Recaps	
The Last Time it Happened8	2

# THE HISTORY

Individual Records	84-85
Team Records	
Scoring Records	
Attendance Records	
Homecoming Results	
2003 Playoffs/1-AA History	
Playoff/Bowl Records	
Annual Leaders	90-96
Gateway Openers	
Annual Yardage	
1-AA Annual Leaders	98-99
Miscellaneous Records	100 -
Gateway Players of Week	
Academic All-Conference	101
All-Time All-Conference	102-103
Captains	
Hall of Fame Inductees	
All-Americans	
In the Pros	106-107
Playoff Appearances	108-110
1-AA National Polls	111-112
Season Openers	
All-Time Lettermen	113-114
Coaching History	
Year-by-Year Results	116-121
UNI MVPs	
Miscellaneous Gateway Facts .	

# CREDITS

The 2003 UNI Football Media Guide is a production of the UNI Athletics Media Relations Office. **Editor and Design Consulting:** Nancy Justis. **Design:** UNI Office of Marketing and Public Relations. **Photography:** UNI Office of Marketing

and Public Relations. **Front cover design:** Mathis Earnest & Vandeventer of Cedar Falls, IA. **Printing:** Cedar Graphics, Cedar Rapids, IA



The 2002 UNI Football Media Guide was judged second in the nation-1-AA Division by CoSIDA (College Sports Information Directors of America).

NCAA 1-AA PLAYOFFS 85 87 90 91 92 93 94 95 96 01

### Panther Quick Fac 2003

# **GENERAL INFORMATION**

Location:	Cedar Falls, IA 50614
Founded:	
Enrollment:	
Nickname:	Panthers
	Purple and Old Gold (Purple 2617/Gold 7406
	Incoated), 124(coated), 123 (four-color build)
	UNI-Dome
Capacity:	
Surface:	Artificial
UNI-Dome Record:	
NCAA Affiliation:	NCAA Division 1-AA
Conference:	Gateway Football (18th season)
All-Time Gateway	

# **GENERAL PERSONNEL**

President	Dr. Robert Koob (UNI '62)
NCAA Faculty RepresentativeDr	Anne Woodrick (Mich. '74)
Director of Athletics	Rick Hartzell (UNI '74)
Senior Associate A.D./Business Services	Julie Bright
Associate A.DInternal Operations	Justin Sell
Associate A.DAdministration & Students	Dr. Sandra Williamson
Assistant A.D./ Development	Steve Gearhart
Ticket Manager	
Compliance/Life Skills Coord.	Colleen Heimstead
Marketing & Promotions Dir.	Leon Costello
Athletic Development Coord.	Kelly Bockenstedt
UNI-Dome Facilities Coord.	
Head Trainer	Donald Bishop
Strength & Conditioning	Michael Daugherty
Equipment Manager	Steve Nurse

# **FOOTBALL STAFF**

**UNI-Dome NE Upper** Cedar Falls, IA 50614-0311

# Head Football Coach

Mark Farley (UNI '86) Record 16-9 (2 years)

Phone	319-273-5674
Fax	319-273-2357
Email	mark.farley@uni.edu

# **Assistant Coaches**

Bill Salmon (UNI '76)Assoc. Head (	Coach/Offensive Coord./WRs
D.J. Vokolek (Nebraska-Kearney '92)	Asst. Head Coach/LBs
Rob Bolks (Iowa State '74)Recrui	
William Inge (Iowa '97)Defensiv	
Ron Landphair (Iowa State '97)	Running Backs
Rick Nelson (UNI '84)	
Mario Verduzco (San Jose State '88)	
Mark Moothart (UNI-Graduate Asst.)	
Lori Clark-Fuller	


# **UNI ATHLETICS MEDIA RELATIONS**

Mailing Address	.UNI-Dome NW Upper
	Cedar Falls, IA 50614-0314
Phone	.319-273-3100
Fax	.319-273-3602
Press Box	.273-6311
Web Site	.www.unipanthers.com

M

## **Nancy Justis**

ledia Relations DirInterr	nal/FB Contact
Email	nancy.justis@uni.edu
Office Phone	319-273-6354
Office Fax	319-273-3602
Home Phone	319-277-3631
Cell Phone	319-240-7733



Dir. of Design & Information Management Email .....jill.gansemer@uni.edu Office Phone ..... 319-273-5455 Home Phone ..... 319-287-8007



### **Josh Lehman**

Media Relations Dir.-External Email .....TBA Home Phone ......TBA

# FOOTBALL QUICK FACTS

FUUTBALL QUICK FACTS	
2002 Season Record	5-6 Overall 2-5 Gateway Football Conference (T6th)
All - Time Record	930-538-47 (Since 1895)
NCAA 1-AA Playoff Appearances	10 (1985-1987-1990-1991- 1992-1993-1994-1995 1996-2001)
NCAA 1-AA Semifinal Appearances	5 (1985-1987-1992-1996-2001)
Basic Offense/Defense	Multiple/4-3
Letterwinners Returning/Lost	31/25
Starters Returning/Lost	10/13

# **IMPORTANT DATES**

Gateway Football Conference Media DayJuly	y 31
Players ReportAu	g. 5
UNI Media DayAu	g. 7
First Day in PadsAug	. 11
Classes Begin	. 25

# **UNIPANTHERS.COM**



### **INTERVIEW POLICIES**

The UNI Athletics Media Relations Office and the football coaching staff are eager to assist the media with player and coach interview requests. To help in this endeavor, it is asked that the media contact the Media Relations Office for all player and coach interviews. Players and coaches may be interviewed prior to or directly after practice during the season, but **requests must be made through the Media Relations Office ahead of time.** Phone 319-273-6354.

Coach Mark Farley or one of his assistants also will be available at the weekly Press Luncheons held each Monday in the back room of Pepper's Grill and Sports Pub in Cedar Falls. Farley also is available by phone between 11 a.m. and 12 noon weekdays. Phone 319-273-5674.

### PRESS CREDENTIALS/PARKING

All requests for credentials should be made at least **three days in advance.** Credentials are left at the Northwest Entrance Will Call window of the UNI-Dome. Passes are not mailed. Only working press will be assigned seats in the press box. Those media representatives wishing to purchase tickets are urged to contact the UNI-Dome Ticket Office (319-273-DOME).

Parking is available in the Wellness Recreation Center lot located north of the UNI-Dome. Credentialed names will be left with the parking attendant. A parking pass is not required.

### PRESS BOX

UNI's working facilities are located on the east side of the UNI-Dome. Access is available at either the north or south end staircases. The press box is reserved for **credentialed** sportswriters, radio personnel, statisticians, team filmers, and home and visiting coaching staff. Scoreboard and public address personnel also are housed in the press box.

### **VISITING RADIO**

**Permission to broadcast** must be secured at least two weeks in advance from the Athletics Media Relations Director at 319-273-6354. UNI operates a reciprocal "trade-out" system for opponents' lines. Each station will be allocated up to three seats and passes. The broadcast space is located at the south end of the press box. Only one visiting station or network (designated by the visiting team) will be granted broadcast space. The visiting station's line number is 319-273-6491.

### PHOTOGRAPHERS

Working space for **television film crews** is limited. Cameras for working crews should be set up on the platform in the stands located just below the press box, while **team cameras** may be set up in the middle photo bay area in the press box.

### **PROFESSIONAL SCOUTS**

Professional scouts will be accommodated in the press box as space permits during regular-season games only. Each professional club requiring space should contact the Athletics Media Relations Office at least three days in advance for credentials. Credentials are not mailed, but will be left at the Northwest Entrance Will Call Window of the UNI-Dome.

### PRESS BOX SERVICES

Game programs, flip cards, complete statistics, and pre-game notes are provided at each Panther game. Two telephones are available post-game in the press box working area, but it is advised that media bring their own telephone sets if needed since numerous lines are available. A light meal will be served at halftime.

### **POST-GAME INTERVIEWS**

Following the 10-minute cooling off period, Coach Mark Farley and requested players will meet the media in the Panther Room, located at the northeast corner of the arena, concourse-level. The UNI locker room is open following the 10-minute cooling off period. Every effort is made to have the visiting head coach available for interviews in the Panther Room following Coach Farley. Final post-game arrangements can be made with the visiting sports information director and those arrangements will be forwarded to working media.

### PRESS LUNCHEONS

UNI head coach Mark Farley or one of his staff will be in attendance at the weekly Press Luncheons held each Monday at 12 noon in the back room of Peppers Grill and Sports Pub on 18th Street in Cedar Falls. The Press Luncheons are open to the public.

The UNI-Dome Press Box is one of the best facilities at the 1-AA level and may accommodate over 100 working journalists.

### **GATEWAY TELECONFERENCES**

Media Information

The Gateway Football Conference will host a league-wide teleconference each Wednesday with each team's head coach participating, beginning September 3. To participate, call 913-981-5509. This is for media only. Each call is recorded. To obtain a playback or a copy of the weekly teleconference tape, contact Mike Kern at the Gateway Conference Office. The schedule follows:

Denver Johnson, Illinois State	10:05
Tim McGuire, Indiana State	10:10
Mark Farley, UNI	10:15
Jerry Kill, Southern Illinois	10:20
Randy Ball, Southwest Missouri State	10:25
Don Patterson, Western Illinois	10:30
David Elson, Western Kentucky	10:35
Jon Heacock, Youngstown State	10:40

# **2003 TRAVEL PLANS**

### Aug. 30 at Iowa State 6 p.m.

Leave Cedar Falls on charter bus Saturday afternoon. Return immediately following game.

# Sept. 18 at Stephen F. Austin 6:30 p.m.

Leave Waterloo on charter air Thursday morning...Day rooms at Firdonia Motel (936-564-1234). Return immediately following game.

### Oct. 4 at Illinois State 1:30 p.m.

Leave Cedar Falls on charter bus Friday afternoon. Lodging at Radisson Hotel (309-664-6446). Return Saturday immediately following game.

Oct. 18 at SW Missouri State 1:30 p.m. Leave Waterloo on charter air Saturday morning. Return immediately following game.

### Oct. 25 at Western Illinois 1:05 p.m.

Leave Cedar Falls on charter bus Friday afternoon. Lodging at Days Inn (309-833-5511). Return immediately following game.

## Nov. 8 at Western Kentucky 4:30 p.m.

Leave Waterloo at 12:30 p.m. on charter air. Return immediately following game.



2003 PANTHER FOOTBALL

# Media Information

### WIRE SERVICE

Associated Press: Chuck Schoffner, P.O. Box 1741, Des Moines, IA 50306...1-800-453-2113, 515-243-3281, Fax 515-243-1550...Email: cschoffner@ap.org

### PRINT

Cedar Rapids Gazette: J.R. Ogden, Sports Editor, 500 3rd Ave. S.E., Cedar Rapids, IA 52401...319-398-8257, 1-800-397-8258, Fax 319-398-5846...Email: gazsport@fyiowa.com

Des Moines Register: Randy Brubaker, Sports Editor, P.O. Box 957, Des Moines, IA 50304...1-800-532-1455 (IA Only), 1-800-247-5346 (Out of state), Fax 515-286-2504...Email: brubakerr@news.dmreg.com

Northern Iowan: Sports Editor, University of Northern Iowa, Cedar Falls, IA 50614...319-273-2157, Fax 319-273-5931

Quad City Times: Brian Kollars, Sports Editor, P.O. Box 3828, 124 E. 2nd St., Davenport, IA 52801...319-383-2220, Fax 319-383-2370...Email: sports@gctimes.com

Waterloo Courier: Kevin Evans, Sports Editor, P.O. Box 540, Waterloo, IA 50704...319-291-1466, Fax 319-291-2069...Beat writer Doug Newhoff...Email: dnewhoff@wcfcourier.com

### **TELEVISION**

FOX 28&40 (KFXA Cedar Rapids): Greg Stuart, Production, 605 Boyson Rd., Cedar Rapids, IA 52402...319-393-2800, Fax 319-395-7028...Email: gstuart@fox2840.com

KCCI-TV: Heidi Soliday, Sports Director, P.O. Box 10305, Des Moines, IA 50306...515-247-8811, Fax 515-244-0202...Email: hsoliday@hearst.com KCRG-TV: John Campbell, Sports Director, 2nd Ave. at 5th St. S.E., Cedar Rapids, IA 52401...319-398-8391, Fax 319-368-8505...Email: john.campbell@kcrg.com KGAN-TV: Andy Garman, Sports Director, P.O. Box 3131, Cedar Rapids, IA 52406...319-395-9081...Fax 319-395-0113...Email: agarman@news.kgan.com KWWL-TV: Rick Coleman, Sports Director, KWWL Bldg., 500 E. 4th St., Waterloo, IA 50703...319-291-1246, Fax 319-291-1233...Email: rcoleman@kwwl.com

### PANTHER FOOTBALL ON FOX



UNI football will be wellchronicled on the air-waves, including on television. The Panthers' Stephen F. Austin game on Sept. 18 will be tele-



**Rob Brooks** 

cast live on KFXA-KFXB (FOX 28 & 40) as part of the Gateway Football Conference television package. It also will carry live UNI's game at Western Illinois on Oct. 25. At press time, those were the only games confirmed to be telecast. Fox 28 & 40 will produce Mark Farley's weekly coach's show, which is part preview, part promo and part pep rally. The 12 shows will air each Saturday at 11 a.m., beginning Aug. 30. The TV voice of the Panthers is Rob Brooks..

### RADIOS

**KCNZ:** Mark Simpson, Sports Director, 721 Shirley St., P.O. Box 248, Cedar Falls, IA 50613...319-277-1918, Fax 319-277-5202

KCRR: Elwin Huffman, Sports Director, 501 Sycamore St., Waterloo, IA 50703...319-233-9770, Fax 319-833-4870...Email: elwin.huffman@cumulus.com

**KXEL:** Chris Rueber, Sports Director, 514 Jefferson

St., Waterloo, IA 50701...319-234-2200, Fax 319-354-9504...Email: chris@kxel.com

WMT: Mark Allen, Sports Director, P.O. Box 2147, Cedar Rapids, IA 52406...319-395-0533, Fax 319-393-0918...Email: markallen@clearchannel.com

### **MISCELLANEOUS**

Gateway Football Conference: Mike Kern, Assistant Commissioner, 1818 Chouteau Ave., St. Louis, MO 63103...314-421-2268; FAX 314-421-3505; Scoreboard 314-569-5636...Email: kern@mvc.org UNI Media Relations: Nancy Justis, Director, UNI-Dome NW Upper, Cedar Falls, IA 50614-0314...319-273-6354; FAX 319-273-3602...Email: nancy.justis@uni.edu

Scott Peterson, Color Analyst: 2306 Ashland Ave., Cedar Falls, IA 50613

Gary Rima, Play-by-Play: 1325 1st St. S.E., Oelwein, IA 50662...319-283-3994, Fax 319-232-0700

# **LOCAL LODGINGS**

AmericInn Cedar Falls, 5818 Nordic Dr., Cedar Falls, IA 50613...319-277-6166

Best Western Starlite Village, 214 Washington, Waterloo, IA 50701...1-800-903-0009

Country Inn & Suites, 2910 S. Main St., Cedar Falls, IA 50613...319-268-1800

Heartland Inn, 1809 La Porte Rd., Waterloo, IA 50702...319-235-4461

Holiday Inn Express, 2141 La Porte Rd., Waterloo, IA 50702...319-233-9191

Holiday Inn-University Plaza, 5826 University Ave., Cedar Falls, IA 50613...319-277-2230

Ramada Inn-Waterloo, 4th & Commercial, Waterloo, IA 50701...319-233-7560

Midway Inn, 4117 University Ave., Cedar Falls, IA 50613...319-277-6931

Red Fox Inn-Waverly, Highway 3 West, Waverly, IA 50607...319-353-5330 University Inn, 4711 University Ave., Cedar Falls, IA 50613...319-277-1412

### **CAR RENTALS/TAXIS**

(Waterloo Airport) Avis, 1-800-831-2847, 319-233-1111 Deanoh's Taxi, 319-273-9082 Yellow Cab, 319-234-3535 National, 1-800-227-7368, 319-233-6838

### **UNI-DOME DIRECTIONS**

From the North: Take Highway 218 and proceed south. Turn right on University Avenue. Take University, turn right on Hudson Road, and the UNI-Dome is located on the left.

From the South: Take Interstate 380 North to Highway 20. Take Highway 20 to Hudson Road and turn right. The UNI-Dome is located the on the left. From the East: Take Highway 20 West to Hudson Road and turn right. The UNI-Dome is located on the left.

From the Airport: Take Airport Blvd. To Highway 57 west. Highway 57 west turns into 1st Street. Take 1st Street to Hudson Road and turn left. The UNI-Dome is on the right.

### THE PANTHER SPORTS RADIO NETWORK

The UNI Radio Network found a new home on the air-



ways in 2000. KXEL (1540 AM), a 50,000-watt station in Waterloo, IA, is the Panthers' flagship station. At press time, KRNT (1350 AM Des Moines), KNEI

(103.5 Waukon), K6LO (1300 AM Mason City), and KCZE (95.1 New Hampton) will carry all games live, while selected games will be carried by KLMJ (104.9 Hampton). KXEL, KRNT and KNEI also will carry Coach Mark Farley's call-in show. The games also are available on UNI's web site at www.unipanthers.com. Gary Rima handles the play-by-play, and Scott Peterson is the color analyst.



Northern Iowa Sports Network personalities, analyst Scott Peterson, left, and Gary Rima, play-by-play.



# Cateway Football Conference

As the NCAA celebrated its 25th I-AA championship in 2002, a Gateway member celebrated its second as Western Kentucky rolled through the playoff field with unprecedented wins against the top three seeds, including a 34-14 thrashing of top-ranked McNeese State in the title game in Chattanooga, TN.

Two out of 25 doesn't seem like the Gateway would own braggin' rights. But Gateway members Youngstown State (3) and Southern Illinois (1) own additional titles prior to Gateway membership, meaning six I-AA championship trophies are housed on Gateway campuses, in addition to two (both by YSU) second-place awards. Only four I-AA leagues possess more than a single I-AA championship trophy, and the Gateway Football Conference is among that elite.

All signs point to continued national prominence for a league that enters its 19th season in 2003. In recent years, the Gateway has established itself as a leader among Division I-AA conferences. During the past six years, the league has two national championships (YSU in 1997 and WKU in 2002), and four other semifinal trips. The Gateway's 19-10 playoff mark in that span is better than any other league, and the Gateway has had three teams reach the title game, topped only by the Southern Conference's four championship game appearances since 1997.

Additionally, the Gateway is one of just three conferences (Atlantic-10 and Southern) to send at least 12 teams during the past six tournaments, and the GFC has had two representatives each of the past eight seasons. In addition, the Gateway is the only I-AA conference to have each of its members make the playoffs. As noted, SIU (1983), YSU (four times) and WKU (2002) have earned national titles.

The Gateway's success is not limited to the immediate past. During the decade of the 1990s, current members of the Gateway compiled a 34-19 mark in the I-AA play-offs, bettered only by the Southern Conference, whose members were 37-19 in that decade.

Last year, the league was an impressive 25-13 against non-conference teams, which included a 16-6 record against I-AA teams. Four of those six I-AA losses were against ranked teams, as the Gateway went 5-4 against the Top 25 last year. In addition, co-champ Western Illinois claimed the league's 23rd win against a I-A program as the Leathernecks beat Northern Illinois. Of the league's 13 losses in 2002, seven were to I-A teams.

Team accomplishments have helped solidify the Gateway as a I-AA elite, but individuals at the league's member institutions are the real source of pride within the conference. Last year, three Gateway student-athletes were finalists for the I-AA's top awards.

In addition, WIU's Don Patterson was a finalist for the Eddie Robinson Award, given to the nation's top I-AA football mentor. Patterson was the AFCA Region IV Coach of the Year, and despite not winning the region award, Jack Harbaugh took national AFCA Coach of the Year honors after his Hilltoppers earned the I-AA national crown. Thanks to strong coaching, the Gateway has reached and will maintain its place among the I-AA best.

During the past seven seasons, the Gateway has compiled a 165-107 record in nonconference games. Of the 107 losses, 84 came against ranked I-AA or I-A opponents. Said another way — only 23 times in those 272 games did a Gateway Conference team lose to a non-ranked I-AA team or to a non-I-A team. Notably, the Gateway has posted 41 wins against top-25 I-AA teams in the past six years alone.

Last year, despite tough scheduling, four teams in the Gateway Conference had winning records, matching an all-time high. The Gateway has had four teams with better than .500 records in the same season nine times now, including the past five seasons.

In 1997, YSU grabbed the crowned jewel for the Gateway, as the league had one of its most successful seasons. In addition to claiming the league's first national title, the Penguins finished the year ranked No. 1, marking the first time a league member has held that spot in a season-ending poll. WIU ended the season at No. 6, marking the first time the Gateway ended the year with two teams ranked among the top six. In 1999, the Gateway trumped that, as YSU finished the year No. 2, and Illinois State was No. 3. UNI, too, finished in the top 20 in both the Teamlink.com (17) and Sports Network (15) final polls. Last year, WKU added to the league's national championship trophy case with a 2002 I-AA crown, while both WKU (No. 1) and WIU (No. 5) finished among the nation's top five in the season-ending polls.

On the subject of national polls, the Gateway has had two teams ranked among the top 10 in the same poll 63 times (four times last year), with 62 of the 63 coming post-1996. In 1999, five Gateway teams (ILS, UNI, SIU, WIU, and YSU) were ranked in the same poll for the first time in league history. Prior to the Sept. 20, 1999, poll, the Gateway had never had five teams ranked in the Top 25 during the same week. Additionally, five Gateway teams appeared in the Top-25 rankings of Oct. 14, 2002. That marked only the third time in league history that five Gateway teams were in the Top 25 the same week (Sept. 3, 2001, and Sept. 20, 1999).

Four Gateway teams were in the Top 15 of the ESPN/USA Today Coaches top-25 rankings of Oct. 1, 2001 (YSU-5; WKU-11; WIU-14; and UNI-15). That marked the first time in league history that four league teams were in the Top 15 the same week. Those four schools were each ranked in the Top 15 in the Sports Network and/or ESPN

coaches polls of Oct. 1, Oct. 8, and Oct. 15, giving the league four top-15 teams for three straight weeks. A minimum of four Gateway teams have been ranked in the same Top 25 poll 28 times in league history, including a league-record nine times in 1999.

Certainly, the Gateway will be hard-pressed to continue its non-conference success, particularly because the league schedules tough opponents year after year. For instance, the 2003 schedule features nine I-A teams.

Tough scheduling is not an aberration for the Gateway, as last year five schools had four or more games against top-25 I-AA foes, and all eight league schools played at least three ranked teams, while seven played at least one I-A opponent. WIU's 29-26 win at Northern Illinois was the league's 23rd win against a I-A program.

The original Gateway Conference was founded as a women's athletic organization in August, 1982, following the dissolution of the Association of Intercollegiate Athletics for Women. In September of that year, Patty Viverito was named the first commissioner of the newly founded conference, a position she maintains today. Before moving to its permanent headquarters in St. Louis, the Gateway spent three organizational months on the campus of Eastern Illinois University.

In July of 1992, the 10-team conference disbanded as its women's programs realigned with their men's teams in their respective conferences. The league assumed its new name on July 1, 1992, becoming the Gateway Football Conference, a NCAA I-AA football league comprised of seven Midwest institutions.

The Gateway Conference football division was born on August 21, 1985, when the Gateway Conference President's Council voted to add a I-AA football division for six of its members to the previously all-women's athletics organization. Founding members of the football division were Eastern Illinois, Illinois State, UNI, Southern Illinois, SMS, and Western Illinois.

The creation of the Gateway football division marked the first time in college annals that football was added to a women's conference. In June of 1986, Indiana State became the seventh member of the Gateway Conference.

In the 18 years of the football division, league membership has been stable as only three times since 1986 have there been fluctuations in league membership. Eastern Illinois left the Gateway to join the Ohio Valley Conference in 1996, while Youngstown State joined the Gateway for 1997 to return league membership to its original sevenmember status. League membership reached an all-time high of eight members for the start of the 2001 season with the addition of Western Kentucky.

The Gateway is among eight I-AA conferences that receive automatic bids to the NCAA I-AA Championship. Those other leagues include the Atlantic-10 Conference (formerly the Yankee), the Big Sky Conference, the Mideastern Athletic Conference, the Ohio Valley Conference, the Patriot League, the Southern Conference, and the Southland Football League. The Gateway has had an automatic bid since 1986, as the I-AA Football Committee waived the league's two-year waiting period and granted the league an automatic bid after just one year.

The Gateway Conference is the only automatic I-AA qualifying conference that sponsors football as its only sport, as the league completed its service to women's athletics following the 1991-92 season. Although the league no longer sponsors women's sports, the Gateway has an historical place in the development of intercollegiate women's athletics.







Ed Tschannen



Mike Kern

1818 Chouteau Ave. St. Louis, MO 63103 Phone: 314-421-2268 Scoreboard Phone: 314-569-5636 Fax: 314-421-3505 Commissioner: Patty Viverito Assistant Commissioner: Mike Kern Supervisor of Officials: Ed Tschannen

# 2003 PANTHER FOOTBALL

# **Cateway Composite Schedule**

	Illinois State	Indiana State	UNI	Southern Illinois	Southwest Missouri State	Western Illinois	Western Kentucky	Youngstown State
Aug. 28/ Aug. 30	(Thurs.) Drake 7 pm	(Thurs.) at Ball State 7 pm	at Iowa State 6 pm	(Thurs.) Quincy College 7 pm	(Thurs.) East Central 7 pm	(Thurs.) Wayne State (Neb.) 6:05 pm	(Thurs.) Union (Ky.) College 7 pm	(Thurs.) Edinboro 7:30 pm EDT
Sept. 6	at Illinois 11 am <i>ESPN+</i>	Fla. International 3 pm	Northern Michigan 4:05 pm	at SE Missouri State 6 pm <b>Fox Sports Net</b>		(Thurs.) at Eastern Michigan 6 pm	W. Virginia Tech 7 pm	Slippery Rock 7 pm EDT
Sept. 13	Truman State 7 pm	at Indiana 6 pm		Murray State 6 pm	at Oklahoma State 6 pm	at LSU 7 pm		at Kent 6 pm EDT
Sept. 20	at Eastern Illinois 1:30 pm <i>Fox Sports Net</i>	at Murray State 6 pm	(Thurs.) at Stephen F. Austin 6:30 pm <i>Fox Sports Net</i>		at Southeast Mo. State 6 pm	Tennessee-Martin 6:05 pm	Eastern Kentucky (Parent's Weekend) 7 pm	Florida Atlantic 7 pm EDT
Sept. 27	Florida Atlantic 1:30 pm	Eastern Illinois 1 pm	Northwestern State (Family Day) 4:05 pm	St. Joseph's 6 pm	Bacone College 7 pm		at Auburn 4 pm	at Liberty 7 pm EDT
Oct. 4	°UNI (Family Day) 1:30 pm	* *Southern Illinois 1 pm	°at Illinois State 1:30 pm	*at Indiana State 1 pm	<sup>°</sup> at Youngstown State 6 pm	°Western Kentucky (Homecoming) 1:05 pm	<sup>°</sup> at Western Illinois 1:05 pm	*SMS 7 pm EDT
Oct. 11	*at Southern Illinois 1:30 pm	*at UNI 4:05 pm	"Indiana State (Homecoming) 4:05 pm	*Illinois State (Homecoming) 1:30 pm	°at Western Kentucky 7 pm	°at Youngstown State 3 pm	*SMS 7 pm	*Western Illinois 4 pm EDT
Oct. 18	*Western Kentucky (Homecoming) 2:30 pm Gateway TV	*Youngstown State 1 pm	°at SMS 1:30 pm	°at Western Illinois 1:05 pm	*UNI (Homecoming) 1:30 pm	*Southern Illinois (Family Weekend) 1:05 pm	*at Illinois State 2:30 pm <i>Gateway TV</i>	°at Indiana State 2 pm EDT
Oct. 25	°at Youngstown State 3 pm	*Western Kentucky (Homecoming) 2 pm	°at Western Illinois 1 pm <i>Gateway TV</i>	*SMS (Family Day) 6 pm	°at Southern Illinois 6 pm	*UNI (Centennial Day) 1 pm <i>Gateway TV</i>	°at Indiana State 2 pm	*Illinois State (Homecoming) 4 pm EDT
Nov. 1	"Western Illinois 1:30 pm	*at SMS 2 pm EST	*Youngstown State 4:05 pm	°at Western Kentucky 4 pm	*Indiana State (Parents Weekend) 1 pm	*at Illinois State 1:30 pm	*Southern Illinois (Homecoming) 4 pm	*at UNI 5:05 pm EST
Nov. 8	*at SMS 1 pm	*Western Illinois 1 pm EST	*at Western Kentucky 4 pm	*Youngstown State 6 pm	*Illinois State 1 pm	*at Indiana State 12 pm	*UNI 4 pm	°at Southern Illinois 7 pm EST
Nov. 15	*Indiana State 1:30 pm	*at Illinois State 2:30 pm EST	*Southern Illinois 5:05 pm	°at UNI 5:05 pm	°at Western Illinois 1:05 pm	*SMS 1:05 pm	*at Youngstown State 12 pm	*Western Kentucl 1 pm EST
Nov. 22			1					

\*indicates Gateway games; all times Central unless noted

# The Community

Cedar Falls, lowa, has become a popular destination for visitors due to the city's warm and welcoming residents and the wide variety of experiences to be enjoyed. Annual events, performing and visual arts, permanent attractions, and year round outdoor recreation provide guests to the area with a multitude of leisure activities.

Among the city's most popular events are the Sturgis Falls Celebration and Cedar Basin Jazz Festival held during the last full weekend in June. Parades, music, food, craft shows and children's activities attract over 150,000 people for these events each year.

The College Hill Arts Festival, held in July on the university's campus, showcases the works of more than 75 juried artists from around the Midwest. The Festival's recent recognition by Sunshine Magazine is testament to the popularity and success of the event.

Other exciting summertime events include the Fourth of July fireworks, Iowa State Trap Shooting Competition, the Cedar Falls Bible Conference and the Cedar Trails Festival.

Bicycling, rollerblading, dog walking, hiking and jogging are enjoyed throughout much of the year on the community's outstanding hard-surfaced recreational trail system. You'll weave through Cedar Falls' nationally recognized Great American Main Street, past museums, parks and the university campus, and alongside lakes and streams and the majestic Cedar River. Krieg's Crossing, the longest recreational trail bridge in the Midwest, is a feature you won't want to miss and during the winter months, much of the trail is groomed for cross country skiing.

Cedar Falls also has a wide variety of city parks to offer, including the innovative Paw Park, which is devoted to dogs. Black Hawk County Park and George Wyth State Park offer camping, boating, fishing and more. Hartman Reserve Nature Center provides a relaxing respite in the heart of the metro area and its ongoing educational programs assure a continued respect for these natural wonders. The Family Herb Tree also provides an entertaining and educational exposure to the mysteries of nature.

Visitors can experience the area's history first hand by visiting the Cedar Falls Historical Society's Victorian Home and Carriage House Museum, George Wyth House and Viking Pump Museum, Little Red School House Museum, Behrens Rapp Information Station and Ice House Museum for guided tours. The University Museums provide a window to the world through their many permanent and traveling exhibits and just north of town, Antique Acres preserves



agricultural heritage through displays in the permanent museum and demonstrations during the annual Old Time Power Show.

If you prefer a faster pace, you'll want to take in a day of drag racing at Cedar Falls Raceways.

The expansive UNI-Dome has become a city landmark and is home not only to the UNI Panthers' outstanding athletic teams, but it annually welcomes great events like the Iowa Boat Show, the Antique and Collectibles Show, Eastern Iowa Sports Show, Hawkeye Farm Show, and American Youth National Basketball Tournament, as well as a number of concerts, trade shows and special athletic events.

Cedar Falls is proud to be listed among travel writer John Villani's One Hundred Best Small Art Towns in America and it's no wonder as the arts are an integral part of everyday life in Cedar Falls. Visual arts are displayed in the galleries of the Hearst Center for the Arts, UNI's Kamerick Art Gallery and the streets of downtown Cedar Falls through the Garden's to Main Street Public Art Exhibit. The Gallagher-Bluedorn Performing Arts Center is an extremely popular destination, offering more than 300 performances each year. The Oster Regent Theatre also offers a variety of entertainment options, including Cedar Falls' special brand of community theatre.

Cedar Falls - this is the place!





The University

# The University



Building on a strong tradition of teacher education, the University of Northern lowa has evolved into one of the finest comprehensive public universities in the country. UNI emphasizes excellence in undergraduate education and offers selected graduate programs at the master's, specialist's and doctoral levels.

UNI's heritage and philosophy place great value on providing a student-centered educational experience. The university offers a learning environment that is small enough to provide students individualized attention, yet large enough to provide a variety of resources, including distinguished faculty.



Today, UNI offers more than 120 undergraduate majors. Outstanding academic programs, many of which are nationally-recognized for their excellence, have been established in the colleges of Business Administration, Education, Humanities and Fine Arts, Natural Sciences, and Social and Behavioral Sciences. In addition, UNI participates in the bachelor of liberal studies program offered by Iowa's Regent Universities and provides classes in centers around the state through the division of Continuing Education and Special Programs.

Recognized as the premier public undergraduate university in the state, UNI is experiencing an increasing demand for its high-quality programs. Enrollment at UNI was 14,070 students in the fall of 2001, the fourth consecutive year of record enrollments. Students come from every county in Iowa, 46 states and 57 countries.

The University of Northern Iowa was founded in 1876 as the Iowa State Normal School. It became Iowa State Teachers College in 1909. In 1961, the name was changed to State College of Iowa, and in 1967, the Iowa Legislature changed the status of the institution to that of a university under its present title.

# Highlights

• UNI has ranked second among Midwest top public comprehensive universities by U.S. News and World Report for five consecutive years.

• The 2002 Sears Directors' Cup ranked the UNI Panther athletic program 25th in the nation at one point this past spring. Presented annually by the nation's athletic directors and sponsored by Sears, the Cup honors institutions that maintain a broad-based program and achieve success in men's and women's intercollegiate athletics.

• UNI is the alma mater of NFL and Superbowl MVP Kurt Warner, and U.S. Sen. Charles Grassley.

• UNI's Residential Network, ResNet, provides high-speed network computing to students living in the residence halls.

• UNI students are active and involved with more than 200 student organizations, including special interest clubs, sororities and fraternities, religious groups and academic groups.

• The UNI Wellness/Recreation Center, attached to the north side of the UNI-Dome, features the highest climbing wall in the Midwest, two pools, a running track, weight and fitness rooms, and courts for basketball, volleyball and racquetball.

### **STUDENT PROFILE**

Average age of undergraduates: 21.5 Average age of graduate students: 34.1 ACT scores of entering freshmen: scores of 21-25 (51%); scores of 26 or above (24%) Percent of student body from Iowa: 94.9





2003 PANTHER FOOTBALL

# Administration



# DR. ROBERT KOOB University President

Dr. Robert Koob is the eighth president of the University of Northern Iowa. He began his tenure in August 1995, and he is the first UNI graduate to return to his alma mater as President. He has been distinguished at UNI for his efforts to promote and strengthen relationships between the University and the citizens of Iowa, and to fully integrate the use of cutting-edge technology campus-wide. These initiatives build on the

University's strengths of providing a strong liberal arts curriculum, excellence in teaching, scholarship, and service.

As President, he has focused on implementing the University strategic plan, articulating core values and progress indicators, and setting goals for the University, which is continually cited as one of the nation's top public comprehensive universities. His efforts have also produced extraordinary campus and community growth, including the new Gallagher-Bluedorn Performing Arts Center, the Freeburg Early Childhood Program, and two new facilities, which will begin construction in 2003 — the McLeodUSA Center and the Human Performance Center.

He is involved in numerous local organizations, including Cedar Valley's Promise, Cedar Valley United Way, Opportunity Works, Cedar Valley Economic Development Corporation, and the Waterloo Development Corporation. He also serves on numerous Trustee Boards, as he is known for his instrumental collaborating skills, strategic planning expertise, and creative ability to deal constructively with constant change. Most recently, he was honored as the Cedar Valley Business Hall of Fame recipient in recognition of his visionary skillfulness, economic development plans, volunteerism, and for his talent to build cohesive working relationships between private and public sectors.

Dr. Koob is involved in numerous state and national organizations, including the Iowa Empowerment Board, National Educational Advisory Committee, and the Commission on International Education.

He is a native of Hawarden, Iowa, received his B.A. in education from UNI in 1962, and a doctorate in chemistry from the University of Kansas in 1967. He has 16 years of classroom teaching experience ranging from high school science courses through Ph.D. level courses in physical chemistry. He and Yvonne have been married for 42 years, and they have seven grown children and 10 grandchildren.



# RICK HARTZELL Director of Athletics

Rick Hartzell was named Director of Athletics at Northern Iowa August 9, 1999. In the four years since his appointment, the Panthers have celebrated outstanding performances in almost every sport. The volleyball team advanced to the NCAA Sweet Sixteen for the first time in school history in 1999, and repeated the effort in 2001 and 2002; the wrestling team placed 11th in the NCAA Tournament, its highest finish

since 1994, and crowned its first Division I national champion in 2000 and again placed 11th this past season; while the men's track team has won both the conference indoor and outdoor titles. UNI's second-place finish in the Missouri Valley Conference All-Sports Championship race in 2001-02 was its highest finish ever in this competition. Other successes can be claimed across the board. In addition, UNI's student-athletes are graduating at a rate higher than the general student body.

Hartzell has been heavily involved in several facility upgrades, including the development of the McCleod USA Center, a new arena which eventually will house the men's and women's basketball programs, and volleyball and wrestling teams. Plans also are moving forward for a Human Performance Center that will house an athletics weight room, training rooms, team rooms, locker rooms and offices. The scope of the fundraising for UNI athletics has been widened under Hartzell's direction.

He also has stressed closer departmental involvement with the student body, and a new ticket package for the University community is one result of that interaction. The Panther Pass ticket package for UNI students enhances student involvement in the athletic program. Further, Hartzell completed departmental reorganization and a renewed outreach effort to the University and Cedar Valley communities.

At the press conference announcing his appointment, then UNI Vice President for Administration and Finance, John Conner, said, "Rick is a bright, articulate team-builder with a highly developed sense of the contribution intercollegiate athletics makes to the quality of the entire Northern Iowa community. He brings not only exceptional experience in athletic programming, but a strong personal relationship and loyalty to Panther athletics."

Prior to being named at UNI, Hartzell had been at Bucknell since 1988, directing a Division I program with 1-AA football consisting of 28 sports. Prior to his appointment at Bucknell, he was Director of Athletics and Chairman of Physical Education and Recreation at the University of Maryland-Baltimore County from 1985-88, directing a 19-sport program which moved from Division II to Division I during his tenure.

Prior to being named at Baltimore County, he was an Assistant Athletic Director for Football and Men's and Women's Basketball at Northwestern University from 1982-85; was an Administrative Assistant to the Director of Athletics and Assistant Baseball Coach from 1980-82 at the University of Iowa; and an instructor, assistant football coach and head baseball coach from 1977-80 at Coe College.

He recently received the All-American Football Foundation's General Robert Neyland Outstanding Athletic Director Award.

Hartzell is no stranger to UNI. He played football and baseball for the Panthers. He received his bachelor's degree in Physical Education and English from UNI in 1974, and his master's in Educational Administration in 1977.

He was a five-sport letterman at Klemme, IA, High School.

He has two children — Nate, 22, and Amanda, 20. Hartzell's personal interests include reading, fitness, auto racing and spending time with family and friends.

"I'm very excited to be here," Hartzell said at his press conference. "It's great to be home...It's an honor and privilege for me to be back...I'm really excited about where I think we can go with this program...I think the potential of this program in both the (Missouri) Valley and the Gateway is outstanding."



# Traditions

### NICKNAME

It was 1931. The Northern Iowan student newspaper was called The College Eye. Cheerleaders were men and the UNI Panthers were known as the Iowa State Teachers College Tutors. In the fall of that year, a contest was sponsored by The College Eye and the men's Physical Education Department to change the name of the school's athletic teams.

The name that won was the "Purple Panthers," submitted by Burl Berry of Wellman, IA, and that's the name that has guided Northern Iowa teams for more than 70 years. Berry, who also happened to be that season's football MVP, won a briefcase from Berg Drug Company. The second-place winner received an alarm clock. It also is known that the name which took third place was the "Purple Grackles," submitted by students living in the same rooming house.

### SCHOOL SONGS

### PANTHER FIGHT SONG

"Hail Our Panthers, we are ever loyal, "Showing strength and unity. "As we rise, we firmly stand behind you "Urge you on to victory, Rah! Rah! Rah! "As you lead us on to fame and honor "Fight! Fight! Fight! will be our cry. "So give us a yell, Ho! The Purple and the Gold, "Victory for UNI!"

### **UNI ALMA MATER**

"UNI, O Alma Mater "Hear our voices now in song; "Hail to thee, O state of plenty, "Thou has raised it proud and strong.

"True in spirit, strong in knowledge "UNI, we sing in homage. "Hail to thee, O Alma Mater "Our tomorrows shall be thine.

"From the hallowed halls of learning, "Rising from the fertile land; "Guide to fame thy sons and daughters, "In the patter of thy hand."

### PANTHER MARCHING BAND

The UNI Panther Marching Band celebrated its 100-year anniversary in 2000. It all started in 1900 when eight students formed a Cadet Band, which performed for local events on campus and in downtown Cedar Falls. By 1929, under the direction of Myron Russell, the marching band numbered 120 men and women, and quickly was gaining prominence as a quality university marching band. In the years to follow, the band has been guided by an eminent list of directors, including Russell, Karl Holvik, Don Wendt, Jim Coffin, Paul Brizzi, Ashley Alexander, Paul Smoker, William Shepherd, John Vallentine, Dr. John Baker, and Christopher Woodruff. Known for a classy and professional approach to performance, the band is recognized across the Midwest for its dynamic style, innovative drill and sensitive musical interpretation. The ensemble continues to thrill audiences at home football games in the UNI-Dome, as well as during road trips to other universities and NFL stadiums. The sounds of the "Panther Marching Band" can be heard on their first CD recording, "There's No Place Like Dome".

The band's pre-game and halftime shows contain hundreds of active frames or "moving sets" for the individual members of the band, coordinated to exciting music written by some of the leading arrangers in the country. Central to these field performances are sophisticated routines by the Northern Iowa Flag Line and Feature Twirlers, as well as professional dance choreography by the UNI Dance Team.

### **KEYS JINGLE**

A different kind of music can be heard at football games as the Panthers put the ball into play. Jingling keys by fans await the opponents at each kickoff.



## **ILLUSTRIOUS HISTORY**

Cedar Falls, IA, is the home of one of the finest 1-AA football programs in the nation. It's also home of one of the nation's premiere institutions of higher learning. Friends and fans of the UNI football team can relate many successes from the past century and more, but the last 15 years has produced some of the most exciting and successful seasons in history. There's no question the UNI football program arrived as a national power during the 1980s and it has seen continued success.

1985 First collegiate season.

1000	This concepte season.
1936	The Panthers embarked on their first full season of competition in the North Central Conference.
1939	The new Iowa State Teachers College Stadium was used for the first time on September 23 when Northeast Missouri State Teachers College invaded the local field. The Stadium was 300 feet long and 30 rows high and seated more than 6,000 fans. A permanent band shell, seating more than 100, and a press box handled a few more.
1940	A new electric scoreboard and clock was added to the ISTC Stadium. It was construct- ed so it could be dismantled and used for basketball and wrestling during the winter season.
1948	Night football became a reality at ISTC. Ninety-six sealbeam lights were used for illu- mination, 12 on each of eight poles. Cost of the lighting system was about \$12,000. Two of the Panther home games were under the arc lights – October 2 vs. Drake and October 16 vs. Western Michigan.
1976	The Panthers played their first season in the UNI-Dome, hosting Northern Michigan September 4.
1978	UNI joins the Mid-Continent Conference, along with Youngstown State, Western Illinois, Eastern Illinois, Northern Michigan and Akron.
1981	UNI moves up to the NCAA 1-AA level.
1985	The Gateway Conference, previously an all-women's league, added a football division. The Panthers advance to their first 1-AA national semifinal game, losing to eventual national champion Georgia Southern, 40-33.
1987	UNI advances to its second 1-AA national semifinal game, losing to Northeast Louisiana
1992	State in double overtime, 44-41. The quest for a national championship saw the Panthers drop their third national semi- final game to Youngstown State, 19-7. The year was highlighted by UNI's first no. 1 national ranking, a position it held for five straight weeks.
1996	The Panthers finish 12-2 overall and defeat Eastern Illinois 21-14 and William & Mary 38-35 in the first two rounds of the playoffs before losing 31-14 at Marshall in Head Coach Terry Allen's final season.
2001	The Panthers advance to their fifth 1-AA national semifinal game and end the year ranked fourth in the nation in Head Coach Mark Farley's first season.

# Academic Support

2003 PANTHER FOOTBALL



DR. SANDRA WILLIAMSON Assoc. Athletic Director/ Administration and Students

Dr. Sandra Williamson joined the UNI staff in 1978 following a merger of men's and women's athletics on campus. She was UNI's first Associate Athletic Director for Women and also assumed the duty of coaching the Panther women's basketball team from 1978-80. Prior to joining the Panther staff, she spent six years at Carroll College in Helena, MT, as the women's basketball and volleyball coach.

She graduated from Eastern New Mexico University in 1964, then taught at the high school level for four years. She went on to earn her master's from ENM in 1969, was a faculty member there one year, then moved to Carroll. She received her Doctorate degree from Northern Colorado in 1983.



COLLEEN HEIMSTEAD Compliance/Life Skills Coordinator

Colleen Heimstead assumed some of the additional duties of academic advisor in the fall of 2002. She is in her fourth year as Compliance/Life Skills Coordinator after serving eight years as a UNI assistant women's basketball coach.

She came to UNI in 1992 as a graduate assistant and one year later, was elevated to fulltime status. She was the only coach retained in 1995 when Tony DiCecco was hired to lead the women's program.

Heimstead was a four-year letter winner at Southern Illinois University from 1988-92. The two-time captain played on two Salukis NCAA tournament teams. She received her Biological Sciences degree in 1992. She's a native of Elk Mound, WI.

# ACADEMIC ADVISING SERVICES

Academic Advising Services provides a variety of services to help students achieve their personal, career, and academic goals at UNI.

- Professional and peer advisors help students: \*clarify life/educational goals
- \*utilize University resources
- \*select appropriate courses
- \*resolve academic difficulties
- \*interpret institutional academic requirements

The Reading/Learning Strategies Program provides many services for students, including free four-week courses in:

- \*Speed Reading
- \*Effective Study Strategies
- \*Study Reading

# CENTER FOR ACADEMIC ACHIEVEMENT


The Center for Academic Achievement is a student service organization. Its goal is to provide all students with the assistance necessary to develop or polish the academic skills that are essential to the pursuit of a college degree. The services are threefold:

- \*Reading
- \*Writing
- \*Mathematics

# EDUCATIONAL OPPORTUNITY PROGRAM

The mission of the Educational Opportunity Program is to provide supportive services which are essential for the identification, recruitment, retention and graduation of minority and educationally disadvantaged students who traditionally have not had equal access to higher educational institutions. These services are provided to participants:

- \*Academic & Career Counseling
- \*Tutorial Services
- \*Financial Aid Counseling & Advising
- \*Personal Counseling
- \*Course Selection & Registration
- \*Educational Planning







# Strength and Conditioning



MICHAEL DAUGHERTY Strength and Conditioning Coach

Michael Daugherty was named UNI's Strength and Conditioning Coach in August of 2002. At the time of his

appointment, he had served as an assistant at Brigham Young University since 2000.

At BYU, he had direct responsibility in the programs of women's basketball, gymnastics, men's and women's tennis, cross country and men's track and field. He also had daily supervision in football and Olympic sport workouts.

Prior to his position at BYU, he was a volunteer assistant at West Virginia from 1999-2000, a graduate assistant from 1998-99, and an intern from 1997-98. From 1996-97, he was an Exercise Specialist with Nova Care/Mercer Bucks Sports Rehabilitation and a teaching assistant at Noll Physiological **Research Laboratory and Exercise Science** Laboratory at Penn State from 1995-96.

Daugherty received his bachelor's in Exercise and Sport Science from Penn State in 1996 and his master's in Athletic Coaching with an emphasis in Strength and Conditioning from West Virginia in 1998.

He's a NSCA Certified Strength and Conditioning Specialist and is Collegiate Strength Coach Certified.

The UNI Strength and Conditioning program is a blend of science, technology and one-on-one attention to each athlete.

Throughout the year, UNI athletes can spend more time working on strength and conditioning than any other aspect of their game. During the off-season, athletes work on strength improvement, speed, power, agility and conditioning. The in-season program is devoted to continuation of strength gains and performance-related conditioning.

Throughout an athlete's first year on campus, baseline measures of strength, speed, power, agility, flexibility and endurance are collected. Measure of body composition and weight also are recorded. With this information, goals are set for development and maintenance. Programs are established for each player by Strength and Conditioning Coach Michael Daugherty.



# Top 10 Lists

39.5

35.5

35.0

34.0

34.0

34.0

34.0

33.5

33.5

32.5

32.5

## Vertical Jump

- 1. Eddie Galles
- 2. Jason Breeland 37.5
- 3. Benny Sapp 4. Nick Davis
- 5. Derc Albrecht
- Jimmie Brown
- Jimmie Brown
- Alphonso Key 8. Matt Tharp
- Jim Lizzi
- 10. Curtis Cooper
- Beau Gibbs

Bench
1. Jeff Bates
2. Tyler Johnson
3. Tyler Rawlins
4. James Moyer
Kevin Stensrud
Jonathan Harrell
7. Ross Bohner
8. Ben Deike
Titus Ivory
10. Walter Kelly
Doug Wilkinson
Beau Gibbs

Lee Reynolds

# Squat

425

420

415

405

405

405

390

385

385

355

355

355

355

1. James Moyer
2. Jeff Bates
Walter Kelly
4. John Hermann
5. Jonathan Harrell
6. Marlus Mays
7. Nick Davis
Darin Heideman
Brian Otters
10. Benny Sapp
Andy Thorn
Terrence Freeney

CI	ean
1.	Joe Lobdell
	Jonathan Harrell
3.	Kevin Stensrud
4.	Titus Ivory
5.	Darin Heideman
6.	Nick Davis
7.	Jeff Bates
	Ross Bohner
	Ben Deike
	Andrew Geil
	Beau Gibbs
	Walter Kelly
	Kyle Newlin
	John Schabilion

Andy Thorn

### 40 Yard Dash

319

319

308

297

295

286

286

286

286

286

286

286

286

286

301.4

- 1. Marlus Mays 4.4 4.4 2. Benny Sapp 3. Derc Albrecht 4.4 4.4 Tyler Johnson 4.4 Justin Surrency 4.4 6. Raishaun Henderson 4.5 Jason Breeland 4.5 Justin Sandy
- 9. Darnell Pitts
- 4.5

560

515

515

488

480

470

465

465

465

455

455

455

# Sports Medicine



### DON BISHOP Director of Sports Medicine

Director of Sports Medicine Donald L. Bishop, head Athletic Trainer for the seven years and Director of Athletic Training Education and Assistant Professor in

the Department of Health, Physical Education and Recreation at Upper Iowa University for one year, was named at UNI in August of 2001.

He received his bachelor's degree in Health, Physical Education and Recreation from Upper in 1992 and his master's in Health, Physical Education and Leisure Services from UNI in 1998. In his position at Upper Iowa, he coordinated athletic training coverage for 17 Division III sports teams.

Prior to joining the Upper Iowa staff in 1994, he was a Clinical Outreach Athletic Trainer at Winneshiek County Memorial Hospital in Decorah, IA, from 1992-94, and was an Adjunct Instructor at Northeast Iowa Community College in Calmar, IA, in the spring of 1994.

Bishop has served on the College and University Student Athletic Trainers Committee since the spring of 1999 and has been a member of the National Athletic Trainers Association (NATA) Board of Certification Exam.



# MEGAN BRADY Asst. Director

MATT GAGE Asst. Director





DR. JEFFERY CLARK Cedar Valley Medical Associates

The UNI sports medicine program features toprate facilities and the outstanding services of sports and health care professionals.

The sports medicine program focuses on injury prevention. Staff members utilize Merac strengthtesting devices, provide dietary analysis, measure physiological capacity and outline programs to improve an athlete's flexibility.

Athletic trainers and physicians work together to design rehabilitation programs for injured athletes. A wide variety of facilities and equipment, not only in the Sports Medicine Lab but in the Wellness and Recreation Center, including swimming pools, Merac equipment, Stairmasters and various exercise bikes, help athletes rehabilitate injuries and minimize the loss of fitness during recuperative time. In addition, the UNI Student-Athlete Assistance Program (SAAP) provides confidential, professional and voluntary assistance and support to studentathletes regarding personal problems that are adversely affecting their academic or athletic performance. The SAAP offers education and assistance regarding alcohol/drug problems, emotional problems, family difficulties, health/physical problems, financial and legal problems and eating disorders, among others.

# Student-Athlete Assistance Program (SAAP)

The University of Northern Iowa SAAP provides confidential, professional, and voluntary assistance and support to student-athletes regarding personal problems that are adversely affecting their academic or athletic performance. Educational programs also are offered to prevent problems and promote the general well-being of student-athletes. The SAAP offers education and assistance regarding alcohol/drug problems, emotional problems, family difficulties, health/physical problems, financial and legal problems and eating disorders, among others.

To ensure the SAAP's effectiveness and protect students' rights, the following guidelines govern the program:

\*The academic or athletics status of the student will not be jeopardized by the student seeking assistance. \*The program must protect the privacy of the student by employing strict confidentiality measures. Any details of communication between students and Core Committee members or Athletics Department personnel may not be disclosed to any source without the prior written consent of the student-athlete.

\*The decision to use the program must be voluntary.

\*Unless the student-athlete consents otherwise, the person making a referral to a source of assistance at a student-athlete's request may disclose only the following information: how the student was referred to SAAP, and the reason for the referral.



# **Quick Facts**

**Opened:** February, 1976 **First Event:** UNI vs. Iowa wrestling meet **First FB Game:** 1976, vs. Northern Michigan (7-41)

First UNI Victory: 1976, vs. Nebraska-Omaha (34-13)

**First Televised Football Game:** Sept. 9, 1978, UNI vs. Youngstown State (Mid-Continent Conference debut and first-ever televised Panther football game)

Largest Home Crowd (Sellouts): 16,324, (1990) vs. Southwest Missouri State (20-17); (1992) vs. Idaho (27-26) and Southwest Missouri State (37-12); (1993) vs. Southern Illinois (49-17); (1994) McNeese State (24-34) and Illinois State (24-17); (1995) vs. Idaho (12-16)

UNI Record in the Dome: 124-31-1, .798 Undefeated Seasons: 7, 1984, 1986, 1990, 1993, 1996, 1997, 2001 (including post-season) Most UNI-Dome Points: 77 (UNI 77, Wayne State (NE) 0, 1988)

**Most Opponent Points:** 52 (Southern Illinois 52, UNI 9, 1983)

Most UNI-Dome Wins in a Season: 8 (1992, 1996)

Most UNI-Dome Losses in a Season: 4 (1978)

Longest UNI-Dome Winning Streak: 29 (Regular season, 1989-94)

Longest Losing Streak: 4 (1978-79, 1988) Consecutive Winning Seasons: 13 (1989-2001)

Consecutive Losing Seasons: 2 (1981-82)

# UNI-Dome Year-by-Year

1976	19906-0
19774-3	19916-0
19782-4	19928-1
19793-3	19936-0
19806-1	19944-1
19814-2	19955-1
19824-2-1	19968-0
19834-1	19973-2
19847-0	19985-1
19857-1	19995-1
19866-0	20005-1
19876-1	20016-0
19882-3	2002 <u>3-3</u>
19895-1	Total 133-36-1(.785)

# The UNI-Dome



The UNI-Dome, a unique, multi-purpose athletic facility built in 1976, has gained a reputation as one of the finest collegiate facilities in America. The Dome combines the features of a field house, football stadium and large auditorium. It contains accommodations for a variety of events, such as concerts, exhibitions, trade shows and convocations, in addition to football, basketball, softball, wrestling and track events. It has been host to the NCAA football playoffs, gymnastics and wrestling championships, high school football and basketball, the lowa high school football playoffs, was the site of the 1997 NCAA national wrestling championships, and the past two years, was the site of the International Superstars Track and Field Invitational, featuring several worldclass athletes.

The Dome's versatility allows for football and basketball games or track meets to be held the same day. Underneath the artificial football turf on a synthetic floor area are basketball and tennis courts and an eight-lane, 200-meter oval running track. The turf was replaced nine years ago with a new AstroTurf manufactured by Balsam Corporation, the same material that lasted 16 years prior to the installation of the new. It's a premier surface which has been utilized by every Dome facility in North America with the exception of one and offers the best durability and playability of any material on the market. The former air-supported, teflon-coated fabric roof was replaced three years ago with a permanent structure.

Approximately 16,400 spectators can be seated for football games and track meets and, although normal capacity is 10,000 for basketball, seating can be expanded to over 20,000. For stage productions such as concerts, total capacity can reach 25,000.

The University, the community and the entire state of lowa celebrated the UNI-Dome's 25th anniversary in 2001.

### SHERIFF FIELD NAMED AFTER STAN SHERIFF



The UNI-Dome has been the home of the Panther football program since 1976, but the field itself was named Sheriff Football Field in the spring of 1993 in honor of UNI's former football coach and athletic director. Stan Sheriff was head football coach from 1960-82 and he also served as athletic director from 1970-83. From UNI, he went on to become athletic director at Hawaii, a position he held until dying of an apparent heart attack January 16, 1993, in Honolulu at the age of 60. Sheriff has been credited with the primary vision for the multi-purpose facility and has been given the most credit for

getting the building constructed. At the time of his death, Fred Lewis, a staff columnist for The Honolulu Advertiser, wrote, "His (Sheriff's) diesel drive and far-reaching vision helped the (Hawaii) program scale milestone heights, all the while doing the near impossible in intercollegiate athletics today, operating inside the rules and in the black...Where others saw things as they had been or were, Sheriff was able to see them as they would be and plan accordingly...This was, afterall, a man who in his previous job as athletic director at Northern lowa sold the concept of a 16,800-seat, air-supported domed stadium to a disbelieving town." Former head football coach Terry Allen, who played for Sheriff, said, "Without what Stan Sheriff did, none of us at UNI would have what we have today."

# The UNI-Dome

# **UNI-DOME RECORDS**

 Pass Attempts:
 61, Kevin Glenn (Illinois State), 1998

 Pass Completions:
 35, Kevin Glenn (Illinois State), 1998

 Passing Yards:
 457, Kevin Glenn (Illinois State), 1998

 Longest Pass:
 96, Rick Fahnestock to Albert Brown (Western Illinois), 1986

 Touchdown Passes:
 6, Mike Smith vs. McNeese State, 1986

 Interceptions:
 5, Steve Sandon vs. Grand Valley State, 1981; Steve Michuta (Grand Valley State), 1981

Rushing Attempts: 48, Willie High (Eastern Illinois), 1993 Rushing Yards: 275, Steve Harris vs. Northwest Missouri State, 1984 Longest Running Play: 95, George Works (Northern Michigan), 1981 Average Rushing Yards Per Play: 12.8, Wes Anderson vs. Wayne State (17-219), 1988

Rushing TDs: 5, Paris Wicks (Youngstown State), 1981

Receptions: 14, Stefan Gomes (Maine), 2001 Receiving Yards: 247, Dedric Ward vs. Illinois State, 1996 Receiving TDs: 3, Ken Harvey vs. Youngstown State, 1981; Brian Baker vs. Indiana State, 1986; Tim Mosley vs. Southern Illinois, 1993; Dedric Ward vs. Eastern Illinois, 1993; Alonzo Clayton vs. McNeese State, 1996; Dedric Ward vs. Illinois State, 1996; Josh Whipple (William & Mary), 1996; Marlus Mays vs. Wayne State (MI), 2002

Most Points: 30, Paris Wicks (Youngstown State), 1981 Most TDs: 5, Paris Wicks (Youngstown State), 1981

Total Offense: 517, Kevin Glenn (Illinois State), 1998

Most Field Goals Made: 4, Several (Most recent Matt Waller vs. Southwest Missouri State, 1994)

Most Field Goals Attempted: 5, Paul McFadden (Youngstown State), 1983; Mike Molstead vs. Central Missouri State, 1984; Mike Hollis (Idaho), 1992 Longest Field Goal: 59, Mackenzie Hoambrecker vs. Southwest Missouri State, 2002

Most PATs: 11, Doug Jackson vs. Wayne State, 1988 Most PATs Attempted: 11, Doug Jackson vs. Wayne State, 1988

Most Interceptions: 3, Mike Smiley vs. Eastern Illinois, 1979 Most Interception Yards: 110, Willie Beamon vs. Eastern Illinois, 1989 Longest Interception: 90, George Brown (Mankato State), 1989

Most Tackles: 20, Joe Anderson vs. Drake, 1981; Joe Anderson vs. Youngstown State, 1981; Steve Savard (Northwest Missouri State), 1984; Tim Lance (Eastern Illinois), 1987

Sacks: 4, Matt Pedersen vs. Indiana State, 1997

Most Punt Returns: 7, Milo Popovic vs. Wayne State, 1988; Jackie Kellogg (Eastern Washington) 1992; Kenny Shedd vs. McNeese State, 1991; Tacoma Fontaine (Southwest Missouri State), 1998 Most Punt Return Yards: 145, Joe Fuller vs. Wisconsin-Whitewater, 1984

Most Kickoff Returns: 9, Flip Johnson (McNeese State), 1986 Most Kickoff Return Yards: 233, Flip Johnson (McNeese State), 1986 Longest Kickoff Return: 100, Craig Nordlie vs. Drake, 1981; Chris Fontenette (McNeese State), 1992; Chris Watson (Eastern Illinois), 1995; Richard Daniels

Longest Punt Return: 93, Joe Fuller vs. Wisconsin-Whitewater, 1984

Longest Fumble Return: 90, Cornell Middlebrook (Western Illinois), 2002 Longest Blocked Kick Return: 89, Lavon Major (Eastern Washington), 1992

Most Punts: 13, Dan Lowney (Wisconsin-La Crosse), 1983; Michael Andrews (Morgan State), 1991; Tyson Kassel (Southwest State), 1999 Longest Punt: 73, Tim Mosley vs. McNeese State, 1991

# The Human Performance Center


Quality field experiences and a strong training regimen are hallmarks of a UNI education. These standards and yet another exciting opportunity for community partnership lie at the heart of a new Human Performance Center being proposed as part of a facility adjoining both the north end of the UNI-Dome and the Wellness Recreation Center.

The vision includes a three-story, 50,000-square-foot facility which would include renovation of a portion of the current Physical Education Center locker rooms and construction of a glass wall to replace the north end of the UNI-Dome wall. Directly behind the wall will be a state-of-the-art weight room for athletes and improvements to the north end of the UNI-Dome will result in new space for entertaining Athletic Club members and other university supporters.

The first floor will include locker rooms, meeting rooms, storage space and coaches' offices. The second floor will house an athletic training center/human performance lab, operated in conjunction with the UNI Athletic Training Program, as well as offices for Cedar Valley Medical Specialists, a group of doctors specializing in orthopedic surgery and physical therapy. The third floor will house the headquarters for the National Program for Playground Safety and Camp Adventure.



Artist's rendering of the outside of the Human Performance Center.



Artist's rendering of the interior of the UNI Dome.

(Stephen F. Austin), 2000





# The McLeod Center

It is impossible to imagine the UNI campus without the UNI-Dome. It began merely as a dream. Today, this facility stands as visible evidence of the dedication of alumni and friends who have helped build the facilities UNI students and programs deserve.

The new McCleodUSA Center will be a facility specifically built for the Panther volleyball, wrestling and basketball programs, will provide year-round training opportunities, will be located near the UNI-Dome and Wellness and Recreation Center to complete a state-ofthe-art athletic and recreation complex, and will seat 5,000 to 6,000 to accommodate sports, concerts, exhibitions and other community events.

The Center will provide a focal point for students, faculty, staff, alumni and the community to come together to cheer the Panthers, will bolster the image of the university as a premier performance center, and will ensure continued success and growth of UNI's studentathlete tradition.

# The Outdoor Track Complex

UNI's outdoor track complex was completed in time for the Panthers to host the 1998 Missouri Valley Conference Outdoor Track and Field Championships. The Panthers hosted that event once again this past spring.

# Wellness/Recreation Center


This \$18.3 million facility, attached to the north side of the UNI-Dome, opened in the fall of 1997. It features the highest climbing wall in the Midwest, two pools, a running track, weight and fitness rooms, and basketball, volleyball and racquetball courts.

# The West Gym

The West Gym currently is home to the Panthers' wrestling, women's volleyball and women's basketball teams until the McLeodUSA Center is constructed. The facility was remodeled three years ago with a new floor, locker rooms and lower bleacher seating.



Artist's rendering of McLeod Center




**Outdoor track** 



West Gym



**Wellness Recreation Center** 



# Previewing



# Personnel Analysis

# Thumbnail Sketch

2002	Letterwinners
-	

Returning	31
Offense	15
Defense	16
Kickers	0
2002 Letterwinners Lost	25
Offense	13
Defense	12
Kickers	2
2002 Starters Returning	
(maj. of games played/end	
of yr. starts)	10
Offense	3
Defense	7
Kickers	0
2002 Starters Lost	13
Offense	8
Defense	5
Kickers	2

# A Closer Look

# 2002 Lettermen Returning (31)

### Offense 15

So. OG Jeff Bates, Sr. OG Ross Bohner, So. TB Jason Breeland, So. TE Brian Cutright, Sr. OT Ben Deike, Sr. WR Eddie Galles, So. LB Darin Heideman, Jr. OC Joe Keller, Jr. OT Walter Kelly, Jr. TB Jim Lizzi, Sr. WR Marlus Mays, Jr. QB Tom Petrie, Jr. TE Lee Reynolds, So. WR Jason Santifer, So. WR Justin Surrency

### **Defense 16**

So. SS Derc Albrecht, Jr. DE Ryan Arnold, Sr. SS Jimmie Brown, So. LB Jordan Dreyer, Sr. LB Jonathan Harrell, Jr. DT Justin Heins, Jr. CB Raishaun Henderson, Jr. LB Titus Ivory, Jr. SS Tyler Johnson, Sr. DE Matt Mitchell, So. LB Justin Overman, Sr. FS Justin Sandy, Sr. CB Benny Sapp, So. DT Kevin Stensrud, Sr. LB Gordon Szymanski, Sr. LB Casey Tierney

# 2002 Lettermen Lost (25)

### Offense 12

TB Adam Benge, OG Brodie Brelsford, WR DeMarus Davis, TB Michael Fiech, OG Kris Jongejeugd, QB Griff Jurgens, FB Mark Moothart, OC Ryan Ozbun, WR Brad Richtsmeier, WR Ben Sanderson, OT Chad Setterstrom, TE Ryan Walter

## Defense 11

CB Bill Brechin, DE Dominick Brown, DT Robert Hamre, LB Tony Howard, CB Moses Joseph, , S Nick Matsen, DB Justin Jansen, DT Terrell Morgan, DB Jarvis Phillips, DB Tyler Shannon, DT Zach Stien

## **Kickers 2**

P Derrick Frost, PK Mackenzie Hoambrecker

# Starters Returning (10)

### Offense 3

Sr. OT Ben Deike, Sr. WR Marlus Mays, Jr. QB Tom Petrie

### Defense 7

Jr. DE Ryan Arnold, Sr. LB Jonathan Harrell, Jr. LB Titus Ivory, Sr. DE Matt Mitchell, Sr. CB Benny Sapp, Sr. FS Justin Sandy, Sr. LB Casey Tierney

# Starters Lost (13)

# Offense 7

TB Adam Benge, OG Brodie Brelsford, OG Kris Jongejeugd, OC Ryan Ozbun, WR Ben Sanderson, OT Chad Setterstrom, TE Ryan Walter

### Defense 4

DT Robert Hamre, DB Justin Jansen, DT Terrell Morgan, DB Jarvis Phillips

### **Kickers 2**

P Derrick Frost, PK Mackenzie Hoambrecker

# Others Returning (16)

# Offense 6

So. WR Bryan Butler, Jr. TB Richard Carter, So. TB Brian Otters, So. OC John Schabilion, So. WR Ray Vorhes, Jr. OG Doug Wilkinson

### Defense 8

Jr. CB Tom Berlin, So. LB Josh Ehn, So. DE John Hermann, Sr. T James Moyer, So. LB Geoffrey Stamp, So. CB B.J. Stotser, So. SS Trent Thenhaus, Sr. DT Nate Wirth

## **Kickers 2**

Jr. K Brad Fowler, Jr. P/K Cory Henke

# **Top Newcomers**

### **Eligible Transfers**

So. TB Terrance Freeney, Jr. DB James Idleburgh, Jr. OL Luke Stigler, Jr. TE Andy Thorn, Jr. LB Danny Triplett

### **Redshirt Freshmen**

CB Curtis Cooper, LB Nick Davis, DT Andrew Geil, LB Ross Hannam, WR Jake Holmes, CB Alphonso Key, DE Joe Lobdell, FS Ryan Manahl, OT Kyle Newlin, DT Nick Pauly, OT Tyler Rawlins, QB Joe Ryan, WR Matt Tharp, LB Andrew Williams, QB Grant Zielinski

### **True Freshmen**

DB Nick Alvarez, OL/DL Barrett Anderson, , DB Dustyn Baethke, DE Joe Bauch, WR Curt Bradley, WR Brannon Carter, DB Dre Dokes, WR/DB Araf Evans-Sykes, OL Adam Falk, OL/DL Casey Fencl, QB Brady Foster, FB/LB Matt Garvin, OL Eric Hoffman, DE Jordan Lacy, TE Scott Palmer, QB Chris Parson, TB Darnell Pitts, OL Chad Rinehart, WR Anthony Trolio, K Brian Wingert

# eason Deoth

# Offense

WR	80 18 83 47 85 49	Eddie Galles* (6-2, 193 Sr.) Justin Surrency* (5-11, 175 So.) Ray Vorhes (5-9, 175 So.) Jake Holmes (5-8, 159 Fr.) K.C. Pochobradsky (5-11, 200 Fr.) Chad Davidson (6-1, 185 Fr.)
LT	71 60	Ben Deike*** (6-4, 282 Sr.) Doug Wilkinson (6-5, 328 Jr.)
LG	72 78 73	Ross Bohner*** (6-4, 283 Sr.) Tyler Rawlins (6-3, 280 Fr.) Casey Nerem (6-1, 285 Fr.)
OC	66 64 70	John Schabilion (6-3, 278 So.) Joe Keller* (6-6, 280 Jr.) Andrew Geil (6-3, 252 Fr.)
RG	61 65	Jeff Bates* (6-3, 298 So.) Luke Stigler (6-4, 270 Jr.)
RT	79 75	Walter Kelly** (6-5, 285 Jr.) Kyle Newlin (6-5, 258 Fr.)
TE	87 89 81 82	Brian Cutright* (6-4, 246 So.) Andy Thorn (6-4, 240 Jr.) Beau Gibbs (6-4, 239 Jr.) Lee Reynolds* (6-3, 246 Jr.)
WR	88 16 29 84 3	Marlus Mays** (6-0, 201 Sr.) Brian Butler (6-0, 189 So.) Jason Santifer* (5-8, 161 So.) James Lindgren (6-0, 190 Fr.) Josh Luerkens (5-11, 188 Jr.)
QB	13 14 11 12 17 2	Tom Petrie** (6-3, 214 Jr.) Aaron Boettcher (6-3, 201 So.) Grant Zielinski (6-1, 199 Fr.) Joe Ryan (6-4, 210 Fr.) Ben Ellis (5-11, 189 So.) Ben Daken (6-0, 195 Fr.)
тв	1 7 4 28 26	Richard Carter** (5-4, 178 Jr.) Jason Breeland* (5-6, 167 So.) Terrance Freeney (5-8, 216 So.) Jim Lizzi* (5-11, 197 Jr.) Darnell Pitts (5-6, 156 Fr.)

# Defense

LE	15 98 90	Ryan Arnold* (6-3, 260 Jr.) Joe Lobdell (6-6, 252 Fr.) Michael Matthes (6-5, 271 So.)
LT	93	Justin Heins** (6-0, 264 Jr.)
	68	James Moyer (6-2, 274 Sr.)
	94	Nick Pauly (6-3, 250 Fr.)
RT	92	Kevin Stensrud* (6-1, 268 So.)
	97	Nate Wirth (6-2, 264 Sr.)
		(
RE	5	Matt Mitchell*** (6-3, 236 Sr.)
	54	John Hermann (6-3, 254 So.)
LB	9	Titus lvory** (6-2, 222 Jr.)
	86	Andrew Williams (6-2, 224 Fr.)
	40	Josh Ehn (6-0, 214 So.)
	59	Geoffrey Stamp (6-2, 225 So.)
	27	Nick Davis (5-11, 203 Fr.)
LB	58	Jonathan Harrell* (6-2, 228 Sr.)
	42	Justin Overman* (6-5, 245 So.)
	41	Darin Heideman* (6-0, 218 So.)
	45	Tyler Thuente (6-1, 222 So.)
	53	James Stainbrook (6-0, 210 Fr.)
LB	36	Casey Tierney*** (6-3, 239 Sr.)
	48	Jordan Dreyer* (6-2, 215 So.)
	54	Ross Hannam (6-3, 224 Fr.)
	33	Gordon Szymanski** (6-3, 232 Sr.)
	44	Clint Sellers (5-11, 202 Fr.)
LC	8	Curtis Cooper (5-10, 180 Fr.)
	10	Raishaun Henderson** (5-9, 188 Jr.)
	22	Tom Berlin (5-11, 186 Jr.)
FS	32	Justin Sandy*** (6-0, 200 Sr.)
	25	Matt Tharp (6-0, 196 Fr.)
	35	Ryan Manahl (5-11, 195 Fr.)
SS	6	Tyler Johnson** (5-10, 202 Jr.)
	22	limmic Prown* (6.2, 107 Cr)

23 Jimmie Brown\* (6-2, 197 Sr.) 20 Derc Albrecht\* (6-1, 207 So.) 39 Trent Thenhaus (5-9, 189 So.)

Benny Sapp\* (5-10, 185 Sr.) RC 2

- 21 Alphonso Key (6-0, 172 Fr.)
- 34 Lester Allen (5-5, 170 Jr.)
- 31 B.J. Stotser (5-9, 171 So.)

# **Specialists**

## FG/PAT

19	Cory Henke (6-0, 184 Jr.)
30	Brad Fowler (5-7, 183 Jr.)
40	Datas Chanall /C 0 100 L

Brian Stegall (6-0, 189 Jr.) 46

Jr.)

## Punter

19	Cory Henke (6-0, 184 Jr.)
43	Adam Kos (6-0, 196 Fr.)

### Holder

18 Justin Surrency\* (5-11, 175 So.) 3 Josh Luerkens (5-11, 188 Jr.)

## Snapper

- Ben Deike\*\*\* (6-4, 282 Sr.) 71
- 92 Kevin Stensrud\* (6-1, 268 So.)

## Returners

- 18 Justin Surrency\* (5-11, 175 So.)
- 2 Benny Sapp\* (5-10, 185 Sr.)
- 88 Marlus Mays\*\* (6-0, 201 Sr.)
- Richard Carter\*\* (5-4, 178 Jr.) 1
- 7 Jason Breeland\* (5-6, 167 So.)

# Four-Year Transfers

2001 P/K Cory Henke (lowa State)

# 2002

QB Aaron Boettcher (Nebraska) DB Benny Sapp (Iowa)

## 2003

DE Michael Matthes (South Dakota) TE Andy Thorn (Iowa)

# **Junior College Transfers**

2000 WR Eddie Galles (Minnesota West Community & Technical)

## 2001

DT James Moyer (Ellsworth JC)

## 2002

DB Jimmie Brown (Highland CC) LB Jonathan Harrell (Ellsworth JC)

## 2003

DB Lester Allen (Iowa Lakes CC) **RB** Terrance Freeney (North Dakota State School of Science) DB James Idleburgh (Iowa Central CC) OL Luke Stigler (Iowa Central CC) LB Danny Triplett (Iowa Central CC)



### Alohabetical Rost

	Player	Pos.	Ht.	Wt.	Yr.	
	Albrecht, Derc*	SS	6-1	207	So.	
34	Allen, Lester Alvarez, Nick	CB DB	5-5 5-10	170 160	Jr. Fr.	Des Moines, IA (North/Iowa Lakes C
	Anderson, Barrett	OL/DL		280	Fr.	Pompano Beach, FL (Ely) Rochester, MN (Mayo)
15	Arnold, Ryan*	DE	6-3	260	Jr.	Eldridge, IA (North Scott)
	Bates, Jeff*	OG	6-4	298	So.	
	Berlin, Tom	CB	5-11	186	Jr.	Urbandale, IA (Urbandale)
	Boettcher, Aaron	QB	6-3	201		Omaha, NE (Harry A. Burke/Nebrask
72		OG	6-4	283	Sr.	Story City, IA (Roland-Story)
	Bradley, Curt	WR	5-10		Fr.	Columbia, MO (Rock Bridge)
7	Breeland, Jason*	TB	5-6	167	So.	
23	Brown, Jimmie*	SS	6-2	197	Sr.	St. Louis, MO (RiverviewGardens/
						Highland CC)
16	Butler, Bryan	WR	6-0	189	So.	Powell, OH (Olentangy)
	Carter, Brannon	WR	6-3	190	Fr.	St. Charles, MO (Francis Howell Nor
1	Carter, Richard**	TB	5-4	178	Jr.	Lansing, MI (Sexton)
8	Cooper, Curtis	CB	6-0	180	Fr.	Blue Springs, MO (Blue Springs)
87	Cutright, Brian*	TE	6-4	246	So.	
2	Daken, Dan	QB	6-0	195	Fr.	Lone Rock, IA (Sentral)
49	Davidson, Chad	WR	6-1	185	Fr.	Cedar Rapids, IA (Xavier)
27	Davis, Nick	LB	5-11	203	Fr.	Eldon, IL (Cardinal of Eldon)
71	Deike, Ben***	OT	6-4	282	Sr.	Marshalltown, IA (Marshalltown)
	Dokes, Dre	DB	5-9	155	Fr.	Springfield, MO (Kickapoo)
48	Dreyer, Jordan*	LB	6-2	215	So.	Cedar Falls, IA (Cedar Falls)
40	Ehn, Josh	LB	6-0	214	So.	Conrad, IA (BCLW)
17	Ellis, Ben	QB	5-11	189	So.	Cedar Rapids, IA (Kennedy)
	Evans-Sykes, Araf	WR/ DB	5-11	185	Fr.	Cedar Rapids, IA (Jefferson)
	Fencl, Casey	OL/ DL	6-4	265	Fr.	Protivin, IA (Turkey Valley)
	Falk, Adam	OL	6-4	270	Fr.	Lodi, WI (Lodi)
	Foster, Brady	QB	6-4	180	Fr.	Mason City, IA (Mason City)
	Fowler, Brad	K	5-7	183	Jr.	Cedar Rapids, IA (Kennedy)
4	Freeney, Terrance	TB	5-8	216	So.	State School of Science)
80	Galles, Eddie*	WR	6-2	193	Sr.	Mankato, MN (Mountain Lake/Minn West Community & Technical Colleg
70	Garvin, Matt	FB/LB		215	Fr.	Walcott, IA (Davenport Assumption)
	Geil, Andrew	OC TE	6-4	252	Fr.	Keota, IA (Keota)
	Gibbs, Beau Hannam, Ross	TE	6-4	239	Jr.	Dike, IA (Dike-New Hartford)
	Harrell, Jonathan*	LB	6-3 6-2	224 228	Fr. Sr.	St. Ansgar, IA (St. Ansgar)
	Heideman, Darin*	LB	6-0	218		Montgomery, AL (Robert E. Lee/Ellswo Council Bluffs, IA (St. Alberts)
	Heins, Justin**	DT	6-0	264	So. Jr.	
	Henderson, Raishaun**	CB	5-9	188	Jr.	West Union, IA (North Fayette) Milwaukee, WI (Madison)
	Henke, Cory	P/K	6-0	184	Jr.	Waverly, IA (Waverly-Shell Rock/lov
	Hermann, John	DE	6-3	254	So.	State)
01	Hoffman, Eric	OL	6-5	275	Fr.	St. Cloud, MN (St. Cloud Tech)
47	Holmes, Jake	WR	5-8	159	Fr.	La Porte City, IA (Union)
.,	Idleburgh, James	DB	5-11	185	Jr.	Lakeland, FL (Tampa Bay Tech/Iowa Central CC)
9	Ivory, Titus**	LB	6-2	222	Jr.	Bolingbrook, IL (Romeoville)
6	Johnson, Tyler**	SS	5-10	202	Jr.	Urbandale, IA (Urbandale)
64		00	6-6	280	Jr.	Urbandale, IA (Urbandale)
79		OT	6-5	285	Jr.	Iowa City, IA (West)
21	Key, Alphonso	CB	6-2	172	Fr.	Lawton, OK (Eisenhower)
43	Kos, Adam	P	6-0	196	Fr.	Kalona, IA (Mid-Prairie)
	Lacy, Jordan	DE	6-3	225	Fr.	Jefferson City, MO (Jefferson City)
84	Lindgren, James	WR	6-0	190	Fr.	Odebolt, IA (Odebolt-Arthur)
	Lizzi, Jim*	TB	5-11	197	Jr.	Granger, IN (Penn)
	Lobdell, Joe	DE	6-6	252	Fr.	Lena, IL (Lena-Winslow)
3	Luerkens, Josh	WR	5-11	188	Jr.	Iowa City, IA (West)
35		FS	5-11	195	Fr.	Hudson, IA (Hudson)
90		DT	6-5	271		Williamsburg, IA (Williamsburg/Sour Dakota)
88	Mays, Marlus**	WR	6-0	201	Sr.	Kansas City, MO (North Kansas City)
5	Mitchell, Matthew***	DE	6-3	236	Sr.	Waupaca, WI (Waupaca)

/t.	Yr.	HOMETOWN (High School/JC)
)7	So.	Ankeny, IA (Ankeny)
70	Jr.	Des Moines, IA (North/Iowa Lakes CC)
60	Fr.	Pompano Beach, FL (Ely)
30	Fr.	Rochester, MN (Mayo)
60	Jr.	Eldridge, IA (North Scott)
98	So.	Indianola, IA (Indianola)
36	Jr.	Urbandale, IA (Urbandale)
)1	So.	Omaha, NE (Harry A. Burke/Nebraska)
33	Sr.	Story City, IA (Roland-Story)
60	Fr.	Columbia, MO (Rock Bridge)
67	So.	St. Louis, MO (Parkway Central)
37	Sr.	St. Louis, MO (RiverviewGardens/
		Highland CC)
39	So.	Powell, OH (Olentangy)
30	Fr.	St. Charles, MO (Francis Howell North)
78	Jr.	Lansing, MI (Sexton)
30	Fr.	Blue Springs, MO (Blue Springs)
6	So.	Davenport, IA (Bettendorf)
)5	Fr.	Lone Rock, IA (Sentral)
35	Fr.	Cedar Rapids, IA (Xavier)
)3	Fr.	Eldon, IL (Cardinal of Eldon)
32	Sr.	
		Marshalltown, IA (Marshalltown)
5	Fr.	Springfield, MO (Kickapoo)
5	So.	Cedar Falls, IA (Cedar Falls)
4	So.	Conrad, IA (BCLW)
39	So.	Cedar Rapids, IA (Kennedy)
35	Fr.	Cedar Rapids, IA (Jefferson)
65	Fr.	Protivin, IA (Turkey Valley)
		rotini, ir (rancy valicy)
70	Fr.	Lodi, WI (Lodi)
30	Fr.	Mason City, IA (Mason City)
33	Jr.	Cedar Rapids, IA (Kennedy)
6	So.	Cedar Falls, IA (Cedar Falls/North Dakota
		State School of Science)
3	Sr.	Mankato, MN (Mountain Lake/Minnesota
		West Community & Technical College)
5	Fr.	Walcott, IA (Davenport Assumption)
52	Fr.	Keota, IA (Keota)
39	Jr.	Dike, IA (Dike-New Hartford)
24	Fr.	St. Ansgar, IA (St. Ansgar)
8	Sr.	Montgomery, AL (Robert E. Lee/Ellsworth JC)
8	So.	Council Bluffs, IA (St. Alberts)
o 64	30. Jr.	West Union, IA (North Fayette)
38	Jr.	
38 34		Milwaukee, WI (Madison)
94	Jr.	Waverly, IA (Waverly-Shell Rock/Iowa
1	C-	State)
54	So.	Clive, IA (West Des Moines Dowling)
5	Fr.	St. Cloud, MN (St. Cloud Tech)
59	Fr.	La Porte City, IA (Union)
35	Jr.	Lakeland, FL (Tampa Bay Tech/Iowa
		Central CC)
22	Jr.	Bolingbrook, IL (Romeoville)
)2	Jr.	Urbandale, IA (Urbandale)
n	Ir	Urbandale IA (Urbandale)

6-3 236 Sr. Waupaca, WI (Waupaca)

285 Fr. Fenton, IA (Sentral)

274 Sr. Waupaca, WI (Waupaca/Ellsworth)

75	Newlin, Kyle	OT	6-5	258	Fr.	Armstrong, IA (Armstrong-Ringsted)
24	Otters, Brian	TB	5-9	204	So.	0 0 0 .
42	Overman, Justin*	LB	6-5	245	So.	Rock Rapids, IA (Central Lyon)
	Palmer, Scott	TE	6-5	228	Fr.	Barrington, IL (Barrington)
	Parsons, Chris	QB	6-1	175	Fr.	Moore, OK (Moore)
94	Pauly, Nick	DT	6-3	250	Fr.	Cedar Rapids, IA (Xavier)
13	Petrie, Tom**	QB	6-3	214	Jr.	Plymouth, MN (Wayzata)
26	Pitts, Darnell	TB	5-6	156	Fr.	Sioux City, IA (North)
85	Pochobradsky, K.C.	WR	6-0	200	Fr.	Cedar Rapids, IA (Washington)
78	Rawlins, Tyler	OG	6-3	280	Fr.	Newton, IA (Newton)
82	Reynolds, Lee*	TE	6-3	246	Jr.	St. Charles, IL (St. Charles)
	Rinehart, Chad	OL	6-4	265	Fr.	Boone, IA (Boone)
12	Ryan, Joe	QB	6-4	210	Fr.	Davenport, IA (Assumption)
32	Sandy, Justin***	FS	6-0	200	Sr.	Sioux City, IA (East)
29	Santifer, Jason*	WR	5-8	161	So.	Olathe, KS (Olathe South)
2	Sapp, Benny*	CB	5-10	185	Sr.	Fort Lauderdale, FL (Boyd Anderson/Iowa)
66	Schabilion, John	00	6-3	278	So.	Bettendorf, IA (Bettendorf)
44	Sellers, Clint	LB	5-11	202	Fr.	Chariton, IA (Chariton)
53	Stainbrook, James	LB	6-0	210	Fr.	Independence, IA (Independence)
59	Stamp, Geoffrey	LB	6-2	225	So.	Monticello, IA (Monticello)
46	Stegall, Brian	PK	6-0	189	Jr.	Washington, IA (Washington)
92	Stensrud, Kevin*	DT	6-1	268	So.	Lake Mills, IA (Lake Mills Community)
65	Stigler, Luke	OG	6-4	270	Jr.	Ames, IA (Ames/Iowa Central CC)
31	Stotster, B.J.	CB	5-9	171	So.	Wellsburg, IA (AGWSR)
18	Surrency, Justin*	WR	5-11	175	So.	St. Paul, MN (Concordia Academy)
33	Szymanski, Gordon**	LB	6-3	232	Sr.	Downers Grove, IL (North)
25	Tharp, Matt	FS	6-0	196	Fr.	Webster City, IA (Webster City)
39	Thenhaus, Trent	SS	5-9	189	So.	Clear Lake, IA (Clear Lake Community)
89	Thorn, Andy	TE	6-4	240	Jr.	Waterford, MI (Mott/Iowa)
45	Thuente, Tyler	LB	6-1	222	So.	Decorah, IA (Decorah/Upper Iowa)
36	Tierney, Casey***	LB	6-3	239	Sr.	Alta Vista, IA (New Hampton)
	Triplett, Danny	LB	6-3	235	Jr.	Des Moines, IA (North/Iowa Central CC)
	Trolio, Anthony	WR	6-0	175	Fr.	Ft. Meyers, FL (Bishop Verot)
83	Vorhes, Ray	WR	5-9	175	So.	Marble Rock, IA (Rockford)
60	Wilkinson, Doug	OT	6-5	328	Jr.	Solon, IA (Solon)
86	Williams, Andrew	LB	6-2	224	Fr.	Kirkwood, MO (Kirkwood)
	Wingert, Brian	Κ	6-1	180	Fr.	Cedar Falls, IA (Cedar Falls)
97	Wirth, Nate	DT	6-2	264	Sr.	Cherokee, IA (Washington)
11	Zielinski, Grant	QB	6-1	199	Fr.	Franklin, WI (Franklin)

\*Letters Earned

5 Mitchell, Matthew\*\*\* DE

DT

OG 6-1

6-2

68 Moyer, James

73 Nerem, Kasey

# Numerical Roster

	Player	Pos. TB	<b>Ht.</b> 5-4	<b>Wt.</b> 178	Yr. Jr.	HOMETOWN (High School/JC) Lansing, MI (Sexton)
1	Carter, Richard**		5-10			
2	Sapp, Benny*	CB	6-0	185 195	Sr. Fr.	Fort Lauderdale, FL (Boyd Anderson/Iowa)
2	Daken, Dan	QB WR				Lone Rock, IA (Sentral)
3	Luerkens, Josh		5-11		Jr.	Iowa City, IA (West)
4	Freeney, Terrance	TB	5-8	216	50.	Cedar Falls, IA (Cedar Falls/North Dakota
		DE	0.0	200	C.,	State School of Science)
5	Mitchell, Matt***	DE	6-3	236	Sr.	Waupaca, WI (Waupaca)
6	Johnson, Tyler**	SS	5-10		Jr.	Urbandale, IA (Urbandale)
7		TB	5-6	167		St. Louis, MO (Parkway Central)
8	Cooper, Curtis	CB	5-10	180	Fr.	Blue Springs, MO (Blue Springs)
9	Ivory, Titus**	LB	6-2	222	Jr.	Bolingbrook, IL (Romeoville)
10	Henderson, Raishaun**	CB	5-9	188	Jr.	Milwaukee, WI (Madison)
11	Zielinski, Grant	QB	6-1	199	Fr.	Franklin, WI (Franklin)
12	Ryan, Joe	QB	6-4	210	Fr.	Davenport, IA (Assumption)
13	Petrie, Tom**	QB	6-3	214	Jr.	Plymouth, MN (Wayzata)
14	Boettcher, Aaron	QB	6-3	201	So.	Omaha, NE (Harry A. Burke/Nebraska)
15	Arnold, Ryan*	DE	6-3	260	Jr.	Eldridge, IA (North Scott)
	Butler, Bryan	WR	6-0	189	So.	Powell, OH (Olentangy)
	Ellis, Ben	QB	5-11	189	So.	Cedar Rapids, IA (Kennedy)
	Surrency, Justin*	WR	5-11	175		St. Paul, MN (Concordia Academy)
	Henke, Cory	P/K	6-0	184	Jr.	Waverly, IA (Waverly-Shell Rock/Iowa
10		.,				State)
20	Albrecht, Derc*	SS	6-1	207	So	Ankeny, IA (Ankeny)
	Key, Alphonso	CB	6-0	172	Fr.	Lawton, OK (Eisenhower)
22	Berlin, Tom	CB	5-11	186	Jr.	Urbandale, IA (Urbandale)
	Brown, Jimmie*	SS	6-2	197	Sr.	St. Louis, MO (Riverview
20	brown, Jilline	00	0-2	137	01.	
24	Ottore Drien	TD	E 0	204	C.	Gardens/Highland CC)
24	Otters, Brian	TB	5-9	204		Fredericksburg, IA (Fredericksburg)
	Tharp, Matt	FS	6-0	196	Fr.	Webster City, IA (Webster City)
	Pitts, Darnell	TB	5-6	156	Fr.	Sioux City, JA (North)
	Davis, Nick	LB	5-11	203	Fr.	Eldon, IA (Cardinal of Eldon)
	Lizzi, Jim*	TB	5-11	197	Jr.	Granger, IN (Penn)
	Santifer, Jason*	WR	5-8	161	So.	
	Fowler, Brad	K	5-7	183	Jr.	Cedar Rapids, IA (Kennedy)
	Stotser, B.J.	CB	5-9	171	So.	Wellsburg, IA (AGWSR)
32	Sandy, Justin***	FS	6-0	200	Sr.	Sioux City, IA (East)
33	Szymanski, Gordon**	LB	6-3	232	Sr.	Downers Grove, IL (North)
34	Allen, Lester	CB	5-5	170	Jr.	Des Moines, IA (North/Iowa Lakes CC)
35	Manahl, Ryan	FS	5-11	195	Fr.	Hudson, IA (Hudson)
36	Tierney, Casey***	LB	6-3	239	Sr.	Alta Vista, IA (New Hampton)
39	Thenhaus, Trent	SS	5-9	189	So.	Clear Lake, IA (Clear Lake Community)
	Ehn, Josh	LB	6-0	214		Conrad, IA (BCLW)
41	Heideman, Darin*	LB	6-0	218		Council Bluffs, IA (St. Alberts)
42	Overman, Justin*	LB	6-5	245		Rock Rapids, IA (Central Lyon)
	Kos, Adam	P	6-0	196	Fr.	Kalona, IA (Mid-Prairie)
	Sellers, Clint	LB	5-11	202	Fr.	Chariton, IA (Chariton)
	Thuente, Tyler	LB	6-1	222	So.	
	Stegall, Brian	K	6-0	189	Jr.	Washington, IA (Washington)
	Holmes, Jake	WR	5-8	159		
	Dreyer, Jordan*				Fr.	La Porte City, IA (Union)
10	Davidson, Chad	LB	6-2	215	So.	Cedar Falls, IA (Cedar Falls)
52	Stainbrook James	WR	6-1	185	Fr.	Cedar Rapids, IA (Xavier)
00 E4	Stainbrook, James	LB	6-0	210	Fr.	Independence, IA (Independence)
24	Hermann, John	DE	6-3	254	So.	Clive, IA (West Des Moines Dowling)
00	Hannam, Ross	LB	6-3	224	Fr.	St. Ansgar, IA (St. Ansgar)
58	Harrell, Jonathan*	LB	6-2	228	Sr.	Montgomery, AL (Robert E. Lee/Ellsworth)
59	Stamp, Geoffrey	LB	6-2	225	So.	Monticello, IA (Monticello)
	Wilkinson, Doug	OT	6-5	328	Jr.	Solon, IA (Solon)
61	Bates, Jeff*	OG	6-3	298	So.	Indianola, IA (Indianola)
64	Keller, Joe*	00	6-6	280	Jr.	Urbandale, IA (Urbandale)
65	Stigler, Luke	OG	6-4	270	Jr.	Ames, IA (Ames/Iowa Central CC)
	Schabilion, John	00	6-3	278	So.	Bettendorf, IA (Bettendorf)
68	Moyer, James	DT	6-2	274	Sr.	Waupaca, WI (Waupaca/Ellsworth CC)
70	Geil, Andrew	OC	6-3	252	Fr.	Keota, IA (Keota)
71	Deike, Ben***	OT	6-4	282	Sr.	Marshalltown, IA (Marshalltown)
	Bohner, Ross***	OG	6-4	283	Sr.	Story City, IA (Roland-Story)
73	Nerem, Kasey					
	Newlin, Kyle	OG OT	6-1	285	Fr.	Fenton, IA (Sentral)
78	Rawlins, Tyler		6-5	258	Fr.	Armstrong, IA (Armstrong-Ringsted)
.0	inaviins, iyier	OG	6-3	280	Fr.	Newton, IA (Newton)

79	Kelly, Walter**	OT	6-5	285	Jr.	Iowa City, IA (West)
80	Galles, Eddie*	WR	6-2	193	Sr.	Mankato, MN (Mountain Lake/Minnesota
						West Community & Technical College)
81	Gibbs, Beau	TE	6-4	239	Jr.	Dike, IA (Dike-New Hartford)
82	Reynolds, Lee*	TE	6-3	246	Jr.	St. Charles, IL (St. Charles)
83	Vorhes, Ray	WR	5-9	175	So.	Marble Rock, IA (Rockford)
84	Lindgren, James	WR	6-0	190	Fr.	Odebolt, IA (Odebolt-Arthur)
85	Pochobradsky, K.C.	WR	5-11	200	Fr.	Cedar Rapids, IA (Washington)
86	Williams, Andrew	LB	6-2	224	Fr.	Kirkwood, MO (Kirkwood)
87	Cutright, Brian*	TE	6-4	246	So.	Davenport, IA (Bettendorf)
88	Mays, Marlus**	WR	6-0	201	Sr.	Kansas City, MO (North)
89	Thorn, Andy	TE	6-4	240	Jr.	Waterford, MI (Mott/Iowa)
90	Matthes, Michael	DE	6-5	271	So.	Williamsburg, IA (Williamsburg/South
						Dakota)
92	Stensrud, Kevin*	DT	6-1	268	So.	Lake Mills, IA (Lake Mills Community)
93	Heins, Justin**	DT	6-0	264	Jr.	West Union, IA (North Fayette)
94	Pauly, Nick	DT	6-3	250	Fr.	Cedar Rapids, IA (Xavier)
97	Wirth, Nate	DT	6-2	264	Sr.	Cherokee, IA (Washington)
98	Lobdell, Joe	DE	6-6	252	Fr.	Lena, IL (Lena-Winslow)
*Le	tters Earned					

# **Pronunciation Guide**

Dirk ALL-breck

Derc Albrecht Aaron Boettcher Ross Bohner Dan Daken Ben Deike Dre Dokes Josh Ehn Araf Evans-Sykes **Casey Fencl Eddie Galles** Andrew Geil **Justin Heins** Corv Henke **Raishaun Henderson** Adam Kos Josh Luerkens Rvan Manahl Kasey Nerem **Tom Petrie** K.C. Pochobradsky John Schabilion Brian Stegall Kevin Stensrud Gordon Szymanski **Casey Tierney Ray Vorhes** Brian Wingert

Aaron BECK-er Ross BAA-ner Dan DAKE-in Ben DIKE-ee DREE Dokes Josh EN AIR-uf Evans-Sikes Casey FENCE-ul Eddie GAL-us Andrew GILE Justin HINES Cory HEN-key **Ray-SHAWN Henderson** Adam COSS Josh LURK-uns Rvan Ma-NALL Kasey NEAR-um Tom PEET-tree K.C. Po-co-BRAD-ski John Scha-BILL-yon Brian STEE-gull Kevin STENS-rude Gordon Zee-MON-ski Casey TEER-ney Ray VOOR-hees Brian WING-ert

# 2003 Outlook



The University of Northern Iowa football team has run the gamut of emotions the past two years. In 2001, Head Coach Mark Farley's first season at the helm, the Panthers were one game short of playing for the national championship. Last year, after climbing as high as no. 4 in the polls, UNI finished with a disappointing tie for sixth place in the Gateway Football Conference. Middle ground, and low ground, never is acceptable in the Panther camp, only high ground. So what does 2003 have in store for the UNI faithful?

"We're going into this season inexperienced," Farley said. "There remain a lot of unknowns. We had areas that needed to be solidified during spring ball. We made improvements in some of those areas, while other positions are still up in the air and will require more work in the fall once all the incoming freshmen and the rest of the transfers arrive on campus."

Areas of emphasis during spring drills included the offensive line and special teams. Only one starter returns in the line – senior tackle Ben Deike. All-American kicker Mackenzie Hoambrecker, who signed a free agent contract with the San Diego Chargers, and record-breaking punter Derrick Frost, who signed a free agency with the Philadelphia Eagles, both are gone. The wide receiver corps is thin in experience, including at tight end, and only one experienced quarterback will take the field. There are capable runners coming out of the backfield, but the fullback position is very up in the air. On the other side of the ball, two starters return in the line, all three starting linebackers return, and two starters in the secondary should retain their positions.

The Panthers return 31 of 57 lettermen, including the 10 starters. Those starters include defensive ends Ryan Arnold and Matt Mitchell, Deike, line-backers Jonathan Harrell, Titus Ivory and Casey Tierney, wide receiver Marlus Mays, quarterback Tom Petrie, and defensive backs Justin Sandy and Benny Sapp. There are no super stars in this list – none of the hugely recognizable names that has been the case in the past. Yet, the coaches remain optimistic the team can be successful with the talent in camp.

"We have a lot of depth in certain positions with capable players," Farley said. "Because there are no super stars by name, the strength of this team will be that the players are going to have to count on each other. We see it as a very positive position to be in.


"We feel very good about the potential of this year's starting lineup. There are a number of players that have taken upon themselves to reach the level of ability that is expected of them," Farley added.

Farley also is much more comfortable in this, his third year calling the shots. He believes this is the year much of his system will be in place after phasing out the previous staff's game plans, and the personnel is beginning to fit the system. The game plan may not look that much different to the fan sitting in the stands, but it is more in place in the huddle.

With all this inexperience and the unknowns, this isn't the year to be playing only five home games, but that's the deck the Panthers have been dealt.

"We're a road team this year," Farley said. "We need to take care of our home field when we have the opportunity, and we're going to have to take our team on the road and win at some very tough places. It takes a team to win on the road, and that again plays to the fact we have no real super stars at this time. We have good senior leadership and youth with potential talent. That combination needs to depend on the others to be successful on the road."

The Panthers open the season Aug. 30 at 1-A Iowa State, and have to play at 1-AA non-conference power Stephen F. Austin and host Northwestern State. Road league games will be very challenging at Illinois State, Southwest Missouri State and 2002 playoff teams Western Illinois and Western Kentucky, the defending national champion.



Junior guarterback Tom Petrie will lead the Panthers.

# Quarterbacks

Unlike last year when there was a tight battle at quarterback heading into fall camp, there's no question who will be taking the first snap Aug. 30 in the season opener at Iowa State. Junior Tom Petrie is the only candidate with collegiate game experience and basically can be considered a two-year starter. He led the Panthers to a 6-2 mark in 2001 before ceding the role to Griff Jurgens because of a shoulder injury. Last year, he took over from Jurgens to start the final six games. He redshirted in 2000, so in reality, he's had three years on the turf.

Petrie has completed 215-of-419 passes (.513) for 2,693 yards and 18 TDs over the past two campaigns. He was named the league's Freshman of the Year. He also can be a factor holding the ball and was UNI's second-leading rusher last year due to injuries, gaining 322 yards.

"Tom Petrie is our quarterback," Farley said. "As a junior, this is the season we expect him to become a top level 1-AA quarterback. Behind Tom, there will be quality competition with two redshirt freshmen and three incoming freshmen competing for the backup job."

Nebraska transfer, sophomore Aaron Boettcher, wrapped up the spring as Petrie's top understudy. Redshirt freshman Grant Zielinski is listed no. 3 heading into the fall. Redshirt freshman Joe Ryan played baseball in the spring. Four incoming freshmen will have a chance to compete – Brady Foster of Mason City (IA) High School, Chris Parson of Moore, OK, High School; Eric Sanders of Oelwein (IA) High School and Chris Grooms of Dike-New Hartford High School. All four earned first team all-state honors within their respective classes.

2003 PANTHER FOOTBALL

# 2003 Outlook


# **Offensive Line**

The offensive line was thought to be a strength of last year's team heading into the season. One veteran of the segment – all-American tackle Chad Setterstrom – signed a free agent contract with the New Orleans Saints. A lot has changed in a year with just one returning starter – senior tackle Ben Deike, a two-year starter and the leader of this important group.

Sophomore John Schabilion has been tagged the starter at center heading into the fall. After redshirting in 2001, he saw very limited action last season. Two-year letterwinner Walter Kelly so far has earned the starting job at the other tackle spot. Senior Ross Bohner is listed at left guard heading in the fall, while sophomore Jeff Bates is tagged at right guard.

Also competing for the starting role is Iowa Central Community College transfer Luke Stigler, along with redshirt freshmen Tyler Rawlins and Kyle Newlin, and juniors Doug Wilkinson and Joe Keller. There are several potential linemen, who will appear on campus for the start of pre-season drills in August.

"Ben took on the role of leading this young group through spring drills," Farley said. "We made great progress throughout the winter and spring in terms of body strength. It's a group made up of sophomores becoming juniors, and this is where we hope to make the largest gains. We're also very pleased with Luke Stigler's, Tyler Rawlins' and James Moyer's progress."



Ben Deike is the veteran of the offensive line.

# Wide Receivers

First team all-conference choice Marlus Mays led the Panthers as a junior with 54 catches for 992 yards and five TDs. He's the only returning starter.

"Marlus had a great off-season," Farley said. "He's done everything we hoped for from a leadership standpoint. I expect him to have a special season. Eddie Galles, Justin Surrency and Bryan Butler are the guys I think will take the next step in their ability because they all have a year of experience."

Mays finished the season with five games of more than 100 yards receiving and ranked second in the league and 40th in 1-AA in receptions per game and was first in the Gateway and 19th in 1-AA in receiving yards per game. He



Marlus Mays led the Panthers with 54 catches in 2002.

caught a career-high 13 passes for 219 yards, including an 80-yard TD reception, against Western Illinois.

Galles was the fourth-leading receiver in 2002, catching 18 passes for 217 yards and two TDs in six starts. Surrency played in nine games, catching five passes for 54 yards.

Graduating are the team's second- and third-leading receivers from last year in Ben Sanderson and tight end Ryan Walter, both of whom started all 11 games. Sanderson caught 33 passes for 411 yards and three TDs, while Walter made 22 catches for 223 yards, scoring once.

With Walter's graduation, tight end is another inexperienced slot. Sophomore Brian Cutright played in 10 games last year, catching four passes for 24 yards. Backing him up coming out of spring drills is lowa transfer Andy Thorn, followed by juniors Beau Gibbs and Lee Reynolds. Thorn saw limited action with the Hawks in 2002 and played in four games in 2001 after redshirting the 2000 season. Reynolds played in eight games a year ago, catching just one pass for 16 yards.

The challenge during the spring was to develop the position and to determine how much of a factor the tight end would be in the Panther offense. According to Farley, the addition of Thorn and Gibbs has aided in that process.


# **Running Backs**

The Panthers were expected to be deep and affective in their ground game a year ago with the return of their top six rushers, including Adam Benge and Richard Carter. The two combined for 2,340 yards and 24 TDs in 2001. But Carter went down to a season-ending ankle injury in the second game last year, gaining just 75 yards. Benge carried the load virtually by himself, compiling 1,133 yards and six scores, while quarterback Petrie ended up as the second-leading rusher with 322 yards.

Benge has graduated. Carter returned to spring ball almost 100 percent healed. Also returning is sophomore Jason Breeland who carried the ball 24 times for 122 yards and one score and junior Jim Lizzi, who finished with 140 yards and one score on 31 carries.

The addition of sophomore North Dakota State School of Science transfer Terrance Freeney once again should give the Panthers a one-two punch coming out of the backfield. Freeney sat out last season to work on academics, but he was a first team all-region pick in 2001 after running for 1,429 yards. At Cedar Falls High School, he set the state's all-time career rushing record of





**Richard Carter returns to action after playing** in just two games last year.

the Panthers.

"We need to continue to work on our style of offense based on our personnel, so fullback remains a question mark," Farley explained.

# **Defensive Line**

UNI's defensive line will be a mixture of experience and relatively new faces. The dean of the line is senior end Matt Mitchell. The three-year starter finished 2002 as the team's fifth-leading tackler and tops in sacks and tackles for loss with 69 total stops, including 48 solos. He recorded eight sacks for 38 yards and nine tackles for 31 yards while also recovering two fumbles, breaking up three passes and getting one interception. He was a second team allconference choice.

His bookend is junior Ryan Arnold who started seven of nine games played. Slowed by an early-season ankle injury, he recorded 18 tackles, including 11 solos.

Mitchell and Arnold will be backed up by sophomore John Hermann and redshirt freshman Joe Lobdell, respectively. Hermann saw limited action last season after redshirting in 2001.

The interior of the line lost veterans Terrell Morgan and Robert Hamre. Morgan was the team's seventh-leading tackler a year ago with 42 stops, including 29 solos, three sacks and two tackles for loss. Hamre made 40 tackles, including 31 solos. Stepping in to fill those shoes are junior Justin Heins and sophomore Kevin Stensrud. Both have been plagued by injuries in their young careers. Heins started just one of five games last year, while Stensrud started three of six games.

"Justin Heins and Kevin Stensrud are two gutsy players that can be very productive and they have shown to be just that on the field," Farley said. "Depth is what we need to continue to develop in Joe Lobdell and Nate Wirth. Joe had a very good off-season. We've lost some size in the line, which could be a concern. But we believe we are more athletic than the past two seasons."

6,545 yards, a mark that was broken again this past season.

"We feel very comfortable at running back with Richard Carter returning and feel fortunate that he has been reinstated as a junior," Farley said. "We have Jason Breeland who has great speed and Jim Lizzi coming back from last year. The addition of Terrance Freeney solidifies this group with talent as well as depth." What remains unsolved heading into the fall is the fullback position. Two-year starter Mark Moothart now is a graduate assistant coach with

Linebackers

Perhaps the most experienced segment of the entire team is linebacker where all three starters return, and they will be backed up by at least two players with previous time on the field.

Seniors Jonathan Harrell and Casey Tierney and junior Titus Ivory are the veterans. Harrell, a second team all-conference and All-Newcomer team selection, returns as the squad's second-leading tackler after recording 120 stops, including 68 solos, two sacks and seven tackles for loss. He forced one fumble and recovered three. Tierney was the third-leading tackler with 86, including 53 solos and four tackles for loss in nine games played, while lvory made 63 tackles, 37 solos, five tackles for loss, one forced fumble, one recovery and two deflections.

Also seeing playing time are sophomores Justin Overman and Jordan Dreyer. Overman started four of seven games, recording 38 tackles, 22 solos. while Dreyer started the last game of the year and played eight total. He finished with 10 tackles. Overman is listed as back up to Harrell heading into the fall and Dreyer is listed behind Tierney. Redshirt freshman Andrew Williams should see action behind lvory.

Also vying for playing time are sophomores Darin Heideman and Derc Albrecht, senior Gordon Szymanski and redshirt freshman Ross Hannam.

"We gained size at linebacker," Farley said. "We have the ability to be very good here. Casey could be as good a linebacker as any that we have had these past two years. This could be a breakout year for him. I have a lot of confidence in Overman and Dreyer. Harrell moved to inside linebacker during last season and became our leading tackler after the move. Between he and Casey, we should have a great combination of inside play. I'm also anxious to see how Ross Hannam can continue to progress for us."

Joining the team in the fall will be Iowa Central Community College transfer Danny Triplett, a 2002 first team all-region choice.

# **Defensive Backs**

Two starters also return in the secondary in seniors, free safety Justin Sandy and right corner Benny Sapp. Sandy started all but one game a year ago. and finished as the fourth-leading tackler with 82 total stops, 54 solos. He



Matt Mitchell led the Panthers in sacks and tackles for loss.

# 2003 Outlook

2003 PANTHER FOOTBALL



Jonathan Harrell and Titus lvory are two of three returning starters at linebacker.

also had 10 deflections, second only to Sapp's 11 breakups. Sapp recorded 39 tackles in 10 starts after transferring from Iowa. Both players had a team-high four interceptions apiece. Sandy was named second team all-conference , while Sapp was an All-Newcomer selection.

Missing is strong safety Jarvis Phillips, the team's leading tackler with 129 stops, 57 solos, three forced fumbles, six deflections and one interception, and corner Justin Jansen, who started nine games. Plagued by injuries, Jansen has elected not to return to football. He recorded 40 stops, two deflections and two interceptions.

Filling the slots are redshirt freshman Curtis Cooper at left corner and junior Tyler Johnson at strong safety. Johnson played in all 11 games last season, recording 13 tackles, one deflection and one interception. Backing up Cooper heading into the fall is junior Raishaun Henderson, who saw action primarily on special teams last year, while Johnson's immediate understudy is senior Jimmie Brown, who made 15 tackles as a Highland Community College transfer.

Redshirt freshman Matt Tharp was shifted to free safety from wide receiver in the spring and is listed behind Sandy, while redshirt freshman Alphonso Key is backing up Sapp. Also vying for position is junior Tom Berlin and redshirt freshman Ryan Manahl. Joining the team in the fall is Iowa Central Community College transfer James Idleburgh.


"Sandy and Sapp have been very good leaders for us throughout the off season," Farley said. "We are fortunate to have these quality players. We need Curtis and Alphonso to continue their progress as young players – their spring was very important for them. I think Tyler made a huge impression on everyone in the off season in terms of weight room and testing times. He and Raishaun were impact players for us this spring."

# Special Teams

The Panthers took a huge hit on special teams with the loss of both Hoambrecker and Frost, and return specialist Ben Sanderson. Hoambrecker scored 93 points last season on 25-of-28 field goals, with a long of 59, and 18of-19 extra points. Frost averaged 43.6 yards punting. Sanderson averaged 22.8 yards on 22 kick returns and 10.5 yards on 40 punt returns.

A lot of experimentation was gone through in the spring and no spots are totally locked up heading into the fall. Junior punter and kicker Cory Henke will get competition from incoming freshman Brian Wingert in the kicking area. The other punter in spring camp was freshman Adam Kos.

Justin Surrency, Benny Sapp, Marlus Mays, Richard Carter and Jason Breeland all could see time returning punts or kicks.



Benny Sapp led the Panthers with 11 deflections and four interceptions in his first season in the Purple and Gold.

Also gone is snapper Nick Matsen and possibilities here are offensive lineman Ben Deike and defensive lineman Kevin Stensrud.

"Special teams was a huge area of concern for us in the spring," said Farley. "We experimented with some players. Cory's spring was very important to him. I feel confident in his punting ability but his battle with Brian Wingert will continue into the fall. We also will look to our freshman class to add to a specialist group.."



All-American kicker Mackenzie Hoambrecker signed a free agent contract with the San Diego Chargers.

# Knowing UNI Football



Historically: UNI put its first football team on the field in 1895. The Panthers' alltime record is 537-352-47 in 936 games.

Home Sweet Dome: UNI was 3-3 at home in the UNI-Dome last season, just avoiding its first losing season in the building since 1988, when it was 2-3. It now has just a one-game win streak at home after defeating Southwest Missouri State 25-24 in last year's final game. The Panthers have gone undefeated at home in a season six times since 1990.

The Panthers had a 25-game overall home winning streak heading into the 1992 1-AA semifinal game against Youngstown State. The Penguins snapped the streak with their 19-7 win on December 12.

Prior to a September 24, 1994, loss to McNeese State, UNI had won 29 straight regular-season games in the Dome dating back to the 1989 season when it lost 22-14 to Mankato State in the first game of the year.

UNI is 133-34-1 (.795) in the UNI-Dome. Prior to 1998, the Panthers had two consecutive undefeated seasons in the Dome and were 6-0 in 2001. They were 3-0 at home in Gateway Conference play in 2001 and 1-3 last season. They now are 43-10 in home Gateway games, leading the league in home conference victories.

Tough Schedule: UNI's 2003 non-conference schedule has been rated the 14th toughest in 1-AA by Tony Moss, The Sports Network's Executive Director of 1-AA Football. "The Panthers open on the road against the (Iowa State) Cyclones, and also face two strong Southland opponents (Stephen F. Austin, Northwestern State)," he said.

Still the State's Top Team: UNI has been the top Division I program in the state of Iowa since 1985, compiling a 163-64-1 record (.717) since helping to found the Gateway Conference football division. UNI's 2001 11-3 record marked the 13th straight season it had won at least seven games, while last year's 5-6 mark represented the first losing season since 1988. Prior to last season, that stretch had seen the Panthers compile an impressive 115-44 record. Against Gateway opponents, the Panthers are 80-28-0 (.741), leading the league in wins.

One of last season's losses came to 1-A Oklahoma State. One victory was against 17th-ranked Youngstown State.

The Panthers finished the decade of the '90s as the fourth-winningest 1-AA program, with 89 wins, and they are 23-13 over the past three campaigns.

Title Race: The Panthers placed second in the Gateway Conference in 1997, breaking a string of seven straight shared or outright titles, tied for third in 1998, nailed down third place again in '99, placed fourth in 2000, won the title in 2001 and tied for sixth last season, their lowest finish ever. In all, UNI has won or shared the conference title 10 times in the league's 18 seasons.

OT No Way: UNI is 2-4 in overtime games. The Panthers are 1-1 at home in OT. Two of those extra period games were during the 1-AA playoffs, and the Panthers lost both of them - 27-21 at Boston University in 1993, and 44-41 at Northeast Louisiana in 1987. UNI defeated Cal Poly 29-26 in three OTs last season.

Halftime Lead Speaks for Itself: UNI's double overtime loss to Western Illinois in 1997 and the 20-17 loss in overtime to McNeese State in 1998 were the only times in the decade of the '90s when the Panthers surrendered a halftime lead (UNI led 9-0 at WIU and 7-0 against MSU). Prior to that, UNI had a 53-0 regularseason record when leading at the half.

UNI led third-ranked Youngstown State on the road 17-14 at the half in 2000, but went on to fall 28-24 in the last 1:17 of the game. The Panthers were 8-0 in 2001 when leading at the half and 4-2 last year.

Cutting it Close: In the history of the Gateway, UNI has more one-point wins (eight) in league games than any other league member. UNI is 8-3 in league onepoint games. When the Panthers defeated Western Kentucky 24-23 in 2001 for the league championship, it marked just the second time in conference history in which there were two one-point decisions on the same day. In all, there have been 28 games decided by one point.

Poll Talk: The Panthers dropped out of the Sports Network Top 25 poll for the first time in 1998 the week of October 10. They remained unranked in the Top 25 polls until being ranked 25th at the end of the regular season by both the Sports Network and ESPN/USA Today after winning five straight games to finish the season. The Panthers had been ranked in a Division 1AA poll, either the NCAA's or the Sports Network poll, since September 24, 1990, a string of 96 consecutive polls, the longest streak in the nation, until dropping out of the ESPN/USA Today poll the week of November 3, 1997.

Bring 'Em On: UNI is 104-72-3 (.589) against 2003 opponents. The only teams on this year's schedule where UNI has a losing record against is 1-A lowa State and Division II Northern Michigan. The Cyclones lead the series 15-3-3, while NMU leads the series 12-5.

Early Consideration: Several Panthers should be considered as all-America candidates, including senior linebacker Jonathan Harrell, wide receiver Marlus Mays and tailback Richard Carter.

Returning Conference Honorees: Eleven different players were named to 2002 all-conference teams, including three first-teamers. Returning all-conference players include first-teamer, wide receiver Marlus Mays; second-teamers include senior defensive end Matt Mitchell, senior linebacker Jonathan Harrell and senior free safety Justin Sandy. Harrell also was named to the league's All-Newcomer team, as was returning senior corner Benny Sapp.

Keep an Eye On: Preseason all-conference candidates should include tailback Richard Carter, offensive tackle Ben Deike, linebackers Jonathan Harrell and Titus lvory, receiver Marlus Mays, defensive end Matt Mitchell, guarterback Tom Petrie, free safety Justin Sandy, corner Benny Sapp, and linebacker Casey Tierney.

Record Breakers: The Panthers set or tied several school records in 2002, including Adam Benge's 1,133 rushing yards in a season, Mackenzie Hoambrecker's 59-yard field goal versus Southwest Missouri State (also a UNI-Dome record), his six field goals attempted against Cal Poly, while his five made goals versus Cal Poly and Youngstown State tied a school record (also tied a Gateway record). Derrick Frost's 52-yard punting average against Western Kentucky and his 43.6 season average were school marks, and Marlus Mays set a UNI-Dome record with his three reception TDs against Wayne State.

Weekly Honors: UNI had Gateway Players of the Week selected seven times in 2002, four times by Don Hansen's National Football Gazette, in addition to Mackenzie Hoambrecker being selected The Sports Network National 1-AA Special Teams Player of the Week and a 1-AA.org.College Sporting News 1-AA All-Star once.

NFL Bound: The Panthers have the two highest NFL picks in the Gateway, with center Brad Meester topping out in 2000 in the second round as the 60th pick overall. James Jones was the 57th pick overall in 1991, but in the third round, while wide receiver Dedric Ward was selected in the third round in 1997 as the 88th pick. Ty Talton was picked 137th, in the fifth round, in 1999. The Panthers had five active players in the NFL heading into the 2003 season at press time - wide receiver Eddie Berlin with the Titans, Meester with the Jaguars, Kurt Warner with the Rams, tight end Ryan Hannam with the Seahawks, and wide receiver Jake Soliday with the Cardinals.

Three players signed as free agents this spring – kicker Mackenzie Hoambrecker with the San Diego Chargers, punter Derrick Frost with the Philadelphia Eagles, and offensive lineman Chad Setterstrom with the New Orleans Saints.

Playing the Big Boys: UNI plays 1-A lowa State August 30th, the 22nd meeting between these two schools. The Cyclones defeated UNI 45-0 in 2001 and 42-23 in 1996 after the Panthers had won two straight, the last time in 1994.

# Knowing UNI Football

The Panthers have had some success against teams designated 1-A. They are 1-0 against Ball State (2001), 0-1 against Boise State (2000), 0-1 against Bowling Green State (1947), 0-4 against Central Michigan (last game in 1970), 0-1-1 against Colorado State (last game 1926), 4-5 against Eastern Michigan (last game 1998), 1-13 against Iowa (last game 1997), 3-15-3 against ISU (45-0 2001), 3-0 against Kansas State (last 1989), 0-1 against Minnesota (1987), 0-1 versus UNLV (1975), 2-1 versus Northern Illinois (last 1964), 1-0 against Ohio University (36-21 in '99), 0-2 against Oklahoma State (2002), 0-1 against Pittsburgh (1988), 4-11-2 against Western Michigan (last 1949) and 0-1 against Wyoming (1993).

Most of the success has come in the last 16 years, with an 8-11 mark against 1A teams since 1985.

The Gateway Conference has 23 1-A wins since 1985, and the league was 1-7 against 1-As last year.

Hat Out of the Shoot: UNI is 53-44-7 in season openers and 10-3 in the last 13 years. UNI defeated Division II Wayne State (MI) 34-0 in last year's season opener, its fifth straight victory to start the season. The Panthers open up at Iowa State this year on Aug. 30th.

**Nationally Ranked:** The Panthers ended the 2002 season ranked in the top 50 nationally in 1-AA in 10 individual categories. Adam Benge was ranked 16th in the nation in rushing, Marlus Mays was 40th in receptions per game and 19th in receiving yards per game, Jarvis Phillips was 10th and Jonathan Harrell 21st in tackles, Ben Sanderson was 34th in all-purpose running, 33rd in punt return average and 45th in kick return average; Derrick Frost was seventh in punting, and Mackenzie Hoambrecker was 11th in scoring and first in field goals.

As a team, the Panthers were 46th in rushing offense, 14th in punting and 34th in punt returns.

Henoring Within: Team awards handed out at the annual banquet included placekicker Mackenzie Hoambrecker being named the team's MVP. Special teams MVP honors went to Ben Sanderson, while the Stan Sheriff Award, given to the player by the coaches who is the most inspirational, went to fullback Mark Moothart.

Turf vs. Grass: Over the past 12 years, UNI is 15-15 on natural grass, including 0-4 in 1997, 0-1 in 1998, 2-1 in 1999, 1-0 in 2000, 4-1 in 2001 and 1-0 last year after defeating Cal Poly. It is 26-16 on artificial surfaces on the road. Only two of this year's games will be played on natural surfaces – at Iowa State and at Western Illinois.

**Staff Changes:** D.J. Vokolek was named UNI's assistant head coach and in charge of the linebackers this spring. Secondary coach Rob Bolks was named recruiting coordinator with the departure of assistant Todd Eagen, Bill Inge was moved to the defensive line after coaching the linebackers last year, Ron Landphair was put in charge of the running backs after assisting with the defensive backs a year ago, while former fullback Mark Moothart was put in charge of the tight ends in his graduate assistant role.

Senior Good-byes: UNI said goodbye to 18 seniors at the end of the 2002 season, including tailback Adam Benge, guard Brodie Brelsford, receiver DeMarus Davis, punter Derrick Frost, defensive tackle Robert Hamre, kicker Mackenzie Hoambrecker, guard Kris Jongejeugd, quarterback Griff Jurgens, corner Moses Joseph, snapper Nick Matsen, fullback Mark Moothart, defensive tackle Terrell Morgan, center Ryan Ozbun, wide receiver Brad Richtsmeier, wide receiver Ben Sanderson, offensive tackle Chad Setterstrom, defensive tackle Zach Stien, and tight end Ryan Walter.

Streaking: The Panthers hold the league record for consecutive Gateway wins at 13, accomplished from 1993-95.

**Driving the Ball:** UNI's offense generally has been big on third downs, while its defense also has been up to the task. The Panthers converted nearly 43 percent (89-208) of its third downs in 2001, while the opponents were 78-of-194 for 40.2

percent. UNI completed 50 or more percent of its third down conversions four times in 2002, against Ball State, Southwest Missouri State, Western Kentucky and Maine. Here is a breakdown of conversions on third down in 2002:

		i anna aovin ni ze	10L.
Opponent	UNI	Opponent	W/L
Wayne State	3-13 (.188)	2-17 (.105	W
@Oklahoma State	6-19 (.316)	5-16 (.313)	L
Stephen F. Austin	4-11 (.364)	5-15 (.333)	W
@Cal Poly	8-20 (.400)	4-16 (.250)	W
Western Kentucky	3-14 (.214)	8-15 (.533)	L
@Southern Illinois	5-12 (.417)	9-15 (.600)	L
@Youngstown State	7-17 (.412)	6-15 (.400)	W
Illinois State	4-14 (.286)	9-18 (.500)	L
@Indiana State	5-13 (.385)	4-13 (.308)	L
Western Illinois	7-19 (.368)	6-15 (.400)	L
Southwest Missouri State	6-15 (.400)	6-15 (.400)	W

**UNI Players Cited Often:** Eastern Kentucky has been represented a total of 22 times by 20 players on the AFCA (American Football Coaches Assoc.) Division 1-AA Coaches' All-America Team since 1979. The Colonels are followed by Appalachian State (14/10), Georgia Southern (14/11), Delaware (13/10), Grambling (12/11), UNI (12/9), Jackson State (11/10), and Holy Cross (10/9), among current 1-AA schools.

The Southern Conference is tops among all 1-AA conferences with 82 appearances by 71 players on the same all-America teams. Following the Southern are the Atlantic 10 (81/73), Gateway (52/49), Ohio Valley (48/45), Southland (47/43), Big Sky (45/46), Southwestern Athletic (37/35), Patriot (31/30), Mid-Eastern Athletic (22/22), Ivy League (18/18), Pioneer (8/8) and Metro Atlantic Athletic (2/1).

**Good Starts:** Of current Gateway teams, a league team has started conference play 4-0 19 times, including UNI in 2001. All finished second or better in the league standings. Sixteen of the 18 teams earned playoff berths, with 13 winning the GFC title. UNI started 5-0 in 1985, 6-0 in 1987 and '94, 5-0 in 1995 and '96, and 4-0 in 2001, and won the league crown each time.

**Young Blood:** Redshirt freshman quarterback Tom Petrie became UNI's first freshman to start at quarterback in 2001 dating back to at least 1949. He led UNI to a 6-2 record before ceding the starting role to junior Griff Jurgens due to shoulder injuries. He started the last six games last year and went 2-4.

Petrie was named one of eight finalists for 1-AA Freshman of the Year by Dopke.com, joining Portland State running back Ryan Fuqua, Alcorn State quarterback Donald Carrie, Sacramento State quarterback Ryan Leadingham, Southeast Missouri State quarterback Jeremy McDowell, Eastern Kentucky running back C.J. Hudson, Sacramento State receiver Fre Amey, and Delaware defensive specialist Sid Haugabrook. He also was named the Gateway Conference's Freshman of the Year.

**On the Tube:** When UNI defeated 17th-ranked Youngstown State 22-7 last season, it represented the Panthers' third straight win on Gateway television. They now are 3-2 overall when shown on the conference package. YSU had been undefeated in seven games on Gateway TV.

**UNI Versus the Top 25:** The Panthers own a 41-25 record over teams ranked in the 1-AA Top 25 since 1985. UNI defeated 17th-ranked Youngstown State 22-7 and lost to no. 8 Western Illinois 35-12 last season.

**Scoring Against OSU:** When UNI drove 44 yards in eight plays on its first possession against Oklahoma State last year, culminating in a five-yard TD run by Adam Benge, it was the first score against the Cowboys by a 1-AA team in three contests.

**Non-Conference Success:** The Panthers won their fourth non-conference game of the 2002 season at Cal Poly. UNI is the only original Gateway member to win at least two non-conference games each year. The Panthers now are 83-37 against non-conference teams since 1985.





**On The Map** UNI senior offensive tackle Chad Setterstrom was the featured 1-AA player in USA Today last August.

Gateway Openers: UNI now is 12-6 in Gateway Football Conference openers.

6 UNI 29-20 in Cedar Falls in 1999 and 14th-ranked UNI defeated 12th-ranked WIU 17-14 in Macomb, IL, in 2001.

ay Openers: UNI now is 12-6 in Galeway Football Conference openers. Playin 1 schedule

**GFC Ranked vs. Ranked:** There have been 42 times in which two Gateway teams ranked in the top 25 played one another. The home team is 24-18, while the higher-ranked team is 23-19. Eight times the meeting involved teams that were both ranked in the Top 10.

UNI has played in five of those games when the two teams have been ranked in the Top 10, and has a 3-2 record in such contests. The third-ranked Panthers defeated fifth-ranked Southwest Missouri State in the Dome in 1996, 38-31; no. 3 UNI defeated no. 8 Western Illinois 30-6 at home in 1996, no. 10 Illinois State defeated third-ranked UNI 47-28 in Normal, IL, in 1999, no. 9 Youngstown State defeated no.

Playin' the Best: All eight Gateway schools ranked in the top 32 of the toughest schedules at the 1-AA level. UNI's 2002 schedule ranked as the 29th toughest slate

**Movin' Up the Ladder:** Senior tailback Adam Benge finished his career as the league's eighth all-time leading rusher with 3,406 yards. Senior placekicker Mackenzie Hoambrecker finished his career with two of the conference's longest field goals, including his league-leading 59-yarder booted in the final game against Southwest Missouri State.



# Homegrown in Iowa

**BEN DEIKE** Offensive Tackle Marshalltown, IA

"UNI is home. My father played here and my mom was a pom pom girl for the Panthers. I wanted to follow in my dad's footsteps. I am so thankful that coaches Mark Farley, Rick Nelson and Bill Salmon came back to the program. They played here at one time and know the importance of keeping the winning tradition."





# JUSTIN SANDY

Free Safety Sioux City, IA

"I chose UNI because as a school, it satisfied three of my priorities. One was that UNI was a school that gave me the opportunity to play a high level of football very early in my college career, It also gave me an opportunity to receive a quality education. Finally, UNI's location allows my family to come to my games, along with me being able to visit them when I want."




KEVIN STENSRUD Defensive Tackle Lake Mills, IA

"I chose UNI because of its tradition of dominance in the Gateway Football Conference. I am a competitor, I like to win, so I chose UNI."


CASEY TIERNEY Linebacker Alta Vista, IA

"The reason I chose UNI is because of the great tradition and the family atmosphere. UNI is known for its hard work and dedication and I wanted to be part of a winning program."



# The Staff





# MARK FARLEY

# Head Football Coach (UNI '86)

Mark Farley is entering his third season as head coach of the UNI Panthers and has never felt more at home. Once known as the "walk on from Waukon" when he wore a Panther football uniform, Farley returned to his alma mater as its head football coach when he was announced as Mike Dunbar's replacement in a Press Conference held April 3, 2001.

"This is home to me," he said.

"Through football, I've been presented with great opportunities in my life and this is by far the best experience. I am so excited for this opportunity."

In his first season, Farley led the Panthers back to the 1-AA elite. UNI finished 11-3 overall in 2001, placed first in the Gateway Football Conference with a 6-1 mark, and advanced to the 1-AA national semifinals for the fifth time in school history. It was the Panthers' first conference title and playoff appearance since 1996.

During the season, UNI defeated five ranked 1-AA opponents and 1-A opponent Ball State, which went on to defeat Motor City Bowl-bound Toledo later in the year. The Panthers finished the season ranked fourth in both The Sports Network and ESPN/USA Today final 1-AA polls.

The conference and the nation took notice. Farley was named the league's Bruce Craddock Coach of the Year and American Football Coaches Association (AFCA) Region 4 Coach of the Year. He placed third in the Eddie Robinson Award balloting, an honor given to the top 1-AA coach by The Sports Network. He received 16 first-place votes, the most of any candidate. He sits atop the Gateway Conference with the best record of all rookie coaches. Last year's 5-6 season did not live up to pre-season expectations following the success of 2001. Injuries, graduation and inexperience on the defense took a toll.

"We had too many intercepts, too many fumbles, and with the inexperience of the defense, we couldn't close games," Farley said. "The total focus (during the off-season) was on what we needed to do for this year in recruiting. We needed to strengthen our weaknesses. We're working toward a balance. (The first year), we lost too much on defense. This year, the offense and special teams take a hit."

Farley grew up not far from Cedar Falls, IA, and the UNI-Dome, in a small community called Waukon. He was a three-sport standout at Waukon High School. He played quarterback his junior year and tailback his senior year, while at the same time playing strong safety. He was a forward on the basketball team (all-conference two years) and a pitcher and short stop for the baseball team (all-conference three years). Despite his success, he wasn't highly recruited and he took a year off before pursuing his college degree.

His job as a truck driver brought him through Cedar Falls each Monday, when he'd drop in to check out the Panther football team. In the fall of 1982, he walked on to the team, redshirting that first season. He received the Special Team Award his second year, then became a starting inside linebacker three years. He earned honorable mention all-American honors twice, was named Gateway Conference co-Defensive Player of the Year, was selected as a team co-captain, and was named a two-time academic all-American. He led the team in tackles three consecutive years.

During Farley's three years as a starter, UNI compiled a 27-7-1 record and advanced to the 1985 1-AA semifinals.

"When I came in (to the UNI-Dome), I wanted to play," Farley said, "and I went to school and I found out how important school is in the area of academics. When I came up (for his interview), I wanted to stop back (at the Dome). I came to the doors and I stood on that balcony on the concourse and I just wanted to get that

# energy from the Dome, because there's still something about this place. When I looked at the banners and remembered the players that were here, we can be proud of this university in football."

Head Coach Mark Farley

Farley went straight from a player to a graduate assistant for two years under Coach Darrell Mudra and then was elevated to a full-time assistant. Between 1987-96, he was the position coach for such former UNI greats as Bryce Paup, James Jones, William Freeney and Andre Allen. Paup and Jones went on to play in the NFL, of course, while Allen and Freeney played in the Arena League and CFL. Four times Farley's players were named league Defensive Players of the Year.


In total, he coached five UNI all-Americans and 22 all-conference selections the first time around. He also was the staff's punt return specialist. That segment had a NCAA average ranking of sixth from 1989-1993, with two second-place statistical rankings. He also served as the team's Strength and Speed Coordinator as he was a Certified Strength and Conditioning Specialist and a Certified Level 1 Coach of the U.S. Weightlifting Federation. He designed and coordinated the reconstruction of UNI's strength facility and implemented individualized computer weight training programs.

With the success of individual players, the Panther program grew into a national power under Mudra and then, Terry Allen. UNI won seven consecutive Gateway titles, made seven straight 1-AA playoff appearances between 1990-96, eight total, including advancing to two semi-final games. The Dome was packed with several sellouts.

In an interview following Farley's hiring, Mudra, a former head coach at Florida State, now retired and living in Florida, said, "I had three helpers who went on to become NFL head coaches. Farley is as good as any coaching prospect I worked with. I just feel like (UNI) couldn't have hired a better guy. He's a perfect fit for that situation. I think he's bright – real bright. Probably the most important thing is, he's really involved in football. If you cut his head open, nothing would come out but footballs. He's real intense."

Jones, a 1991 NFL third-round pick by the Cleveland Browns, said of Farley in a post-hire interview, "He makes athletes get the most out of themselves. One thing all of us under him did was work hard. That's the way he coached it, and that's what he expected out of you. He was just one of those coaches you just wanted to go out there and play your hardest for. He'll probably still have (that) energy when he's 65. That's just Coach Farley."

When Terry Allen left the Panthers in 1997 to become head coach at the University of Kansas, Farley was one of UNI's assistants to follow. Farley was the Jayhawks' inside and outside linebackers coach. In Lawrence, he coached two all-



# Head Coach Mark Farley

Big 12 players, one all-American and five Players of the Week. He produced the KU all-time sack leader for season and career and recruited the 1999 Big 12 Newcomer of the Year. He was rated as one of the top recruiters in the Midwest by MoKan Recruiting Service. He also assisted with the punt return and block specialists. His players blocked or returned a punt for a touchdown against 11 of the league teams at least once.

UNI assistant Rob Bolks coached Farley as a prep and rejoined him on KU's staff.


"In my opinion, (Farley) was the best recruiter we had at Kansas," he said in an interview prior to being re-hired at UNI. "In a way, he was like a bulldog, he did such a thorough job recruiting kids."

At the press conference announcing Farley's appointment, UNI Director of Athletics Rick Hartzell, himself a UNI alum, said, "It took me about an hour to find out what all of you knew a long time ago. Before it was over, we both had tears in our eyes about what (UNI) means to us. There are a whole lot of Panthers out there in the world that are really proud today."

Having worked under, or played for, three of the best football minds in Mudra, Earle Bruce and Allen, there's little doubt Farley knows football. But it's also his passion, not only for the game, but for the University of Northern Iowa, that after just one season already carryed the Panthers back to the glory days and the 1-AA playoffs, something which hadn't been accomplished the previous four years.

"This program is not broken," Farley said upon his appointment. "They've (previous staff) done a good job in it. We just want to take it a step higher, raise the bar to our expectations at the University of Northern Iowa. We want to win the Gateway – we WILL win the Gateway. We have to reestablish ourselves. People are scared to come in (the UNI-Dome). We want to fill this place. You don't know how exciting it was as a player and as a coach when (the crowd) all stood up, 16,000 people, with keys ringing all the time on kickoffs."That's neat. I love it when the opposing team stands at that doorway down there and that is all happening.

"I want our players to feel that, because that is a special feeling, and that is why we're here and that's what we're after to achieve, because if you win the Gateway, you can win the national championship, that's how tough this conference is."



Farley also is a players' coach, a coach willing to listen to his players, but who also sets high standards for his team. He set the tone in his first meeting with the squad.

"The first thing that we talked about was this program," he said. "This program is the most important thing. It was here before we were here, and it will be here after we leave. Right now, we represent this program and this university. We represent the community, we represent the state, and we will do everything that we can to put UNI football at the level we're proud of and always have been at this university. When I'm talking about the program, I'm talking about alumni. This place is important to them, just as it is to me.

"Our players will represent the university and the community and I will hold them to that, because this is our program as a community and as a state, and we're at Northern lowa and we're proud to be here."

# **The Farley File**

# Awards & Honors

\*2001 AFCA NCAA 1-AA Region 4 Coach of Year

- \*2001 Gateway Bruce Craddock Coach of the Year
- \*Placed 3rd in 2001 Eddie Robinson Award balloting
- \*Best record (11-3) of all Gateway Conference rookie coaches

# **Coaching Experience**

*1986-88	Graduate Assistant, University of Northern Iowa
*1989-97	Assistant Coach, University of Northern Iowa (Inside &
	Outside Linebackers, Punt Return Specialist, Strength &
	Speed Coord.)
*1996	Recruiting Coordinator, University of Northern Iowa
*1997-2000	Assistant Coach, University of Kansas (Inside & Outside
	Linebackers, Punt Block/Return Specialist)

\*2001-Present Head Coach, University of Northern Iowa

# Education

- \*Waukon (IA) High School, 1981
- \*University of Northern Iowa, 1987 (Bachelor of Arts, Education)
- \*University of Northern Iowa, 1994 (Master's in Health Education)

# **Playing Experience**

\*University of Northern Iowa, 1983-86

# Highlights

- \*Three-year starter at inside linebacker
- \*Led the team in tackles 1984-86
- \*1985 Gateway Conference Co-Defensive Player of the Year
- \*Co-captain of 1985 1-AA national semi-final team
- \*Three-time first team all-conference
- \*Two-time honorable mention all-American
- \*Two-time academic all-American
- \*Outstanding Senior Athlete-Variety Club of Iowa
- \*UNI Purple and Old Gold Award

# Personal

- \*Born:
- \*Hometown: Waukon, IA
- \*Family: Wife Lori; sons Jake, 11, and Jared, 6; and daughter Jamie, 9.



# Head Coach Mark Farley

# Farley vs. All Opponents

As a Head Coach	W	L	Т	Pct.
Ball State	1	0	0	1.000
Cal Poly	2	0	0	1.000
Eastern Illinois	1	0	0	1.000
Illinois State	0	2	0	.000
Indiana State	1	1	0	.500
Iowa State	0	1	0	.000
Maine	1	0	0	1.000
Montana	0	1	0	.000
Oklahoma State	0	0	0	.000
Southern Illinois	1	1	0	.500
Southwest Missouri State	2	0	0	1.000
Stephen F. Austin	1	0	0	1.000
Wayne State (MI)	2	0	0	1.000
Western Illinois	1	1	0	.500
Western Kentucky	1	1	0	.500
Youngstown State	2	0	0	1.000
Totals	16	9	0	.640
•				

# **Quoting Coach Farley**

# Explain your thoughts on UNI's aspirations for a national championship.

"There is only one door that has not been open through all the great years of UNI football and that is the doorway that opens to a national championship. To attain that level for this University and our program would finalize for many that their university finished what they themselves had started. Our tradition-rich program would be complete."

### What are your thoughts on returning to the University of Northern Iowa?

"As a former Panther, there is a feeling of personal responsibility to make sure our team represents all the things that we as alumni feel the University of Northern lowa represents and that includes character, class, and a work ethic that will persevere any obstacles that we incur."

### What are your coaching philosophies at UNI?

"We will build our talent to match the environment we play in and that is the UNI-Dome. Playing on a fast surface with perfect conditions plays towards finesse on offense and speed on defense. Special teams will be our trademark as the variable that we will work to perfect and use to swing momentum."

### Talk about the UNI football tradition.

"There are high expectations at the University of Northern Iowa as there should be. There is nothing wrong with expecting excellence. The standards were set through years of work and effort that produced playoff appearances and league championships. Tradition happens over time and we are very fortunate for those that came before us."

### Talk about your current staff.

"We are very fortunate to have the staff we do teaching our team. Every coach on our staff cares about UNI and about student-athletes. They are teachers first and all bring a certain ownership to being a member of the community, as well as the University."

### What about the recruiting of student-athletes?

"The core of our program will be the development of freshmen from the state of lowa. We will then go beyond our borders to find the difference-maker that will impact our program and solidify our talent needs. I will always maintain that we can compete at our level of excellence with recruited freshmen that have an attitude, work ethic, and desire to be the best at what they do. The intangible of desire and love for your school and teammates are developed over time and will be the attributes that will extend the great tradition of UNI football."

# What They are Saying...

### DR. ROBERT KOOB - President, University of Northern Iowa

"Coach Farley's affable demeanor, commitment to student as well as athletic success, and his intense competitive spirit make him a great asset to UNI."

**RICK HARTZELL - Director of Athletics, University of Northern Iowa** 

"I continue to be impressed by the job that Mark is doing to rebuild our football program into the type of program that has the potential to be a championship caliber team every year. He is building with lowa and mid-west student-athletes as the base and he has re-established the quality relationships necessary with high school coaches. He cares so much about UNI and this head coaching job and he has done everything he can to help this athletic department by being a 'team' player. He is great to work with, has a huge work ethic and he cares about football players as people. We could not ask for more."

### TERRY ALLEN - Associate Head Football Coach, Iowa State University (former UNI, Kansas head coach)

"Mark Farley coaches in the same manner in which he went from being a walk on to becoming the Gateway Football Conference Defensive Player of the Year, which is a cross between great dedication and unbelievable determination. I truly believe you see those qualities come shining through when you watch a Farley coached team."



Jamie (front) Jake, Lori, Mark and Jared Farley



# **BILL SALMON**

# Associate Head Coach/ Offensive Coordinator/ Wide Receivers (UNI '72)

Head coach Mark Farley isn't the only member of UNI's coaching staff that has returned home to his roots. Bill Salmon is a native of Cedar Falls, a graduate of Cedar Falls High School, and a UNI football alum.

Highly regarded as one of UNI's best quarterbacks ever, Salmon (SAHL-mun) rejoined the Panther staff in 2001 as Associate Head Coach, Offensive Coordinator and assistant in charge of the wide receivers after spending the previous four years as the Offensive Coordinator, and running backs coach his final two years, at the University of Kansas.

"It's still UNI," he said upon his return to the Cedar Valley. "Still football. Still people I know. It's easy. This is home."

Salmon started three years at quarterback (1973-75) for the Panthers and was known for his excellent throwing arm, quick release, great quickness, speed, football knowledge (he called about 75 percent of his own plays), and was superb at running the Panther veer attack. He ran as good as any running back, and was not afraid to do so.

He was a third team all-America selection and North Central Conference Offensive Player of the Year following his senior campaign when he led UNI to the NCAA Division II playoffs. He set a multitude of school records, including throwing for 4,342 regular season career yards and gaining 5,371 yards in total offense. He was drafted in the 10th round by the Minnesota Vikings, but an off-season knee injury ended his playing career.

Former UNI Athletic Director and Head Football Coach, Stan Sheriff, call Salmon "the greatest and smartest quarterback I've ever coached. He can throw the ball a mile, runs like any back and could even kick if we asked him to. I've never seen a quarterback with as much talent, confidence, poise and knowledge as Bill Salmon has. But it's his take-charge attitude and game-breaking capabilities which really makes him great."

Salmon first served as a UNI assistant from 1983-96, coaching the wide receivers and running backs. He was Farley's first appointee when he was hired at UNI.

"Trust is the no. 1 reason," Farley has said when describing why he wanted Salmon on his staff. "I was a defensive coach and I wanted someone I could turn the offense over to, and let them control that phase of the game." Widely known as a throwing team in the past, Salmon somewhat shifted UNI's focus in 2001 from the pass to the run because of the talent available. The Panthers averaged 289.5 passing yards and 149.5 yards rushing in Coach Mike Dunbar's last year at the helm. In 2001, the Panthers averaged 164.9 yards passing and 191.4 yards on the ground. The Panthers ran for 161.7 yards and passed for 200.6 yards a year ago.

He now has coached 13 Panther all-conference selections and four all Americans, including wide receiver Dedric Ward, who was a third-round selection



**Bill and Kim Salmon** 

by the New York Jets. His wife's name is Kim. He was born Jan. 27, 1954, in Des Moines, IA, and graduated from Cedar Falls (IA) High School in 1972, where he was an all-conference, all-district, all-state and team MVP.

in the 1998 NFL draft

### Getting to Know Coach Salmon

\*Who provided the greatest inspiration to you growing up and why? "My brother. He was the best high school basketball player in the state. I never could shoot, though. I always blamed it on him, because all I did was rebound his shots and pass it to him when I was little."

\*Who were your favorite sports heroes growing up? "Besides my brother, any quarterback in the NFL, whoever was having a good year at the time."

\*What did you want to be when you were little? "One of those NFL quarterbacks."

\*What made you decide to get into coaching? "To be able to stay involved with this great game."

\*What do you personally get out of coaching? "I love the kids, and I still feel the adrenaline before a game."

\*Who would you really like to meet, or have met while they were alive? "I've met her. My wife, Kimberly."

\*What is the most memorable sporting event you have ever attended or been a part of as an athlete or coach yourself? "As a player, the infamous 'Mud Bowl'. Coaching – it had to be at Texas A&M when I thought the press box was going to fall over when the crowd did its rocking back and forth and the press box was moving with it. (Coach Terry Allen) couldn't figure out why I was laughing while I called the plays. I must be one of those people who laughs when scared."

\***Top players you've coached.** "At UNI, there have been a lot, so I don't want to leave anyone out, but one guy that might come as a surprise to some is (tight end) Brian Baker. He could catch anything. He has the best set of hands on anyone I've ever seen. Now when it came to blocking, that was a different story. Brian may not make that list."

# **The Salmon File**

### Honors & Awards

\*2001 UNI Athletics Hall of Fame

# **Coaching Experience**

*2001-Present	UNI	Associate Head Coach/Offensive
		Coordinator/Wide Receivers
*1998-00	Kansas	Offensive Coordinator/Running Backs
*1997-99	Kansas	Offensive Coordinator/Tight Ends
*1996	UNI	Wide Receivers
*1988-95	UNI	Running Backs
*1986-87	UNI	Wide Receivers
*1983-85	UNI	Running Backs

### Education

\*University of Northern Iowa (Bachelor's), 1980

# **Playing Experience**

\*University of Northern Iowa, 1972-76

\*1974 Honorable Mention All-American, Honorable Mention All-North Central Conference

\*1975 North Central Conference MVP, 1st team all-conference, 3rd team All-American

\*Set nine school records

### Personal

\*Born: in Des Moines, IA \*Hometown: Cedar Falls, IA \*Family: Wife Kim





# **D.J. VOKOLEK**

Assistant Head Coach/ Linebackers (Nebraska-Kearney '92)

D.J. "Dennis" Vokolek was named assistant head coach and in charge of the linebackers in March.

Since 2000, Vokolek had been the defensive coordinator at the University of Nebraska-Omaha.

The 2000 defensive unit finished first in the North Central Conference in total defense when the team won the league title and participated in the NCAA Division Il playoffs. The 2001 team also advanced to the playoffs.

From 1997-99, Vokolek coached the linebackers and served as academic coordinator at UNO. The 1998 defensive segment finished second in the league in total defense and was first against the run. That squad also advanced to the playoffs.

Between 1993-95, Vokolek was a graduate assistant at UNO. He spent the 1996 season as the defensive secondary assistant and recruiting coordinator at Wayne State College. He also has been a physical education instructor at both UNO and Wayne State since 1994.

Vokolek was a three-year team captain as a defensive back and linebacker at Nebraska-Kearney, earning all-Nebraska NCAA II honors each year. He earned his Bachelor of Science degree in Biology in 1992 from Kearney and his master's in Physical Education from UNO in 1996. He and his wife, Pam, have two children son Travis and daughter Leah.

He takes over the linebacker corps from Panther assistant Bill Inge, who has been re-assigned to the defensive line.

# Getting to Know Coach Vokolek

### \*Who provided the greatest inspiration to you growing up and

why? "My grandfather. He always had words of encouragement and advice for me when our family would come to visit. He had a presence about him that made me respect his accomplishments as a family man, and a coach."

\*Who were your favorite sports heroes growing up? "Michael Jordan, Larry Bird, Walter Payton."

\*What did you want to be when you were little? "A professional football player."

knew I couldn't continue to play, so coaching was the next best thing.'



# **The Vokolek File**

# **Coaching Experience**

2000-02	Nebraska-Omaha	Defensive Coordinator/Linebackers
1997-99	Nebraska-Omaha	Linebackers/Academic Coordinator
1996	Wayne State College	Defensive Secondary/Recruiting
		Coordinator
1995	Nebraska-Omaha	Graduate Assistant/Defensive Line
1993-94	Nebraska-Omaha	Graduate Assistant/Linebackers

### Education

\*1

- \*Nebraska-Omaha (Master's Physical Education), 1996
- \*Nebraska-Kearney (Bachelor's Biology), 1992

### **Playing Experience**

\*Nebraska-Kearney, 1988-91 \*Three-year team captain

\*Three-time All-Nebraska NCAA II honors

### Personal

- \*Born:
- \*Hometown: Lincoln, NE
- \*Family: Wife Pam, son Travis, 5, daughter Leah, 3

\*What do you personally get out of coaching? "Satisfaction of competition (I love to compete), and the opportunity to work with young men and maybe, hopefully, make a small difference in their lives. The relationships you develop with your players and seeing them succeed on the football field and later in life give me great satisfaction."

\*Who would you really like to meet, or have met while they were alive? "Michael Jordan."

\*What is the most memorable sporting event you have ever attended or been a part of as an athlete or coach yourself? "My last college football game as a player."

\* Top players you've coached. "Jason Bartling, Ryan Hoffman, Abrian Stovall (all-conference, and all-American, Division II football players) from the school I last coached."



# **ROBERT "ROB"** BOLKS

**Defensive Secondary**/ **Recruiting Coordinator** (lowa State '74)

A key ingredient in UNI's past successes on the field and the team's recent resurgence is the passion and vested interest in the Panther program by

the coaching staff. One more ingredient to that mix was added two winters ago with the re-hiring of Rob Bolks as a secondary assistant. He assumed the additional duties of Recruiting Coordinator this spring.

Bolks returns to UNI after previously serving the Panthers as a defensive backfield aid and recruiting coordinator from 1985-88. During that tenure, the Panthers earned Gateway Conference titles in 1985 and '87, when they reached the national

Defensive Secondary/Becruiting



semi-finals both years. UNI was ranked fourth in the final 1-AA poll those years. During those four campaigns, UNI recorded a 33-15-1 record.

Prior to being re-appointed to the staff, Bolks was Director of Football Operations at Kansas under former UNI mentor Terry Allen beginning in 1998. He spent the 1997 season as Defensive Coordinator and secondary coach at Northern University High School in Cedar Falls, and prior to that, was Defensive Coordinator and secondary assistant at Idaho State University from 1994-96.

Additional experience includes serving as linebacker assistant at Western Illinois from 1992-94, graduate assistant and linebacker coach at Vanderbilt for the 1991 season, defensive backfield coach in 1989 at Murray State, and head coach briefly in 1985 at Butler County Community College after serving as Defensive Coordinator and secondary coach there beginning in 1983.

He also was an assistant at Independence Community College from 1981-82 and at Highland Community College in 1980. From 1977-79, he was head coach at Allamakee Community High School in Waukon, IA, when he coached Farley as a prep.

Besides coaching Farley in high school, Bolks has coached such former UNI greats as Eddie Grimes, James McFadden, AI Speicher and Cedric Hill while they played at Independence; and Butler County 1985 UNI signees Pat Bullock, Keith Majors and Kevin Pew.

Bolks served as a graduate assistant at his alma mater, Iowa State, from 1974-77 under Earle Bruce. He played defensive back for the Cyclones, including in 1971 when they played in the Sun Bowl and in the 1972 Liberty Bowl under Head Coach Johnny Majors. He earned five letters total at ISU, two in football and three in track. He graduated from ISU in 1974.

Bolks was born May 16, 1952, in Sioux City, IA. He's a 1970 graduate of Boyden-Hull High School in Hull, IA. He earned 15 varsity letters there in four sports and was a two-time state champion hurdler. He is married to the former Lori Shaner of La Porte City, IA.

Free safety Justin Sandy received second team all-conference honors last season under Bolks' tutelage, while strong safety Jarvis Phillips was named honorable mention all-conference and to the Gateway's All-Newcomer Team.

# Getting to Know Coach Bolks

\*Who provided the greatest inspiration to you growing up and why? "Sports figures who succeeded in their fields, especially those who overcame long odds or handicaps."

\*Who were your favorite sports heroes growing up and why? "Mickey Mantle, Jim Ryan." \*What did you want to be when you were little? "A professional athlete."

\*What made you decide to get into coaching? "The love of the games and the competitive nature. I considered coaching to be the next best alternative to playing."

\*What do you personally get out of coaching? "Coaching feeds my competitive nature and allows me to make a difference in the lives of individuals I mentor through the coach-player relationships."

\*Who would you really like to meet, or have met while they were alive? "Our 16th president, Abraham Lincoln."

# The Bolks File

Coaching Experience

2003	UNI	Detensive Secondary/necruiting
		Coordinator
*2002	UNI	Defensive Coordinator/Secondary
*1998-2001	Kansas	Director of Football Operations
*1997	Northern University High School	
	(Cedar Falls, IA)	Defensive Coordinator/Secondary
*1994-96	Idaho State	Defensive Coordinator/Secondary
*1992-93	Western Illinois	Linebackers
*1991	Vanderbilt	Graduate Assistant/Outside Linebackers
*1989	Murray State	Defensive Backfield
*1985-88	UNI	Defensive Backfield/Recruiting Coordinator
*Jan. 1985-		
Mar. 1985	Butler County Community College	Head Coach
*1983-84	Butler County Community College	Defensive Coordinator/Defensive Backfield
*1981-82	Independence Community College	Defensive Coordinator/Defensive Backfield
*1980	Highland Community College	Defensive Coordinator/Defensive Backfield
*1977-79	Allamakee Community High	
	School (Waukon, IA)	Head Coach
*1974-76	Iowa State	Graduate Assistant/Defensive Backfield

# Education

\*Iowa State (Bachelor's Physical Education), 1974

# **Playing Experience**

\*lowa State, 1970-74

- \*1971 Sun Bowl Defensive Back
- \*1972 Liberty Bowl Defensive Back
- \*1974 Big Eight leader in punt returns
- \*Cedar Rapids Falcons (All-Northern States League), 1977-78

# Personal

\*Born

in Sioux City, IA

\*Hometown: Hull, IA

\*Family: Wife, Lori

\*What is the most memorable sporting event you have ever attended or been a part of as an athlete or coach yourself? "As a player, lowa State's first bowl game, the 1972 Sun Bowl."

\*Top players you've coached. "Too many to list without oversights."



Lori and Rob Bolks





# WILLIAM "BILL" INGE

Defensive Line/ Special Teams Coordinator (Iowa '97)

Bill Inge returned to the field when he was hired by Head Coach Mark Farley in 2001. He was moved from linebackers to the defensive line this spring. A four-year letterman at Iowa from 1993-96, Inge spent three years following graduation as the Hawkeyes' Recruiting Coordinator, working through the Office of Athletic Student Services. But he missed the on-field action.

"I look forward to working with the kids and getting to know them," Inge said upon his UNI appointment as assistant in charge of the Panther linebackers.

A 1996 lowa co-captain, he started 31 games over his final three seasons, including 11-of-12 games as a senior. He was part of a defensive unit that ranked among the best in the Big Ten in 1996, a team that posted shutouts in two of its final three games, including a 27-0 win over Texas Tech in the Alamo Bowl.

Inge recorded 41 solo tackles and 26 assists as a senior, including 16 tackles for loss and 10 quarterback sacks. He forced three fumbles and recovered two. He was the team's defensive MVP against Michigan State and Ohio State. He was selected the ESPN Player of the Game in a 31-0 win over Wisconsin and was selected to play in the Hula Bowl following his senior campaign.

He ended his career with 173 total tackles, including 37 tackles for loss, and 24 sacks. He earned honorable mention all-Big Ten honors as a senior and academic all-Big Ten recognition.

In addition, he earned the coaches' Appreciation Award for defense as a senior and the coaches' Hustle Award as a junior. In his last two seasons, Iowa was 17-7 overall, including wins in the Sun Bowl and Alamo Bowl.

Inge earned his bachelor's degree in Sport, Health, Leisure and Physical Studies in 1996 and his master's in Athletic Administration in 1999.

"I hope to bring knowledge and experience of playing the (linebacker) position," he said in an interview following his hiring at UNI. "But I also want to teach (the players) the three aspects of life (a great experience on the field, and a focus on academics and citizenship). Our goal is to create men that will be assets to society."

Inge coached UNI's Adam Vogt in 2001, who earned Gateway Conference Defensive Player of the Year honors, first team all-conference accolades, and was named first team all-American by the Associated Press and The Sports Network, and honorable mention all-American honors by Don Hansen's National Weekly Football Gazette. Carlos Dallis was an honorable mention all-conference pick. Last season, Jonathan Harrell was named second team all-conference and to the league's All-Newcomer Team.

He was born Dec. 17, 1973, in St. Louis. He is single.

### Getting to Know Coach Inge

\*Who provided the greatest inspiration to you growing up and why? "My father, William Inge, Sr., was my greatest inspiration during childhood. I say this because he taught me the importance of what your actions represent versus what your words can never

do. Growing up, he set high standards on certain expectations. Today, I see why he was so tough. I thank him for that."

\*Who were your favorite sports heroes growing up? "Magic Johnson and Lawrence Taylor."

\*What did you want to be when you were little? "I didn't want to be anything in particular, I just wanted to do something that would allow me to help others. The gift of giving and helping is more satisfying."

\*What made you decide to get into coaching? "My collegiate experience along with my relationship with my position coach, Bobby

# **The Inge File**

# **Coaching Experience**

*2003	UNI	Defensive Line/Special Teams Coordinator
*2001-02	UNI	Linebackers/Special Teams Coordinator
*1998	lowa	Graduate Assistant/Defense

### Education

\*lowa (Bachelor's Sport, Health, Leisure, Physical Studies), 1996 \*lowa (Master's Sports Administration and Management), 1999

### **Playing Experience**

- \*lowa 1993-96
- \*Four-year letterman
- \*1996 Honorable Mention All-Big Ten
- \*1996 Hula Bowl selection

### Personal

\*Born: , in St. Louis, MO

- \*Hometown: St. Louis, MO
- \*Family: Single

Elliott. His level of expectations as well as being very personable really reminded me of a father figure which motivated me to enter into this profession."

\*What do you personally get out of coaching? "Knowing that I have an opportunity to produce quality people for society after their college athletics is over. The satisfaction is a continuous process for the athlete as they go through the experience."

\*Who would you like to meet, or have met while they were alive? "Dr. Martin Luther King."

\*What is the most memorable sporting event you have ever attended or been a part of as an athlete or coach yourself? "My last performance in legendary Kinnick Stadium. We beat Wisconsin 31-0. Our TEAM played a great game."

\*Who are the top players you've coached? "Adam Vogt and Carlos Dallis. Not just because of their athletic ability, but these two young men now are doing well for themselves and their families."



Ron Landphair joined the Panther staff in 2001, coaching the corner backs. His assignment was changed to the running backs this spring.

A native of Mount Ayr, IA, he graduated from Mount Ayr Community High School in 1992. He went on to

receive his bachelor's from Iowa State in 1997, and his master's from Southern Mississippi in December of 2000. Landphair redshirted with the Cyclones in 1993. Prior to attending

ISU, he earned all-region honors as a starter at defensive back at North lowa Area Community College in 1992.

He was a two-year starter at running back and defensive back at Mount Avr. The team made the state playoffs both his junior and senior years, when he was named first team all-conference both seasons.

Prior to being named at UNI, he was a defensive graduate assistant working with the linebackers in 1999 and the secondary in 2000 at Southern Miss. The Golden Eagles won the Conference USA title in 1999 and were the GMAC Mobile Alabama Bowl champions in 2000, when their defense was ranked second in the nation in total defense, eighth in scoring defense, fifth in pass defense and fourth in pass efficiency defense. The 1999 team was ranked 13th in the ESPN/USA Today final poll and won the Liberty Bowl championship.

From 1996-98, Landphair was Assistant Head Coach and Defensive Coordinator at Bondurant High School in Bondurant, IA. That team recorded a 16-11 record, including 8-1 in 1997, the first winning season in 12 years. There were five allstate selections in those three years and the team set 30 school records.

Two of his former players have gone on to play in the NFL - linebacker T.J. Slaughter with the Jacksonville Jaguars and defensive back Raymond Walls with the Indianapolis Colts.

He was born Feb. 25, 1974. His wife's name is Allyson. The couple has a 3-yearold son. Jake Justice.

# **Getting to Know Coach Landphair**

\*Who provided the greatest inspiration to you growing up and why? "My father. He taught me the value of having a great work ethic and always striving to be the best I could be. As a teacher and a coach, he always got the most out of his students and athletes. To this day, he is one of the best coaches that I've been around."

\*Who were your favorite sports heroes growing up? "Mike Schmidt: As a life long Philadelphia Phillies fan, I loved watching him come to the plate. One of the saddest sports moments for me was when he retired from the game.

\*What did you want to be when you were little? "A professional athlete. Whether it be football or baseball, I dreamed of making a living out of playing sports.

\*What made you decide to get into coaching? "My love for competition. When I figured out that I didn't have the ability to make a living playing the game, I thought that the next best thing would be to coach the athletes that did."

# The Landphair File

# **Coaching Experience**

03	UNI	Running Backs
01-02	UNI	Secondary
99-2000	Southern Mississippi	Graduate Assistant/ Linebackers
96-98	Bondurant High School (Bondurant, IA)	Assistant Head *Co
	01-02 199-2000	99-2000 Southern Mississippi 96-98 Bondurant High School

/Secondary/

ach/Defensive Coordinator

### Education

\*lowa State (Bachelor's Exercise and Sports Science), 1997 \*Southern Mississippi (Master's Athletic Administration), 2000

### Playing Experience

\*lowa State 1993-94

\*North Iowa Area Community College 1992

# Personal

*Born:	, in Mason City, IA
	Mount Ayr, IA
*Family:	Wife Allyson, son Jake Justice, 3

\*What do you personally get out of coaching? "I love working with the athletes. I get a tremendous joy from watching them succeed on the field and in life."

\*Who would you really like to meet, or have met while they were alive? "Mike Schmidt, because he is my favorite athlete of all time. General George Patton, because I am a military history nut and his leadership qualities are second to none. Abraham Lincoln, because I feel he is the greatest president in U.S. history."

\*What is the most memorable sporting event you have ever attended or been a part of as an athlete or coach yourself? "The Western Kentucky game in 2001 when we won the Gateway Conference championship. In 2000, when as a graduate assistant at Southern Miss, we shut out Alabama. The 1999 game between Southern Miss and Louisville when we came from behind to win the game and the Conference USA championship."



Ron and Allyson Landphair, with son Jake



starter. He rushed for 1 038

vards on 153 carries and 23 TDs. He was selected a first

team all-state linebacker by

addition to being honored as

all-district choice. He led the

Shrine Bowl. He also was a

four-year letterman in track

and field, twice qualifying for the state track meet, and

Upon his graduation, he

made the trek across country to the University of

lettered in wrestling.

he also

a three-time all-Metro and

conference in scoring and went on to play in the 1997

the Waterloo Courier in

coached. "I got the opportunity to work with T.J. Slaughter at Southern Miss. He's currently with the Jacksonville Jaguars. Also at Southern Miss, Ray Walls, who's currently with the Cleveland Browns, Darvon Brutley, who came to UNI from Southern Miss and earned all-conference honors. He's currently with the Berlin Thunder of NFL Europe."

\*Top players you've

# MARK MOOTHART

**Tight Ends** (UNI '02)

Former UNI fullback Mark Moothart received his undergraduate degree last December and has stayed on campus as a graduate assistant in charge of the Panther tight ends.

A native of Cedar Falls, he graduated from Waterloo (IA) Columbus High School where he was a three-year

# The Moothart File

### **Coaching Experience:**

\*2003 UNI Graduate Assistant/Tight Ends

### Education

\*UNI (Bachelor's Sociology), 2002

**Playing Experience** 

\*UNI 2001-02 \*Pittsburgh 1997-2000

### Personal

\*Born \*Hometown: Cedar Falls, IA

# University of Northern Iowa 🕄 🥄



Pittsburgh where he played three years. He redshirted his freshman year with a knee injury and returned in 1998 to play in six games. In 1999, he played in all 11 games, starting four times.

He transferred to UNI in 2000, participating in spring drills. He started eight of 14 games in 2001 when a fullback lined up for the first snap. He carried the ball eight times for 18 yards. He received another year of eligibility by the NCAA to play last season, when he started three of the 11 games.

"Moot" was born Dec. 1, 1978.

# **RICK NELSON**



# **Offensive Line** (UNI '83)

Rick Nelson is the fourth former Panther player on this year's staff. He was hired in February of 2000 as offensive line coach.

Nelson was a two-year letterman for UNI as an offensive lineman when he played from 1980-83. He received his bachelor's degree in 1984 and served as the Panthers' Strength and Conditioning

coach and graduate assistant for two years before going to Garden City Community College as offensive coordinator and strength coach. The Bronc Busters placed second in the Jayhawk Conference in 1987 and captured the title in 1988.

From Garden City, Nelson moved on to Gateway Conference foe Southwest Missouri State, serving as offensive line coach from 1989-99. He was head football coach and physical education instructor at Woodward High School in Woodward, OK, in 1999.

While playing for the Panthers, Nelson was a member of the 1984 and '85 conference championship teams which advanced to the 1-AA playoffs. At SMS, he was a member of a staff that broke 35 offensive records. He coached four Bear offensive linemen who signed with the NFL. Six of his SMS players were named all-American, 20 were named all-conference, four were selected Academic All-Americans, and two were named to the Gateway Conference All-Decade Team. Two of the SMS teams won consecutive conference titles and advanced to the 1-AA playoffs during his tenure.

Panther offensive linemen Aaron Buss and Brad Harms, an NFL free agent, received first team all-conference honors, and Chad Setterstrom was a second team choice under Nelson's tutelage in 2000. Setterstrom was a first team allleague choice and a third team all-American by The Sports Network and Don Hansen's National Weekly Football Gazette in 2001, while Ben Deike was an honorable mention all-conference pick. Last year, Setterstrom was named first team all-league and second team all-American by Don Hansen and third team by The Sports Network.

Nelson received UNI's "Oil Can Award" in 1983, given by the coaches to the player showing ability, performance, attitude and leadership. As a prep at Urbandale (IA) High School, he was selected to the Iowa High School Boys Athletic Association All-State Football Team, Central Iowa All-Conference, and Urbandale's MVP in 1978.

He and his wife, Jamie, have two children - Nick, 18, and Wes, 14.

### Getting to Know Coach Nelson

\*Who provided the greatest inspiration to you growing up and why? "My mother. She was always there for me. It was just the two of us all my years growing up. Key words that best describe my mother are persistence, hard work, commitment to excellence and Christian."

\*Who were your favorite sports heroes growing up? "Brooks Robinson, Walter Payton, Pete Rose, Franco Harris."

\*What did you want to be when you were little?

"A pro football player."

\*What made you decide to get into coaching? "The fellowship with coaches and players, the competition, the teaching element, and the strategy

# The Nelson File

# **Coaching Experience**

*2000-Present	UNI	Offensive Line
*1999	Woodward High School	
	(Woodward, OK)	Head Coach
*1989-99	Southwest Missouri	
	State	Offensive Line
*1986-88	Garden City	
	Community College	Offensive Coordinat and Conditioning Co
*1984-85	UNI	Graduate Assistant/

tor/Strength oach /Strength and Conditioning Coach

### Education

\*UNI (Bachelor's Physical Education), 1983

# **Playing Experience**

\*Mid-American Nazarene 1979 \*UNI 1980-83 \*Three-year Letterman

\*1983 Oil Can Award Recipient

### Personal

\*Born: , in Council Bluffs, IA \*Hometown: Urbandale, IA \*Family: Wife Jamie, sons Nick, 18; Wes, 14

### involved."

\*What do you personally get out of coaching? "Working with great young men and watching them develop mentally, physically and socially."

\*Who would you really like to meet, or have met while they were alive? "Vince Lombardi, John Wayne, John F. Kennedy, Jesse Owens."

\*What is the most memorable sporting event you have ever attended or been a part of as an athlete or coach yourself? "UNI vs. Western Kentucky in 2001, UNI vs. Southwest Missouri State in 1990, UNI vs. Georgia Southern in 1985."

\*Top players you've coached. "Melvin Evans from Garden City, who went on to play for the Dallas Cowboys. Mark Christensen, Matt Irvin, Chris Reed, Brad Kubik and Jason Whittle at SMS. Reed played for the Chicago Bears, Kubik with the Chiefs and Whittle with the Giants. Brad Harms, Ryan Ozbun and Chad Setterstrom at UNI. Harms played for the Redskins briefly.



**Rick, Jamie, Wes and Nick Nelson** 

# 2003 PANTHER FOOTBALL

# Assistant Coaches



# MARIO VERDUZCO

# Quarterbacks (San Jose State '88)

When first-year head coach Mark Farley went looking for a quarterbacks coach, he couldn't have landed a better technician than Mario Verduzco. Verduzco spent five years (1996-2000) working

with the signal callers and as recruiting coordinator at Rutgers University in Piscataway, NJ, the last

season as head quarterback coach. During his tenure at Rutgers, he developed what has been described as one of the best Quarterback Schools in the country, when young players from around the country spent four days learning the skills, both mentally and physically, of quarterbacking.

His prize pupil, Rutgers quarterback Mike McMahony, quarterbacked the Detroit Lions and is a former Quarterback School participant.

Verduzco himself learned the trade from the best, working under head coach Terry Shea at San Jose State and at Rutgers. Shea moved on to coach with the Kansas City Chiefs in the NFL.

Prior to being named at Rutgers, Verduzco was Associate Head Coach, Offensive Coordinator, and quarterbacks and receivers coach at De Anza College in Cupertino, CA, beginning in 1991, moving up to head coach from 1994-95. While coaching at De Anza, he spent time with arguably one of the best NFL coaches in history as both Bill Walsh and his mentor, Shea, conducted a private NFL quarterback camp at De Anza.

Verduzco began his coaching career at Soquel (CA) High School in 1977 before moving on to Gavilan College as Offensive Coordinator and quarterbacks and receivers coach in 1987. From 1990-91, he served as graduate coach at San Jose State before moving on to De Anza.

The cousin of former Illinois and British Columbia record-setting quarterback Jason Verduzco and uncle of former Yale quarterback Bobby Verduzco, he graduated from San Jose State in 1988 with a degree in Human Performance. He received his masters in Biomechanics and Exercise Physiology from SJS in 1990. That's when he authored the book "Quarterbacks Born or Made? The Biomechanics of the quarterback position: An integrative approach".

Upon his appointment at UNI, Verduzco said, "I think (the Panther quarterbacks) have enjoyed having me come in. I don't know a lot of things, but I know three things – there is a God, I'm not God, and the best thing there is in the world is coaching quarterbacks."

Farley said "Mario coaches quarterbacks like I coach linebackers. He's real detailed. He's in-depth about angles."

Verduzco's tutelage paid off big time in 2001. UNI true freshman quarterback Tom Petrie was named the Gateway Conference's Freshman of the Year and to the league's All-Newcomer Team.

Verduzco was born on May 23 in Pittsburg, CA. His wife's name is Cate and the couple has an eight-year-old son, Charles.

# Getting to Know Coach Verduzco

\*Who provided the greatest inspiration to you growing up and why? "My mom, Sara. 10 children – seven boys, three girls. She lost her eldest son, Charles, an all-American football player, in 1965 at the young age of 25 while he was coaching football at Merced Junior College. He fell asleep at the wheel coming from football practice. Her second eldest son, Leo, was diagnosed with Schizophrenia at the age of 18 and for all intents and purposes, could not be around the family. Her youngest and favorite brother, William, unexpectedly passed away in 1968. In a period of four-to-five years, she lost two of the most precious things in her life – two of her sons, as well as her favorite brother."

\*Who were your favorite sports heroes growing up and why? "Darryl Lamonica and Joe Namath."

# The Verduzco File

# **Coaching Experience**

*2001-Present	UNI	Quarterbacks
*2000	Rutgers	Quarterbacks/Recruiting Coordinator
*1996-99	Rutgers	Assistant Quarterbacks/Recruiting Coordinator
*1994-95	De Anza College	Head Coach
*1991-93	De Anza College	Associate Head Coach/Offensive Coordinator/Quarterbacks/Receivers
*1990-91	San Jose State	Graduate Assistant
*1987-89	Gavilan College	Offensive Coordinator/Quarterbacks/ Receivers
*1982-86	Soquel High School	
	(Soquel, CA)	Pass Offense
		Coordinator/Quarterbacks/
		Receivers/Defensive
		Coordinator/Defensive
		Backs/Linebackers
*1979-81	Soquel High School	Defensive Coordinator/Defensive Backs/Linebackers
*1977-78	Soquel High School	

### Education

\*San Jose State (Bachelor's Human Performance), 1988 \*San Jose State (Master's Biomechanics and Exercise Physiology), 1990

### Personal

*Born:	in Pittsburg, CA
*Hometown:	Pittsburg, CA
*Family:	Wife Cathy, son Charles, 8

\*What did you want to be when you were little? "Offensive coordinator and quarterback coach like my brother, Charles."

\*What made you decide to get into coaching? "I have no choice. It's in my blood. It is what I was put on this Earth to do."

\*What do you personally get out of coaching? "Bliss."

\*Who would you really like to meet, or have met while they were alive? "Due to the fact that I see Christ every Sunday at St. Pat's, I would have to say the German philosopher, Friedrich Wilhelm Nietzsche."

\*What is the most memorable sporting event you have ever attended or been a part of as an athlete or coach yourself? "A women's high school basketball game wherein my wife, Cate, scored 32 points. She was/ is pretty good!"

\***Top players you've coached.** "Obviously, Bobby and Jason Verduzco. Mike Mahon. Having had the opportunity to be around Jeff Garcia was gratifying, as well."



Mario and Cate Verduzco, with son Charles

# Support Staff





# JULIE BRIGHT

Senior Associate Athletics Director/ Business Services & External Relations

Julie Bright is a 1975 graduate of UNI. Prior to her current position, she spent 10 years directing the business affairs of the UNI-Dome. She was elect-

ed Third Vice President of the College Athletic Business Management Assoc. in 1998 and served as president in 2000-01. A member since 1985, she served as District Representative from 1995-98. She established CABMA's internet discussion group.

Bright served as President of the Association of Collegiate Licensing Administrators through May of 2000 and was instrumental in the development of UNI's licensing program in 1991. She has served on ACLA's Board of Directors as Treasurer in 1994-95 and Education Committee Co-Chair in 1998. She received the Iowa Board of Regents 2002 Regents Staff Excellence Award this past summer.



# LEON COSTELLO Director of Athletics Marketing & Promotions

Leon Costello was named to his current position this past winter. A native of Fairbank, IA, he received his bachelor's

degree in Physical Education, Exercise and Sports Science from Loras College in 1998, and his master's in Physical Education, Sports Management, from Western Illinois in 2002.

From January through May of 2002, he was a Marketing/Game Operations intern with the Boston Celtics, organizing and implementing all facets of game operations and promotions. From May through August of 2001, he was a Marketing and Sales intern with the John Deere Classic in East Moline, IL. Prior to attending graduate school, he was an Account Manager with the Briggs Corporation in Des Moines, IA, from April of 1999 through May of 2000.

Costello was captain of the Loras men's basketball team and was a Bill Bradley Scholastic All-American.



GREG DAVIES Ticket Manager/ Assistant Facilities Director

Greg Davies came to UNI in August of 1999 as Assistant to the Operations/Facilities Manager. In the spring of 2000, he was promoted to fulltime status and now serves as Ticket Manager and Assistant Facilities Director.

He's a 1998 UNI graduate with a degree in Business Management. He continued his education at the United States Sports Academy, earning a Master of Sport Science degree in 1999.

Davies is a native of Wilton, IA, where he served as Student Assistant Athletic Director in the Wilton Schools from 1987-1994. He is single.



### NANCY JUSTIS Director of Athletics Media Relations/ Internal

Nancy Justis is in her 24th season as UNI's Director of Athletics Media Relations and 27th season overall in the athletic department. From 1976

until October of 1979, she served as the school's first fulltime assistant director before being named director.

A native of Cedar Rapids, IA, Justis came to UNI in 1974 as an assistant editor in the Office of Public Relations, then moved into sports information fulltime in 1976.

Justis earned her bachelor's degree in Journalism from the University of Iowa in 1973. After graduation, she was a reporter for the Fort Collins (CO) Coloradoan before coming to UNI.

She is a founding member of the former Northeast lowa Chapter of Women in Communications, Inc., and also is a member of the United States Basketball Writers Association and the College Sports Information Directors of America (CoSIDA). She served as chair of CoSIDA's Career Enhancement Committee for several years and has received various awards for her publications from that organization.

Justis was an Assistant Venue Press Chief for Archery and the Modern Pentathlon at the 1984 Los Angeles Summer Olympics and for Yachting at the 1987 Pan American Games hosted by Indianapolis.



# STEVE NURSE Equipment Manager

Steve Nurse was named UNI's Equipment Manager in August of 1993. At the time of his appointment, he had been assistant manager at Menards Hardware Store in Omaha, NE, since

February of 1993. Prior to that, he had been an assistant manager for Eby's Athletic Co. in Council Bluffs, IA, and was a store manager for Pro Sports in Fairfield, IA.

No stranger to UNI, Nurse was an assistant equip-

ment manager for the Panthers from 1984-88. He received his bachelor's degree in Community Recreation from UNI in 1988.

He is a member of the Athletic Equipment Managers Assoc., received the Iowa Bar Association's Citizenship Award and has been a counselor at UNI's boys' basketball camps.



# JUSTIN SELL Associate Athletics

Director/Internal Relations

Justin Sell was named Operations Manager for Athletic Facilities in May of 1999 and was promoted to his current position in September of 2002. He

continues to be responsible for operations and facility capital projects and coordinating outside use of the UNI-Dome.

At the time of his 1999 appointment, he was Director of Ticket Operations and Assistant Facility Director and Intramural Director from 1995-99 at Villanova University. He was responsible for facility capital projects, including the construction of a new press box, varsity weight room, outdoor grass athletic fields, and conducting research for a new baseball complex.

Before arriving at Villanova, he worked at Syracuse University and Ohio State.

Sell is a 1991 graduate of Bowling Green State, earning a degree in Sport Management, and he received his master's in Sport Administration in 1992 from Ohio State, where he worked as a graduate assistant for facilities, summer camps and compliance.




# LORI CLARK-FULLER Administrative Assistant



ANTHONY HOWARD Volunteer Assistant

~

01







# DERC ALBRECHT SS, 6-1, 207, So. (1L) Ankeny, IA (Ankeny)


Panther Point: Listed behind Tyler Johnson and Jimmie Brown at strong safety heading into the fall...2002: Saw action in five games, primarily on special teams...Recorded one fumble recovery with no tackles...2001: Redshirted...High School: First team Elite All-Conference defense, first team Elite All-State defense, first team INA All-State defense...Averaged 19.5 yards per punt, 9.6 yards

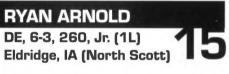
per rush...Recorded 14 TDs, 81 tackles and four sacks as a defensive back...Also

ran track...**Personal:** Born in Long Beach, CA...Majoring in Sports Psychology...Son of Doug and Tina Albrecht... Father played football at Southeast Missouri State...Member of the Buddies Program at Northeast Elementary School and a D.A.R.E. Role Model...Chose UNI because of its academics and football program...Enjoys fishing and playing golf.

### **Career Stats**

Defense								
2002	0	0	0	0	0	0-0	0	0





Panther Point: Listed as the starter at left defensive end heading into the fall...2002: Started seven of nine games played but was slowed early in the season with an ankle injury...Recorded 18 tackles, including 11 solos and one tackle for loss...Also had one deflection...Season-best four tackles at Oklahoma State and at Southern Illinois...2001: Played in six games at left end behind Jason

Boehlke, recording one solo and two assisted tackles, all against Southwest Missouri State...2000: Redshirted...High School: Earned two letters in baseball and basketball and three in football... Captain of the football team...Second team all-conference at tight end...All-Metro at tight end...Des Moines Register Elite team...All-state defensive back...2000 Shrine Bowl selection...Academic all-conference...Second team all-conference and team MVP in basketball for two years... Personal: ....Son of David and Belinda Arnold...Major undecided.

Defense	Solo	Ast	Π	T/L	Sacks	Int-Yds	PBU	FF
2002	11	7	18	1	0	0-0	1	0
2001	1	2	3	0	0	0-0	0	0

### Game-by-Game Stats 2002 (Solo-Ast) Wayne State

@Oklahoma State	2-2	
Stephen F. Austin	0-2	
@Cal Poly	DNP	
Western Kentucky	0-0	
@Southern Illinois	4-0	
@Youngstown State	DNP	
Illinois State	0-1	

1-2


# 2001 (Solo-Ast) Wayne State 0-0 @lowa State DNP

@Ball State	DNP
Youngstown State	0-0
@Southwest Missouri State	1-2
@Western Illinois	DNP
@Illinois State	DNP
Indiana State	0-0

@Indiana State	1-0
Western Illinois	2-0
Southwest Missouri State	1-0

@Western Kentucky	DNP
Cal Poly	0-0
@Eastern Illinois	DNP
Maine	0-0
@Montana	0-0

# **JEFF BATES**



**Panther Point:** Listed as the probable starter at right guard heading into the fall...2002: Saw limited action in a reserve role...2001: Redshirted...High **School:** Four-year letterman in track, three letters earned in football and one in basketball...l. football, second team all-conference as a junior and first team all-conference as a senior...Three-time academic all-conference and earned four academic let-

ters...State track meet qualifier...**Personal:** Born , in Des Moines, IA...Son of Henry and Phyllis Bates...Major in Pre-Med...Also recruited by Iowa, Kansas State, Truman State and Northwest Missouri State...Chose UNI because of the city's atmosphere and the football program.




# TOM BERLIN CB, 5-11, 186, Jr. Urbandale, IA (Urbandale)



Panther Point: Listed behind Curtis Cooper and Raishaun Henderson at left corner heading into the fall...2002: Saw very little action...2001: Saw very little action...2000: Switched from defensive back to wide receiver...Redshirted... High School: Coached by Mike McClish...Earned two letters in football...Named CIML all-conference, defensive

team MVP and team captain... Also participated in track, earning three letters...Ran on the 4x200 relay team which placed second in the state...Recorded 40 tackles and three interceptions as a senior...Also played running back in one game when he rushed 39 times for 205 yards and two TDs...**Personal:** Born

in Des Moines, IA...Son of Bruce and Carla Berlin...Majoring in Business...Brother of former UNI all-American and Tennessee Titan Eddie Berlin.




# AARON BOETTCHER QB, 6-3, 201, So. Omaha, NE (Harry A. Burke/Nebraska)

Panther Point: Listed second behind starter Tom Petrie at quarterback coming out of spring drills...2002: Redshirted after transferring from Nebraska, where he enrolled to play baseball...At Nebraska: Attended just the fall semester...High School: Earned four letters in baseball and three in football...Team was baseball state champion his

junior year and runner-up his senior year...Played pitcher and in the outfield...Alldistrict baseball selection three consecutive years and named to the state all-tournate ment team his senior year...Chosen all-state in football by Nebraska Sports

Magazine his senior year...Senior year cut short due to a broken collarbone... Played in just five games, throwing for 1,200 yards and rushing for 300...Threw for 14 TDs and three interceptions...Team was 20-8 his final three years and district champion his senior year...Coached by Jack Oholendt...Member of DECA and the Honor Roll...Recruited by Minnesota, Mississippi State and Wyoming in football and Nebraska, Miami and Tulane in baseball...Personal: Born , in Omaha, NE...Son of Rich and Mary Boettcher...Majoring in Marketing...Enjoys playing golf...Chose UNI because of the atmosphere and tradition.




# **ROSS BOHNER** OG, 6-4, 283, Sr. (3L) Story City, IA

(Roland-Story)

Panther Point: Listed as the probable starter at left guard coming out of spring drills ... 2002: Started the final two games of the year in relief of the injured Brodie Brelsford...Graded out a winning percentage in four games - 83 percent versus Wayne State, 82 percent (with one plus play) versus Oklahoma State, 95 percent against Illinois State,

and 82 percent against Southwest Missouri State... 2001: Honorable mention Gateway Academic All-Conference...Started the first game against Wayne State and the last against Montana, playing behind Matt Zehr at right guard most of the season...Graded out at least a winning percentage (80) against second-ranked Youngstown State (83), Southern Illinois (86), 12th-ranked Western Illinois (80) and against Cal Poly of all the regular-season games... 2000: Played behind Chad Setterstrom at weak tackle...1999: Redshirted...High School: Earned three letters in wrestling, four in track and two in football...In football, all-district 2A offense, allstate third team offense, all-Mid-lowa first team 2A defense as a junior...As a senior, all-state 2A defense, all-district offense, all-Mid-Iowa defense, second team allstate lowa Newspaper Assoc., all-district academic... Selected to play in 1999 Shrine Bowl...Three-year varsity wrestler...Recorded a 25-5 record in 1997, and 20-0 in 1998...Held the school record in the discus and two-time state gualifier in that event....Personal: ... Son of Rodney and Susan

Bohner....Majoring in Computer Science and Art...Enjoys weightlifting and playing video and computer games.



# **JASON BREELAND** TB, 5-6, 167, So. (1L)

St. Louis, MO (Parkway Central)

Panther Point: Listed second behind Richard Carter at tailback heading into the fall... 2002: Played in nine games in a reserve role...Team's fourth-leading rusher with 24 carries for 122 yards and one TD with a long of 27...Also caught three passes for 40 yards with a long of 32...Returned five kickoffs for 50 yards (12.0 avg.) with a long of 18 and recorded


five tackles on special teams, including four solos, with a season-best two tackles on special teams against Youngstown State...2001: Redshirted...High School: Two-time first team all-conference, Suburban West Player of the Year, 2001 first team all-state running back, first team all-Metro running back, 2000 second team all-state running back and second team all-Metro running back... Two-time first team all-conference in basketball...U.S. Army Scholar Athlete in 2002...Coached by Rick Kirby Also recruited by Missouri, Kansas, Indiana, Kansas State and Western Illinois...Personal: Born in Omaha, NE... Son of Brenda Breeland... Majoring in Athletic Training...Enjoys playing video games.

### **Career Stats**

Rushing	No.	Yds.	Avg.	TD	LG	HG
2002	24	122	5.1	1	27	52
Receiving	No.	Yds.	Avg.	TD	LG	HG
2002	3	40	13.3	0	32	32
<b>Kickoff Returns</b>	No.	Yds.	Avg.	TD	LG	
2002	5	60	12.0	0	18	

# **Game-by-Game Rushing Stats**

2002 (No-Yds-LG)			
Wayne State	DNP	@Youngstown State	0-0-0
@Oklahoma State	DNP	Illinois State	6-32-19
Stephen F. Austin	0-0-0	@Indiana State	6-52-27
@Cal Poly	0-0-0	Western Illinois	3-8-3
Western Kentucky	1-15-15	Southwest Missouri State	0-0-0
@Southern Illinois	8-15-7		



# **JIMMIE BROWN**

SS, 6-2, 197, Sr. (1L) St. Louis, MO (Riverview 🗲 Gardens/Highland CC)

Panther Point: Listed behind Tyler Johnson at strong safety coming out of spring drills...2002: Played in all 11 games, recording 15 tackles, including 11 solos and one sack...Also had one deflection... Season-high seven tackles at Cal Poly...At Highland: Captain his sophomore year and led the secondary in the Kansas Jayhawk Conference...

Returned one punt for 27 yards as a freshman while recording 30 solo and 10 assisted tackles, three pass breakups and three quarterback hurries... As a sophomore, had four interceptions, 36 solo and four assisted tackles, and one tackle for loss... High School: Played for the Missouri Class 5A state championship team... Coached by Darren Sunkett...4xDistance Relay champion...Also recruited by Nicholls State, Wyoming and Illinois State... Personal: Majoring in Business... Nicknamed "JB"... Son of Paula Taylor...Born in St. Louis, MO.

# **Career Stats**

Defense	Solo	Ast	Π	T/L	Sacks	Int-Yds	PBU	FF
2002	11	4	15	0	1	0-0	1	0

### **Game-by-Game Stats** 2002 (Sala-Ast)

2002 (3010-ASI)	
Wayne State	5-0
@Oklahoma State	0-2
Stephen F. Austin	1-1
@Cal Poly	3-2
Western Kentucky	2-0
@Southern Illinois	3-1
@Youngstown State	0-0
Illinois State	1-1
@Indiana State	1-0
Western Illinois	0-0
Southwest Missouri State	0-0

### University of Northern Iowa 45

UNIPANTHERS.COM






# BRYAN BUTLER

WR, 6-0, 189, So. Powell, OH (Olentangy)

Panther Point: Listed behind Marlus Mays at the Z spot heading into the fall...2002: Saw limited action, playing in just the Wayne State and Stephen F. Austin games...Did not catch a pass...2001: Redshirted...High School: In football, all-Ohio Capital Conference, first team all-district, first team all-Dispatch and Team Super 25, team MVP, Columbus Dispatch Athlete of the Week, team cap-

tain and Delaware Bank Athlete of the Week...Rushed eight times for 100 yards, caught 58 passes for 1,073 yards and scored 12 TDs...Returned 19 kickoffs for a 24.5 average and six punts for a 7.8 average...Recorded 31 solo tackles, 19 assisted, had two interceptions, 16 pass break ups, one fumble recovery and one tackle for loss...As a junior, honorable mention all-conference, second team all-district, all-Dispatch, Team Super 25, special teams MVP...Caught 25 passes for 660 yards and 12 TDs, returned 13 kicks for a 21 average and 15 punts for an 11.8 average, and had 36 solo and 18 assisted tackles with six interceptions, two for TDs, and 11 deflections...Member of the Honor Roll, Service Club and Symphonic Choir... Received the Minority Youth Recognition Award...Also recruited by Cincinnati, West Virginia, Northwestern and Southern Illinois...Coached by Ed Terwilliger...Chose UNI because of its style of play and winning tradition... **Personal:** Born

in Columbus, OH...Son of Michael and Janet Butler...Majoring in Business.



# RICHARD CARTER TB, 5-4, 178, Jr. (2L) Lansing, MI (Sexton)

\*ALL-STAR CANDIDATE\*

**Panther Point:** Listed as the starting tailback heading into the fall...Was able to participate in full contact in the spring after missing most of last season to an ankle injury...Named the second best top new starting running back by Tony Moss, The Sports Network's Executive Director for 1-AA Football...

**2002:** Played in just the first two games before sustaining a season-ending ankle injury and undergoing

surgery...Carried the ball 19 times for 75 yards with a long of 23...Also caught two passes for a negative nine yards... 2001: Team's second-leading rusher behind Adam Benge with 223 carries for 957 yards and eight TDs...Started seven-of-14 games...Long run of 48 against Southwest Missouri State...Had three games of at least 100 yards - 132 versus SMS, 102 against Indiana State and 122 against Cal Poly...Had only one pass for a minus-six yards...Ranked seventh in the league and 67th in 1-AA in rushing...Team's offensive player of the game against Iowa State when he had 15 carries for 82 yards and against Cal Poly when he had the 122 yards on 20 carries...2000: Played in 10-of-11 games...106 rushing attempts for 613 yards and three TDs...Season-high 96 vards on 16 carries versus Youngstown State...Made five receptions for 38 yards...Returned one punt for five yards...Named to conference All-Newcomer Team...Ranked seventh in the league in rushing....High School: As a senior, rushed for 1,600 yards on 127 carries, averaging 11.2 yards, 28 TDs, one TD reception and one TD on kickoff return, and four punt returns for TDs...Recorded 66 tackles, including 33 solos, three interceptions returned for TDs, one sack...Lansing State Journal All-Area Dream Team and Offensive Player of Year...First team all-conference, first team all-Area, Associated Press all-state player and Detroit Free Press All State...Ranked 27th among Top 50 players in Michigan according to Mick McCabe's College Prospects...In track, state champion in the 4X100 relay... Won 100M Dash conference title in 10.80... Lansing State Journal Track Dream Team...As a junior,

NCAA 1-AA PLAYOFFS

received Martin Luther King, Jr., Citizenship Award for Outstanding Community Service, Richard D. Letts Award for Outstanding Scout Work...Rushed for 1,122 yards on 122 carries, 22 TDs, including two on kickoff returns and two on punt returns...240 receiving yards...First team all-conference and honorable mention All-Area...Earned three letters in football and two in basketball...**Personal:** 

....Son of Simon and Mary Carter...Eagle Scout...Enjoys playing sports and participating in Boy Scouts...Majoring in Sports Medicine.

Career Sta	ats			1211		
Rushing	No.	Yds.	Avg.	TD	LG	HG
2000	106	584	5.5	3	31	96
2001	223	957	4.3	8	48	132
2002	19	75	4.0	0	23	55
Receiving	No.	Yds.	Avg.	TD	LG	HG
2000	5	38	7.6	0	24	24
2001	1	-6	-6.0	0	-6	-6
2002	2	-9	-4.5	0	0	0



# **CURTIS COOPER**

CB, 5-10, 180, Fr. 10 Blue Springs, MO (Blue Springs)


Panther Point: Won the starting role at left corner heading into the fall...2002: Redshirted...High School: Helped lead his team to an undefeated season (14-0) and state championship in 2002...

8

Coached by Kelly Donahoe...Team captain, all-conference, all-Metro, all-district, all-area and all-state selection...Chosen for the MO-KAN All-Star

Game...As a senior, recorded three interceptions and scored 12 TDs...Caught seven passes...Also specialized in the hurdles... Clocked a 14.0 in 110M hurdles...Track all-stater, all-conference, all-district, all-area and all-section honoree...Also recruited by Kansas, Southwest Missouri State, Southern Illinois and Wyoming... **Personal:** Majoring in Physical Education...Son of Curtis and Wilda Cooper...Born

in Kansas City, KS...Nicknamed "Coop".



# BRIAN CUTRIGHT TE, 6-4, 240, So. (1L) Davenport, IA (Bettendorf)

Panther Point: Earned a starting role coming out of spring drills...2002: Played in 11 games behind starter Ryan Walter...Caught four passes for 24 yards with a long of 11...Season-best two catches for 20 yards against Southwest Missouri State... 2001: Redshirted...High School: Earned three letters in baseball and two each in football and basket-

ball...School-record three TD receptions in a single game and most TDs in a season (10)...Shrine Bowl selection...Caught 14 passes for 214 yards as a junior and 36 catches for 560 yards as a senior...Team was 21-4 his last two years, winning two Mississippi Athletic Conference championships... Coached by Randy Scott...Honor Roll...Also recruited by Western Illinois...Chose UNI because he felt comfortable in the atmosphere...**Personal:** Born in Davenport, IA...Son of Brian and Peggi Cutright...Majoring in Elementary Education.


# **Career Stats**

85



# 2003 PANTHER FOOTBALL

# Meet the Panthers




# \*ALL-STAR CANDIDATE BEN DEIKE

OT, 6-4, 282, Sr. (3L) Marshalltown, Iowa (Marshalltown)

**Panther Point:** Should retain starting position at left tackle for the third consecutive year...The veteran of the offensive line...Named to the Gateway's preseason second team offense by 1-AA.org...2003 co-captain...**2002:** Started all 11 games...Named the league's Offensive Lineman of the Week for his play against Wayne State...Graded out a winning

percentage in nine of the 10 games graded - a team-high 93 percent against Wayne State, 83 percent with one plus play versus Oklahoma State, 88 percent against Stephen F Austin, 81 percent against Southern Illinois, 93 percent with two plus plays versus Youngstown State, 85 percent against Illinois State, a team-high 90 percent against Indiana State, a team-best 90 percent versus Western Illinois, and 89 percent with one plus play against Southwest Missouri State... 2001: Honorable mention all-conference....Team's Offensive Player of the Week after Southwest Missouri State game... Started all 14 games at left tackle... Graded out a winning percentage (80) in all but two regular-season games - against Wayne State (82). Ball State (83), versus second-ranked Youngstown State (87), against SMS (90, giving up zero sacks with one pancake block), against Southern Illinois (81), 12th-ranked Western Illinois (93, zero sacks, one plus play), Indiana State (86), at sixth-ranked Western Kentucky (93), and versus Cal Poly... 2000: Named to the conference's All-Newcomer Team...Started at strong tackle... 1999: Redshirted... High School: Earned three letters each in football, track and baseball, two in basketball...In football, two-time all-conference, second team all-state OL, team MVP, captain...In baseball, all-conference 1B, second team all-state...In track, placed seventh in the shot put at the Drake Relays, state qualifier in the shot and discus... Personal:

....Son of Dallas and Cindy Deike....Majoring in Technical Education....Enjoys water skiing and listening to music.



# JORDAN DREYER

LB, 6-2, 215, So. (1L) Cedar Falls, IA (Cedar Falls)


Panther Point: Listed as a backup to Casey Tierney at one outside linebacker spot heading into the fall...2002: Played in just eight games due to back problems...Started the final game of the year in place of the injured Casey Tierney...Recorded 10 tackles, including seven solos...Season-best seven tackles versus Western Illinois...2001: Redshirted... High School: Starting tight end on state playoff

48

team...First team All-Metro, first team all-conference, first team all-state in football...Team was 10-1 in 2000, losing in the state championship game...Coached by Pat Mitchell...2001 Clyde Artus Award, given to the school's MVP...Received the "Mr. Hustle" Award in basketball, team captain, All-Metro, all-conference, all-district...Also lettered in baseball... Member of the All-State Choir, received the DAR Good Citizen Award, member of the Homecoming Court...Member of Captain's Group, a leadership organization, Concert Choir, Jazz Singers, PLAAD, band and marching band...Also recruited by Iowa, Iowa State and Western Illinois...Chose UNI because he wanted to be a Panther...Also played defensive end...35 GPA, member of Honor Roll three years... **Personal:** ....Son of Dan and Nancy Dreyer...Majoring in General Studies...Enjoys collecting coins and sports cards and riding his bike and running.

# **Career Stats**

Defense 2002	Solo 7	Ast 3	Π 10	<b>T/L</b> 0	Sacks 0	Int-Yds 0-0	<b>PBU</b> 0	<b>FF</b> 0
Game-by- 2002 (Sold		tats						
Wayne Sta	te		DNP		@Youngst	own State		0-0
@Oklahom	a State		DNP		Illinois Sta	ate		0-0
Stephen F.	Austin		DNP		@Indiana	State		0-0
@Cal Poly			0-0		Western I	llinois		5-2
Western Ke	entucky		0-0		Southwest Missouri State		tate	2-1
@Southern	Illinois		0-0					



# **TERRANCE FREENEY**

TB, 5-8, 216, So. Cedar Falls, IA (Cedar Falls/North Dakota State School of Science)

Panther Point: Listed as the third tailback behind Richard Carter and Jason Breeland heading into fall...Named Gateway first team offense preseason by 1-AA.org...2002: Sat out his sophomore year at School of Science to concentrate on academics...At

**NDS School of Science:** As a freshman, first team all-region, running for 1,429 yards, the nation's second-leading junior college rusher...**High School:** Set state's all-time career rushing record of 6,545 yards, a mark broken this past season...First team all-conference, All-Metro, all-state, Des Moines Register all-Elite team in 2000...Played for the 1998 conference championship team which advanced to the state quarterfinals with an 8-3 record...1999 team also was conference champ and a state runner-up with a 13-1 mark...2000 conference champs and state quarterfinalists with a 10-1 record...Coached by Pat Mitchell...**Personal:** Brother of former UNI all-American linebacker and assistant coach William Freeney...Son of William and Frankie Freeney...Majoring in Criminology...



# **EDDIE GALLES**

WR, 6-2, 190, Sr. (1L) Mankato, MN (Mountain Lake/Minnesota-West Community & Technical College)

**Panther Point:** Listed as the probable starter at the X position heading into the fall...**2002:** Started six of 11 games...Team's fourth-leading receiver with 18 catches for 217 yards and two TDs, with a long of 74 against Illinois State...Season-best five

catches against Western Illinois...Also had one tackle on special teams...Honorable mention Academic All-Conference, second team Verizon Academic All-

America/District VII selection..**2001:** Redshirted...**At Minnesota West:** Caught 69 passes for 1,182 yards, holding the school record for most catches in a season and career and most yards in a career and season...Sixth-highest ranked receiver in the nation...NJCAA first team all-region, MCCC all-state...Voted team's Most Inspirational...Academic All-State...**High School:** Holds the school's interception record, named all-conference in football, basketball and track...State qualifier in the 200M...Caught 16 passes for 233 yards and three TDs his senior year...

Participated in the Knowledge Bowl... Coached by Kevin Arndt and John Weir... **Personal:** Born in Mankato, MN...Son of Nathaniel Idio and Susan Galles...Majoring in Biology with a Biomedical emphasis...Chose UNI because of the opportunity, the great coaching staff and atmosphere...Enjoys reading, watching movies and playing basketball.



Career State	5				
Receiving	No.	Yds.	Avg.	TD	LG
2002	18	217	12.1	2	74
Game-by-Game ( 2002 (No-Yds)	Stats				
Wayne State	1-7		@You	ngstown S	tate 2-27
@Oklahoma State	1-13		Illinois	s State	1-74
Stephen F. Austin	1-8		@Indi	ana State	0-0
@Cal Poly	2-22		Weste	ern Illinois	5-35
Western Kentucky	0-0		South	west Misso	ouri
@Southern Illinois	1-6		State		4-25

deflection...Season-best 19 tackles against Illinois State... Second team all-conference and named to the league's All-Newcomer Team... Ranked eighth in the league and 21st in the nation in tackles...**At Ellsworth**: Two-time all-region selection... Two-year starter...2001 Pepsi-Cola Bowl participant... Pre-season all-American... **High School:** All-conference, All-Metro...Also recruited by Auburn, Southern Miss and Alabama-Birmingham...**Personal:**....Son of Jonathan and Teresa Harrell...Majoring in Physical Education...Son Justin, 2...Chose UNI because he felt comfortable here.

leet the Panthers

# **Career Stats**

**R**'


Defense	Solo	Ast	Π	T/L	Sacks	Int-Yds	PBU	FF
2002	68	52	120	7	2	0-0	1	1
Game-by- 2002 (Solo		tats					State	Carlor Carlor
Wayne Stat	e		4-0		@Youngst	own State	4-5	-
@Oklahoma	a State		5-5		Illinois Sta		11-8	}
Stephen F. /	Austin		4-6		@Indiana	State	6-4	
@Cal Poly			3-1	1114	Western II	linois	8-4	
Western Kentucky			6-6	1117	Southwest Missouri State			6
@Southern	Illinois		7-7	1.1.1				



# DARIN HEIDEMAN LB, 6-0, 220, So. (1L) Council Bluffs, IA (St. Alberts)

**Panther Point:** Came out of spring drills as the third inside linebacker behind Jonathan Harrell and Justin Overman...**2002:** Played in seven games, primarily on special teams...Made two tackles, includning one solo...Also was spotted as a fullback at one time...**2001:** Redshirted...**High School:** Sophomory year named All-City in soccer and lettered in foot-

ball...Junior year, all-state soccer, second team all-district in football, All-City in football...As a senior, had 147 tackles and rushed for 515 yards on 70 carries, scoring eight TDs...Also played inside linebacker...Honor Roll, member of the Campus Ministry...Football team was 20-3 his last two years, advancing to the state quarterfinals his junior year and semi-finals his senior year... Soccer team was state champion in 1998 and a state qualifier in 1999...Also recruited by lowa and lowa State...Coached by Jim Duggan...Chose UNI because of the town and people... **Personal:** Son of Richard and Nancy Heideman... Majoring in Criminology...Two sisters, Jenni and Megan, played soccer at Central Missouri State.



# **JUSTIN HEINS**

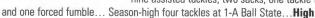
DT, 6-0, 250, Jr. (2L) West Union, IA (North Fayette)

96

01


**Panther Point:** Listed as the probable starter at left tackle...2002: Originally slated to play fullback, was moved to defense...Started just one of five games due to injuries...Recorded three tackles, all solos, with two tackles against Western Illinois... 2001: Played in 10 games...Recorded 16 solo and nine assisted tackles, two sacks, one tackle for loss a black for tackles to the list of the started list of the started tackles.

95



93

92



BEAU GIBBS

TE, 6-4, 239, Jr. Dike, IA (Dike-New Hartford/Waldorf JC/ Hawkeye CC)

Panther Point: Enters the fall as the third tight end behind Brian Cutright and Andy Thorn...High School: All-state wide receiver...Personal: , in Waterloo, IA...Son of Jeff and Denise Gibbs...Majoring in General

Studies...Nicknamed "Gibbeye".





Panther Point: Enters the fall as the third linebacker at one outside spot behind Casey Tierney and Jordan Dreyer...2002: Redshirted...High School: All-state linebacker, two-time all-district...Earned a total of 16 letters in baseball, basketball, football and track...Coached by Drew Clevenger...Twice named all-conference in basketball, and also all-conference in baseball...State track place winner...Personal: ....Son of Paul and Lowana

Hannam...Brother of former UNI tight end Ryan Hannam, currently with the Seattle Seahawks...Majoring in Business.



48

# JONATHAN HARRELL

6-2, 220, Sr. (1L) Montgomery, AL (Robert **5** E. Lee/Ellsworth JC)

**Panther Point:** Should start at inside linebacker...2003 co-captain...**2002:** Started all 11 games...Moved from outside position to inside position during the season and became the leading tackler following the change...Ended as the team's second-leading tackler with 120 stops, including 68 solos, two sacks and seven tackles for loss to go

NCAA 1-AA PLAYOFFS

along with one forced fumble, a team-high three recoveries, and one

g tackler with 120 stops, including 68 sacks and seven tackles for loss to go h three recoveries, and one

90

91

85

87

School: 2001 Des Moines Register Male High School Athlete of the Year... Second team all-district as a sophomore and two-time first team all-district...Two-time first team all-state - 1999 as a defensive lineman, 2000 as a punter, averaging more than 40 yards...Led team in tackles his last two years at linebacker with 110 his senior year... Team was 22-8 in three years, winning the district title his senior year and advancing to the state semifinals... Five-year letter winner in baseball, first team allconference (Upper Iowa), honorable mention all-state Utility...Four-year letter winner in track, throwing the discus and shot...Placed third in 2000 state meet in the discus...Four-year letter winner in wrestling with over 100 career wins...Holds the school record with 40 wins in a season...Two-time conference champ, placed fifth at state at 275 pounds in 2000... Member of the band, Chorus and Student Council and an Eagle Scout...Coached by Ron Wymer...Personal: ....Son of Michael and Barb Heins...Brother, Derek, played golf at Wartburg...Majoring in Physical Education.

### **Career Stats**

Defense	Solo	Ast	Π	T/L	Sacks	Int-Yds	PBU	FF
2001	16	9	25	1	2	0-0	0	1
2002	3	0	3	0	0	0-0	0	0
Game-by-	Game S	tats						
2001 (Sale				2	002 (Solo	-Ast)		
Wayne Stat	te		DNP	V	Vayne State	Э	0-0	
@lowa Sta	te		DNP	(	Oklahoma	State	1-0	
@Ball State	9		3-1	S	Stephen F. A	ustin	DNP	
Youngstown	n State		1-1	(	Cal Poly		DNP	
acathur		.: 0++++	0.4		V		DAID	

@Iowa State	DINP	WOKIanoma State	1-0	
@Ball State	3-1	Stephen F. Austin	DNP	
Youngstown State	1-1	@Cal Poly	DNP	
@Southwest Missouri State	2-1	Western Kentucky	DNP	
Southern Illinois	2-1	@Southern Illinois	DNP	
@Western Illinois	0-1	@Youngstown State	0-0	
@Illinois State	2-1	Illinois State	DNP	
Indiana State	1-1	@Indiana State	DNP	
@Western Kentucky	DNP	Western Illinois	2-0	
Cal Poly	2-0	Southwest Missouri State	0-0	
@Eastern Illinois	1-1			
Maine	DNP			
@Montana	2-1			



# **RAISHAUN HENDERSON**


CB, 5-9, 188, Jr. (2L) Milwaukee, WI (Madison)

Panther Point: Listed as the backup to Curtis Cooper at left corner heading into the fall...2002: Played in just five games, recording no tackles...2001: Played in six games backing up Dayron Brutley at left corner, recording two solos and one assisted tackle in addition to two deflections... Season-high two tackles against Cal Poly...2000: Redshirted...High School: Earned four letters in track and four in football...In football, first team all-

City RB/DB...Rushed for 1,000 yards, 10 TDs in seven games, three interceptions, 69 tackles...In track, state champion 110 HH junior year, indoor state champ 55 HH.... First team all-state as a sophomore and junior in track...Runs 40 in 4.45...Top 10 prospect in state ... Personal: ....Son of Lenore Henderson... Majoring in General Studies...Also recruited by Minnesota and Georgia Tech for

track...Enjoys working out, competing against other athletes and playing Play Station.

Career	Stats							
Defense	Solo	Ast	Π	T/L	Sacks	Int-Yds	PBU	FF
2001	2	1	3	0	0	0-0	2	0
2002	0	0	0	0	0	0-0	0	0



# **CORY HENKE**

P/K, 6-0, 184, Jr. Waverly, IA (Waverly-Shell Rock/lowa State)

Panther Point: Top punter and kicker heading into the fall ... 2002: Saw little action behind all-American kicker Mackenzie Hoambrecker and recordbreaking punter Derrick Frost...Punted once for 34 yards and did not placekick...2001: Saw no action after transferring from Iowa State... At Iowa State: Redshirted in 2000...High School: Played wide

receiver and defensive back and also served as the punter and kicker in 1998... Played quarterback and defensive back while serving as the kick specialist in 1999...Coached by Dave Arns...Earned two letters in football...As a junior, all-district receiver, third team all-state punter...As a senior, first team all-state kicker, Shrine Bowl selection...In track his junior year, member of the Drake Relays and state champion 4 x 800 relay team...Lettered three years in track and two years in baseball...All-district Utility...Member of the Junior Select Team in basketball and all-district pick his senior year...Received an Academic Letter and was a member of the Academic All-District football team...Personal: Born in Washington, IA...Son of Dennis Henke and Cindy Leisinger...Majoring in Marketing...Enjoys playing the guitar and golf...Transferred to UNI because of its football program and School of Business.



# JOHN HERMANN


DE, 6-3, 254, So. Clive, IA (West Des **Moines Dowling**)



Panther Point: Listed as the backup to Matt Mitchell at right end heading into the fall...2002: Saw very limited action, recording no stats...2001: Redshirted...High School: First team all-conference, first team Class 4A all-state, first team Elite all-state, CIML Defensive Player of the Year, Shrine Bowl selection...Recorded 13.5 sacks in nine games at defensive end as a senior...Also recruited by Iowa and Southwest Missouri

State...Personal:

....Son of Robin and Peggy Hermann....Majoring in Sociology...Enjoys hunting and fishing...Chose UNI because it was the best fit for him.



# \*ALL-STAR CANDIDATE **TITUS IVORY**

LB, 6-2, 222, Jr. (2L) Bolingbrook, IL (Romeoville)

Panther Point: Expected to start for the second consecutive season at one outside spot...2002: Started seven of 11 games, finishing as the team's sixth-leading tackler with 63 stops, including 37 solos and five tackles for loss...Also made one forced fumble, one recovery, one blocked kick and two deflections...Season-high nine tackles against Oklahoma State and Youngstown State...Also


returned one punt for 11 yards...2001: Played in all 14 games behind Carlos Dallis at one outside linebacker spot, recording six solo and nine assisted tackles.... Season-high three tackles at Iowa State... 2000: Redshirted... High School: Earned



two letters in football, basketball and track... Varsity basketball team captain for two years...Varsity football captain for one year...All-conference WR/DB...All-Area WR/DB...All-state WR...All-conference in track...Named Male Athlete of the Year his senior year... **Personal:** ....Son of Paul and Lela Ivory...Marketing major... Enjoys shopping, going out with friends, bowling and playing video games.

### **Career Stats**

Defense	Solo	Ast	Π	T/L	Sacks	Int-Yds	PBU	FF
2001	6	9	15	0	0	0-0	0	0
2002	37	26	63	5	0	0-0	2	1
Game-by-	Game S	tats		4	144			
2001 (Sola	-Ast)				2002 (Sold	-Ast)		
Wayne Stat	te		0-0		Wayne Stat	te	2-4	ļ
@lowa Stat	te		1-2	-	@Oklahoma	State	6-3	;
@Ball State	9		1-1		Stephen F. /	Austin	2-5	i
Youngstown	n State		0-0		@Cal Poly	1000	2-2	
@Southwes	st Missou	ri State	0-1		Western Ke	ntucky	4-3	
Southern III	inois		0-1		@Southern	Illindis	2-1	
@Western	Illinois		0-0		@Youngsto	wn State	8-1	
@Illinois St	ate	57	0-1		Illinois Stat	е	5-2	
Indiana Star	te	16. 1	1-0		@Indiana S	tate	2-2	
@Western	Kentucky	100	0-2		Western Illi	nois	4-2	
Cal Poly			1-0		Southwest	Missouri Sta	te 0-1	
@Eastern II	linois		0-0					
Maine			1-1					
@Montana			1-0	2				



# **TYLER JOHNSON**

SS, 5-10, 202, Jr. (2L) Urbandale, IA (Urbandale, IA)

Panther Point: Expected to start at strong safety this fall...2002: Played in all 11 games in a reserve role...Made 13 tackles, including 10 solos, and had one deflection and one interception...Season-best five tackles at Oklahoma State...2001: Played in six games, recording no tackles...Also returned one kickoff for no yards...2000: Redshirted...High School: Earned six letters in track and

football...Second team all-state...**Personal:** ....Son of Roger and Tina Johnson...Majoring in Marketing.

Career	Stats							
Defense	Solo	Ast	Π	T/L	Sacks	Int-Yds	PBU	FF
2001	0	0	0	0	0	0-0	0	0
2002	10	3	13	0	0	1-17	1	0
Game-by- 2002 (Sold								
Mauna Chai			0.0		avenue	Ctoto	0.0	

vvayne state	0-0	@roungstown State	U-Z
@Oklahoma State	4-1	Illinois State	0-0
Stephen F. Austin	0-0	@Indiana State	0-0
@Cal Poly	1-0	Western Illinois	1-0
Western Kentucky	2-0	Southwest Missouri State	2-0
@Southern Illinois	0-0		



# **JOE KELLER**

OC, 6-6, 280, Jr. (1L) Urbandale, Iowa (Urbandale)

Panther Point: Expected to back up John Schabilion at center coming out of spring drills...2002: Played a reserve role at tackle... Graded out a winning percentage in the Wayne State game (86 percent)...2001: Saw little action in backing up Ben Deike at left tackle...Graded out with a winning percentage against Cal Poly...2000:

Redshirted...**High School:** Earned three letters in track, two in football and two in basketball...lowa Shrine Bowl participant...Named second team all-conference... Track state qualifier...**Personal:** ....Son of Dan and Chris

Keller... Majoring in Construction Management... Enjoys listening to music...Father was a two-time all-American wrestler at UNI.



# WALTER KELLY

OT, 6-5, 285, Jr. (2L) Iowa City, Iowa (West)

**Panther Point:** Listed as the probable starter at right tackle heading into the fall...**2002:** Saw very little action playing behind Ben Deike at left tack-le...**2001:** Played behind Chad Setterstrom at right tackle...Graded out with a winning percentage against Cal Poly...**2000:** Redshirted...**High School:** Earned two letters in football and wrestling and one in track...First team all-Area, first team all-confer-

ence, first team all-state, first team all-state Des Moines Register...1999 wrestling second team all-conference...Personal: ...Son of Mike and Teresa Kelly...Majoring in English...Enjoys biking and reading.



# **ALPHONSO KEY**

CB, 6-0, 172, Fr. Lawton, OK (Eisenhower)

,21

Panther Point: Set to backup Benny Sapp at right corner coming out of spring drills...2002: Redshirted...High School: Two-sport athlete... Earned three letters in track, two in football and one in basketball...Team captain...Named All-Area and received all-district honors in football as a senior... Coached by Bill Whitley...2000 state champion in the 200 meters in Class 5A...Timed in 21.5...All-di

trict in track twice...Also recruited by Baylor and North Texas, and by Oklahoma for track...**Personal:** Major undecided...Born in Germany...Father is retired from the military...Son of Alphonso and Annette Key.





# JIM LIZZI

TB, 5-11, 197, Jr. (1L) Granger, IN (Penn)

Panther Point: Part of a stable of talented running backs and currently listed behind Richard Carter. Jason Breeland and Terrance Freeney...2002: Played in all 11 games...Team's third-leading rusher with 31 carries for 140 yards and one TD, with a long of 17...Season-best 13 carries for 45 yards at Cal Poly. all but 15 of those yards gained in the three OTs... Also caught one pass for four yards versus Cal

Poly. Also made four tackles on special teams... 2001: Played in five games, gaining 26 yards on seven carries with a long carry of six yards against Indiana State ... Season-best 18 yards on five carries in the season-opener against Wayne State ... 2000: Redshirted ... High School: Track state finalist in 4x100, two-time first team all-conference MVP, two-time first team all-Area, South Bend Tribune and Elkhart Truth Dream Team, Bloomington Herald all-state as a junior...Top 33 players first team all-state as a senior...Earned three letters in football, two in track and one in baseball...56 TDs, 3,306 rushing yards, 47 catches for 545 yards...Team was state champion in 1997, runner-up in 1999, 1998 state baseball champ...Earned three letters in football, two in track and one in baseball... Personal:

Son of Ron and Linda Lizzi... Majoring in Computer Science.

Career St	ats					32	
Rushing	No.	Yds.	Avg.	TDs .	LG	HG	
2001	5	26	3.7	0	6	18	
2002	- 31	140	4.5	1	17	45	
Game-by-Ga	me			12	P	1.54	
2001 (No-Yds	;) /		2002 (No	-Yds)			
Wayne State		5-18	Wayne St	ate		5-31	
@lowa State	1.5	0-0	@Oklahor	@Oklahoma State			
@Ball State		0-0	Stephen F	Austin		0-0	
Youngstown Sta	ate	DNP	@Cal Poly	1		13-45	
@Southwest N	lissouri State	1-1	Western I	Kentucky	HERM 2	2-7	
Southern Illinoi	S	DNP	@Souther	n Illinois		0-0	
@Western Illin	ois	DNP	@Youngstown State			2-8	
@Illinois State		DNP	Illinois State			0-0	
Indiana State		1-6	@Indiana	State		0-0	
@Western Ken	tucky	DNP	Western I	llinois	T	5-37	
Cal Poly		1-2	Southwes	t Missouri S	State	0-0	
@Eastern Illino	is	DNP					
Maine		DNP		1			
@Montana		DNP					



# JOE LOBDELL

DE, 6-6, 238, Fr. Lena, IL (Lena-Winslow)

Panther Point: Listed behind Rvan Arnold at left end heading into the fall ... 2002: Redshirted ... High School: Earned varsity letters in both football and basketball four consecutive years... As a sophomore. named honorable mention all-conference as an offensive and defensive lineman...As a junior, second team all-conference on both sides of the ball...As a senior, named first team all-conference at both posi-

tions, and all-state honorable mention...Basketball all-conference, All-Area Journal Standard...Scored 1,000 career points...Recorded 100 tackles his senior year...Coached by Ric Around...Also recruited by Northern Illinois and

Illinois...Personal: Born in Monroe, WI...Son of Murry and Julie Lobdell...Major undecided...Brother Andy played football at Wisconsin-Whitewater.

UNIPANTHERS.COM



# \*ALL-STAR CANDIDATE MARLUS MAYS WR, 6-0, 195, Sr. (2L) Kansas City, MO (North Kansas City)

Panther Point: No question of his starting at the Z position... Named to the Gateway's preseason first team offense by 1-AA.org...Named the 11th best receiver in 1-AA by Tony Moss, The Sports Network's Executive Director of 1-AA Football... 2003 co-captain...2002: Started 10 of 11 games, leading the team with 54 catches for 992 yards (18.4 avg.) and

five TDs, with a long of 80 against Wayne State... Ranked second in the league and 40th in 1-AA in receptions per game and 1st in the Gateway and 19th in the nation in receiving yards per game ... Season-best 13 catches for 219 yards against Western Illinois...Had five games with more than 100 yards receiving...Set a UNI-Dome record with his three TD receptions against Wayne State... Named the team's offensive player of the game versus Western Kentucky and Western Illinois...Also carried the ball once...Named the league's Offensive Player of the Week following the Wayne State game ... First team all-conference ... 2001: Started all 14 games, catching 31 passes for 539 yards and two TDs with a long of 47... High game four catches for 92 yards against 16th-ranked Maine in the 1-AA playoffs...Also had one carry for one yard against Southern Illinois. 2000: Played in five games, catching one pass for seven yards...1999: Redshirted... High School: Earned four letters each in basketball and track and three in football ... All-Metro... Two-time all-conference and alldistrict...All-Area WR...All-Area DB... Shrine Bowl selection ... Kansas City Star All-Star...Personal: ... Son of Jerome and LaDedra Edwards...Majoring in Business Administration.

# **Career Stats**

No.	Yds.	Avg.	TDs	LG	HG
1	7	7.0	0	7	7
31	539	17.4	2	47	92
54	992	18.4	5	80	219
	1 31	1 7 31 539	1 7 7.0 31 539 17.4	1 7 7.0 0 31 539 17.4 2	1 7 7.0 0 7 31 539 17.4 2 47

# Game-by-Game Stats


2000 (No-Yds-LG)		2001 (No-Yds-LC	5)	20
Morningside	0-0	Wayne State	4-64	W
@Boise State	1-7	@lowa State	2-18	@
@Southern Illinois	0-0	@Ball State	3-68	St
Stephen F. Austin	DNP	Youngstown State @Southwest	1-20	@
Illinois State	0-0	Missouri State	1-10	W
@Youngstown State	DNP	Southern Illinois	2-26	0
@Indiana State Southwest Missouri	0-0	@Western Illinois	3-41	@
State	DNP	@Illinois State	3-39	IIIi
@Cal Poly	DNP	Indiana State	0-0	0
Prairie View A&M	DNP	@Western Kentuck	cy 1-6	W
Western Illinois	DNP	Cal Poly @Eastern Illinois	1-47 3-43	Sta

Maine

@Montana

i)	2002 (No-Yds-L(	i)
4-64	Wayne State	5-144
2-18	@Oklahoma State	3-38
3-68	Stephen F. Austin	2-69
1-20	@Cal Poly	10-149
1-10	Western Kentucky	5-105
2-26	@Southern Illinois	2-80
3-41	@Youngstown State	e 3-45
3-39	Illinois State	2-27
0-0	@Indiana State	2-15
y 1-6	Western Illinois	13-219
	Southwest Missou	ri
1-47	State	7-101
3-43		
4-92		
3-61		





# \*ALL-STAR CANDIDATE\* MATT MITCHELL

DE, 6-3, 245, Sr. (3L) Waupaca, WI (Waupaca)

Panther Point: Expected to retain his starting role at right defensive end...Selected to the preseason Gateway's first team by 1-AA.org...2002: Started all 11 games, finishing as team's fifth-leading tackler with 69 tackles, including 48 solos and a team-high eight sacks and nine tackles for loss...Also had two fumble recoveries, three deflections and one inter-

ception...Season-high 10 tackles against Youngstown State...Second team all-conference...Named the league's Defensive Player of the Week and Don Hansen's Tri-National Defensive Player of the Week for his effort against Youngstown State...Ranked fourth in the conference in sacks... 2001: Started all 14 games...Team's eighth-leading tackler with 46 solo and 27 assisted tackles, a teamhigh 11 sacks, seven tackles for loss, a team-high four forced fumbles, two recoveries, five deflections and one interception ... Season-high eight tackles against thirdranked Eastern Illinois in the 1-AA playoffs... 2000: Started all 11 games at right end....Team's fifth-leading tackler, recording 33 solo and 27 assisted tackles...Led the Panthers in sacks with five for 38 yards...Forced one fumble and had one block...Season-high 14 tackles at Youngstown State... Honorable mention all-conference and named to the conference All-Newcomer team ... 1999: Redshirted....High School: Earned four letters in football and one in basketball...All-Area, all-conference, captain...Voted Most Dedicated by school and team....Personal: ...Brother of former Panther player and assistant coach Jack...Son of David and Judi...Majoring in Sociology... Enjoys fishing, snowmobiling and dirt bike riding.

### **Career Stats**

Defense	Solo	Ast	Π	T/L	Sacks	Int-Yds	PBU	FF
2000	33	27	60	6	5	0-0	1	1
2001	46	27	73	7	11	1-0	5	4
2002	48	21	69	9	8	1-13	3	0

Game-by-Game Sta	ts	1000			
2000 (Solo-Ast)		2001 (Solo-Ast)	-	2002 (Solo-Ast)	
Morningside	4-1	Wayne State	3-2	Wayne State	4-3
@Boise State	4-1	@lowa State	5-1	@Oklahoma State	2-3
@Southern Illinois	3-1	@Ball State	1-1	Stephen F. Austin	4-1
Stephen F. Austin	3-3	Youngstown State @Southwest	3-4	@Cal Poly	8-1
Illinois State	0-4	Missouri State	3-2	Western Kentucky	3-0
@Youngstown State	8-6	Southern Illinois	3-3	@Southern Illinois	4-3
@Indiana State	0-2	@Western Illinois	2-2	@Youngstown State	8-2
Southwest	3-3	@Illinois State	6-1	Illinois State	3-2
Missouri State					
@Cal Poly	3-3	Indiana State	4-1	@Indiana State	3-1
Prairie View A&M	3-3	@Western Kentucky	0-0	Western Illinois	4-3
Western Illinois	1-1	Cal Poly	5-1	Southwest	
				Missouri State	4-2
		@Eastern Illinois	5-2		
		Maine	4-4		
		@Montana	2-3		



# JAMES MOYER

DT, 6-2, 280, Sr. Waupaca, WI

(Waupaca/Ellsworth)



Panther Point: Heading into fall, listed behind Justin Heins at left tackle...2002: Redshirted...2011: Played in five games, recording one assisted tackle against Illinois State...At Ellsworth: All-region as a freshman and all-Academic as a sophomore...High School: Second team all-conference defensive end as

a junior, first team as a senior...Also played offensive guard...Team went 9-1 in 1999, claiming the conference championship...Coached by John Kronkiwitz...Also recruited by Southwest Missouri State and Iowa State...**Personal:** Born

in Wausau, WI...Son of Joe and Sue Moyer...Sister Becky ran track-at Wisconsin-Oshkosh...Majoring in Business...Enjoys hunting and fishing...Chose UNI because of the facilities and nearness to home.




# **KYLE NEWLIN**

OT, 6-6, 246, Fr. Armstrong, IA (Armstrong Ringsted)

Panther Point: Expected to backup Walter Kelly at right tackle...2002: Redshirted...High School: Coached by Tom Elliott...Earned four letters in football, three in basketball and two in track...Two-time first team all-district, two-time All-Area Fairmont Sentinel, two-time All-Area Estherville Daily News,

All-Northwest Iowa Sioux City Journal, second team all-state Des Moines Register, All-Region Grid Iron Great...**Personal:**....Son of Jeff and Marla Newlin...Enjoys hunting, fishing and snowmobiling...Majoring in Business... Nicknamed "Big Cat" or "Newly".



# JUSTIN OVERMAN LB, 6-5, 244, So. (1L) Bock Bapids, IA

Rock Rapids, IA (Central Lyon) 42

Panther Point: Listed as a backup to Jonathan Harrell at inside linebacker coming out of spring drills...2002: Started four of seven games played... Recorded 38 tackles, including 22 solos, one sack and one for loss...Also had one deflection...Season best 11 tackles versus Stephen F. Austin...Slowed


by a knee sprain...**2001**: Redshirted...**High School**: Two-time all-state, including first team Des Moines Register and Iowa Newspaper Association (INA) in 2000...Two-time all-district first team, two-time all-Northwest Iowa first team...Academic all-state, team captain, Shrine Bowl selection...Career 1,198 yards and 16 TDs rushing, career 1,174 yards passing with nine TDs, career 139 tackles, eight interceptions, career average 45 yards punting...Played quarterback safety and also punted and kicked...Team was 17-6 in two years, district champ two straight years and state runner-up in 1999...Basketball all-conference, all-Northwer lowa, honorable mention all-state, team captain...Member of the state champion 4 x 400M and state qualifier in High Jump and 4 x 200M...Earned three letters each in basketball, four in track and two each in football and baseball...National Honor

Society, Academic Excellence Award, member of band, Mock Trial, Quiz Bowl and a D.A.R.E. Role Model...Coached by Toby Lorenzen...Also recruited by Iowa State. Iowa, Nebraska and Northwestern...Personal: ... Son of Marlin and Shelli Overman...Majoring in Business Management...Recruited as a tight end. Chose UNI because of its winning tradition, coaching staff, facilities and academic programs... Has served as a recreation director for a church youth group...Enjoys golfing, snow skiing and water sports.

### **Career Stats**

Defense 2002	Solo 22	<b>Ast</b> 16	<b>TT</b> 38	<b>T/L</b> 1	Sacks	Int-Yds 0-0	<b>PBU</b> 1	<b>FF</b> 0	
Game-by- 2002 (Sold		tats							
Wayne Stat	te		0-0		@Youngstown State		DNP		
@Oklahoma			2-1		Illinois Sta	ate	DI	NP	
Stephen F.	Austin		4-7		@Indiana	State	DI	NP	
@Cal Poly			3-2		Western I	llinois	DI	NP	

@Oklahoma State	2-1	Illinois State	DNP	
Stephen F. Austin	4-7	@Indiana State	DNP	
@Cal Poly	3-2	Western Illinois	DNP	
Western Kentucky	3-1	Southwest Missouri State	3-3	
@Southern Illinois	5-2			



# \*ALL-STAR CANDIDATE\*

TOM PETRIE QB, 6-3, 210, Jr. (2L) Plymouth, MN (Wayzata)

Panther Point: Virtually a shoe-in to start at guarterback...Only guarterback in camp with any collegiate experience...2003 co-captain...2002: Again shared starting time with Griff Jurgens, moving into the starting role the final six games of the season...Did not play at Cal Poly...Completed 108-of-210 passes (.514) for 1,363 yards, long of 74, and six TDs with eight interceptions...Also team's second-

leading rusher with 88 carries for 322 yards with a long of 24...Season-high 21-of-34 passing for 259 yards against Southwest Missouri State...Carried the ball 13 times for 65 yards against Youngstown State...Honorable mention academic all-conference...Now 8-6 as the starter...Ranked fourth in the league in passing average, third in the league and 58th in 1-AA in total offense, ninth in the Gateway and 77th in the nation in pass efficiency...Named the team's offensive player of the game versus Youngstown State and Southwest Missouri State... 2001: Became the first freshman to start at guarterback dating back to at least 1949 and led the Panthers to a 6-2 record before ceding the starting role to Griff Jurgens due to shoulder injuries sustained in the eighth game at Illinois State...Played in 10 games total... Completed 107-of-209 passes with 12 interceptions for 1,330 yards and seven TDs... Best game 214 yards passing on 12-of-25 completions in the season opener...Team season-high 32 attempts against Illinois State, when he threw two TDs... Team's third-leading rusher with 84 carries for 121 yards and two TDs...High game nine carries for 31 yards against Iowa State...Was a finalist for Freshman of the Year by Dopke.com at the 1-AA level and named Gateway Conference Freshman of the Year and to the league's All-Newcomer Team...Ranked fourth in the league in passing average, sixth in the league and 74th in 1-AA in pass efficiency, and fifth in the league and 93rd in the nation in total offense...Named the team's offensive player of the week for the Wayne State game ... 2000: Redshirted ... High School: Lettered in football and basketball twice and track and field three times...Senior year, passed for 1,500 yards and 18 TDs...Rushed for over 1,000 yards and eight TDs... Captain of the football and basketball teams...All-conference, all-Metro, Academic All-State team...Personal: ... Son of Bob and Jane Petrie... Biology major with pre-med intentions...Enjoys football, basketball, track and music.


Gareer	Judia							
Passing	Att	Com	Pct.	Yds	Int	TDs	LG	HG
2001	209	107	.512	1,330	7	12	66	214
2002	210	108	.514	1,363	8	6	74	259
Rushing	No	Yds	Avg	TD	LG	HG		
2001	84	232	2.8	2	17	56		
2002	88	322	3.7	0	24	65		
Game-by-	Game S	stats		10				
2001 (Att-0	Com-Yd	s)		2002	(Att-Co	m-Yds)		
Wayne Stat	е	2	5-12-214	Wayn	e State			7-2-34
@lowa Stat	6		27-8-99	@Okla	ahoma S	State		7-3-15
@Ball State		2	6-15-213	Steph	en F. Au	stin		5-3-30
Youngstown	State	1	7-12-114	@Cal	Poty			DNP
@Southwes	t Missou	uri State	11-8-80	Weste	ern Kent	ucky	1	9-7-103
Southern Illi	nois	2	3-14-136	@Sou	thern III	inois	23	3-11-185
@Western I	Ilinois	2	7-11-122	@You	ngstown	State	21	8-15-122
@Illinois Sta	ate	3	2-17-174	Illinois	State		1	9-8-241
Indiana Stat	е	1	DNP	@Indi	ana Sta	te	2	4-14-134
@Western I	Kentucky		DNP	Weste	ern Illino	ois	4	5-24-240

0-0-0

DNP

DNP

21-10-178



Cal Poly

Maine

@Montana

@Eastern Illinois

Canoon State

# **TYLER RAWLINS** OG, 6-4, 276, Fr. Newton, IA (Newton)

Panther Point: Switched from tackle to guard and looks to backup Ross Bohner at left guard heading into the fall...2002: Redshirted...High School: Coached by John Jenkins...Bench pressed 405 pounds...Second team all-state, first team all-conference...Personal: ....Son of Rick and Sharon Rawlins...Majoring in Finance...Enjoys lifting weights and hanging out with friends.

Southwest Missouri State 34-21-259



# LEE REYNOLDS TE. 6-3. 237. Jr. (1L)

St. Charles, IL (St. Charles)

Panther Point: Fighting for playing time behind Brian Cutright, Andy Thorn and Beau Gibbs...2002: Played in eight games, catching one pass for 16 yards against Wayne State ... 2001: Redshirted .... 2000: Played in three games with no catches... High School: Earned three letters in football and one in

basketball...Caught 30 passes for 301 yards and three TDs...Team's leading receiver...Had a 90 percent blocking rating...All-state academic, all-Area, all-conference, all-conference academic...Personal: ...Son of Sam and Eula Reynolds...Majoring in Business with an Economics emphasis...Enjoys wakeboarding, boating and basketball.

# the Panthers



# **\*ALL-STAR CANDIDATE**

JUSTIN SANDY FS, 6-2, 200, Sr. (3L) Sioux City, Iowa (East)

Panther Point: Listed as the starter at free safety heading into fall drills...2003 co-captain...2002: Started 10 of 11 games, finishing as the team's fourth-leading tackler with 82 stops, including 54 solos...Also had one fumble recovery, 10 deflections, second-high on the squad, and tied for the team lead with four interceptions...Season-high 12 tackles against Southern Illinois...Second team all-confer-

ence...Tied for first in the league and 55th in 1-AA in interceptions and was tied for sixth in the conference in passes broken up...Team's defensive player of the game following the Wayne State, Cal Poly and Southwest Missouri State games...2001: Moved over from offense to defense...Played in 13 games, catching two passes for 17 yards with a long of nine and season-high one catch for nine yards at lowa State...Also returned one kickoff for zero yards...Recorded 11 solo and six assisted tackles with one forced fumble and one deflection playing behind Chris Stimmel at free safety... Season-high five tackles against no. 1-ranked Montana in the 1-AA semifinals. . 2000: Played in 10 games, catching three passes for 29 yards with a long catch of 16 yards...High School: Lettered in football, basketball, soccer and track...Caught 58 passes for 957 yards and 28 TDs...Named to the Elite all-state team...Team captain...4A all-state honors...Personal: ....Son of Jay and Shelly Sandy... Majoring in Management... Enjoys sports and music.

### **Career Stats**

Receiving		No	Yd	s	Avg	TD	LG	HG
2000		3	29	)	9.7	0	16	16
2001		2	17		8.5	0	9	9
Defense	Solo	Ast	Π	T/L	Sacks	Int-Yds	PBU	FF
2001	11	6	17	0	0	0-0	1	1
2002	54	28	82	-0	0	4-26	10	0

# **Game-by-Game Stats**

2001 (Solo-Ast)		2002 (Solo-As
Wayne State	0-1	Wayne State
@lowa State	0-0	@Oklahoma Sta
@Ball State	0-0	Stephen F. Aust
Youngstown State	1-1	@Cal Poly
@Southwest Missouri State	0-2	Western Kentuc
Southern Illinois	1-0	@Southern Illin
@Western Illinois	DNP	@Youngstown S
@Illinois State	0-0	Illinois State
Indiana State	0-0	@Indiana State
@Western Kentucky	0-0	Western Illinois
Cal Poly	0-0	Southwest Miss
@Eastern Illinois	4-0	
Maine	1-1	
@Montana	4-1	

	2002 (Solo-Ast)	
	Wayne State	2-2
1	@Oklahoma State	2-6
	Stephen F. Austin	5-2
	@Cal Poly	5-2
	Western Kentucky	7-4
	@Southern Illinois	8-4
Р	@Youngstown State	5-3
1	Illinois State	4-1
1	@Indiana State	6-3
1	Western Illinois	3-0
1	Southwest Missouri State	7-1
1		

# UTUCDV 10

# \*ALL-STAR CANDIDATE **BENNY SAPP**

CB, 5-10, 161, Sr. (1L) Fort Lauderdale, FL (Boyd Anderson/lowa)

Panther Point: Should retain his starting role at right corner. Named to the Gateway's preseason second team defense by 1-AA.org...2002: Started 10 of 11 games after transferring late in August from Iowa... Ended with 39 total tackles, including 30 solos and one tackle for loss... Also made two

forced fumbles, a team-high 11 deflections and tied for the team lead with four interceptions... Season-best eight tackles against Southwest Missouri State...Also returned three bunts for 18 vards (6.0)... Named to the Gateway's All-Newcomer Team...Tied for first in the league and 55th in 1-AA in interceptions and tied for fourth in the Gateway in passes broken up....At lowa: Started all 12 games as a sophomore, ranking sixth in the Big Ten with 15 pass breakups...One of three Hawkeyes named to a preseason watch list for the Bronco Nagurski Award, given annually to the nation's best defensive player...Totaled 104 tackles in two seasons, including 73 solos, and had three interceptions as a sophomore...Named first team Freshman All-American by Rivals.com...Saw action in all 12 games as a freshman with eight starts...High School: Coached by Ken Scott...First team all-Broward County...Ranked 14th-best prospect in Florida...All-state honorable mention...MVP for North defense in Broward County Athletic Assoc. all-star game. ... Senior captain ... Five interceptions as a senior, blocked two field goals, three interceptions, two TD returns as a junior...Four interceptions as a sophomore...Also lettered in wrestling, volleyball and track and field...Personal: ...Majoring in Business...Cousin of Tampa Bay defensive lineman Warren Sapp...Son of Lenetta and Benny Sapp.

# **Career Stats**

Defense	Solo	Ast	Π	T/L	Sacks	Int-Yds	PBU	FF	
2002	30	9	39	1	0	4-42	11	2	
Game-by- 2002 (Sold		tats							-
Wayne Sta	te		1-1		@Youngst	town State		3-1	
@Oklahom	a State		4-1		Illinois Sta	ate		2-0	
Stephen F.	Austin		5-1		@Indiana	State		2-2	
@Cal Poly			5-1		Western I	llinois		2-0	
Western Ke	entucky		2-2		Southwes	t Missouri S	tate	7-1	
@Southern	Illinois		3-0						



# JOHN SCHABILION

OC, 6-3, 280, So. Bettendorf, IA (Bettendorf)

Panther Point: Earned the starting role at center heading into the fall...2002: Saw limited action... Graded out a winning percentage (81) against Wayn State... 2001: Redshirted...High School: Two-yea letter winner in football, two-time second team allconference (Mississippi Athletic), senior co-captain second team all-Metro, honorable mention all-state

National Football Foundation & College Football Hall of Fame Scholar-Athlete, Academic All-State, Navy Scholastic National Second Team, Navy Scholastic Distric Team...Three-year letter winner in track, discus conference champ, throwing 155

feet as a junior...Three-year Academic Letter Winner, member of National Honor Society...Team was 21-4 his last two years, 1999 state semi-finalist and state runner-up in 2000...Coached by Randy Scott...**Personal:** Born , in Davenport, JA...Son of David and Charleen Schabilion...Majoring in Computer Science.



# KEVIN STENSRUD DT, 6-2, 265, So (1L) Lake Mills, IA (Lake Mills Community)

Panther Point: Earned a starting role at right tackle coming out of spring drills...2002: Started three of six games played...Slowed by rehabilitation of knee surgery...Recorded 11 tackles, five solos...Season-best four tackles against Youngstown State...2001: Played in only the season opener

before injuring a knee and undergoing surgery in December...Recorded no tackles...**High School:** Second team all-district in 1999, two-time first team all-district, 2001 district MVP, two-time lowa Newspaper Association (INA) first team allstate, two-time second team all-state Des Moines Register...Second team basketball all-conference...Member 4 x 100 relay team and threw the shot at the state track meet...275 career tackles at defensive tackle, middle linebacker and offensive guard...Team was 17-11 three years...National Honor Society, Honor Roll, Peer Mentor, Student Council...Also recruited by lowa State, Bowling Green and Kansas...Coached by Bill Byrnes...**Personal:** Born in Houston, TX... Son of Mike and Laura Stensrud...Father played in the NFL and brother, Andy, played for lowa State...Majoring in Finance...Chose UNI because he liked the atmosphere, the facilities and the coaches...Has spent summers as equipment manager for the Green Bay Packers...Enjoys playing golf and reading.

# **Career Stats**

Defense	Solo	Ast	Π	T/L	Sacks	Int-Yds	PBU	FF	
2002	5	6	11	0	0	0-0	0	0	
Game-by- 2002 (Sole		tats							
Wayne Star			DNP		@Youngst	own State		1-3	
@Oklahom	a State		DNP	)	Illinois Sta	ato		10	

@Oklahoma State	DNP	Illinois State	1-0
Stephen F. Austin	DNP	@Indiana State	DNP
@Cal Poly	0-1	Western Illinois	DNP
Western Kentucky	0-0	Southwest Missouri State	2-0
@Southern Illinois	1-2		




LUKE STIGLER 0G, 6-5, 280, Jr.

Ames, IA (Ames/Iowa Central CC)

**Panther Point:** Set to back up Jeff Bates at right guard coming out of spring drills...**At Iowa Central:** First team all-region, two-year starter...Team captain of conference championship team which secured an appearance in the annual Graphic Edge Bowl... Twotime second team all-region academically... Coached by Kevin Twait...**High School:** Second team all-con-

6!

and Cindy Stigler... Enjoys fishing, swimming and eating.



# JUSTIN SURRENCY WR, 5-11, 169, So. (1L)


St. Paul, MN (Concordia Academy)

Panther Point: Listed as the back up to Eddie Galles at the X position heading into the fall...2002: Played in nine games, catching five passes for 54 yards with a long of 18 against Wayne State... Season-high two catches for 18 yards at Oklahoma State...Also carried the ball

once for three vards... High School: Earned four letters in football and track and three in basketball...Ran a 4.5...As a senior in eight games, caught 54 passes for 1,041 yards and 14 TDs and intercepted seven passes from the corner spot...Named all-conference, Tri-Valley Conference Player of the Year, All-Metro by the Minneapolis Star Tribune, first team all-state wide receiver by the Associated Press and second team all-state defensive back by the St. Paul Pioneer Press... As a junior, led the state with 60 catches for 1,032 yards, second-high in the state, and 15 receiving TDs and one rushing TD, leading the state, to go along with eight interceptions and two fumble recoveries...Named all-conference, All-Metro, second team all-state by AP in football; honorable mention all-conference in basketball and was all-state in the 4x100, 200 and 400 while being named Tri-Valley's MVP and Runner of the Year...Also was all-conference in football and all-state in the 400 as a sophomore and a member of the state champion 4x100 team as a freshman...Named to 2000 and 2001 Who's Who Among American's High School Students, was a threetime recipient of Minnesota's High School League Academic Honors list, and was nominated and selected to participate in the 2001 National Student Leadership Conference in Washington, D.C... Played for Michael Aurich... Personal: Majoring in Communications/Electronic Media ....Son of John and Monica Surrency...Enjoys playing video games and basketball.

# **Career Stats**

Odi CCI Oto	103					
Receiving	No.	Yds	Avg.	TD	LG	HG
2002	5	54	10.8	0	18	18
Game-by-Gam 2002 (No-Yds)						
Wayne State		1-18	@Youn	gstown Sta	ate	0-0
@Oklahoma Sta	te	2-18	Illinois	State		1-7
Stephen F. Austi	n	DNP	@India	na State		0-0
@Cal Poly		0-0	Wester	rn Illinois		1-11
Western Kentuc	ky	DNP	Southv	vest Misso	uri State	0-0
@Southern Illing	pis	0-0				



# **GORDON SZYMANSKI**


LB, 6-3, 225, Sr. (2L) Downers Grove, IL (North) **33** 

Panther Point: Battling for playing time at one outside position...2002: Played in just the first two games after suffering a knee injury, recording five tackles, all against Wayne State...2001: Did not see any action...2000: Played in six games, assisting on one tackle and recovering one fumble...1999: Played

in only five games, recording no tackles...**High School:** Lettered in football and basketball...All-area Daily Herald twice...All-state coaches team...All-conference two years...All-academic senior year...Ken Holand Award winner...**Personal:** ....Son of Walter and Wendy Szymanski...Majoring in Business...

Enjoys playing golf.






# MATT THARP FS, 6-1, 187, Fr.

Webster City, IA (Webster City)

**Panther Point:** Moved from wide receiver to free safety...Listed as a backup to Justin Sandy heading into the fall...**2002:** Redshirted...**High School:** Earned three letters each in track and football and two each in baseball and basketball...First team all-state Des Moines Register, three-time all-district in


football, two-time all-conference in baseball, all-district and honorable mention Iowa Newspaper Assoc. in baseball...All-state in track, placing second in the 100M, second in the 200M and fourth in the 400M...**Personal:**....Son of Brad and Julie Tharp...Majoring in Education...Enjoys lifting weights and playing video games.



# ANDY THORN TE, 6-5, 255, Jr. Waterford, MI (Mott/ Iowa)

**Panther Point:** Listed as the backup to Brian Cutright at tight end heading into the fall...Was on campus for spring ball...**At lowa:** Was not listed on the two-deep following spring ball in 2002...Saw limited action in 2001, playing in four games, primarily on special teams...Recorded no statistics...

Redshirted in 2000...**High School:** Second team All-Metro by the Detroit Free Press and honorable mention by the Detroit News...All-county as a senior and allconference as a junior...Set school record with three TD receptions in a game...Played both tight end and defensive end...Caught 25 passes for 450 yards and six TDs as a senior, helping team to a 6-4 record while advancing to the state playoffs for the first time in school history...Recorded 68 tackles and three sacks...As a junior, made 19 receptions for 270 yards and three TDS...Two catches for 15 yards as a sophomore...Timed in 4.9 seconds in the 40 dash...Earned three varsity letters in football and lettered in basketball, track and baseball...Coached by Ken Schmidt... **Personal:** Born Dave Thorn... Majoring in Business.



# \*ALL-STAR CANDIDATE \*

CASEY TIERNEY

LB, 6-4, 237, Sr. (3L) Alta Vista, IA (New Hampton)

**Panther Point:** Expected to retain a starting role at one outside position...Named as a "Rising Star" in the Gateway Conference by 1-AA.org...2003 co-captain...**2002:** Started all nine games played, missing the last two games to a hip pointer...Still finished as the team's third-leading tackler with 86 stops, includ-

ing 53 solos and four tackles for loss...Season-high 14 tackles against Western Kentucky...Ranked 25th in the league in tackles...**2001:** Started all 14 games... Team's second-leading tackler with 78 solo and 49 assisted with one sack, seven tackles for loss, one forced fumble, a team-high three fumble recoveries, and two deflections...Season-high 16 tackles at Iowa State...Named the Gateway Defensive Player of the Week following the Western Kentucky game when he recorded seven solo and three assisted tackles with one tackle for Ioss and one fumble recovery... Named the team's defensive player of the week after the Wayne State game when he had eight solo and three assisted tackles with one tackle for Ioss and one deflection...2000: Played in 10 games, recording 11 solo and eight assisted tackles... Recovered one fumble...1999: Redshirted...High School: Earned four letters in track and three in baseball and two each in football and basketball...Rushed for 2,000 yards and had 200 tackle points in two years of football...Sophomore year, first team all-conference and all-district in baseball...As a junior, first team all-district and second team all-state RB, second team all-conference in basketball and state track qualifier...Senior year, first team all-district and all-state linebacker...Shrine Bowl selection...Personal:

and Sandra Tierney...Majoring in Finance.

# **Career Stats**

		Ast	Π	T/L	Sacks	Int-Yds	PBU	FF	
2000	11	8	19	0	0	0-0	0	0	
2001	78	49	127	7	1	0-0	2	1	
2002	53	33	86	4	0	0-0	0	0	

Game-by-Game S	tats				
2000 Sole	o-Ast	2001 Solo	o-Ast	2002 Solo	o-Ast
Morningside	0-1	Wayne State	8-3	Wayne State	4-5
<b>@Boise State</b>	1-0	@lowa State	7-9	@Oklahoma State	3-3
@Southern Illinois	0-0	@Ball State	4-5	Stephen F. Austin	3-7
Stephen F. Austin	DNP	Youngstown State @Southwest	3-2	@Cal Poly	4-2
Illinois State	1-0	Missouri State	11-4	Western Kentucky	7-7
@Youngstown State	0-0	Southern Illinois	6-3	@Southern Illinois	9-4
@Indiana State Southwest	0-0	@Western Minois	4-4	@Youngstown State	6-0
Missouri State	1-1	@Illinois State	9-3	Illinois State	6-4
@Cal Poly	2-1	Indiana State	4-3	@Indiana State	11-1
Prairie View A&M	1-1	@Western Kentucky	7-3	Western Illinois Southwest	DNP
Western Illinois	5-4	Cal Poly	6-3	Missouri State	DNP
10 TO 10		@Eastern Illinois	3-3		
States of the local division of the local di		Maine	3-2		
		@Montana	3-2		



# DOUG WILKINSON OT, 6-5, 320, Jr. Solon, IA (Solon)



Panther Point: Listed as the backup to Ben Deike at left tackle, moved from guard, coming out of sprint drills...2002: Saw limited playing time in a reserve role...2001: Saw little action...High School: Earnet three letters each in football, basketball and golf...Honorable mention all-state his junior year and second team all-state as a senior... All-conferenct

second team junior and senior year in golf... **Personal:** ....Son of Dennis and Diane Wilkinson...Majoring in English Education... Enjoys playing video games and watching movies...Nicknamed "Big Daddy".



# ANDREW WILLIAMS

LB, 6-3, 210, Fr. Kirkwood, MO (Kirkwood)

Panther Point: Listed as the backup to Titus Ivory at one outside position heading into the fall...**High** School: Two-year varsity letter winner...As a junior, all-conference, St. Louis All-Metro second team, honorable mention all-state... Preseason all-American and all-stater heading into his senior year, but sustained a season-ending injury at a preseason camp...Also participated in basketball and

track...Also participated in basketball and track...Played for the same high school as current UNI assistant coach William Inge...**Personal:** Majoring in Criminology...Son of Patricia Williams...Born in St. Louis, MO...Nicknamed "Drew".



# NATE WIRTH DT, 6-2, 263, Sr. Cherokee, IA (Washington)



Panther Point: Listed as the backup to Kevin Stensrud at right tackle heading into the fall...2002: Played in just four games, recording one assisted tackle and one forced fumble...2001: Saw little action...2000: Attended Drake University from January through May...Previously attended Iowa

Central Community College...Academic all-American in 2000 at ICCC and team captain... **High School:** Honorable mention all-state linebacker...Three-time letter winner, team captain...Also lettered in baseball and wrestling...Recorded 119 tackles, including 75 solos, his senior year...Coached by Bill Messerole...**Personal:** Born in Sioux City, IA...Son of Joel Wirth and Dianne Mulford...Majoring in Construction Management...Aids in Special

Olympics...Enjoys hunting and fishing.



# GRANT ZIELINSKI QB, 6-2, 190, Fr. Franklin, WI (Franklin)

Panther Point: Listed behind Tom Petrie and Aaron Boettcher coming out of spring drills...2002: Redshirted...High School: As a sophomore, team's MVP...As a junior, honorable mention all-conference wide receiver...As a senior, threw for 1,700 yards and 17 TDs, leading team to 6-5 record, school's first winning mark in several seasons...Two-year captain...As a senior, team's MVP, CNI All-Suburban QB,

given the Black Lion Award, first team all-conference defensive back and quarterback...Also played baseball and basketball...**Personal:** Born in Milwaukee, WI...Son of Garrick and Cinda Zielinski...Majoring in Business Finance.

# 2003 Panther Recruits

UNI head coach Mark Farley signed 22 players to national letters of intent. Recruiting was critical to the future of the program and with that in mind, speed was a priority, along with the replenishment of the offensive line. The offensive line recruits average about 6-4, 270 pounds with room to grow.

# FT. MEYERS, FL – Anthony Trolio, 6-0, 175, WR, Fr., Bishop Verot

High School Caught 100 passes for 1,645 yards and 23 TDs the past two seasons... Team finished 11-2 in 2002, advancing to the regional championship...1st team all-state as a junior and 2nd team as a senior...Also named 3rd team all-Florida Grid Iron...Two-time 1st team all-Area...Also recruited by Pittsburgh... Son of Tony Trolio and Desiree Dobek-Bram...Born Feb. 15, 1985...Majoring in Sports Medicine.

### LAKELAND, FL – James Idleburgh,

DB, 5-11, 185, Jr., Tampa Bay Tech/Iowa Central Community College

Honorable mention all-conference...Led ICCC to an 8-3 conferencechampionship season and a Graphic Edge Bowl appearance...All-conference running back as a prep...Majoring in General Studies...Born Nov. 29, 1982...Son of Henry and Connie Idleburgh.

### POMPANO BEACH, FL – Nick

Alvarez, DB, 5-10, 160, Fr., Ely High School

Led team to a 14-1 record and state championship as a senior...Squad was 13-2 as a junior and state semi-finalist...Named to the All-Star North-South game, the All-Star Broward County vs. Dade County game...2nd team allstate...State finalist in the 110m hurdles, school's track and field MVP... Born Oct. 11, 1983...Son of Monica Alvarez...Majoring in Business.

### BARRINGTON, IL - Scott Palmer, TE,

6-5, 228, Fr., Barrington High School Earned two letters in football and four in track...1st team Mid-Suburban League all-conference, Daily Herald all-Area, Pioneer Press all-Area, Illinois High School Football Coaches Association all-state honorable mention...Holds the record in the 55 indoor intermediate hurdles, the 55 high hurdles and the outdoor shuttle hurdle relay...Coached by Joe Sanchez... Member of the Horticulture Club...Also recruited by Southern Illinois, Wisconsin, Central and Western Michigan...Enjoys playing indoor soccer...Majoring in Business...Born Oct. 26, 1984...Son of Paul and Sheila Palmer...Cousin of UNI center Ryan Ozbun.

AMES, IA – Luke Stigler, OL, 6-5, 280, Jr., Ames High School/Iowa Central Community College

Enrolled at UNI during the spring...1st team all-region at ICCC, two-year starter...Team captain of conference championship team which secured an appearance in the annual Graphic Edge Bowl...Two-time 2nd team all-region academically...All-conference as a senior at Ames...Majoring in marketing.

# BOONE, IA – Chad Rinehart, OL, 6-4, 265, Fr., Boone High School

All-conference, all-district, 2nd team all-state in 2001 and 2002...2002 state qualifier in the discus...Member of the Honor Roll, Who's Who Among High School Students, orchestra...Majoring in Business...Also recruited by the Naval Academy...Enjoys skiing, hunting, four-wheeling, fishing and biking...Born May 4, 1985...Son of Marty and Gayle Rinehart.

### **CEDAR FALLS, IA – Terrance**

Freeney, 5-10, 220, RB, So., Cedar Falls High School/ North Dakota State School of Science

Enrolled at UNI during the spring...Brother of former UNI linebacker and assistant coach William Freeney...Also recruited by Nebraska, lowa, Indiana and Kentucky, among others...Set state's all-time career rushing record of 6,545 yards, a mark broken this past season...1st team all-conference, all-Metro, all-state, Des Moines Register all-Elite team in 2000...At NDSCS, 1st team all-region as a freshman in 2001, running for 1,429 yards...Redshirted last season... Majoring in Criminology...Son of William and Frankie Freeney.

### Brian Wingert, 6-1, 180, K, Fr., Cedar Falls High School

Broke the high school's, UNI-Dome's and Missouri Valley Conference record with a 50-yard field goal...Senior year, made 18-of-19 PATs, 55 percent of his field goals, including 100 percent of those over 45 yards...Made goals of 46, 47 and 50 yards in one game alone...Averaged 60.1 yards on kickoffs, scored 33 points and returners averaged just 7.4 yards...1st team AlI-Metro, honorable mention all-conference...Team was 6-3 his senior year, 8-1 his junior year and 9-0 his sophomore



year...Captain of the special teams...As a junior, first team all-conference, All-Metro honorable mention...Three-year letter winner in both football and soccer, two-year in basketball...2nd team all-conference and All-Metro in soccer his sophomore year...Basketball two-year starter, captain his senior year and honorable mention All-Metro as a junior...3.8 GPA, plans on majoring in Business... Member of Senior Leadership.... Coached by Pat Mitchell...Born Sept. 12, 1984...Son of Bruce and Joann Wingert.

### **CEDAR RAPIDS, IA – Araf Evans-**

Sykes, WR/DB, 5-11, 185, Fr., Jefferson High School

Two-way starter for Coach Jim Womochil, a former UNI player...Only played in five games due to broken ribs his senior season...1st team all-state in the 4x100 relay, all-conference in 100m dash, 200m dash and 4x100...Also recruited by lowa State, lowa and Wyoming...Son of Alice Evans... Majoring in Criminology.

# DES MOINES, IA – Danny Triplett,

LB, 6-3, 235, Jr, North High School, Iowa Central Community College

Earned three letters each in football and basketball and two in track as a prep...All-conference, Defensive Player of the Year and captain in 2000...2001 pre-season all-American, 2002 1st team all-region at ICCC, which was conference champion and a Graphic Edge Bowl participant...Also recruited by Iowa State, Eastern Illinois and Southwest Missouri State...Enjoys lifting weights and playing video games...Born Sept. 7, 1983...Son of Danny and Brenda Triplett.

### MASON CITY, IA - Brady Foster, QB,

6-4, 180, Fr., Mason City High School School's career passing and TD leader with 2,400 yards and 30 TDs in 2002...Led team to a 9-2 mark and a state playoff appearance...1st team lowa Newspaper Association all-state 4A quarterback and 1st team Des Moines Register Elite Team all-stater... Named to the Honor Roll four years... Majoring in Education...Also recruited by lowa, Kansas, Illinois and Eastern Illinois...Born July 12, 1984...Son of Mike and Anne Foster and Kathy Foster...Enjoys fishing and playing ping pong.

PROTIVIN, IA – Casey Fencl, OL/DL, 6-4, 265, Fr., Turkey Valley High School 1st team all-state, all-district, academic 1st team all-state as a junior... Two-way starter for Coach Travis Flesheners' 9-1 district championship team...3.84 GPA, ranking fifth in his class...Honor Roll member each year...Born Aug. 17, 1984...Son of Ken and Gail Fencl...Majoring in Business.

### WALCOTT, IA - Matt Garvin, FB/LB,

6-1, 215, Fr., Davenport Assumption High School

All-Metro, 1st team Elite allstater...Gained 2,550 yards rushing, 500 receiving yards, scored 44 career TDs, made 280 tackles, 15 sacks...Four-year letterman in wrestling with over 100 victories...Ranked no. 1 in the state this year...Grandson of former UNI national champion wrestler Gene Lybbert, brother of former UNI wrestler Jon Garvin and great grandson of Oliver "Hon" Nordley, former UNI football, basketball and golf coach...Two-time National Honor Society recipient... Football team won three conference championships, threeyear all-conference linebacker/fullback, two-year captain...Member of state championship soccer team and a fouryear starter... Member of Fellowship of Christian Athletes, S.A.D.D...Also recruited by Drake, Western Illinois, Iowa and Kansas...Born Feb. 15, 1985...Son of Dr. Greg and Sue Garvin...Majoring in Education.

### WATERFORD, MI - Andy Thorn, 6-5,

255, TE, Jr., Mott High School/University of Iowa

Enrolled at UNI during spring....Saw limited action at Iowa in 2002...Played in four games in 2001, primarily on special teams, recording no statistics...Redshirted in 2000...Named 2nd team all-Metro in the Detroit area by the Detroit Free Press and was named honorable mention by the Detroit News as a prep...Earned all-county honors as a senior and all-conference as a junior...Set school record with three TD receptions in a game...Played both tight end and defensive end...Caught 25 passes for 450 yards and six TDs as a senior as team finished 6-4, advancing to state playoffs for the first time in school history...Recorded 68 tackles and three sacks...As a junior, recorded 19 catches for 270 yards and three TDs and had two catches for 15 yards as a sophomore...Timed in 4.9 seconds in the 40-yard dash...Earned three varsity letters in football and also lettered in basketball, track and baseball...Born 2-4-82 in Joplin, MO...Health and Physical Sciences major...Academic allstate two years...Son of Dallas and Dave Thorn...High school coach was Ken Schmidt.

# 2003 Panther Recruits

### ROCHESTER, MN – Barrett

Anderson, OL/DL, 6-3, 280, Fr., Mayo High School

Two-time all-conference, 1st team all-state, captain, all-region...Two-way starter for a 10-1 section finalist team...A dominant player who could be used on either side of the ball for the Panthers...Earned three letters in football...Member of Pep Club...Also recruited by Minnesota, Nebraska and Wisconsin...Son of Bill and Kristi Anderson...Born June 17, 1984...Enjoys art work and playing video games.

# ST. CLOUD, MN - Eric Hoffman, OL,

6-5, 275, Fr., St. Cloud Tech High School Earned three letters in football and two in track...2002 all-conference, all-Area, all-Section...Majoring in Environmental Biology...Member of DECA...Born March 14, 1985...Son of Wayne and Gloria Hoffman.

# COLUMBIA, MO - Curt Bradley, WR,

5-10, 160, Fr., Rock Bridge High School Earned two letters each in football and baseball...Team finished 8-4 as a senior, losing in the state semifinals...1st team all-conference at receiver, 1st team all-district receiver and defensive back...All-Area MVP, 1st team all-state...Also 1st team all-Area shortstop....National Honor Society. Spanish Society member...Sister Megan plays tennis at Miami (FL)... Father, Phil, was an all-Big 8 performer in baseball and football and played professionally with the Seattle Mariners and Baltimore Orioles...Born June 29, 1985...Son of Phil and Ramona Bradley...Majoring in Biological Science...High school coach was Barry Odom...Also recruited by Northern Illinois and Southwest Missouri State.

### JEFFERSON CITY, MO - Jordan

Lacy, DE, 6-3, 225, Fr., Jefferson City High School

Earned two letters in football and started on the offensive line and at defensive end...Captain...Two-time alldistrict at defensive end...Defensive MVP...Coached by Tony Grosso... Honor Roll...Member of Kappa League and the Boys and Girls Club... Participated in Boys State...Also recruited by Illinois State, Southern Illinois, Southwest Missouri State, Arkansas State...Born July 6, 1984...Son of Gene and Donna Lacy... Majoring in Construction Management.

### ST. CHARLES, MO – Brannon Carter, WR, 6-3, 190, Fr., Francis Howell North

High School Earned three varsity letters in foot-

ball and basketball...Two-time all-con-

ference, 2nd team all-state, honorable mention Post Dispatch all-Metro...Also played linebacker...Holds the Missouri state record for interceptions returned for TDs in a game with three...Caught 24 passes for 370 yards (15.4 avg.) his senior year...Born June 9, 1984...Son of Bruce Carter...Majoring in Business Management...High school coach was John Brune.

### SPRINGFIELD, MO - Dre Dokes,

DB/WR, 5-9, 155, Fr., Kickapoo High School

Earned three letters each in football, basketball and track...Two-time allstate running back, track allstater...Holds the school record in the 100m dash and the 4x100m relay...Member of nationally ranked basketball team which was ranked 16th in the USA Today high school basketball poll...Finished as the school's career leader with 443 rushing attempts for 2,766 yards (6.2 avg.) and 23 TDs...Returned 36 kicks for 1,025 yards (28.5 avg.) and five TDs...Also holds school record for 15.6 yard average per catch and school record with 19 pass deflections and 10 interceptions...Born Dec. 24, 1984...Son of Andra and Shannon Dokes...Majoring in Communications and Electronics...Coached by Kurt Thompson...Also recruited by Southern Illinois and Southwest Missouri State.

# MOORE, OK - Chris Parsons, QB, 6-1,

175, Fr., Moore High School Led his Class 6-A suburban Oklahoma City team into the state semifinals as a senior...Ran for over 1,000 yards and passed for over 1,000 yards each of the last two years...District Offensive Player of the Year and was named 1st team all-state as a defensive back by the Daily Oklahoman, the Tulsa World and by the Oklahoma State Coaches Association...Three-year starter, team MVP...Also recruited by Oklahoma...Born Dec. 12, 1984...Son of Randy and Lisa Parsons.

### LODI, WI – Adam Falk, OL, 6-4, 270, Fr., Lodi High School

WFCA honorable mention all-state, WFCA all-region and all-conference, Capital Times 1st team all-Area...2002 team finished 9-2 overall and was coconference champs...Selected for the Wisconsin Shrine Bowl game...Earned three letters each in football and basketball...Member of choir and Swing Choir...Also recruited by Northern Illinois and Wisconsin...Enjoys lifting weights and singing...Coached by Steven Boldt...Son of Mitch and Lois Falk...Majoring in Business.



# The Opponents<sup>1</sup>



# 2003 Opponents

# Game 1 Iowa State Cyclones

Saturday, Aug. 30 \* 6 p.m. \* Ames, IA

# **General Information**

Location: Ames, IA 50011 Founded: 1858 Enrollment: 27,898 Colors: Cardinal and Gold President: Dr. Gregory Geoffroy Athletics Director: Bruce Van De Velde Conference: Big 12 (NCAA 1-A) Stadium: Jack Trice (45,814/Natural Grass) Nickname: Cyclones Series Record: ISU leads 15-3-3 Football SID: Tom Kroeschell Phone/Fax: 515-294-3372/294-0558 Web Address: www.cyclones.com Kroeschell at Home/Cell: 515-292-2904/460-5802

Press Box Phone: 515-294-8443

### **Team Information**

Head Coach: Dan McCarney (Iowa '75) Career Record: 36-57 at Iowa State (8 seasons); 36-57 overall (8 seasons) Assistant Coaches: Terry Allen (Assoc. Head Coach/Tight Ends), Tony Alford (Asst. Head Coach/Running Backs), John Skladany (Def. Coord./Linebackers), Steve Brickey (Off. Coord./Quarterbacks), Chris Ash (Secondary), Marty Fine (Offensive Line/Special Teams Coord.), DeMontie Cross (Outside Linebackers), Mike Grant (Wide Receivers), Mike Nelson (Defensive Line) Football Office Phone: 515-294-6720 2002 Record: 7-7 (4-4 Big 12 North Division, 3rd

Place), Humanitarian Bowl Starters (Lettermen) Returning/Lost: 16/7 (42/15)

### **Returning Starters**

Offense (7): SE Lane Danielsen, LT Casey Shelton, LG Collin Menard, RG Bob Montgomery, RT Cale Stubbe, TB Michael Wagner, FL Jack Whitver Defense (7): RE Tyson Smith, DT Jordan Carstens, NG Nick Leaders, WLB Brandon Brown, SS JaMaine Billups, FS Marc Timmons, RCB Ellis Hobbs III

**Specialists (2):** PK Adam Benike, P Troy Blankenship

### **Returning Statistical Leaders**

Rushing: RB Hiawatha Rutland (160-614, 6 TDs) Passing: QB Cris Love (5-10, 0 int., 62 yds, 1 TD) Receiving: WR Lane Danielsen (63-1,073, 3 TDs) Defense: LB Brandon Brown (137 TT, 7 TFL, 6 sacks)

Kicking: K Adam Benike (17-23 FGs, 48 LG; 46-48 PATs)



Head Coach Dan McCarney



# 2003 Schedule

Aug. 30	UNI
Sept. 6	Ohio
Sept. 13	lowa
Sept. 27	@Northern III.
Oct. 4	Oklahoma*
Oct. 11	@Texas Tech*
Oct. 18	Texas*
Oct. 25	@Nebraska*
Nov. 1	@Missouri*
Nov. 8	Kansas State*
Nov. 15	Colorado*
Nov. 22	@Kansas*

\*Big 12 Game

# 2002 Results

+Florida State	L 31-38
Kansas*	W 45-3
Tennessee Tech	W 58-6
@lowa	W 36-31
Troy State	W 42-12
Nebraska*	W 36-14
Texas Tech*	W 31-17
@Oklahoma*	L 3-49
@Texas*	L 10-21
Missouri*	W 42-35
@Kansas State*	L 7-58
@Colorado*	L 27-41
Connecticut	L 20-37
Boise State	L 16-34
*Big 12 Game	
FUR DU	01

+Eddie Robinson Classic !Humanitarian Bowl

# Game 2 Northern Michigan Wildcats

Saturday, Sept. 6 \* 4:05 p.m. \* Cedar Falls, IA

### **General Information**

Location: Marquette, MI 49855 Founded: 1899 Enrollment: 8,800 Colors: Old Gold and Olive Green President: Mike Roy (Interim) Athletics Director: Ken Godfrey (Interim) Conference: Great Lakes Intercollegiate (NCAA II) Stadium: Superior Dome (8,000/Artificial) Nickname: Wildcats Series Record: NMU leads 12-5 Football SID: David Faiella Phone/Fax: 906-227-1013/227-2492

Web Address: http://newsbureau.nmu.edu/wildcats/ Faiella at Home: 906-226-8435 Press Box Phone: 906-227-1720

### **Team Information**

**Head Coach:** Doug Sams (Oregon State '78) **Career Record:** 6-5 at Northern Michigan (1 season); 64-57 (12 seasons)

Assistant Coaches: Matt Collins (Offensive Line), Mike Kellar (Off. Coord.), Bob Jurasin (Defensive Line/Strength & Conditioning Coord.), Mike Snyder (Def. Coord.), Jim Driscoll (Defensive Backs), Mike Oswald (Outside Linebackers), Tony Ebeling (Wide Receivers), Nathan Twork (Defensive Backs), Nick Nordstrom (Defensive Line), Jesse Loeffler (Offensive Line)

Football Office Phone: 906-227-2039 2002 Record: 6-5 (6-4 GLIAC, 5th Place) Starters (Lettermen) Returning/Lost: 11/11 (30/18)

### **Returning Starters**

Offense (6): OC Jeff Beneteau, LT Robert Boss, RT Clif Carter, HB Chris Messano, SE Pat Rouzard, QB Kyle Swenor Defense (5): LB Brandon Genwright, RC Sydney St. Hilaire, NT Adam Lewinski, LC Matt Shem, OLB

Josh Sherko Specialists (0):

### **Returning Statistical Leaders**

Rushing: RB Corey Woods (48-193, 2 TDs) Passing: QB Kyle Swenor (269-462, 20 int., 2,839 yds, 14 TDs) Receiving: WR Pat Rouzard (64-622, 2 TDs) Defense: LB Brandon Genwright (102 TT, 7.5 TFL, 2 sacks) Kicking: K Kyle Marotz (12-16 FGs, 48 LG; 31-33 PATs)



Head Coach Doug Sams



2003 Schedule Sept. 6 **QUNI** Sept. 13 @Mercyhurst\* Sept. 20 @Ferris State\* Sept. 27 Indianapolis @Hillsdale\* Oct. 4 Oct. 11 Grand Valley State\* Oct. 18 @Ashland\* Oct. 25 Wayne State\* Nov. 1 Michigan Tech\* Nov. 8 @Saginaw

Nov. 15 Northwood\*

Valley\*

\*Great Lakes Intercollegiate Game

# 2002 Results

@St. Cloud State L 17-45 Mercyhurst\* W 37-7 Ferris State\* W 17-3 @Indianapolis W 24-10 Hillsdale\* W 26-23 @Grand Valley State\* 1 14-51 Ashland\* W 24-14 @Wayne State\* W 49-46 OT @Michigan Tech\* L 13-34 Saginaw Valley\* L 24-28 @Northwood\*L 42-64

\*Great Lakes Intercollegiate Game

60

NCAA 1-AA PLAYOFFS 85 87 90 91 92 93 94 95 96 01

# 2003 PANTHER FOOTBALL

# 2003 Opponents

# <sub>Game</sub> 3 Stephen F. Austin Lumberjacks

Thursday, Sept. 18 \* 6:30 p.m. \* Nacogdoches, TX

# **General Information**

Location: Nacogdoches, TX 75962 Founded: 1923 Enrollment: 11,000 Colors: Purple and White President: Dr. Tito Guerrero, III Athletics Director: Steve McCarty Conference: Southland Conference (NCAA 1-AA) Stadium: Homer Bryce (14,575/Artificial) Nickname: Lumberjacks Series Record: UNI leads 4-1 Football SID: Rob Meyers Phone/Fax: 936-468-2606/468-4593 Web Address: www.sfajacks.com Meyers at Home: 936-564-8700 Press Box Phone: 936-468-3910

# Team Information

Head Coach: Mike Santiago (Southern Utah '77) Career Record: 25-18 at Stephen F. Austin (4 seasons): 25-18 overall (4 seasons) Assistant Coaches: Kim Dameron (Def. Coord /Secondary), Todd Ivicic (Defensive Line), Scott Reed (Quarterbacks), Greg Stevens (Wide Receivers), Robert Walker (Offensive Line), Kenny Washington (Linebackers), Perry Eliano (Running Backs), Chuck Thompson (Tight Ends) Football Office Phone: 936-468-3502 2002 Record: 6-5 (3-3 Southland, T3rd Place) Starters (Lettermen) Returning/Lost: 17/8

### (48/14) Returning Starters

Offense (7): FB Eric Chapman, QB Zeke Dixon, OL Demetrius Hoyle, TE Kevin Landry, OL David Phillips, OL Larron Singleton, OL Jeremy Stolfa

Defense (8): CB Jamaal Cato, DB David Crocker, DB Brent Hafford, DL Vernon Holman, DB Braylon Lester, DL Lee Sanders, LB Nick Trotter, DL Kenneth Winters

Specialists (2): K Stephen Coker, P Clay Gilbert

# **Returning Statistical Leaders**

Rushing: RB/WR Tony Tompkins (114-688, 10 TDs) Passing: QB Zeke Dixon (98-188, 7 int., 1,486 yds, 10 TDs)

Receiving: WR/RB Tony Tompkins (26-255, 2 TDs) Defense: DB Brent Hafford (113 TT, 2 TFL, 2 Int.) Kicking: K Stephen Coker (8-15 FGs, 50 LG; 35-40 PATs)



# Head Coach Mike Santiago



# 2003 Schedule

	@LA-Monroe
Sept. 13	@Southern Utah
Sept. 18	UNI
Sept. 27	Alcorn State
Oct. 4	Portland State
Oct. 9	@Florida
	International
Oct. 18	@Sam Houston
	State*
Oct. 25	Southwest Texas*
Nov. 8	@McNeese
	State*
Nov. 15	Nicholls State*
Nov. 22	Northwestern
	State*
*Southla	nd Conference
Game	

# 2002 Results

@Portland State L 23-31 Montana State W 30-13 Henderson State W 55-7 @UNI L 24-31 Southern Utah W 52-6 @Nicholls State\* W 17-14 Sam Houston\* L 7-10 @Jacksonville State\* W 36-28 McNeese State\* L 13-42 @Southwest Texas\* W 30-21 Northwestern State\* L 35-42

\*Southland Conference Game

# <sub>Game</sub> 4 Northwestern State

Saturday, Sept. 27 \* 4:05 p.m. \* Cedar Falls, IA

# **General Information**

Location: Natchitoches, LA 71457 Founded: 1884 Enrollment: 10,125 Colors: Purple, White and Orange President: Dr. Randall J. Webb Athletics Director: Greg Burke Conference: Southland (NCAA 1-AA) Stadium: Turpin Stadium (15,971/Artificial) Nickname: Demons Series Record: First Meeting Football SID: Doug Ireland Phone/Fax: 318-357-6467/357-4515 E-mail: ireland@nsula.edu Web Address: www.nsudemons.com Ireland at Home/Cell: 318-357-0701/288-6388 Press Box Phone: 318-357-4529

# **Team Information**

Head Coach: Scott Stoker (Northwestern State '91)

**Career Record:** 9-4 at NSU (1 season); 9-4 overall (1 season)

Assistant Coaches: Darryl Mason (Off. Coord./Wide Receivers), Johnny Nagle (Running Backs), Chris Truax (Asst. Head Coach/Offensive Line), Broderick Fobbs (Tight Ends), Slade Nagle (Quarterbacks), Brad Laird (Def.

Coord./Linebackers), Jason Rollins (Defensive Backs), Darren Drago (Defensive Line), Ben Beasley (Safeties)

Football Office Phone: 318-357-5252 2002 Record: 9-4 (4-2 Southland, 2nd Place) Starters (Lettermen) Returning/Lost: 12/10 (43/22)

### **Returning Starters**

Offense (8): OG Justin Brown, OT Greg Buckley, WR Marcus Gatlin, TE John Gilpin, TB Derrick Johnese, FB Titus May, OG Ryan Porter, WR Toby Zeigler

Defense (4): LCB Jerry Goldsmith, NT Quintene Newhouse, RCB David Pittman, WS Neil Ponstein Specialists (2): K Tommy Hebert, P Chris Stegall

# **Returning Statistical Leaders**

Rushing: RB Derrick Johnese (203-960, 14 TDs) Passing: None

Receiving: WR Toby Zeigler (30-484, 4 TDs) Defense: S Neil Ponstein (109 TT, 8.5 TFL, 4.5 Sacks)

Kicking: K Tommy Hebert (9-13 FGs, 40 LG, 46-47 PATs), P Chris Stegall (74-36.9 avg, 58 LG)



Head Coach Scott Stoker



20	003	Sch	nedule	
	00		0	

Aug. 30	Jackson State
Sept. 6	@Tulane
Sept. 13	Delaware State
Sept. 20	@Louisiana-
	Monroe
Sept. 27	@UNI
Oct. 4	<b>OK-Panhandle</b>
	State
Oct. 11	Southeastern
	Louisiana
Oct. 18	@Southwest
	Texas*
Oct. 25	Nicholls State*
Nov. 8	@Sam Houston
	State*
Nov. 15	@McNeese State*
Nov. 22	Stephen F. Austin*

\*Southland Conference Game

# 2002 Results

Delta State	W 35-7
(n)Southern	W 30-20
@Delaware State	W 34-14
@Georgia	L 7-45
Elon	W 47-20
Southwest Texas*	W 40-27
Southwestern Ok	lahoma
	W 38-0
@Nicholls State*	W 21-14
Sam Houston Sta	te*
	W 38-10
@Jacksonville St	ate*
	L 10-19
McNeese State*	L 3-27
@Stephen F. Aus	tin*
	W 42-35
@Montana+	L 14-45
*Southland Confe	erence
Game	
+1-AA Playoffs	
,	



# 2003 Opponents

# Game 5 Illinois State

Saturday, Oct. 4 \* 1:30 p.m. \* Normal, IL

# **General Information**

Location: Normal, IL 61790-7130 Founded: 1857 Enrollment: 20.975 Colors: Red and White President: Dr. Al Bowman (Interim) Athletics Director: Perk Weisenburger Conference: Gateway Football (1-AA) Stadium: Hancock (15,000/AstroPlay) Nickname: Redbirds Series Record: UNI leads 12-7 Football SID: Erica Fricke Phone/Fax: 309-438-3802/438-5634 E-mail: ebfrick@ilstu.edu Web Adress: www.redbirds.org Fricke at Home: 309-451-9043 Press Box Phone: 309-438-2272/2280

# **Team Information**

Head Coach: Denver Johnson (Tulsa '81) Career Record: 15-18 at Illinois State (3 seasons); 36-30 overall (6 seasons)

Assistant Coaches: Scott Preston (Off. Coord./Running Backs), Ron Lambert (Int. Def. Coord./Cornerbacks), Vance Vice (Offensive Line), Jon Shields (Outside Linebackers), Chris Patton (Defensive Line), Justin Fuente (Quarterbacks/Wide Receivers), Galen Scott (Inside Linebackers), Tim Thornton (Tight Ends), RaShan Frost (Defensive Line) Football Office Phone: 309-438-8671 2002 Record: 6-5 (4-3 Gateway, 4th Place) Starters (Lettermen) Returning/Lost: 16/10 (36/20)

### **Returning Starters**

Offense (7): WR Ramon Barber, OL Jim Ferguson, OL Jeremy Melville, WR Dwayne Smith, QB Mike Souza, TE Steve Statz, OL Mike Stegeman Defense (5): DB Brandon Allen, DB Cerone Colvin, LB Boomer Grigsby, LB Andrew Papoccia, DE Ray Robinson

Specialists (2): K Stephen Carroll, P Troy Maskel

### **Returning Statistical Leaders**

Rushing: QB Michael Souza (88-363, 5 TDs) Passing: QB Michael Souza (108-233, 9 int., 1,404 yds, 8 TDs0

Receiving: WR Dwayne Smith (39-470, 3 TDs Defense: LB Boomer Grigsby (179 TT, 16 TFL, 4 Sacks)

Kicking: K Stephen Carroll (13-19 FGs, 56 LG, 30-30 PATs)



Head Coach Denver Johnson



### 2003 Schedule

	oonoudio	
Aug. 28	Drake	
Sept. 6	@Illinois	
Sept. 13	Truman State	
Sept. 20	@Eastern Illinois	
Sept. 27	Florida Atlantic	
Oct. 4	UNI*	
Oct. 11	@Southern	
	Illinois*	
Oct. 18	Western	
	Kentucky*	
Oct. 25	@Youngstown	
	State*	
Nov. 1	Western Illinois*	
Nov. 8	@Southwest	
	Missouri State*	
Nov. 15	Indiana State*	
*Gateway Football		
Conference Game		

# 2002 Results

LOOL Nesu	163
@Purdue	L 10-51
Quincy	W 55-10
Murray State	W 24-23
@Eastern Illinois	L 10-45
Southwest Missou	uri State*
	W 30-20
@Western Illinois*	*L 17-22
Southern Illinois*	W 35-14
@UNI*	W 31-20
@Western Kentuc	ky*
	L 0-9
Youngstown State	*L 14-24
@Indiana State*	W 20-12
*0	

\*Gateway Football Conference Game

# <sub>Game 6</sub> Indiana State

Saturday, Oct. 11 \* 4:05 p.m. \* Cedar Falls, IA

# **General Information**

Location: Terre Haute, IN 47809 Founded: 1865 Enrollment: 11,484 Colors: Royal Blue and White President: Dr. Lloyd Benjamin III Athletics Director: Andrea Myers Conference: Gateway Football (NCAA 1-AA) Stadium: Memorial (12,764/Artificial) Nickname: Sycamores Series Record: UNI leads 15-4 Football SID: Ace Hunt Phone/Fax: 812-237-4159/237-4157 E-mail: athahunt@scifac.indstate.edu Web Address: www.indstate.com Hunt at Home: 812-877-9531 Press Box Phone: 812-237-7656

### **Team Information**

Head Coach: Tim McGuire (Nebraska '75) Career Record: 17-39 at Indiana State (5 seasons); 24-54 overall (7 seasons) Assistant Coaches: Scott Anderson (Off. Coord./Quarterbacks), Tim Burke (Def. Coord./Inside Linebackers), Shannon Jackson (Defensive Line), David Hutchison (Offensive Line), Brian Kerbel (Wide Receivers), Matt Egloff (Defensive Backs), Mike Gulliford (Defensive Line) Football Office Phone: 812-237-4074

2002 Record: 5-7 (3-4 Gateway, 5th Place) Starters (Lettermen) Returning/Lost: 13/11 (34/16)

# **Returning Starters**

Offense (7): SE James Braden, RT Fred Freitag, LT Matt Griebel, FB Kris Karagory, TE Ryan King, WR Chris Lewis, C Marc Phillips Defense (5): CB Clythel Branson, DT Tom Brillhart, RE Ryan Holley, LB Kevin McDavid, LE Kyle Mitchell Specialists (1): P Pat Jordan

# **Returning Statistical Leaders**

Rushing: RB Jake Shields (91-492, 7 TDS) Passing: QB Damien Cunningham (4-11, 2 int., 29 yds, 0 TDs)

Receiving: TE Ryan King (23-256, 4 TDs) Defense: LB Kevin McDavid (76 TT, 2 TFL, 1 Sack) Kicking: P Pat Jordan (57-2,169 yds, 38.1 avg, 74 LG)



Head Coach Tim McGuire



# 2003 Schedule

Aug. 30	@Ball State
Sept. 6	Florida
	International
Sept. 13	@Indiana
Sept. 20	@Murray State
Sept. 27	Eastern Illinois
Oct. 4	Southern Illinois*
Oct. 11	@UNI*
Oct. 18	Youngstown
	State*
Oct. 25	Western
	Kentucky*
Nov. 1	@Southwest
	Missouri State*
Nov. 8	Western Illinois*
Nov. 15	@Illinois State*

\*Gateway Football Conference Game

# 2002 Results

@Western Michigan L 17-48 W 14-10 Cumberland @Ball State L 21-23 @Eastern Illinois L 19-26 Murray State W 34-31 OT @Youngstown State\* L 16-31 Southwest Missouri State\* W 23-20 OT @Western Illinois\* L 21-52 @Western Kentucky\* L 7-24 UNI\* W 21-19 @Southern Illinois\* W 21-14 Illinois State\* L 12-20

\*Gateway Football Conference Game

62

# 200<del>3</del> Opponents

# <sub>Game</sub> 7 Southwest Missouri State

Saturday, Oct. 18 \* 1:30 p.m. \* Springfield, MO

# **General Information**

Location: Springfield, MO 65804 Founded: 1905 Enrollment: 20,497 Colors: Maroon and White President: Dr. John Keiser Athletics Director: Bill Rowe Conference: Gateway Football (NCAA 1-AA) Stadium: Plaster Field (16,300/Artificial) Nickname: Bears Series Record: UNI leads 19-4 Football SID: Mark Stillwell Phone/Fax: 417-836-5402/836-4868 E-mail: mrs509t@smsu.edu Web Address: www.smsbears.net Stillwell at Home: 417-862-7962 Press Box Phone: 417-836-5976

# Team Information

Head Coach: Randy Ball (Truman State '73) Career Record: 20-24 at SMS (4 seasons); 84-65-1 overall (13 seasons)

Assistant Coaches: Deion Melvin (Def. Coord./Linebackers), Walt Klinker (Offensive Line), Mike Foster (Defensive Backs), Donny Simmons (Off. Coord./Quarterbacks), Ron Dickerson (Wide Receivers)

Football Office Phone: 417-836-5343 2002 Record: 4-7 (1-6 Gateway, 8th Place) Starters (Lettermen) Returning/Lost: 12/12 (34/28)

### **Returning Starters**

Offense (5): OC Brad Durham, FB Nate Schurman, TE Jay Steinbroner, WR James White, OG Jon Zweygardt

Defense (7): LB Tim Meyer, DE Ivy Pittman, LB Darryl Robinson, DT Federico Samuel, S Daryl Warren, DE Steve Watson

**Specialists (2):** P Robbie Kemp, K/P Jonathan Scifres

# **Returning Statistical Leaders**

Rushing: QB Ryan Porter (21-52, 0 TDs) Passing: QB Ryan Porter (28-56, 2 int., 327 yds, 2 TDs) Receiving: WR Tony Hill (20-284, 4 TDs) Defense: LB Darryl Robinson (94 TT, 5 PBU, 10 TFL)

Kicking: P Robbie Kemp (53-36.5 avg, 53 LG)



# Head Coach Randy Ball



2003 Schedule Aug. 28 East Central Sept. 13 @Oklahoma State Sept. 20 @Southeast Missouri State Sept. 27 Bacone College @Youngstown Oct. 4 State\* Oct. 11 @Western Kentucky\* Oct. 18 UNI\* Oct. 25 @Southern Illinois\* Nov. 1 Indiana State\* Nov. 8 Illinois State\* Nov. 15 @Western Illinois\*

\*Gateway Football Conference Game

# 2002 Results

East Central W 26-14 @Hampton W 28-26 @Kansas L 24-44 Southeast Missouri State W 28-21 Youngstown State\*L 17-24 @Illinois State\* L 20-30 @Indiana State\* L 20-23 OT Western Kentucky\*L 7-31 Southern Illinois\* W 38-28 Western Illinois\* L 23-28 @UNI\* L 24-25

\*Gateway Football Conference Game

# Game 8

# Western Illinois

Saturday, Oct. 25 \* 1:05 p.m. \* Macomb, IL

# **General Information**

Location: Macomb, IL 61455 Founded: 1899 Enrollment: 13,855 Colors: Purple and Gold President: Dr. Alvin Goldfarb Athletics Director: Dr. Tim M. Van Alstine Conference: Gateway Football (NCAA 1-AA) Stadium: Hanson Field (15,168/Natural Grass) Nickname: Leathernecks Series Record: UNI leads 20-11 Football SID: Jason Kaufman Phone/Fax: 309-298-1133/298-2060 E-mail: jp-kaufman@wiu.edu Web Address: www.wiu.edu/athletics Kaufman at Home: 309-833-5416 Press Box Phone: 309-298-1255

# **Team Information**

Head Coach: Don Patterson (Army '73) Career Record: 32-14 at Western Illinois (4 seasons); 32-14 overall (4 seasons) Assistant Coaches: Mark Hendrickson (Asst. Head Coach/Off. Coord.), Rick Courtright (Def. Coord.), Richard Solomon (Defensive Backs), Rod Holder (Offensive Line), Larry Holton (Running Backs), Ikaika Malloe (Defensive Line) Football Office Phone: 309-298-1515 2002 Record: 11-2 (6-1 Gateway, 1st Place), 1-AA Playoffs

Starters (Lettermen) Returning/Lost: 16/8 (42/14)

# **Returning Starters**

Offense (7): RB Travis Glasford, OL Jeff Goldstone, WR Reggie Gray, OL Fred Layne, QB Russ Michna, OL Ryan Solie, FB Matt Yellin Defense (8): DB Victor Campbell, DB Vinceson Campbell, DL Chad Daun, DB Ray Dukes, DL Mike O'Brien, DL Bret Rocchietti, LB Lee Russell, DB Travis Washington Specialists (1): PK Justin Langan

Returning Statistical Leaders Rushing: RB Attley Lawson (198-795, 8 TDs) Passing: OB Russ Michna (189-339, 5 int., 3,037 vds, 23 TDs)

Receiving: WR Terrence Hall (30-437, 3 TDs) Defense: LB Lee Russell (142 TT, 18 TFL, 5 Sacks, 4 Int.)

Kicking: PK Justin Langan (20-27 FGs, 53 LG; 56-58 PATs)





ept. 4	WEastern Michigan
ept. 13	@LSU
ept. 20	Tennessee-Martin
ct. 4	Western Kentucky*
ct. 11	@Youngstown
	State*
ct. 18	Southern Illinois*
ct. 25	UNI*
ov. 1	@Illinois State*
ov. 8	@Indiana State*
ov. 15	Southwest
	Missouri State*

\*Gateway Football Conference Game

Se

0

0

0

0

N

N

N

# 2002 Results

Drake	W 64-7
@Western Kentucky	/*
	W 14-0
@Northern Illinois	W 29-26
Sam Houston State	W 41-13
@Southern Illinois*	L 52-54
Illinois State*	W 22-17
Indiana State*	W 52-21
Youngstown State*	W 19-0
@Southwest Missou	ri State*
	W 28-23
@UNI*	W 35-12
@Southern Utah	W 38-28
+Eastern Illinois	W 48-9
+Western Kentucky	L 28-31
*Cotowov Football	

\*Gateway Football Conference Game +1-AA Playoffs



# 2003 Opponents

# Game 7 Youngstown State

Saturday, Nov. 1 \* 4:05 p.m. \* Cedar Falls, IA

# **General Information**

Location: Youngstown, OH 44555 Founded: 1908 Enrollment: 12.000 Colors: Red and White President: Dr. David Sweet Athletics Director: Ron Strollo Conference: Gateway Football (NCAA 1-AA) Stadium: Stambaugh (20,630/Sprinturf) Nickname: Penguins Series Record: UNI leads 11-6 Football SID: Trevor Parks Phone/Fax: 330-941-3192/941-3191 E-mail: tparks@ysu.edu Web Address: www.ysu.edu/sports Parks at Home/Cell: 330-519-1392/507-3921 Press Box Phone: 330-941-3192

# **Team Information**

Head Coach: Jon Heacock (Muskingum '83) Career Record: 15-7 at Youngstown State (2 seasons); 15-6 overall (2 seasons) Assistant Coaches: Ken Conatser (Defensive Line/Special Teams), Sam Eddy (Asst. Head Coach/Running Backs), Russ Houser (Grad./Asst./Defense), John Klacik (Off. Coord./Offensive Line), Jerry Olsavsky (Linebackers), Pete Rekstis (Def. Coord./Defensive Backs), Brian White (Tight Ends/Special Teams Asst.), Terrell Williams (Defensive Line), Brian Wright (Quarterbacks/Wide Receivers) Football Office Phone: 330-941-3478 2002 Record: 7-4 (4-3 Gateway, 3rd Place) Starters (Lettermen) Returning/Lost: 11/15 (29/21)

### **Returning Starters**

Offense (6): OT Josh Davis, OG Norris Kennedy, FB Keland Logan, QB Aaron Marshall, OG Will Sanders, WR Kyle Smith Defense (4): SS Mike Bracken, LB Justin Dellarose, CB Sherod Holmes, CB Waymann Peters Specialists (1): LS Tanner Dunlap

# **Returning Statistical Leaders**

Rushing: TB Josiah Doby (40-355, 5 TDs) Passing: QB Aaron Marshall (51-98, 2 int., 711 yds, 6 TDs) Receiving: WR Philip Larmon (9-107, 1 TD) Defense: LB Justin Dellarose (67 TT, 14 TFL, 3 Sacks) Kicking: None



### Head Coach Jon Heacock



# 2003 Schedule

2000	ouncuire
Aug. 28	Edinboro
Sept. 6	Slippery Rock
Sept. 13	@Kent State
Sept. 20	Florida Atlantic
Sept. 27	@Liberty
Oct. 4	Southwest
	Missouri State*
Oct. 11	Western Illinois*
Oct. 18	@Indiana State*
Oct. 25	Illinois State*
Nov. 1	@UNI*
Nov. 8	@Southern Illinois*
Nov. 15	Western Kentucky*

\*Gateway Football Conference Game

# 2002 Results

	-
Clarion	W 27-14
McNeese State	L 13-28
@Western Kentucky*	*L 7-13
@Southwest Misso	uri State*
	W 24-17
Indiana State*	W 31-16
@Florida Atlantic	W 24-17
UNI*	L 7-22
@Western Illinois*	L 0-19
Southern Illinois*	W 21-9
@Illinois State*	W 24-17
Samford	W 37-29
*Gateway Football	

**Conference** Game

# Game 10 Western Kentucky

Saturday, Nov. 8 \* 4:00 p.m. \* Bowling Green, KY

# **General Information**

Location: Bowling Green, KY 42101 Founded: 1906 Enrollment: 17.770 Colors: Red and White President: Dr. Gary Ransdell Athletics Director: Dr. Camden Wood Selig Conference: Gateway Football (NCAA 1-AA) Stadium: L.T. Smith (17,500/Astroplay) Nickname: Hilltoppers Series Record: Series tied 3-3 Football SID: Brian Fremund Phone/Fax: 270-745-5045/745-3444 E-mail: brian.fremund@wku.edu Web Address: www.wkusports.com Fremund at Home: 270-320-0120 Press Box Phone: 270-745-6941

# **Team Information**

Head Coach: David Elson (Butler '94)) Career Record: 0-0 at Western Kentucky (1st season); 0-0 overall (1st season) Assistant Coaches: Willie Taggart (Asst. Head Coach/Quarterbacks), Mike Fanoga (Defensive Line), Don Martindale (Def. Coord./Inside LBs), T.J. Weist (Off. Coord./Wide Receivers), Mike Dietzel (Defensive Backs/Special Teams), Walter Wells (Offensive Line/Recruiting Coord.), Bryan Cross (Tight Ends), Markell Rice (Asst. DBs/Cornerbacks), Joe Guinane (Running Backs) Football Office Phone: 270-745-2984 2002 Record: 12-3 (6-1 Gateway, T1st) Starters (Lettermen) Returning/Lost: 14/11 (34/24)

### **Returning Starters**

Offense (6): OL Buster Ashley, WR Shannon Hayes, QB/WR Casey Rooney, OL Rufus Sanders, OL Joe Washington, OL Daniel Withrow Defense (7): CB Carl Birts, CB Jeremy Chandler, ILB Erik Dandy, ILB Karl Maslowski, DL Kris Mau, ILB Charles Thompson, FS Antonio Veals Specialists (1): P Brian Claybourn

# **Returning Statistical Leaders**

Rushing: FB Maurice Bradley (150-572, 9 TDs) Passing: QB Alex Dukes (0-1, 0 int., 0 yds, 0 TDs) Receiving: WR Casey Rooney (29-603, 2 TDs) Defense: ILB Charles Thompson (159 TT, 21 TFL, 7 sacks)

Kicking: P Brian Claybourn (67-2653, 39.6 avg, 66 LG)



Head Coach David Elson



# 2003 Schedule

Aug. 28	Union (KY)
Sept. 6	West Virginia Tech
Sept. 20	Eastern Kentucky
Sept. 27	@Auburn
Oct. 4	@Western Illinois*
Oct. 11	Southwest Missour
	State*
Oct. 18	@Illinois State*
Oct. 25	@Indiana State*
Nov. 1	Southern Illinois*
Nov. 8	UNI*
Nov. 15	@Youngstown
	State*

\*Gateway Football Conference Game

# 2002 Results

@Kansas State 1 3-48 Kentucky State W 49-0 Western Illinois\* L 0-14 Youngstown State\* W 13-7 @McNeese State L 13-38 @UNI W 31-12 Florida International W 56-7 @Southwest Missouri State\* W 31-7 Indiana State\* W 24-7 Illinois State\* W 9-0 @Southern Illinois\* W 48-16 Murray State+ W 59-20 @Western Illinois+ W 31-28 @Georgia Southern+ W 31-28 McNeese State! W 34-14

\*Gateway Football Conference Game +NCAA 1-AA Playoffs !NCAA 1-AA National Championship

64

# 003 Opponents

# Game 11 Southern Illinois

# Saturday, Nov. 15 \* 5:05 p.m.

\* Cedar Falls, IA

# **General Information**

Location: Carbondale, IL 62901 Founded: 1869 Enrollment: 21.598 Colors: Maroon and White Chancellor: Dr. Walter V. Wendler Athletics Director: Paul Kowalczyk Conference: Gateway Football (NCAA 1-AA) Stadium: McAndrew Field (17.324/Artificial) Nickname: Salukis Series Record: UNI leads 12-9 Football SID: Tom Weber Phone/Fax: 618-453-7235/453-2648 E-mail: tomweber@siu.edu Web Address: www.siusalukis.com Weber at Home: 618-351-8070

**Team Information** 

Press Box Phone: 618-453-3049

Head Coach: Jerry Kill (Southwestern '83) Career Record: 5-18 at Southern Illinois (2 seasons): 54-43 overall (10 seasons) Assistant Coaches: Matt Limegrover (Off. Coord.), Tracy Claeys (Def. Coord.), Patrick Poore (Quarterbacks), Tom Matukewicz (Linebackers), Jay Sawvel (Defensive Backs), Brian Anderson (Wide Receivers), Robert Reeves (Running Backs), Anthony Randle (Defensive Line), Eric Martin (Graduate Asst.), Gerald Jones (Graduate Asst.) Football Office Phone: 618-453-3331 2002 Record: 4-8 (2-5 Gateway, T5th Place) Starters (Lettermen) Returning/Lost: 14/10 (39/25)

### **Returning Starters**

Offense (6): OT Brian Akins, OG Matt Miller, RB Muhammad Abdulqaadir, FB Brandon Robinson, QB Joel Sambursky, WR Courtney Abbott Defense (8): DT Mark Phillipp, DE Lionel Williams, LB Royal Whitaker, LB Eric Egan, S Cortez McBerry, S Alexis Moreland, S Justin George, CB Chris Gadson Specialists (0)

# **Returning Statistical Leaders**

Rushing: RB Muhammad Abdulqaadir (196-1331, 20 TDs)

Passing: QB Joel Sambursky (92-167, 5 int., 1308 yds, 10 TDs)

Receiving: WR Courtney Abbott (26-496 yds, 4 TDs)

Defense: DB Alexis Moreland (134 TT, 1 Int) Kicking: K/P Craig Coffin (3-4 FGs, 27 LG; 7-8 PATs)



# **Head Coach**



# 2003 Schedule

Aug. 28 Quincy Sept. 6 @Southeast Missouri State Sept. 13 Murray State Sept. 27 St. Joseph's Oct. 4 @Indiana State* Oct. 11 Illinois State* Oct. 18 @Western Illinois* Oct. 25 Southwest Missouri State* Nov. 1 @Western Kentucky* Nov. 8 Youngstown State* Nov. 15 @ <b>UNI</b> *
*Gateway Football Conference Game
Kentucky Wesleyan W 78-0 Southeast Missouri State L 14-21
©Murray State L 24-42 West Virginia Tech W 72-2' @Eastern Michigan L 45-48 Western Illinois* W 54-52 UNI* W 42-13 @Illinois State* L 14-35 @Southwest Missouri State* L 28-38 @Youngstown State* L 9-21 Indiana State* L 14-21 Western Kentucky* L 16-48
*Gateway Football Conference Game

Serie	s vs. 2	200	3 Opp	onen	ts	1		
Illinois St (12-7-0, . 1972-A 1985-A 1986-H 1987-H 1988-A	ate	L W W W		n Michiga		<b>Stephen</b> ( <b>4-1, .80</b> ( 1995-A 1996-H 1998-A 2000-H 2002-H		L W W W W
1989-A 1990-H 1991-A 1992-H 1993-A 1994-H 1995-A 1996-H 1997-A 1998-H 1999-A 2000-H 2001-A 2002-H	13-32 31-0 17-14 41-14 20-19 24-17 29-31 47-10 50-34 23-38 28-47 34-28 14-42 20-31		1968-A 1969-A 1970-H 1976-H 1977-A 1978-H 1978-A 1980-A 1980-A 1981-H 1982-H 1983-A 1984-H	13-24 14-24 0-21 7-41 18-20 11-7 16-20 13-17 33-14 26-45 44-24	L L L W W L W L W	Western (20-11-0, 1967-A 1968-H 1970-A 1970-A 1973-H 1974-A 1978-H 1979-A 1980-H 1980-H 1981-A 1982-H		**L*L**L*
		-		t Meeting)		1983-A	32-26	W
Indiana S (15-4-0, - 1983-A 1985-H 1986-H 1986-H 1989-A 1990-A 1990-A 1991-H 1992-A 1993-H 1993-H 1994-A 1995-H 1996-A 1997-H 1998-A 1999-H 2000-A 2001-H 2002-A		L W W L W W W W W W W W W W W W W L	Souther (12-9-0, 1965-A 1966-H 1983-H 1988-A 1987-H 1988-A 1989-H 1990-H 1991-A 1992-A 1993-H 1994-A 1995-H 1996-A 1997-H 1998-A 1999-H 2000-A			1984-H 1985-A 1986-H 1987-A 1988-H 1999-A 1990-H 1991-A 1992-H 1993-A 1994-H 1995-A 1996-H 1997-A 1998-H 1999-A 2000-H 2001-A 2002-H <b>Western</b> [ <b>3-3-0, .5</b>	30-17 48-14 32-30 52-7 27-28 21-10 50-14 24-17 37-6 23-25 36-27 38-7 30-6 22-29 20T 10-6 27-46 41-44 17-14 12-35 <b>Kentucky</b>	**** *********************************
lowa State (3-15-3, .214) 1899-H 0-0 T 1900-A 5-0 W 1901-H 0-0 T 1902-H 0-52 L		W T L	2001-H 2002-A Southwe State (1 1980-H	19-14 13-42 est Missou 9-4-0, .82 41-0	W L Iri 6) W	1975-H 1979-H 1991-A 1992-H 2001-A 2002-H	12-14 17-24 49-21 34-6 24-23 12-31	L W W W L
1904-A 1905-A 1916-A 1936-A 1945-A 1945-A 1948-A 1948-A 1950-A 1987-A 1987-A 1990-A 1990-A 1992-A 1994-A 1996-A 2001-A	0-17 0-28 0-19 12-14 13-48 18-20 14-31 7-27 8-26 38-39 17-20 6-35 27-10 28-14 23-42 0-45	L L L T L L L L L L L L W W L L	1981-A 1982-H 1983-A 1984-H 1985-A 1986-H 1987-A 1989-A 1990-H 1991-A 1992-H 1992-A 1992-H 1995-A 1996-H 1995-A 1996-H 1997-A 1998-H 1999-A 2000-H 2000-H 2001-A	21-17 10-0 13-35 24-10 38-17 45-3 17-13 9-26 22-37 20-17 22-0 37-12 20-14 12-7 19-17 38-31 23-22 21-24 29-17 31-13 27-3 25-3	* * L * * * * * * * * * * * * * * * * *	Youngsto (11-6-0, - 1978-H 1979-A 1980-A 1981-H 1982-A 1983-H 1985-H 1987-H 1992-H 1996-A 1997-H 1998-A 1999-H 2000-A 2001-H 2002-A	<b>647)</b> 14-31 0-29 38-17 45-43 13-25 23-13 16-6 50-26 31-28 7-19 23-10 35-32 42-14 20-29 24-28 30-11 22-7	$\  \  \  \  \  \  \  \  \  \  \  \  \  $

# UNIPANTHERS.COM

W

2002-H

25-24

# All-Time Opponent Records


•						First	Last	lact	Score	Loras	11	7	2	2	.727	1909	1945	19	14
OPPONENT	G	w	1	Т	PCT.	Game	Game	Last UNI	OPP	Loras Luther	10	6	2	1	.650	1909	1945	0	14 0
Akron	2	1	1	0	.500	1978	1979	20	17	Maine	1	1	0	0	1.000	2001	2001	56	28
AR-Pine Bluff	1	1	0	0	1.000	1986	1986	36	7	Mankato State	15	10	2	3	.767	1955	1997	39	15
Arkansas State	1	1	0	0	1.000	1987	1987	49	28	Marshall	3	0	3	0	.000	1991	1996	14	31
Arkansas Tech	1	1	0	0	1.000	1980	1980	49	10	McNeese State	10	6	4	0	.600	1986	1999	41	17
Augustana	32	23	9	0	.719	1947	1991	45	22	Minnesota	1	0	1	0	.000	1987	1987	7	24
Ball State	1	1	0	0	1.000	2001	2001	42	39	Minnesota-Morris	1	0	1	0	.000	1979	1979	0	13
Boise State	2	0	2	0	.000	1990	2000	17	42	Montana	4	0	4	0	.000	1981	2001	0	38
Boston University	1	0	1	0	.000	1993	1993	21	27	Montana State	2	1	1	0	.500	1986	1987	53	7
Bowling Green	1	0	1	0	.000	1947	1947	7	19	Moorhead State	1	1	0	0	1.000	1993	1993	48	0
Bradley	4	4	0	0	1.000	1958	1962	27	6	Morgan State	2	2	0	0	1.000	1988	1991	56	6
Buena Vista	6	4	2	0	.667	1916	1927	6	0	Morningside	50	36	11	3	.750	1903	2000	47	14
Cal Poly	6	5 1	1 0	0 0	.833 1.000	1997	2002	29 19	26 0	Murray State	1	1 6	0 5	0 1	1.000 .542	1995	1995	35 42	34
Camp Dodge Camp Funston	1	0	1	0	.000	1918 1917	1918 1917	0	0 32	Nebraska-Omaha Nevada-Las Vegas	12 1	0	5 1	0	.000	1936 1975	1981 1975	42 30	13 48
Cedar Falls HS	1	1	0	0	1.000	1896	1896	6	2	Nevada-Reno	1	0	1	0	.000	1982	1982	0	40 37
Cedar Valley Sem.	1	1	0	0	1.000	1896	1896	12	0	NE Louisiana	1	0	1	0	.000	1987	1987	41	44
Central (IA)	1	1	0	0	1.000	1945	1945	38	14	NE Missouri St.	8	5	3	0	.625	1925	1985	41	34
Central Michigan	4	0	4	Ő	.000	1953	1970	9	27	Northern Arizona	2	1	1	0	.500	1988	1990	36	16
Central Missouri	2	2	0	Õ	1.000	1983	1984	34	0	Northern Illinois	3	2	1	0	.667	1927	1964	9	14
Central Washington		1	0	0	1.000	1999	1999	44	7	Northern Michigan		5	12	0	.294	1963	1984	44	24
Charles City	3	3	0	0	1.000	1905	1909	28	0	North Dakota	37	25	12	0	.676	1936	1978	35	17
Coe	31	13	16	2	.452	1895	1953	21	7	North Dakota St.	40	22	18	0	.550	1938	1982	7	12
Clarion Univ.	1	1	0	0	1.000	1990	1990	52	12	NW Missouri St.	3	3	0	0	1.000	1983	1985	49	0
Colorado State	2	0	1	1	.250	1925	1926	0	12	Ohio University	1	1	0	0	1.000	1999	1999	36	21
Cornell (IA)	16	9	5	2	.625	1899	1935	0	0	Oklahoma State	2	0	2	0	.000	1990	2002	10	45
Creighton (NE)	3	1	2	0	.333	1904	1940	0	20	Parsons	8	4	3	1	.563	1920	1929	19	6
Dayton	1	0	1	0	.000	1948	1948	7	33	Pittsburgh	1	0	1	0	.000	1988	1988	10	59
Delaware State	1	1	0	0	1.000	1985	1985	37	17	Prairie View A&M	1	1	0	0	1.000	2000	2000	60	14
Des Moines	7	4	3	0	.571	1901	1928	12	7	Reinbeck HS	1	1	0	0	1.000	1896	1896	28	10
Drake	43 7	17 2	25 4	1 1	.407 .357	1900 1914	1985 1924	9 19	24 6	St. Ambrose St. Cloud State	2 3	0 3	1 0	1 0	.250 1.000	1923 1976	1924 1996	0 44	3
Dubuque Eastern Illinois	22	2 15	6	1	.705	1914	2001	49	43	St. Thomas	2	3 1	0	1	.750	1976	1990	44 6	7 6
E. Kentucky	1	0	1	0	.000	1971	1971	43 7	21	Simpson	18	6	9	3	.417	1900	1940	52	7
E. Michigan	9	4	5	0	.444	1930	1998	, 13	10	South Dakota	39	21	17	1	.551	1899	1982	41	24
E. Washington	4	4	Ő	Ő	1.000	1985	1994	27	17	South Dakota St.	40	22	16	2	.575	1935	1979	7	14
Ellsworth JC	17	13	4	Õ	.765	1897	1925	30	0	SE Missouri St.	2	1	1	Ō	.500	1980	1982	17	20
Emporia State	4	2	2	0	.500	1938	1948	0	26	Southern Illinois	21	12	9	0.	571	1965	2001	13	42
Evansville	1	1	0	0	1.000	1980	1980	63	33	Southern Utah	2	2	0	0	1.000	1996	1997	53	33
Fairbank HS	1	1	0	0	1.000	1908	1908	54	0	SW Missouri St.	23	19	4	0	.826	1980	2002	25	24
Fort Hays	1	1	0	0	1.000	1989	1989	43	15	Southwest State	1	1	0	0	1.000	1999	1999	55	14
Ferris State	1	1	0	0	1.000	1989	1989	39	3	SW Texas State	2	1	1	0	.500	1993	1994	19	20
Georgia Southern	1	0	1	0	.000	1985	1985	33	40	Stephen F. Austin	5	4	1	0	.800	1995	2002	31	24
Grand Valley	1	1	0	0	1.000	1981	1981	21	20	Still	1	1	0	0	1.000	1921	1921	66	0
Grinnell	15	5	7	3	.433	1899	1938	10	0	Upper Iowa	20	10	7	3	.575	1895	1928	13	13
Hamline	2	1 1	1	0	.500	1945	1946	46	6	Waterloo HS	7	7	0	0	1.000	1896	1912	39	0
Haskell Hastings	1	1	0 0	0 0	1.000 1.000	1936 1955	1936 1955	21 26	0 7	Waterloo YMCA Wayne State (M)	1	1	0 0	0 0	1.000 1.000	1898 2001	1898	23 34	0 0
Hillsdale	1	0	1	0	.000	1955	1955	6	/ 17	Wayne State (NE)	2 2	2 2	0	0	1.000	1976	2002 1988	34 77	0
Idaho	6	2	4	0	.333	1981	1995	12	16	Weber State	3	2	1	0	.667	1978	1991	38	21
Idaho State	2	2	0	0	1.000	1990	1992	49	11	Western Illinois	31	20	11	0	.645	1967	2002	12	35
Illinois State	19	12	7	0	.632	1972	2002	20	31	Western Kentucky	6	3	3	0	.500	1975	2002	12	31
Indiana State	19	15	4	Ő	.789	1983	2002	19	21	Western Michigan	17	4	11	2	.294	1930	1949	6	20
lowa	13	1	12	Õ	.077	1898	1997	0	66	Western Union	2	1	1	0	.500	1923	1926	23	0
Iowa State	21	3	15	3	.214	1899	2001	0	45	Wheaton	1	1	0	0	1.000	1960	1960	21	18
lowa Training	3	2	0	1	.833	1903	1905	12	6	William & Mary	1	1	0	0	1.000	1996	1996	38	35
lowa Wesleyan	7	7	0	0	1.000	1914	1928	34	0	William Penn	20	10	5	5	.750	1901	1932	13	0
Jacksonville St.	1	1	0	0	1.000	1993	1993	35	14	Winona State	3	3	0	0	1.000	1984	1998	66	7
Kansas State	3	3	0	0	1.000	1985	1989	10	8	WI-LaCrosse	1	1	0	0	1.000	1983	1983	41	0
Kansas StPitt.	4	3	1	0	.750	1940	1974	31	22	WI-Platteville	1	1	0	0	1.000	1915	1915	82	0
Lamar Tech	1	1	0	0	1.000	1964	1964	19	17	WI-Stevens Point	1	1	0	0	1.000	1972	1972	40	6
Leander Clark	6	2	1	3	.583	1897	1913	0	0	WI-Whitewater	4	4	0	0	1.000	1975	1984	73	7
Lennox	6	4	2	0	.667	1895	1910	63	0	Woodbine	1	1	0	0	1.000	1901	1901	12	6
Light Guards	1	0 1	1	0	.000	1902	1902	8 55	16	Wyoming	1	0	1	0	.000	1993	1993	42	45 7
Lock Haven	1	1	0	0	1.000	1995	1995	00	10	Youngstown State	17	11	6	0	.647	1978	2002	22	7

NCAA 1-AA PLAYOFFS 85 87

87 90 91 92

93 94

95 96 01





Aug. 29       WAYNE STATE (MI)       34-0 W       10,221         Sept. 7       Oklahoma State       10-45 L       40,085         Sept. 21       STEPHEN F. AUSTIN       31-24 W       13,142         Sept. 28       Cal Poly       29-26 30T W       7527         Oct. 5       WESTERN KENTUCKY*       12-31 L       14,684         Oct. 12       Southern Illinois*       13-42 L       10,216         Oct. 26       ILLINOIS STATE*       20-31 L       9,241         Nov. 9       #9 WESTERN ILLINOIS*       12-35 L       9,443         Nov. 16       SOUTHWEST MISSOURI STATE*       12-35 L       9,443         Nov. 15       SOUTHWEST MISSOURI STATE*       12-35 L       9,443         Nov. 16       SOUTHWEST MISSOURI STATE*       12-35 L       9,444         Secoing       277       286       260       17.81         First Downs       10       10					
Aug. 29       WAYNE STATE (M)       34-0 W       10,221         Sept. 7       Oklahoma State       10.451       40,085         Sept. 21       STEPHEN F. AUSTIN       31-24 W       13,142         Sept. 28       Cal Poly       29-26 30T W       7527         Oct. 5       WESTERN KENTUCKY*       12-31 L       14,684         Oct. 12       Southern Illinois*       13-42 L       10,216         Oct. 26       ILLINOIS STATE*       20-31 L       9,241         Nov. 2       Indiana State*       19-21 L       4,327         Nov. 9       #9 WESTERN ILLINOIS*       12-35 L       9,443         Nov. 16       SUTHWEST MISSOURI STATE*       25-24 W       7,818         *Gateway Football Conference Game       216       199       199         Rushing       110       81       1944         Passing       89       88       199         Rushing Yardage       1779       1684       1779         Yards Gained       2084       1954       1446         Average Per Rush       3.8       3.8       3.8         Average Per Game       161.7       153.1       10         TDs       9       16       16	2002 P	Results (5-6	6, 2-5)		
Sept. 7         Oklahoma State         10-45 L         40,085           Sept. 21         STEPHEN F. AUSTIN         31-24 W         13,142           Sept. 28         Cal Poly         29-26 30T W         7,527           Oct. 5         WESTERN KENTUCKY*         12-31 L         14,684           Oct. 12         Southern Illinois*         13-42 L         10,216           Oct. 13         #17 Youngstown State*         22-7 W         18,699           Oct. 26         ILLINOIS STATE*         20-31 L         9,241           Nov. 2         Indiana State*         19-21 L         4,327           Nov. 3         #0 WESTERN ILLINOIS*         12-35 L         9,443           Nov. 16         SOUTHWEST MISSOURI STATE*         25-24 W         7,818           **Gateway Football Conference Game         227         286           Points Per Game         20.6         26.0           First Downs         216         199           Rushing         110         81           Passing         89         88           Penalty         17         30           Yards Gained         2084         1954           Yards Gained         2084         1954           Yards Los				Score	Attendance
Sept. 21         STEPHEN F. AUSTIN         31-24 W         13,142           Sept. 28         Cal Poly         29-26 30T W         7,527           Oct. 5         WESTERN KENTUCKY*         12-31 L         14,684           Oct. 19         #17 Youngstown State*         22-7 W         18,699           Oct. 26         ILLINOIS STATE*         20-31 L         9,241           Nov. 2         Indiana State*         19-21 L         4,327           Nov. 9         #8 WESTERN ILLINOIS*         19-21 L         4,327           Nov. 9         #WESTERN ILLINOIS*         19-21 L         4,327           Nov. 16         SOUTHWEST MISSOURI STATE*         25-24 W         7,818           *Gateway Football Conference Game         27         286           Points Per Game         20.6         26.0           First Downs         216         199           Rushing         110         81           Passing         89         88           Penalty         17         30           Rushing Yardage         1779         1684           Yards Gained         2084         1954           Yards Lost         305         270           Attempts         471 <td< td=""><td>0</td><td></td><td>MI)</td><td>34-0 W</td><td></td></td<>	0		MI)	34-0 W	
Sept. 28         Cal Poly         29-26 30T W         7,527           Oct. 5         WESTERN KENTUCKY*         12-31 L         14,684           Oct. 12         Southern Illinois*         13-42 L         10,216           Oct. 26         ILLINOIS STATE*         20-31 L         9,241           Nov. 2         Indiana State*         19-21 L         4,327           Nov. 9         #8 WESTERN ILLINOIS*         12-35 L         9,443           Nov. 16         SOUTHWEST MISSOURI STATE*         25-24 W         7,818           *Gateway Football Conference Game         227         286            First Downs         216         199            Rushing         110         81             Passing         89         88             Penalty         17         30             Yards Gained         2084         1954             Yards Gained         2084         1954             Yards Gained         2084         1954             Yards Gained         2084         1954             Yards Gained					
Oct. 5         WESTERN KENTUCKY*         12-31 L         14,684           Oct. 12         Southern Illinois*         13-42 L         10,216           Oct. 13         #17 Youngstown State*         22-7 VW         18,699           Oct. 26         LILNOIS STATE*         20-31 L         9,241           Nov. 2         Indiana State*         19-21 L         4,327           Nov. 9         #8 WESTERN ILLINOIS*         12-35 L         9,443           Nov. 16         SOUTHWEST MISSOURI STATE*         25-24 W         7,818           **Gateway Football Conference Game         25-24 W         7,818           **Gateway Football Conference Game         266         26.0           First Downs         216         199           Rushing         110         81           Passing         89         88           Penalty         17         30           Rushing Yardage         1779         1684           Yards Gained         2084         1954           Yards Gained         2084         1954           Yards Gained         2084         1954           Yards Lost         305         270           Attempts         471         446           <			TIN		
Oct. 12         Southern Illinois*         13.42 L         10,216           Oct. 19         #17 Youngstown State*         22-7 W         18,699           Oct. 26         ILLINOIS STATE*         20-31 L         9,241           Nov. 2         Indiana State*         19-21 L         4,327           Nov. 9         #8 WESTERN ILLINOIS*         19-21 L         4,327           Nov. 16         SOUTHWEST MISSOURI STATE*         25-24 W         7,818           *Gateway Football Conference Game         227         286           Points Per Game         20.6         26.0           First Downs         216         199           Rushing         110         81           Passing         89         88           Penalty         17         30           Rushing Yardage         1779         1684           Yards Gained         2084         1954           Yards Lost         305         270           Attempts         471         446           Average Per Rush         3.8         3.8           Average Per Game         161.7         153.1           Tos         9         16           Passing Yardage         200.6         181.6<					
Oct. 19         #17 Youngstown State*         22-7 W         18,699           Oct. 26         LLINOIS STATE*         20-31 L         9,241           Nov. 2         Indiana State*         19-21 L         4,327           Nov. 3         #0 WESTERN ILLINOIS*         12-35 L         9,443           Nov. 16         SOUTHWEST MISSOURI STATE*         25-24 W         7,818           *Gateway Football Conference Game         25-24 W         7,818           *Gateway Football Conference Game         25-24 W         7,818           *Gateway Football Conference Game         266         26.0           First Downs         216         199           Rushing         110         81           Passing         89         88           Penalty         17         30           Rushing Yardage         1779         1684           Yards Gained         2084         1954           Yards Lost         305         270           Attempts         471         446           Average Per Rush         3.8         3.8           Average Per Game         161.7         153.1           TDs         9         16           Passing Yardage         200.6					
Oct. 26         ILLINOIS STATE*         20-31 L         9,241           Nov. 2         Indiana State*         19-21 L         4,327           Nov. 9         #8 WESTERN ILLINOIS*         12-35 L         9,443           Nov. 16         SOUTHWEST MISSOURI STATE*         25-24 W         7,818           ***         Team Statistics         26-24 W         7,818           ***         Team Statistics         25-24 W         7,818           ***         Team Statistics         25-24 W         7,818           ***         Team Statistics         26-24 W         7,818           ***         Team Statistics         277         286           Points Per Game         20.6         26.0         177           Rushing         110         81         184           Yards Gained         2084         1954         1997           Attempts         471         446         Average Per Rush         3.8         3.8           Average Per Rush         3.8					
Nov. 2         Indiana State*         19-21 L         4,327           Nov. 9         #Ø WESTERN ILLINOIS*         12-35 L         9,443           Nov. 16         SOUTHWEST MISSOURI STATE*         25-24 W         7,818           *Gateway Football Conference Game         UNI         Opp         5 <b>Team Statistics</b> UNI         Opp         5           Points Per Game         20.6         26.0         7           First Downs         216         199         8           Penits Per Game         20.6         26.0         7           Rushing         110         81         9         8           Penaty         17         30         8         9         8           Yards Gained         2084         1954         199         1446           Average Per Rush         3.8         3.8         3.8         3.8         3.8           Average Per Rush         3.8         3.4 <t< td=""><td></td><td></td><td></td><td></td><td></td></t<>					
Nov. 9         #8 WESTERN ILLINOIS*         12.35 L         9,443           Nov. 16         SOUTHWEST MISSOURI STATE*         25-24 W         7,818           "Gateway Football Conference Game         227         286           Points Per Game         20.6         26.0           First Downs         216         199           Rushing         110         81           Passing         89         88           Penalty         17         30           Rushing Yardage         1779         1684           Yards Gained         2084         1954           Yards Gained         2084         1954           Yards Gained         2084         1954           Yards Cost         305         270           Attempts         471         446           Average Per Game         161.7         153.1           Tbs         9         16           Pessing Yardage         2007         1997           Att-Com-Int         335-169-18         304-153-13           Average Per Game         200.6         181.6           Tbs         11         14           Total Plays         806         550           Average Pe					
Nov. 16         SOUTHWEST MISSOURI STATE*         25-24 W         7,818           *Gateway Football Conference Game         INI         Opp           Scoring         227         286           Points Per Game         20.6         26.0           First Downs         216         199           Rushing         110         81           Passing         89         88           Penalty         17         30           Rushing Yardage         1779         1684           Yards Gained         2084         1954           Yards Gained         2084         1954           Yards Lost         305         270           Attempts         471         446           Average Per Rush         3.8         3.8           Average Per Game         161.7         153.1           TDs         9         16           Passing Yardage         2207         1997           Att-Com-Int         335-169-18         304-153-13           Average Per Catch         13.1         13.1           Average Per Game         200.6         181.6           TDs         11         14         14           Total Plays					-
*Gateway Football Conference Game         UNI       Opp         Scoring       227       286         Points Per Game       20.6       260         First Downs       216       1999         Rushing       10       81         Prevent Colspan="2">Prevent Colspan="2"Prevent Colspan="2"Prevent Colspan="2">Prevent Colspan="2"Prevent C					
Juni       Opp         Scoring       227       286         Points Per Game       20.6       26.0         First Downs       216       199         Rushing       110       81         Passing       89       88         Penalty       17       30         Rushing Yardage       1779       1684         Yards Gained       2084       1954         Yards Cost       305       270         Attempts       471       446         Average Per Rush       3.8       3.8         Average Per Game       161.7       153.1         TDs       9       16         Passing Yardage       2007       1997         Att-Com-Int       335-169-18       304-153-13         Average Per Catch       13.1       13.1         Total Plays       806       750         Average Per Game       362.4       334.6         Kickoff Returns       30-571       21-407				25-24 VV	7,818
UNI         Opp           Scoring         227         286           Points Per Game         20.6         26.0           First Downs         216         199           Rushing         110         81           Passing         89         88           Penalty         17         30           Rushing Yardage         1779         1684           Yards Gained         2084         1954           Yards Gained         2084         1954           Yards Gained         2084         1954           Yards Gained         2084         1954           Yards Cost         305         270           Attempts         471         446           Average Per Rush         3.8         3.8           Average Per Game         161.7         153.1           TDs         9         16           Passing Yardage         2207         1997           Att-Com-Int         335-169-18         304-153-13           Average Per Catch         13.1         13.1           Total Offense         3986         3681           Total Plays         806         750           Average Per Game         362.	Gateway				
Scoring         227         286           Points Per Game         20.6         26.0           First Downs         216         199           Rushing         110         81           Passing         89         88           Penalty         17         30           Rushing Yardage         1779         1684           Yards Gained         2084         1954           Yards Gained         2084         1954           Yards Gained         2084         1954           Yards Gained         2084         1954           Yards Cost         305         270           Attempts         471         446           Average Per Game         161.7         153.1           TDs         9         16           Passing Yardage         2207         1997           Att-Com-Int         335-169-18         304-153-13           Average Per Game         200.6         181.6           TDs         11         14           Total Offense         3986         3681           Total Plays         806         750           Average Per Game         362.4         334.6           Kickoff Return	Team S	tatistics		-	
Points Per Game         20.6         26.0           First Downs         216         199           Rushing         110         81           Passing         89         88           Penalty         17         30           Rushing Yardage         1779         1684           Yards Gained         2084         1954           Yards Lost         305         270           Attempts         471         446           Average Per Rush         3.8         3.8           Average Per Game         161.7         153.1           TDs         9         16           Passing Yardage         2207         1997           Att-Com-Int         335-169-18         304-153-13           Average Per Catch         13.1         13.1           Average Per Game         200.6         181.6           TDs         11         14           Total Offense         3986         3681           Total Plays         806         750           Average Per Game         362.4         334.6           Kickoff Returns         30-571         21-407           Average         19.0         19.4 <t< td=""><td>Contine</td><td></td><td></td><td></td><td></td></t<>	Contine				
First Downs         216         199           Rushing         110         81           Passing         89         88           Penalty         17         30           Rushing Yardage         1779         1684           Yards Gained         2084         1954           Yards Lost         305         270           Attempts         471         446           Average Per Rush         3.8         3.8           Average Per Game         161.7         153.1           TDs         9         16           Passing Yardage         2207         1997           Att-Com-Int         335-169-18         304-153-13           Average Per Attempt         6.6         6.6           Average Per Game         200.6         181.6           TDs         11         14           Total Offense         3986         3681           Total Plays         806         750           Average Per Game         362.4         334.6           Kickoff Returns         30-571         21-407           Average         19.0         19.4           Punt Returns         44-460         25-259           <		an Cama			
Rushing         110         81           Passing         89         88           Penalty         17         30           Rushing Yardage         1779         1684           Yards Gained         2084         1954           Yards Lost         305         270           Attempts         471         446           Average Per Rush         3.8         3.8           Average Per Game         161.7         153.1           TDs         9         16           Passing Yardage         2207         1997           Att-Com-Int         335-169-18         304-153-13           Average Per Game         200.6         181.6           TDs         11         14           Total Offense         3986         3681           Total Plays         806         750           Average Per Game         362.4         334.6           Kickoff Returns         30-571         21-407           Average         19.0         19.4           Punt Returns         44-460         25-259           Average         19.5         10.4           Interception Returns         13-115         18-148					
Passing         89         88           Penalty         17         30           Rushing Yardage         1779         1684           Yards Gained         2084         1954           Yards Lost         305         270           Attempts         471         446           Average Per Rush         3.8         3.8           Average Per Game         161.7         153.1           TDs         9         16           Passing Yardage         2207         1997           Att-Com-Int         335-169-18         304-153-13           Average Per Game         200.6         181.6           TDs         11         14           Total Offense         3986         3681           Total Plays         806         750           Average Per Game         362.4         334.6           Kickoff Returns         30-571         21-407           Average         19.0         19.4           Punt Returns         44-460         25-259           Average         19.5         10.4           Interception Returns         13-115         18-148           Average         8.9         8.2					
Penalty       17       30         Rushing Yardage       1779       1684         Yards Gained       2084       1954         Yards Lost       305       270         Attempts       471       446         Average Per Rush       3.8       3.8         Average Per Game       161.7       153.1         TDs       9       16         Passing Yardage       2207       1997         Att-Com-Int       335-169-18       304-153-13         Average Per Attempt       6.6       6.6         Average Per Catch       13.1       13.1         Average Per Game       200.6       181.6         TDs       11       14         Total Offense       3986       3681         Total Plays       806       750         Average Per Game       362.4       334.6         Kickoff Returns       30-571       21-407         Average       19.0       19.4         Punt Returns       44460       25-259         Average       8.9       8.2         Fumbles-Lost       25-16       18-9         Penalties-Yards       84-750       91-811         Average P	-				
Rushing Yardage         1779         1684           Yards Gained         2084         1954           Yards Lost         305         270           Attempts         471         446           Average Per Rush         3.8         3.8           Average Per Game         161.7         153.1           TDs         9         16           Passing Yardage         2207         1997           Att-Com-Int         335-169-18         304-153-13           Average Per Attempt         6.6         6.6           Average Per Catch         13.1         13.1           Average Per Game         200.6         181.6           TDs         11         14           Total Offense         3986         3681           Total Plays         806         750           Average Per Game         362.4         334.6           Kickoff Returns         30-571         21-407           Average         19.0         19.4           Punt Returns         44-460         25-259           Average         8.9         8.2           Fumbles-Lost         25-16         18-9           Penaltics-Yards         84-750         91-81	0				
Yards Gained       2084       1954         Yards Lost       305       270         Attempts       471       446         Average Per Rush       3.8       3.8         Average Per Game       161.7       153.1         TDs       9       16         Passing Yardage       2207       1997         Att-Com-Int       335-169-18       304-153-13         Average Per Attempt       6.6       6.6         Average Per Catch       13.1       13.1         Average Per Game       200.6       181.6         TDs       11       14         Total Offense       3986       3681         Total Plays       806       750         Average Per Game       362.4       334.6         Kickoff Returns       30-571       21-407         Average       19.0       19.4         Punt Returns       44-460       25-259         Average       8.9       8.2         Fumbles-Lost       25-16       18-9         Penalties-Yards       84-750       91-811         Average Per Game       68.2       73.7         Punts-Yards       52-2180       67-2664	,	ordono			
Yards Lost       305       270         Attempts       471       446         Average Per Rush       3.8       3.8         Average Per Game       161.7       153.1         TDs       9       16         Passing Yardage       2207       1997         Att-Com-Int       335-169-18       304-153-13         Average Per Attempt       6.6       6.6         Average Per Catch       13.1       13.1         Average Per Game       200.6       181.6         TDs       11       14         Total Offense       3986       3681         Total Plays       806       750         Average Per Play       5.0       4.9         Average Per Game       362.4       334.6         Kickoff Returns       30-571       21-407         Average       19.0       19.4         Punt Returns       44-460       25-259         Average       8.9       8.2         Fumbles-Lost       25-16       18-9         Penalties-Yards       84-750       91-811         Average Per Game       68.2       73.7         Punts-Yards       52-2180       67-2664		-			
Attempts       471       446         Average Per Rush       3.8       3.8         Average Per Game       161.7       153.1         TDs       9       16         Passing Yardage       2207       1997         Att-Com-Int       335-169-18       304-153-13         Average Per Attempt       6.6       6.6         Average Per Catch       13.1       13.1         Average Per Game       200.6       181.6         TDs       11       14         Total Offense       3986       3681         Total Plays       806       750         Average Per Play       5.0       4.9         Average Per Game       362.4       334.6         Kickoff Returns       30-571       21-407         Average       19.0       19.4         Punt Returns       44-460       25-259         Average       8.9       8.2         Fumbles-Lost       25-16       18-9         Penalties-Yards       84-750       91-811         Average Per Game       68.2       73.7         Punts-Yards       52-2180       67-2664         Average Per Punt       41.9       39.8					
Average Per Rush       3.8       3.8         Average Per Game       161.7       153.1         TDs       9       16         Passing Yardage       2207       1997         Att-Com-Int       335-169-18       304-153-13         Average Per Attempt       6.6       6.6         Average Per Catch       13.1       13.1         Average Per Game       200.6       181.6         TDs       11       14         Total Offense       3986       3681         Total Plays       806       750         Average Per Game       362.4       334.6         Kickoff Returns       30-571       21-407         Average       19.0       19.4         Punt Returns       44-460       25-259         Average       10.5       10.4         Interception Returns       13-115       18-148         Average       8.9       8.2         Fumbles-Lost       25-16       18-9         Penalties-Yards       52-2180       67-2664         Average Per Game       68.2       73.7         Punts-Yards       58-167       64-170         Average Per Punt       41.9       39.8					
Average Per Game       161.7       153.1         TDs       9       16         Passing Yardage       2207       1997         Att-Com-Int       335-169-18       304-153-13         Average Per Attempt       6.6       6.6         Average Per Catch       13.1       13.1         Average Per Game       200.6       181.6         TDs       11       14         Total Offense       3986       3681         Total Plays       806       750         Average Per Play       5.0       4.9         Average Per Game       362.4       334.6         Kickoff Returns       30-571       21-407         Average       19.0       19.4         Punt Returns       44-460       25-259         Average       8.9       8.2         Fumbles-Lost       25-16       18-9         Penalties-Yards       84-750       91-811         Average Per Game       68.2       73.7         Punts-Yards       52-2180       67-2664         Average Per Punt       41.9       39.8         Net Punting       36.9       32.9         3rd Down Conversions       58-167       64-170 <td></td> <td></td> <td></td> <td></td> <td></td>					
TDs       9       16         Passing Yardage       2207       1997         Att-Com-Int       335-169-18       304-153-13         Average Per Attempt       6.6       6.6         Average Per Catch       13.1       13.1         Average Per Game       200.6       181.6         TDs       11       14         Total Offense       3986       3681         Total Plays       806       750         Average Per Play       5.0       4.9         Average Per Game       362.4       334.6         Kickoff Returns       30-571       21-407         Average       19.0       19.4         Punt Returns       44-460       25-259         Average       10.5       10.4         Interception Returns       13-115       18-148         Average       8.9       8.2         Fumbles-Lost       25-16       18-9         Penalties-Yards       52-2180       67-2664         Average Per Game       68.2       73.7         Punts-Yards       52-2180       67-2664         Average Per Punt       41.9       39.8         Net Punting       36.9       32.9 </td <td></td> <td></td> <td></td> <td></td> <td></td>					
Passing Yardage         2207         1997           Att-Com-Int         335-169-18         304-153-13           Average Per Attempt         6.6         6.6           Average Per Catch         13.1         13.1           Average Per Game         200.6         181.6           TDs         11         14           Total Offense         3986         3681           Total Plays         806         750           Average Per Play         5.0         4.9           Average Per Game         362.4         334.6           Kickoff Returns         30-571         21-407           Average         19.0         19.4           Punt Returns         44-460         25-259           Average         8.9         8.2           Fumbles-Lost         25-16         18-9           Penalties-Yards         84-750         91-811           Average Per Game         68.2         73.7           Punts-Yards         52-2180         67-2664           Average Per Punt         41.9         39.8           Net Punting         36.9         32.9           3rd Down Conversions         58-167         64-170           Percentage	-	T of Game			
Att-Com-Int       335-169-18       304-153-13         Average Per Attempt       6.6       6.6         Average Per Catch       13.1       13.1         Average Per Game       200.6       181.6         TDs       11       14         Total Offense       3986       3681         Total Plays       806       750         Average Per Play       5.0       4.9         Average Per Game       362.4       334.6         Kickoff Returns       30-571       21-407         Average       19.0       19.4         Punt Returns       44-460       25-259         Average       10.5       10.4         Interception Returns       13-115       18-148         Average       8.9       8.2         Fumbles-Lost       25-16       18-9         Penalties-Yards       52-2180       67-2664         Average Per Game       68.2       73.7         Punts-Yards       52-2180       67-2664         Average Per Punt       41.9       39.8         Net Punting       36.9       32.9         3rd Down Conversions       58-167       64-170         Percentage       .347		ardane			
Average Per Attempt       6.6       6.6         Average Per Catch       13.1       13.1         Average Per Game       200.6       181.6         TDs       11       14         Total Offense       3986       3681         Total Plays       806       750         Average Per Play       5.0       4.9         Average Per Game       362.4       334.6         Kickoff Returns       30-571       21-407         Average       19.0       19.4         Punt Returns       44-460       25-259         Average       10.5       10.4         Interception Returns       13-115       18-148         Average       8.9       8.2         Fumbles-Lost       25-16       18-9         Penalties-Yards       84-750       91-811         Average Per Game       68.2       73.7         Punts-Yards       52-2180       67-2664         Average Per Punt       41.9       39.8         Net Punting       36.9       32.9         3rd Down Conversions       58-167       64-170         Percentage       .347       .377         Attendance       145,403       36		-			
Average Per Catch       13.1       13.1         Average Per Game       200.6       181.6         TDs       11       14         Total Offense       3986       3681         Total Plays       806       750         Average Per Play       5.0       4.9         Average Per Game       362.4       334.6         Kickoff Returns       30-571       21-407         Average       19.0       19.4         Punt Returns       44-460       25-259         Average       10.5       10.4         Interception Returns       13-115       18-148         Average       8.9       8.2         Fumbles-Lost       25-16       18-9         Penalties-Yards       84-750       91-811         Average Per Game       68.2       73.7         Punts-Yards       52-2180       67-2664         Average Per Punt       41.9       39.8         Net Punting       36.9       32.9         3rd Down Conversions       58-167       64-170         Percentage       .347       .377         Attendance       145,403       36         Games/Average       11/13,219       4549/10,					
Average Per Game         200.6         181.6           TDs         11         14           Total Offense         3986         3681           Total Plays         806         750           Average Per Play         5.0         4.9           Average Per Game         362.4         334.6           Kickoff Returns         30-571         21-407           Average         19.0         19.4           Punt Returns         44-460         25-259           Average         10.5         10.4           Interception Returns         13-115         18-148           Average         8.9         8.2           Fumbles-Lost         25-16         18-9           Penalties-Yards         84-750         91-811           Average Per Game         68.2         73.7           Punts-Yards         52-2180         67-2664           Average Per Punt         41.9         39.8           Net Punting         36.9         32.9           3rd Down Conversions         58-167         64-170           Percentage         .347         .377      Attendance         145,403         Games/Average           11/13,219         Home/Av	_				
TDs       11       14         Total Offense       3986       3681         Total Plays       806       750         Average Per Play       5.0       4.9         Average Per Game       362.4       334.6         Kickoff Returns       30-571       21-407         Average       19.0       19.4         Punt Returns       44-460       25-259         Average       10.5       10.4         Interception Returns       13-115       18-148         Average       8.9       8.2         Fumbles-Lost       25-16       18-9         Penalties-Yards       84-750       91-811         Average Per Game       68.2       73.7         Punts-Yards       52-2180       67-2664         Average Per Punt       41.9       39.8         Net Punting       36.9       32.9         3rd Down Conversions       58-167       64-170         Percentage       .347       .377         Attendance       145,403       Games/Average       11/13,219         Home/Average       64,549/10,758	-				
Total Offense         3986         3681           Total Plays         806         750           Average Per Play         5.0         4.9           Average Per Game         362.4         334.6           Kickoff Returns         30-571         21-407           Average         19.0         19.4           Punt Returns         44-460         25-259           Average         10.5         10.4           Interception Returns         13-115         18-148           Average         8.9         8.2           Fumbles-Lost         25-16         18-9           Penalties-Yards         84-750         91-811           Average Per Game         68.2         73.7           Punts-Yards         52-2180         67-2664           Average Per Punt         41.9         39.8           Net Punting         36.9         32.9           3rd Down Conversions         58-167         64-170           Percentage         .347         .377           Attendance         145,403         Games/Average           Games/Average         11/13,219         .4549/10,758	-				
Total Plays         806         750           Average Per Play         5.0         4.9           Average Per Game         362.4         334.6           Kickoff Returns         30-571         21-407           Average         19.0         19.4           Punt Returns         44-460         25-259           Average         10.5         10.4           Interception Returns         13-115         18-148           Average         8.9         8.2           Fumbles-Lost         25-16         18-9           Penalties-Yards         84-750         91-811           Average Per Game         68.2         73.7           Punts-Yards         52-2180         67-2664           Average Per Punt         41.9         39.8           Net Punting         36.9         32.9           3rd Down Conversions         58-167         64-170           Percentage         .347         .377           Attendance         145,403         Games/Average           Idme/Average         64,549/10,758         .4549/10,758	Total Offer	ise			
Average Per Play       5.0       4.9         Average Per Game       362.4       334.6         Kickoff Returns       30-571       21-407         Average       19.0       19.4         Punt Returns       44-460       25-259         Average       10.5       10.4         Interception Returns       13-115       18-148         Average       8.9       8.2         Fumbles-Lost       25-16       18-9         Penalties-Yards       84-750       91-811         Average Per Game       68.2       73.7         Punts-Yards       52-2180       67-2664         Average Per Punt       41.9       39.8         Net Punting       36.9       32.9         3rd Down Conversions       58-167       64-170         Percentage       .347       .377         Attendance       145,403       Games/Average         Games/Average       11/13,219       Home/Average         Home/Average       64,549/10,758       54-549/10,758	Total Pla	IVS			
Average Per Game       362.4       334.6         Kickoff Returns       30-571       21-407         Average       19.0       19.4         Punt Returns       44-460       25-259         Average       10.5       10.4         Interception Returns       13-115       18-148         Average       8.9       8.2         Fumbles-Lost       25-16       18-9         Penalties-Yards       84-750       91-811         Average Per Game       68.2       73.7         Punts-Yards       52-2180       67-2664         Average Per Punt       41.9       39.8         Net Punting       36.9       32.9         3rd Down Conversions       58-167       64-170         Percentage       .347       .377         Attendance       145,403       Games/Average         Home/Average       64,549/10,758       54-56			5.0		
Kickoff Returns         30-571         21-407           Average         19.0         19.4           Punt Returns         44-460         25-259           Average         10.5         10.4           Interception Returns         13-115         18-148           Average         8.9         8.2           Fumbles-Lost         25-16         18-9           Penalties-Yards         84-750         91-811           Average Per Game         68.2         73.7           Punts-Yards         52-2180         67-2664           Average Per Punt         41.9         39.8           Net Punting         36.9         32.9           3rd Down Conversions         58-167         64-170           Percentage         .347         .377      Attendance         145,403         Games/Average           Home/Average         64,549/10,758					
Punt Returns         44-460         25-259           Average         10.5         10.4           Interception Returns         13-115         18-148           Average         8.9         8.2           Fumbles-Lost         25-16         18-9           Penalties-Yards         84-750         91-811           Average Per Game         68.2         73.7           Punts-Yards         52-2180         67-2664           Average Per Punt         41.9         39.8           Net Punting         36.9         32.9           3rd Down Conversions         58-167         64-170           Percentage         .347         .377           Attendance         145,403         54-170           Games/Average         11/13,219         45,403           Home/Average         64,549/10,758         54-56			30-571	21-407	
Average         10.5         10.4           Interception Returns         13-115         18-148           Average         8.9         8.2           Fumbles-Lost         25-16         18-9           Penalties-Yards         84-750         91-811           Average Per Game         68.2         73.7           Punts-Yards         52-2180         67-2664           Average Per Punt         41.9         39.8           Net Punting         36.9         32.9           3rd Down Conversions         58-167         64-170           Percentage         .347         .377           Attendance         145,403         Games/Average           Intraces         145,403         54,549/10,758	Average		19.0	19.4	
Interception Returns         13-115         18-148           Average         8.9         8.2           Fumbles-Lost         25-16         18-9           Penalties-Yards         84-750         91-811           Average Per Game         68.2         73.7           Punts-Yards         52-2180         67-2664           Average Per Punt         41.9         39.8           Net Punting         36.9         32.9           3rd Down Conversions         58-167         64-170           Percentage         .347         .377           Attendance         145,403         Games/Average           Inversions         64,549/10,758	Punt Retur	ns	44-460	25-259	
Average         8.9         8.2           Fumbles-Lost         25-16         18-9           Penalties-Yards         84-750         91-811           Average Per Game         68.2         73.7           Punts-Yards         52-2180         67-2664           Average Per Punt         41.9         39.8           Net Punting         36.9         32.9           3rd Down Conversions         58-167         64-170           Percentage         .347         .377           Attendance         145,403         Games/Average           Home/Average         64,549/10,758	Average		10.5	10.4	
Fumbles-Lost         25-16         18-9           Penalties-Yards         84-750         91-811           Average Per Game         68.2         73.7           Punts-Yards         52-2180         67-2664           Average Per Punt         41.9         39.8           Net Punting         36.9         32.9           3rd Down Conversions         58-167         64-170           Percentage         .347         .377           Attendance         145,403         Games/Average           Home/Average         64,549/10,758         54549/10,758	Interceptio	on Returns	13-115	18-148	
Penalties-Yards         84-750         91-811           Average Per Game         68.2         73.7           Punts-Yards         52-2180         67-2664           Average Per Punt         41.9         39.8           Net Punting         36.9         32.9           3rd Down Conversions         58-167         64-170           Percentage         .347         .377           Attendance         145,403         Games/Average           Home/Average         64,549/10,758         54-56	Average		8.9	8.2	
Average Per Game         68.2         73.7           Punts-Yards         52-2180         67-2664           Average Per Punt         41.9         39.8           Net Punting         36.9         32.9           3rd Down Conversions         58-167         64-170           Percentage         .347         .377           Attendance         145,403         Games/Average           Home/Average         64,549/10,758         54.549/10,758	<b>Fumbles-L</b>	ost	25-16	18-9	
Punts-Yards         52-2180         67-2664           Average Per Punt         41.9         39.8           Net Punting         36.9         32.9           3rd Down Conversions         58-167         64-170           Percentage         .347         .377           Attendance         145,403         Games/Average           Home/Average         64,549/10,758         54			84-750	91-811	
Average Per Punt         41.9         39.8           Net Punting         36.9         32.9           3rd Down Conversions         58-167         64-170           Percentage         .347         .377           Attendance         145,403         Games/Average           Home/Average         64,549/10,758         58	Average	Per Game	68.2	73.7	
Net Punting         36.9         32.9           3rd Down Conversions         58-167         64-170           Percentage         .347         .377           Attendance         145,403         Games/Average           Home/Average         64,549/10,758         Section					
3rd Down Conversions         58-167         64-170           Percentage         .347         .377           Attendance         145,403         377           Games/Average         11/13,219         11/13,219           Home/Average         64,549/10,758         58					
Percentage         .347         .377           Attendance         145,403         .377           Games/Average         11/13,219					
Attendance         145,403           Games/Average         11/13,219           Home/Average         64,549/10,758					
Games/Average 11/13,219 Home/Average 64,549/10,758				.377	
Home/Average 64,549/10,758					
B090////02900 80 86//161/1		-			
1000//7velaye 00,004/10,1/1	Hoad/Av	erage	80,854/16,171		

# 2002 Statistics

Scorin	g By Q									
	1st	2nd		3rd		h	Total			
UNI	64	61	50		43		227			
Орр	44	73		90	73		286			
Rushin	g (Ret	. Plav	ers i	in Bo	ld)					
Player	3	G/S	Att	Gain	Loss	Net	Avg	TD	LG	Avg/
Adam Ben	ae	11/11	271	1210	77	1133	4.2	6	48	103.0
Tom Petri	e	10/6	88	435	113	322	3.7	0	24	32.2
Jim Lizzi		11/0	31	144	4	140	4.5	1	17	12.7
Jason Br	eeland	9/0	24	130	8	122	5.1	1	27	13.6
<b>Richard</b> C	Carter	2/0	19	78	3	75	4.0	0	23	37.5
Michael Fi	iech	11/0	15	54	0	54	3.6	0	9	4.9
Brad Richt	smeier	7/0	1	8	0	8	8.0	0	8	1.1
Ben Sande	erson	11/11	1	4	0	4	4.0	0	4	0.4
Tony Howa	ard	6/0	1	3	0	3	3.0	0	3	0.5
Justin Su		9/0	1	3	0	3	3.0	0	3	0.3
Mark Moo		11/3	1	2	0	2	2.0	0	2	0.2
Marlus M	avs	11/10	1	0	3	-3	-3.0	0	0	-0.3
Griff Jurge		7/6	17	13	97	-84	-4.9	1	7	-12.0
UNI		11/11	471	2084	305	1779	3.8	9	48	161.7
Орр		11/11	446	1954	270	1684	3.8	16	-	153.1
Receiv	ing (Re	t Pla	Vers	in F	(pld)					
Player		G/S	No.		/ds	Avg	TD		LG	Avg/G
Marlus M	avs	11/10	54		192	18.4	5		80	90.2
Ben Sande		11/11	33		111	12.5	3		67	37.4
Ryan Walt		11/11	22		223	10.1	1		34	20.3
Eddie Gal		11/6	18		217	12.1	2		74	19.7
Adam Ben		11/11	14		103	7.4	0		21	9.4
Jason San	0	11/1	6		103	17.2	0		41	9.4
Justin Su		9/0	5		54	10.8	0		18	6.0
Mark Moo		11/3	4		32	8.0	0		14	2.9
Brian Cut		10/0	4		24	6.0	0		11	2.4
Jason Bre	-	9/0	3		40	13.3	0		32	4.5
Richard C		2/0	2		-9	-4.5	0		0	-4.5
Tom Petri		10/6	1		.11	-11.0	0		0	-1.1
DeMarus [	-	10/0	1		8	8.0	0		8	0.8
Jim Lizzi	201012	11/0	1		4	4.0	0		4	0.0
Lee Reyno	ahla	8/0	1		16	16.0	0		16	2.0
UNI	0103	11/11	169		207	13.1	11		BO	200.6
Орр		11/11	153		997	13.1	14		-	181.6
	g (Ret.		anc i	n Po	d)					
Player	g (net. G/S			tt-Com		Pct	Yds	TD	LG	Ava
Tom Petri				210-108		.514	1363	6	74	136
Griff Jurge	/			24-61-		.492	844	5	80	120
Team	11/1		.0	1-0-0		.000	044	0	0	0.
UNI	11/1	-		35-169		.505	2207	11	80	200
Орр	11/1			04-153		.503	1997	14	-	181.
Kick R	eturns	(Ret.	Play	/ers	in Be	(bla				
		No.		ds	Ave		TD	1	.G	
rlaver	rson	22		02	22.8		0		16	
<b>Player</b> Ben Sande		5		50	12.0		0		8	
	eland			-						
Ben Sande		1	(	0	0.0		0		0	
Ben Sande Jason Bre	ech	-		-	0.0		0		0	
Ben Sande Jason Bre Vlichael Fie	ech <b>deman</b>	1	1	2	12.0	C	0	1	12	
Ben Sande Jason Bre Vichael Fie Darin Hei	ech <b>deman</b>	1 1	1	-		) )	-	1	-	

### 002 Statistics -

Punt Retur	No.	Yd		Avg	Т		LG		
Ben Sanderson	40	41	-	10.5	1		51		
Benny Sapp	3	18	-	6.0	(		18		
Titus Ivory	1	24		24.0	(		0		
UNI	44	46		10.5	1		51		
Opp	25	25	9	10.4	(	1	-		
					Deld	•			
Interceptio	ns (F No.	Ket. P Yd			BOID	-	LG		
Player Justin Sandy	4	26		<b>Avg</b> 6.4	C		16		
Benny Sapp	4	42	-	10.5	C		42		
Justin Jansen	2	18		9.0	C		14		
Matt Mitchell	1	13		13.0	C		13		
Tyler Johnson	1	17		17.0	C		17		
Jarvis Phillips	1	-1		-1.0	C		0		
UNI	13	11		8.9	C		42		
Opp	18	14	-	8.2	2		-		
	_								
Punting (Re									5/0
Player	No.	Yd		Avg	LC		In20	BL	P/G
Derrick Frost	49	213		43.6	75		12	0	4.5
Cory Henke	1	34		34.0	34		0	0	1.0
Team UNI	2 52	9 218		4.5 41.9	9 75		0 12	2	0.2 4.7
	5Z 67	266		39.8	7.	,	17	2	6.1
Opp	07	200		33.0	-			2	0.1
<b>Field Goals</b>	-				-				
Player		G-FGA			20-29		9 40-4		LG
Mackenzie Hoamb	recker		.890	0-0	9-10	8-9	6-7		59
UNI		25-28	.890		9-10	8-9	6-7		
Opp		9-16	.560	0-0	4-5	1-5	4-6	0-0	-
							-		
FG Sequen	ce (N	lade)	ι	JNI			Upp	onen	C
FG Sequent Wayne State (MI	-	lade)		<b>JNI</b> (33), 4	0		Upp	onen 42	C
Wayne State (MI) @Oklahoma State	) e	lade)	(40),	(33), 4 (42)	0			42 (37)	τ
Wayne State (MI)	) e		(40),	(33), 4 (42) (35)				42 (37) (42)	
Wayne State (MI) @Oklahoma State Stephen F. Austin @Cal Poly	) e		(40), 38, (57	(33), 4 (42) (35) ), (36),	0 (28), (34	) (2	7), (41),	42 (37) (42) (22), (4	
Wayne State (MI) @Oklahoma State Stephen F. Austin @Cal Poly Western Kentuck	) e v	(40), 3	(40), 38, (57 (28	(33), 4 (42) (35) ), (36), 3), (21)	(28), (34	) (2	7), (41),	42 (37) (42) (22), (4 3, (27)	
Wayne State (MI @Oklahoma State Stephen F. Austin @Cal Poly Western Kentuck @Southern Illinoi	) e i y	(40), 3	(40), 38, (57 (28 None a	(33), 4 (42) (35) ), (36), 3), (21) attemp	(28), (34 ted	) (2	7), (41), 38	42 (37) (42) (22), (4 3, (27) 47	2), 39
Wayne State (MI @Oklahoma Statu Stephen F. Austin @Cal Poly Western Kentuck @Southern Illinoi @Youngstown St	) e i y	(40), 3	(40), 38, (57 (28 None a , (27),	(33), 4 (42) (35) ), (36), 3), (21) attemp (44), (2	(28), (34 ted	) (2	7), (41), 38 None	42 (37) (42) (22), (4 3, (27) 47 attemp	2), 39
Wayne State (MI @Oklahoma State Stephen F. Austin @Cal Poly Western Kentuck @Southern Illinoi @Youngstown St Illinois State	) e i y	(40), 3	(40), 38, (57 (28 None a , (27), (24	(33), 4 (42) (35) ), (36), 1 3), (21) attemp (44), (2 4), (37)	(28), (34 ted	) (2	7), (41), 3{ None	42 (37) (42) (22), (4 3, (27) 47 attemp (47)	2), 39 ted
Wayne State (MI, @Oklahoma State Stephen F. Austin @Cal Poly Western Kentuck @Southern Illinoi @Youngstown St Illinois State @Indiana State	) e i y	(40), 3	(40), 38, (57 (28 None a , (27), (24 (3	(33), 4 (42) (35) ), (36), ( 3), (21) attemp (44), (2 4), (37) 8), 28	(28), (34 ted	) (2	7), (41), 3{ None	42 (37) (42) (22), (4 3, (27) 47 attemp (47) attemp	2), 39 ted
Wayne State (MI) @Oklahoma Stati Stephen F. Austin @Cal Poly Western Kentuck @Southern Illinoi @Youngstown St Illinois State @Indiana State Western Illinois	) e y s ate	(40), 3 (25)	(40), 38, (57 (28 None a , (27), (24 (3 (49	(33), 4 (42) (35) ), (36), 1 3), (21) attemp (44), (2 4), (37) 8), 28 3), (39)	(28), (34 ted 1), (23)	) (2	7), (41), 38 None None	42 (37) (42) (22), (4 3, (27) 47 attemp (47) 35	12), 39 ted ted
Wayne State (MI, @Oklahoma State Stephen F. Austin @Cal Poly Western Kentuck @Southern Illinoi @Youngstown St Illinois State @Indiana State	) e y s ate	(40), 3 (25)	(40), 38, (57 (28 None a , (27), (24 (3 (49	(33), 4 (42) (35) ), (36), ( 3), (21) attemp (44), (2 4), (37) 8), 28	(28), (34 ted 1), (23)	) (2	7), (41), 38 None None	42 (37) (42) (22), (4 3, (27) 47 attemp (47) attemp	12), 39 ted ted
Wayne State (MI) @Oklahoma Stati Stephen F. Austin @Cal Poly Western Kentuck @Southern Illinoi @Youngstown St Illinois State @Indiana State Western Illinois	) e y s ate ouri Sta	(40), 3 (25) te (4	(40), 38, (57 (28 None a , (27), (24 (3 (49 (49 (49)), (34	(33), 4 (42) (35) ), (36), ( 3), (21) attemp (44), (2 4), (37) 8), 28 3), (39) 4), (26),	(28), (34 ted 1), (23) (59)		7), (41), 3{ None None (29)	42 (37) (42) (22), (4 3, (27) 47 attemp (47) 35	12), 39 ted ted
Wayne State (MI) @Oklahoma Stati Stephen F. Austin @Cal Poly Western Kentuck @Southern Illinoi @Youngstown St Illinois State @Indiana State Western Illinois Southwest Misso	) e y s ate ouri Sta	(40), 3 (25) te (4	(40), 38, (57, (28) None a , (27), (24) (3) (49) (49) (49) (49) (49) (49) (49) (49) (49) (49) (40	(33), 4 (42) (35) ), (36), ( 3), (21) attemp (44), (2 4), (37) 8), 28 3), (39) 4), (26),	(28), (34 ted 1), (23) (59) <b>•s in</b>		7), (41), 38 None None (29)	42 (37) (42) (22), (4 3, (27) 47 attemp (47) 35	12), 39 ted ted
Wayne State (MI, @Oklahoma State Stephen F. Austin @Cal Poly Western Kentuck @Southern Illinoi @Youngstown St Illinois State @Indiana State Western Illinois Southwest Misson <b>Point After</b>	) e is ate ouri Sta	(40), 3 (25) te (4 <b>iv. (Re</b> Kicl	(40), 38, (57 (28 None a , (27), (24 (3 (49 45), (34 et. P ks	(33), 4 (42) (35) ), (36), ( 3), (21) attemp (44), (2 4), (37) 8), 28 3), (39) 4), (26), <b>layer</b>	(28), (34 ted 1), (23) (59) <b>•s in</b>	Bolc	7), (41), 3{ None None (29)	42 (37) (42) (22), (4 3, (27) 47 attemp (47) attemp 35 , 32, 23	12), 39 ted ted
Wayne State (MI, @Oklahoma State Stephen F. Austin @Cal Poly Western Kentuck @Southern Illinoi @Youngstown St Illinois State @Indiana State Western Illinois Southwest Misso <b>Point After</b> <b>Player</b> Mackenzie Hoam <b>Tom Petrie</b>	) e is ate ouri Sta	(40), 3 (25) te (4 <b>iv. (Re</b> Kicl	(40), 38, (57 (28 None a , (27), (24 (3 (49 45), (34 et. P ks 19	(33), 4 (42) (35) ), (36), (36), (36), attemp (44), (2 4), (37) 8), 28 3), (39) 4), (26), <b>layer</b> <b>Rus</b>	(28), (34 ted 1), (23) (59) <b>•s in</b>	Bolc Rec.	7), (41), 38 None None (29) I) To 18	42 (37) (42) (22), (4 3, (27) 47 attemp (47) attemp 35 , 32, 23	12), 39 ted ted
Wayne State (MI, @Oklahoma State Stephen F. Austin @Cal Poly Western Kentuck @Southern Illinoi @Youngstown St Illinois State @Indiana State Western Illinois Southwest Misso <b>Point After</b> <b>Player</b> Mackenzie Hoam	) e is ate ouri Sta	(40), 3 (25) te (4 <b>iv. (Re</b> Kicl 18-	(40), 38, (57 (28 None a , (27), (24 (33 (49 15), (34 et. P ks 19 0	(33), 44 (42) (35) ), (36), (36), (36), (36), (36), (36), (21) attemp(44), (2 4), (37) (44), (2 4), (37) 8), 28 3), (39) 4), (26), <b>layer</b> <b>Rusl</b> 0-0	(28), (34 ted 1), (23) (59) <b>•s in</b>	Bolc Rec. 0-0	7), (41), 38 None (29) 1) 18 0	42 (37) (42) (22), (4 3, (27) 47 attemp (47) attemp 35 , 32, 23 <b>stal</b> -19	12), 39 ted ted
Wayne State (MI) @Oklahoma State Stephen F. Austim @Cal Poly Western Kentuck @Southern Illinois @Youngstown St Illinois State @Indiana State Western Illinois Southwest Misso <b>Point After</b> Player Mackenzie Hoam <b>Tom Petrie</b> Marlus Mays Team	) e is ate ouri Sta	(40), 3 (25) te (4 <b>NV. (Re</b> Kicl 18- <sup>-</sup> 0-0	(40), (40), (28), (57), (28), (24), (3), (49), (34), (49), (34), (49), (49), (49), (49), (49), (49), (40), (40), (40), (40), (20), (40), (40), (20), (	(33), 44 (42) (35) ), (36), (35) (35), (21) attemp (44), (2 4), (27) 8), 28 3), (39) 4), (26), 1ayer Rust 0-0 0-1	(28), (34 ted 1), (23) (59) <b>rs in</b> 1	<b>Boic</b> Rec. 0-0 0-0	7), (41), 38 None (29) 1) 18 0 0	42 (37) (42) (22), (4 3, (27) 47 attemp (47) attemp 35 , 32, 23 <b>ttal</b> -19 -1	12), 39 ted ted
Wayne State (MI, @Oklahoma State Stephen F. Austin @Cal Poly Western Kentuck @Southern Illinoi @Youngstown St Illinois State @Indiana State Western Illinois Southwest Misso Point After Player Mackenzie Hoam Tom Petrie Marlus Mays	) e is ate ouri Sta	(40), 3 (25) te (4 <b>NV. (Re</b> 18- 0-0	(40), (40), (22) (22) (27), (24) (3) (45), (34) (34) (35), (34) (35) (3	(33), 44 (42) (35) ), (36), (37) attemp (44), (2 4), (37) 8), 28 3), (39) 4), (26), 1ayer Rust 0-0 0-1 0-0	(28), (34 ted 1), (23) (59) <b>rs in</b> 1	<b>Boic</b> Rec. 0-0 0-0 0-1	7), (41), 38 None (29) (29) (29) (29) (29) (29) (29) (29)	42 (37) (42) (22), (4 3, (27) 47 attemp (47) attemp 35 , 32, 23 <b>htal</b> -19 -1 -1	12), 39 ted ted

### Total Offense (Ret. Players in Bold) Plays Rush Pass Total TD Player Avg/G **Tom Petrie** 168.5 Adam Benge 103.0 Griff Jurgens -84 108.6 Jim Lizzi 12.7 **Jason Breeland** 13.6 **Richard Carter** 37.5 Michael Fiech 4.9 **Brad Richtsmeier** 1.1 Ben Sanderson 0.4 Tony Howard 0.5 **Justin Surrency** 0.3 Mark Moothart 0.2 0.0 Team **Marlus Mays** -3 -3 -0.3 362.4 UNI 334.6 Opp

# Scoring (Ret. Players in Bold)

BL

Player	TD	FGs	PATs	DXP	Saf	Pts
Mackenzie Hoambrecker	0	25	18	0	0	93
Adam Benge	6	0	0	0	0	36
Marlus Mays	5	0	0	0	0	30
Ben Sanderson	4	0	0	0	0	24
Eddie Galles	2	0	0	0	0	12
Griff Jurgens	1	0	0	0	0	6
Jim Lizzi	1	0	0	0	0	6
<b>Jason Breeland</b>	1	0	0	0	0	6
Ryan Walter	1	0	0	0	0	6
UNI	21	25	18	0	1	221
Орр	32	9	37	0	0	256

### All-Purpose (Ret. Players in Bold)

Aller ul pose	[net.	Flayer	3 111 0	July				
Player	G	Rush	Rec	PR	KOR	Tot	Avg/G	
Ben Sanderson	11	4	411	418	502	1335	121.4	
Adam Benge	11	1133	103	0	0	1236	112.4	
<b>Marlus Mays</b>	11	-3	992	0	0	989	89.9	
Tom Petrie	10	322	-11	0	0	311	31.1	
Ryan Walter	11	0	223	0	0	223	20.3	
<b>Jason Breeland</b>	9	122	40	0	60	222	24.7	
<b>Eddie Galles</b>	11	0	217	0	0	217	19.7	
Jim Lizzi	11	140	4	0	0	144	13.1	
Jason Santifer	11	0	103	0	0	103	9.4	
<b>Richard Carter</b>	2	75	-9	0	0	66	33.0	
<b>Justin Surrency</b>	9	3	54	0	0	57	6.3	
Michael Fiech	11	54	0	0	0	54	4.9	
Mark Moothart	11	2	32	0	0	34	3.1	
Titus Ivory	11	0	0	24	0	24	2.2	
<b>Brian Cutright</b>	10	0	24	0	0	24	2.4	
Benny Sapp	11	0	0	18	0	18	1.6	
Lee Reynolds	8	0	16	0	0	16	2.0	
<b>Darin Heideman</b>	7	0	0	0	12	12	1.7	
DeMarus Davis	10	0	8	0	0	8	0.8	
Brad Richtsmeier	7	8	0	0	0	8	1.1	
Tony Howard	6	3	0	0	0	3	0.5	
<b>Kevin Stensrud</b>	6	0	0	0	-3	-3	-0.5	
Griff Jurgens	7	-84	0	0	0	-84	-12.0	
UNI	11	1779	2207	460	571	5017	456.1	
Орр	11	1684	1997	259	407	4347	395.2	

# 2002 Defensive Statistics

#### 2002 Defensive Statistics (Ret. Players in Bold)

LOOL DOIGHOIV	Guudiou	00 (1100	n i layo	0 111 20	iaj							
Player	G/S	UT	AT	Π	Sacks	TFL	FF	FR	BL	PD	Int	
Jarvis Phillips	11/11	57	72	129	0-0	1-4	3	0	0	6	1	
Jonathan Harrell	11/11	68	52	120	2-9	7-29	1	3	0	1	0	
<b>Casey Tierney</b>	9/9	53	33	86	0-0	4-9	0 .	0	0	0	0	
Justin Sandy	11/10	54	28	82	0-0	0-0	0	1	0	10	4	
Matt Mitchell	11/11	48	21	69	8-38	9-31	0	2	0	3	1	
Titus Ivory	11/7	37	26	63	0-0	5-3	1	1	1	2	0	
Terrell Morgan	11/9	29	13	42	3-10	2-9	0	1	0	0	0	
Justin Jansen	11/9	17	23	40	0-0	0-0	0	0	0	2	2	
Robert Hamre	11/11	31	9	40	1-9	4-2	0	0	0	2	0	
Benny Sapp	11/10	30	9	39	0-0	1-3	2	0	0	11	4	
Justin Overman	7/4	22	16	38	1-3	1-4	0	0	0	1	0	
Dominick Brown	7/2	13	6	19	2-4	0-0	0	0	0	3	0	
Ryan Arnold	9/7	11	7	18	0-0	1-1	0	0	0	1	0	
Jimmie Brown	11/0	11	4	15	1-2	0-0	0	0	0	1	0	
Moses Joseph	9/4	10	4	14	0-0	0-0	0	0	0	3	0	
Tyler Johnson	11/0	10	3	13	0-0	0-0	0	0	0	1	1	
Kevin Stensrud	6/3	5	6	11	0-0	0-0	0	0	0	0	0	
Jordan Dreyer	8/1	7	3	10	0-0	0-0	0	0	0	0	0	
Derrick Frost	11/11	6	0	6	0-0	0-0	0	0	0	0	0	
Gordon Szymanski	2/0	2	3	5	0-0	0-0	0	0	0	0	0	
Jason Breeland	9/0	4	1	5	0-0	0-0	0	0	0	0	0	
Jim Lizzi	11/0	2	2	4	0-0	0-0	0	0	0	0	0	
Tyler Shannon	9/0	2	2	4	0-0	0-0	0	0	0	0	0	
Justin Heins	5/1	3	0	3	0-0	0-0	0	0	0	0	0	
DeMarus Davis	10/0	1	1	2	0-0	0-0	0	0	0	0	0	
Michael Fiech	11/0	1	1	2	0-0	0-0	0	0	0	0	0	
Bill Brechin	7/0	0	2	2	0-0	0-0	0	0	0	0	0	
Darin Heideman	7/0	1	1	2	0-0	0-0	0	0	0	0	0	
Zach Stien	6/0	1	1	2	0-0	0-0	0	0	0	0	0	
Jason Richenberger	4/0	1	0	1	0-0	0-0	0	0	0	0	0	
Nick Matsen	11/11	1	0	1	0-0	0-0	0	0	0	0	0	
Brodie Brelsford	10/10	1	0	1	0-0	0-0	0	0	0	0	0	
Kris Jongejeugd	11/11	1	0	1	0-0	0-0	0	0	0	0	0	
Ross Bohner	11/1	1	0	1	0-0	0-0	0	0	0	0	0	
Eddie Galles	11/6	1	0	1	0-0	0-0	0	0	0	0	0	
Tony Howard	6/0	1	0	1	0-0	0-0	0	0	0	0	0	
Nate Wirth	4/0	0	1	1	0-0	0-0	1	0	0	0	0	
Derc Albrecht	5/0	0	0	0	0-0	0-0	0	1	0	0	0	
UNI	11/11	543	350	893	18-75	35-95	8	9	1	47	13	
Орр	11/11	461	226	687	18-142	66-248	8	14	2	44	17	
							-					



**Jonathan Harrell** 



**Casey Tierney** 

# 2002 Statistics

# 2002 Single Game Superlatives

Rush Attempts: UNI--36, Adam Benge vs. Stephen F. Austin Opp-38, Mo Abdulgaadir (Southern Illinois) Rush Yards: UNI--172, Adam Benge vs. Stephen F. Austin Opp-209, Mo Abdulgaadir (Southern Illinois) Rush TDs: UNI--1, Several Opp--4, Mo Abdulgaadir (Southern Illinois) Pass Attempts: UNI--45, Tom Petrie vs. Western Illinois Opp--33, Josh Fields (Oklahoma State); Michael Souza (Illinois State) Pass Completions: UNI--24, Tom Petrie vs. Western Illinois Opp--23, Josh Fields (Oklahoma State) Consecutive Completions: UNI--8, Tom Petrie vs. Western Illinois Opp--7, Joel Sambursky (Southern Illinois); Michael White (SMS) Pass Interceptions: UNI--4, Griff Jurgens vs. Oklahoma State Opp-4, Michael Williams (Stephen F. Austin) Pass Yards: UNI--259, Tom Petrie vs. Southwest Missouri State Opp-261, Josh Fields (Oklahoma State) Pass TDs: UNI--3, Griff Jurgens vs. Wayne State (MI) Opp--3, Michael Souza (Illinois State); Michael White (Southwest Missouri State) Receptions: UNI--13, Marlus Mays vs. Western Illinois Opp--9, Rashaun Woods (Oklahoma State) Reception Yards: UNI--219, Marlus Mays vs. Western Illinois Opp--175, Rashaun Woods (Oklahoma State) Reception TDs: UNI--3, Marlus Mays vs. Wayne State (MI) Opp--2, Ramon Barber (Illinois State); Tony Hill (Southwest Missouri State) Punts: UNI--7, Derrick Frost vs. Western Kentucky Opp-11, Adam Nemer-Kaiser (Wayne State (MI)) Punt Avg.: UNI--52.0, Derrick Frost vs. Western Kentucky (School Record) Opp-46.8, Brian Claybourn (Western Kentucky) Punt Returns: UNI--8, Ben Sanderson vs. Youngstown State Opp--4, Shannon Hayes (Western Kentucky); Jerald Burley (Youngstown State); Dennis Butler (Illinois State) Punt Return Yds: UNI--95, Ben Sanderson vs. Youngstown State Opp--65, Shannon Hayes (Western Kentucky) PATs Kicked: UNI--4, Mackenzie Hoambrecker vs. Wayne State (MI), vs. Stephen F. Austin Opp--6, Luke Phillips (Oklahoma State); Scott Everhart (Southern Illinois) PATs Attempted: UNI--4, Mackenzie Hoambrecker vs. Wayne State (MI), vs. Stephen F. Austin Opp--6, Luke Phillips (Oklahoma State); Scott Everhart (Southern Illinois) Field Goals Kicked: UNI--5, Mackenzie Hoambrecker vs. Cal Poly, vs. Youngstown State (Ties School Record) Opp-4, Navid Niakan (Cal Poly) Field Goals Attempted: UNI--6, Mackenzie Hoambrecker vs. Cal Poly (School Record) Opp--5, Navid Niakan (Cal Poly) Kickoff Returns: UNI--5, Ben Sanderson vs. Stephen F. Austin Opp--3, Darrell Jones (Cal Poly); Darius Peterson (Youngstown State) Kickoff Return Yds: UNI--135, Ben Sanderson vs. Stephen F. Austin Opp--69, Darius Peterson (Youngstown State) Total Offense Attempts: UNI--59, Tom Petrie vs. Western Illinois Opp--45, Kevin Cooper (Cal Poly); Michael Souza (Illinois State) Total Offense Yds: UNI--316, Tom Petrie vs. Southwest Missouri State Opp--266, Josh Fields (Oklahoma State) Touchdowns: UNI--3, Marlus Mays vs. Wayne State (MI) Opp--4, Mo Abdulgaadir (Southern Illinois) All-Purpose Yds: UNI--219, Marlus Mays vs. Western Illinois Opp--217, Mo Abdulgaadir (Southern Illinois) Points: UNI--18, Marlus Mays vs. Wayne State (MI) Opp--24, Mo Abdulqaadir (Southern Illinois)

# **Team Statistics**

#### **UNI Totals**

	Rushing	Passing	TOff.	1st Downs	TOP	Pts
Wayne State (MI)	52=292	13-26-1=229	78=521	16-8-1	29:56	34
@Oklahoma State	41=104	15-38-4=109	79=213	6-7-2	31:45	10
Stephen F. Austin	48=171	11-18-2=163	66=334	12-7-4	31:35	31
@Cal Poly	47=138	20-39-1=233	86=371	8-10-1	28:13	29
Western Kentucky	38=108	13-31-1=181	69=289	8-7-1	26:49	12
@Southern Illinois	33=103	11-23-2=185	56=288	5-5-1	24:00	13
@#17 Youngstown State	50=220	15-28-0=122	78=342	12-8-0	34:22	22
Illinois State	46=204	8-19-1=241	65=445	12-6-1	30:29	20
@Indiana State	46=247	14-24-2=134	70=381	12-7-2	33:14	19
#8 Western Illinois	38=67	28-55-2=351	83=418	10-15-4	31:32	12
Southwest Missouri State	32=125	21-34-2=259	66=384	9-9-0	28:38	25

#### **Opponent Totals**

	Rushing	Passing	TOff.	1st Downs	TOP	Pts
Wayne State (MI)	31=58	10-29-0=116	60=174	1-5-1	28:03	0
@Oklahoma State	36=130	24-42-2=275	78=405	8-12-3	28:15	45
Stephen F. Austin	31=124	22-38-4=225	69=349	7-10-4	28:25	24
@Cal Poly	49=209	15-37-2=218	86=427	8-11-5	31:47	26
Western Kentucky	57=254	10-15-1=150	72=404	11-7-2	33:11	31
@Southern Illinois	55=373	12-18-0=161	73=534	10-10-4	36:00	42
@#17 Youngstown State	34=104	10-23-0=137	57=241	6-4-1	25:38	7
Illinois State	44=144	15-36-0=202	80=346	8-10-3	29:31	31
@Indiana State	46=197	8-20-2=83	66=280	12-3-4	26:46	21
#8 Western Illinois	37=99	11-22-0=236	59=335	3-9-0	28:28	35
Southwest Missouri State	40=164	16-24-2=194	64=358	7-7-3	31:22	24

# UNI Red Zone Offense in 2002

RedZone	Pct	TDs	R/P	FG-AT	F/Int/Downs/Other
27-37	73.0	14	8/6	13/14	2/2/4/1

# **UNI Red Zone Defense in 2002**

RedZone	Pct	TDs	R/P	FG-AT	F/Int/Downs/Other
31-41	75.6	26	17/9	5-8	2/3/1/1

When UNI Scored First	4-4
When Opp Scored First	2-1
End of First Quarter	
When UNI Leads	5-2
When Opp Leads	3-0
When Tied, UNI	0-1
Halftime	
When UNI Leads	4-2
When Opp Leads	4-1
When Tied, UNI	0-0
End of Third Quarter	
When UNI Leads	4-2
When Opp Leads	4-1
When Tied, UNI	0-0



# 2002 Came-by-Came Statistics

# 2002 Game-by-Game Starters (Ret. Players in Bold)

Offer											
Game WR	WSU Sanderson	<b>OSU</b> Sanderson Galles	SFA Sanderson	<b>CP</b> Sanderson Galles	WKU Sanderson Galles	<b>SIU</b> Sanderson Santifer	<b>YSU</b> Sanderson	<b>ILS</b> Sanderson Galles	INS Sanderson Galles	WIU Sanderson Galles	SMS Sanderson
OT OG OC OG OT TE WR QB FB TB	Deike Jongejeugd Ozbun Brelsford Setterstrom Walter Mays Jurgens Moothart Benge	Deike Jongejeugd Ozbun Brelsford Setterstrom Walter Mays Jurgens Benge	Deike Jongejeugd Ozbun Brelsford Setterstrom Walter Mays Jurgens Moothart Benge	Deike Jongejeugd Ozbun Brelsford Setterstrom Walter Mays Jurgens Benge	Deike Jongejeugd Ozbun Brelsford Setterstrom Walter Mays Jurgens Benge	Deike Jongejeugd Ozbun Brelsford Setterstrom Walter Mays Petrie Benge	Deike Jongejeugd Ozbun Brelsford Setterstrom Walter Galles Petrie Moothart Benge	Deike Jongejeugd Ozbun Brelsford Setterstrom Walter Mays Petrie Benge	Deike Jongejeugd Ozbun Brelsford Setterstrom Walter Mays Petrie Benge	Deike Jongejeugd Ozbun Bohner Setterstrom Walter Mays Petrie Benge	Ozbun Bohner
Defe	nse										
DE DT DT DE OLB MLB OLB CB FS SS CB	Arnold Morgan Hamre Mitchell Harrell Tierney Ivory Sandy Jansen Phillips Joseph	Arnold Morgan Hamre Mitchell Harrell Tierney Ivory Sandy Jansen Phillips Sapp	Arnold Morgan Hamre Mitchell Harrell Overman Tierney Sandy Jansen Phillips Sapp	Brown Morgan Hamre Mitchell Harrell Overman Tierney Sandy Jansen Phillips Sapp	Brown Morgan Hamre Mitchell Harrell Tierney Ivory Sandy Jansen Phillips Sapp	Arnold Morgan Hamre Mitchell Harrell Overman Tierney Sandy Jansen Phillips Sapp	Morgan Stensrud Hamre Mitchell Ivory Harrell Trierney Sandy Jansen Phillips Sapp	Morgan Stensrud Hamre Mitchell Ivory Harrell Tierney Sandy Jansen Phillips Sapp	Arnold Hamre Mitchell Ivory Harrell Tierney Sandy Jansen Phillips Sapp Joseph	Arnold Stien Hamre Mitchell Dreyer Harrell Shannon Sandy Joseph Phillips Sapp	Arnold Morgan Hamre Mitchell Ivory Harrell Overman Sandy Joseph Phillips Sapp

# Rushing (Ret. Players in Bold)

(A-YDS)	WSU	OSU	SFA	CP	WKU	SIU	YSU	ILS	INS	WIU	SMS
Adam Benge	23-170	15-53	36-172	28-118	27-77	14-43	35-147	24-112	31-156	15-17	23-68
<b>Jason Breeland</b>	DNP	DNP	0-0	0-0	1-15	8-15	0-0	6-32	6-52	3-8	0-0
<b>Richard Carter</b>	9-55	10-20	DNP	DNP	DNP						
Michael Fiech	5-17	9-35	0-0	0-0	0-0	1-2	0-0	0-0	0-0	0-0	0-0
<b>Darin Heideman</b>	0-0	0-0	0-0	DNP	DNP	DNP	DNP	0-0	0-0	0-0	0-0
Tony Howard	1-3	0-0	0-0	0-0	0-0	0-0	DNP	DNP	DNP	DNP	DNP
Griff Jurgens	36	0-0	523	625	224	DNP	DNP	DNP	DNP	16	DNP
Jim Lizzi	5-31	4-12	0-0	13-45	2-7	0-0	2-8	0-0	0-0	5-37	0-0
Marlus Mays	13	0-0	0-0	0-0	0-0	0-0	0-0	0-0	0-0	0-0	0-0
Mark Moothart	1-2	0-0	0-0	0-0	0-0	0-0	0-0	0-0	0-0	0-0	0-0
Tom Petrie	2-12	316	7-22	DNP	6-33	10-43	13-65	16-60	8-35	14-11	9-57
<b>Brad Richtsmeier</b>	1-8	0-0	DNP	DNP	DNP	DNP	0-0	0-0	0-0	0-0	0-0
Ben Sanderson	0-0	0-0	0-0	0-0	0-0	0-0	0-0	0-0	1-4	0-0	0-0
Justin Surrency	1-3	0-0	DNP	0-0	DNP	0-0	0-0	0-0	0-0	0-0	0-0
UNI	52-292	41-104	48-171	47-138	38-108	33-103	50-220	46-204	46-247	38-67	32-125
OPP	31-58	36-130	31-124	49-209	57-254	55-373	34-104	44-144	46-197	37-99	40-164

# Passing (Ret. Players in Bold)

	WSU	OSU	SFA	CP	WKU	SIU	YSU	ILS	INS	WIU	SMS
Griff Jurgens	19-11-195	31-12-94	13-8-133	39-20-233	12-6-78	DNP	DNP	DNP	DNP	10-4-111	DNP
Tom Petrie	7-2-34	7-3-15	5-3-30	DNP	19-7-103	23-11-185	28-15-122	19-8-241	24-14-134	45-24-240	34-21-259
UNI	26-13-229	38-15-109	18-11-163	39-20-233	31-13-181	23-11-185	28-15-122	19-8-241	24-14-134	55-28-2	34-21-259
OPP	29-10-116	42-24-275	38-22-225	37-15-218	15-10-150	18-12-161	23-10-137	36-15-202	20-8-83	22-11-236	24-16-194

# 2002 Came-by-Came Statistics

# Receiving (Ret. Players in Bold)

	WSU	OSU	SFA	CP	WKU	SIU	YSU	ILS	INS	WIU	SMS
Adam Benge	0-0	0-0	1-10	21	1-1	12	3-14	0-0	1-9	1-12	4-60
<b>Jason Breeland</b>	DNP	DNP	0-0	0-0	0-0	1-32	0-0	1-12	14	0-0	0-0
John Breidenbach	0-0	DNP									
Bryan Butler	0-0	DNP	0-0	DNP							
<b>Richard Carter</b>	0-0	29	DNP								
Brian Cutright	0-0	2-4	0-0	0-0	0-0	0-0	0-0	0-0	0-0	0-0	2-20
DeMarus Davis	0-0	1-8	0-0	DNP	0-0	0-0	0-0	0-0	0-0	0-0	0-0
Michael Fiech	0-0	0-0	0-0	0-0	0-0	0-0	0-0	0-0	0-0	0-0	0-0
Eddie Galles	1-7	1-13	1-8	2-22	0-0	1-6	2-27	1-74	0-0	5-35	4-25
Darin Heideman	0-0	0-0	0-0	DNP	DNP	DNP	DNP	0-0	0-0	0-0	0-0
Jim Lizzi	0-0	0-0	0-0	1-4	0-0	0-0	0-0	0-0	0-0	0-0	0-0
Marlus Mays	5-144	3-38	2-69	10-149	5-105	2-80	3-45	2-27	2-15	13-219	7-101
Mark Moothart	0-0	1-7	1-4	0-0	0-0	0-0	1-7	0-0	1-14	0-0	0-0
Tom Petrie	0-0	0-0	0-0	DNP	0-0	0-0	111	0-0	0-0	0-0	0-0
Lee Reynolds	1-16	0-0	0-0	0-0	0-0	DNP	0-0	0-0	DNP	0-0	DNP
Brad Richtsmeier	0-0	0-0	DNP	DNP	DNP	DNP	0-0	0-0	0-0	0-0	0-0
Ben Sanderson	3-27	2-13	5-61	1-10	6-68	5-64	2-20	2-80	1-9	4-52	2-7
Jason Santifer	0-0	0-0	0-0	2-31	0-0	0-0	0-0	1-41	0-0	2-18	1-13
Justin Surrency	1-18	2-18	DNP	0-0	DNP	0-0	0-0	1-7	0-0	1-11	0-0
Ryan Walter	2-17	1-17	1-11	2-18	1-7	1-5	3-20	0-0	8-91	2-4	1-33
UNI	13-229	15-109	11-163	20-233	13-181	11-185	15-122	8-241	14-134	28-351	21-259
OPP	10-116	24-275	22-225	15-218	10-150	12-161	10-137	15-202	8-83	11-236	16-194

# Tackles (UT-AT) (Ret. Players in Bold)

	WSU	OSU	SFA .	CP	WKU	SIU	YSU	ILS	INS	WIU	SMS
Derc Albrecht	DNP	DNP	0-0	0-0	0-0	0-0	0-0	DNP	DNP	DNP	DNP
Ryan Arnold	1-2	2-2	0-2	DNP	0-0	4-0	DNP	0-1	1-0	2-0	1-0
<b>Ross Bohner</b>	0-0	0-0	0-0	0-0	0-0	0-0	0-0	0-0	1-0	0-0	0-0
Bill Brechin	0-2	DNP	DNP	DNP	DNP	0-0	0-0	0-0	0-0	0-0	0-0
<b>Jason Breeland</b>	DNP	DNP	1-0	1-0	0-0	0-0	1-1	1-0	0-0	0-0	0-0
Brodie Brelsford	0-0	0-0	0-0	0-0	0-0	0-0	0-0	0-0	0-0	1-0	0-0
Dominick Brown	5-0	0-2	1-1	5-2	2-0	DNP	DNP	DNP	0-1	0-0	DNP
Jimmie Brown	0-0	0-0	1-0	3-2	2-0	3-1	0-0	1-1	1-0	0-0	0-0
Jermaine Clements	0-0	DNP	DNP	DNP	DNP	DNP	DNP	DNP	DNP	DNP	DNP
DeMarus Davis	0-0	0-0	0-0	DNP	1-0	0-0	0-1	0-0	0-0	0-0	0-0
Jordan Dreyer	DNP	DNP	DNP	0-0	0-0	0-0	0-0	0-0	0-0	5-2	2-1
Michael Fiech	0-0	0-0	0-0	0-0	0-1	0-0	0-0	0-0	0-0	0-0	1-0
Derrick Frost	0-0	0-0	0-0	0-0	1-0	0-0	2-0	1-0	0-0	0-0	1-0
Eddie Galles	1-0	0-0	0-0	0-0	0-0	0-0	0-0	0-0	0-0	0-0	0-0
Robert Hamre	2-1	3-1	1-0	3-2	2-0	3-0	7-2	3-0	2-1	4-0	1-2
<b>Jonathan Harrell</b>	4-0	5-5	4-6	3-1	6-6	7-7	4-5	11-8	6-4	8-4	10-6
Darrin Heideman	0-0	0-0	1-0	DNP	DNP	DNP	DNP	0-0	0-0	0-0	0-0
Justin Heins	0-0	1-0	DNP	DNP	DNP	DNP	0-0	DNP	DNP	2-0	0-0
R. Henderson	DNP	DNP	0-0	0-0	0-0	0-0	DNP	DNP	DNP	0-0	DNP
Tony Howard	0-0	0-0	0-0	1-0	0-0	0-0	DNP	DNP	DNP	DNP	DNP
Titus Ivory	2-4	6-3	2-5	2-2	4-3	2-1	8-1	5-2	2-2	4-2	0-1
Justin Jansen	1-1	3-3	2-0	2-1	3-6	4-3	0-3	0-1	1-4	1-1	0-0
Tyler Johnson	0-0	4-1	0-0	1-0	2-0	0-0	0-2	0-0	0-0	1-0	2-0
Kris Jongejeugd	0-0	0-0	0-0	0-0	0-0	0-0	0-0	0-0	0-0	1-0	0-0
Moses Joseph	1-0	2-0	0-0	DNP	0-0	DNP	1-1	1-2	0-1	1-0	4-0
Seth Last	0-0	DNP	DNP	DNP	DNP	DNP	DNP	DNP	DNP	DNP	DNP
Jim Lizzi	0-0	0-0	0-0	0-1	2-1	0-0	0-0	0-0	0-0	0-0	0-0
Nick Matsen	0-0	0-0	0-0	0-0	0-0	0-0	0-0	1-0	0-0	0-0	0-0
Matt Mitchell	4-3	2-3	4-1	8-1	3-0	4-3	8-2	3-2	3-1	4-3	4-2
Terrell Morgan	0-2	2-3	4-0	6-3	5-1	2-0	3-0	3-2	0-1	2-1	2-0
Justin Overman	0-0	2-1	4-7	3-2	3-1	5-2	DNP	DNP	DNP	DNP	3-3
Jarvis Phillips	2-7	8-11	4-5	8-4	9-11	1-9	1-3	7-10	6-2	0-4	11-6
J. Richenberger	1-0	0-0	DNP	0-0	0-0	DNP	DNP	DNP	DNP	DNP	DNP
Justin Sandy	2-2	2-6	5-2	5-2	7-4	8-4	5-3	4-1	6-3	3-0	7-1
Benny Sapp	1-1	4-1	5-1	5-1	2-2	3-0	3-1	2-0	2-2	2-0	7-1
Tyler Shannon	1-1	1-0	0-0	0-0	0-0	0-0	0-0	0-1	0-0	0-0	0-0
Kevin Stensrud	DNP	DNP	DNP	0-1	0-0	1-2	1-3	1-0	DNP	DNP	2-0
Zach Stien	0-0	0-0	DNP	DNP	DNP	DNP	0-0	0-0	1-0	0-0	DNP
Gordon Szymanski Casey Tierney	2-3 4-5	0-0 3-3	DNP 3-7	DNP 4-2	DNP 7-7	DNP	DNP	DNP	DNP	DNP	DNP
vasey lierney	4-0	3-3	3-1	4-2	/-/	9-4	6-0	6-4	11-1	DNP	DNP



#### **Conference** Statistics 2002 Catewau

Yds Avg TD

Avg

16.4

18.3

18.5

22.7

26.0

26.5

26.7

30.0

Yds/G

243.0

200.6

186.4

185.0

146.2

118.2

116.4

112.4

Yds/G

150.0

154.5

160.3

165.5

166.1

181.5

183.3

208.5

Opp

Past Conf	GFC erence Cha	amni	ions		2	00	2 G	ate	way Fo	oot	ball	Confe	eren	ICe	Fin	al	Sta	ndi	ng	5
00111	ci chiếc địn	amp	0110						C	onfei	rence	Points					Overa	all Poi	nts	
1985	UNI								W	L		For	Opp		W		L		or	
1986	Eastern Illinois	5					n Illinois		6	1		222	127		11		2		170	
1987	UNI						n Kentuc		6	1		156	63		12		3		32	
1988	Western Illino						wn Stat	е	4	3		114	113		7		4		215	
1989	Southwest Mi					nois St			4	3		150	121		6		5		249	
1990	Southwest Mi	ssouri	State,			liana S	State		3	4		121	180		5		7 6		226	
	UNI				UN		Illinois		2	<b>5</b>		1 <b>23</b> 177	<b>191</b> 228		<b>5</b> 4		8		114	
1991	UNI						st Misso	uri Ctat	2	56		149	189		4		7		255	
1992	UNI								ticipants,	0		143	105		-		'	4	.00	
1993	UNI				11	UAA I	-AA I Id	yon rai	licipanto,											
1994	UNI																			
1995	Eastern Illinois	s, UNI							koff Ret	urns										
1996	UNI							Scho			G	Ret	Yds		TD		vg			
1997	Western Illino								ern Illinois (		12	34	773		1		2.7			
1998	Western Illino	IS							ern Illinois (		13	32	633		0		9.8			
1999	Illinois State	:-							na State (55)		12	34	669		1		9.7			
2000	Western Illino	IS						SMS		(0.4)	11	41	791		0		9.3			
2001	UNI Mostore Illing	in							ern Kentuck	/ (64)	15	41	789		0		9.2			
2002	Western Illino Western Kent							UNI	s State (69)		11 11	30 39	571 738		0 0		9.0 3.9			
	western kent	иску							s state (69) stown State	e (74)	11	27	507		0		3.8 3.8			
Dunt	Returns										orino	<b>Defens</b>	5 <b>P</b>							
School	netuilis	G	Re	t	Yds		TD	Avg			hool	Berein	G	TD	XP	2X	P FG	Saf	P	ts
	n Illinois (3)	12	27		400		2	14.8				entucky (11)	15	32		1	8	0		46
	Kentucky (20)	15	47		609		1	13.0				n State (23)		22	19	1	16	0	20	
JNI (34)		11	44		460		2	10.5				inois (27)	13	31	23	1	8	3	24	41
SMS (38		11	25	5	258		1	10.3		Illir	nois Stat	e (53)	11	31	26	0		1		50
Vestern	Illinois (62)	13	36	5	316		4	8.8			II (71)		11	37	37	0		0		86
	own State (72)	11	25		207		0	8.3			iana Sta	te (76)	12	40		0		1		18
	tate (76)	11	34		269		0	7.9			IS (78)		11	36	29	1		1		94
ndiana S	State (108)	12	24	1	148		0	6.2		Sou	uthern II	linois (98)	12	51	48	0	2	0	31	60
First	Downs											ffense								
School		G	Rus		Pass		Pen	Total			hool		G		Comp		Pct.	Yds	Avg	
	Kentucky	15	18		70		11	263				inois (26)	13	345		5	56.8	3159	9.2	23
Western		13	11		127		22	261			II (53)	62)	11 11	335 338		18 12	50.4 48.8	2207 2050	6.6 6.1	1 1
	n Illinois Itato	12 11	14 10		60 98		22 22	230 224			nois Stat IS (65)	le (02)	11	305		11	40.0 54.4	2030	6.7	14
Illinois S <b>UNI</b>	lale	11	11		98 89		17	224			iana Sta	te (91)	12	278		11	52.9	1754	6.3	1
Indiana (	State	12	94		76		26	196				linois (108)	12	184		5	53.3	1419	7.7	1
SMS	Grate	11	8		88		17	186				n State (110		178		6	49.4	1280	7.2	. 7
	own State	11	11		50		12	177				entucky (111		168		6	60.1	1686		9
Scori	ng Offense	2								P	ass D	efense								
School		G	TD	ХР	2XP	FG	Saf	Pts	Avg		hool	010100	G	Att	Comp	Int	Pct.	Yds	Ava	T
	Illinois (3)	13	58	56	0	20	3	470	36.2			n State (18)		280		9	54.6	1650	5.9	8
	n Illinois (8)	12	56	47	2	9	0	414	34.5		liana Sta		12	252		9	60.7	1854	7.4	1
	Kentucky (32)	15	54	52	0	18	1	432	28.8			entucky (30)		348		20	50.0	2404	6.9	1
SMS (71		11	33	28	1	09	0	255	23.2	SM	1S (32)		11	259		11	59.8	1821	7.0	1:
Illinois S	State (74)	11	30	30	0	13	0	249	22.6		nois Sta	te (38)	11	252		4	52.8	1827	7.2	1
UNI (89		11	22	18	0	25	1	227	20.6		II (55)		11	304		13	50.3	1997	6.6	1
	own State (90)	11	28	26	0	7	0	215	19.5			inois (56)	13	373		15	50.1	2383	6.4	1
ndiana	State (95)	12	30	21	1	7	1	226	18.8	So	uthern II	linois (81)	12	324	176	12	54.3	2502	1.1	2

() National Rankings in Parentheses

NCAA 1-AA PLAYOFFS

# 2002 Cateway Conference Statistics

Punting

<b>Rushing Offens</b>								
School Southern Illinois (3) Western Kentucky (6) Youngstown State (22) Illinois State (42) UNI (46) Western Illinois (58) Indiana State (64) SMIS (71)	G 12 15 11 11 11 13 12 11	2 6 5 8 5 4 4 8 5 2 4	Att 113 128 119 48 71 74 70 26	<b>Yds</b> 3308 3793 2169 1804 1779 1990 1735 1488	Avg 5.4 4.6 4.2 4.0 3.8 3.5 3.7 3.5		<b>TD</b> 36 41 19 9 27 17 14	Yds/G 275.7 252.9 197.2 164.0 161.7 153.1 144.6 135.3
Rushing Defens School Western Kentucky (27) Youngstown State (38) Western Illinois (62) UNI (72) SMS (82) Indiana State (89) Illinois State (98) Southern Illinois (102)	<b>Se</b> 15 11 13 11 11 12 11 12	5 4 5 4 5 5 5 5	Att 60 51 42 60 23 93 13 12	<b>Yds</b> 1784 1414 2001 1856 1947 2209 2130 2369	Avg 3.2 3.1 3.7 4.0 3.7 4.2 4.6		<b>TD</b> 20 10 17 20 20 18 14 28	<b>Yds/G</b> 118.9 128.5 153.9 168.7 177.0 184.1 193.6 197.4
Total Offense School Western Illinois (24) Southern Illinois (25) Western Kentucky (50) UNI (53) Illinois State (60) SMS (79) Youngstown State (81) Indiana State (98)	<b>G</b> 13 12 15 11 11 11 11 11	<b>Rush</b> 1990 3308 3793 1779 1804 1488 2169 1735	Pass 3159 1419 1686 2207 2050 2035 1280 1754	Plays 919 797 996 806 786 731 697 748	Yds 5149 4727 5479 3986 3854 3523 3449 3489	Avg/P 5.6 5.9 5.5 4.9 4.9 4.8 4.9 4.7	<b>TD</b> 50 50 20 30 28 26 29	Yds/G 396.1 393.9 365.3 362.4 350.4 320.3 313.5 290.8
Total Defense School Youngstown State (21) Western Kentucky (23) Western Illinois (54) Indiana State (55) SMS (57) UNI (65) Illinois State (76) Southern Illinois (101)	<b>G</b> 11 15 13 12 11 11 11 12	<b>Rush</b> 1414 1784 2001 2209 1947 1856 2130 2369	<b>Pass</b> 1650 2404 2383 1854 1821 1997 1827 2502	Plays 731 908 915 845 782 764 765 836	<b>Yds</b> 3064 4188 4384 4063 3768 3853 3957 4871	Avg/P 4.2 4.6 4.8 4.8 4.8 5.0 5.2 5.8	<b>TD</b> 18 30 35 32 34 30 50	Yds/G 278.5 279.2 337.2 338.6 342.5 350.3 359.7 405.9
Pass Efficiency School Western Kentucky (2) Western Illinois (4) Southern Illinois (16) SMS (57) Youngstown State (66) Indiana State (77) UNI (89) Illinois State (95)	<b>G</b> 15 13 12 11 11 12 11 11	Att 168 345 184 305 178 278 335 338	<b>Cmp</b> 101 196 98 166 88 147 169 165	Pct. .601 .568 .533 .544 .494 .529 .504 .488	<b>Int</b> 6 5 5 11 6 11 18 12	<b>Yds</b> 1686 3159 1419 2035 1280 1754 2207 2050	<b>TD</b> 9 23 14 14 7 12 11	<b>Effic.</b> 155.0 152.8 137.7 118.4 116.1 112.2 105.9 103.4
Pass Defense E School Western Kentucky (33) Youngstown State (35) Western Illinois (37) UNI (53) SMS (81) Illinois State (94) Southern Illinois (97) Indiana State (104)	<b>ffic</b> <b>G</b> 15 11 13 11 11 11 11 12 12	<b>Att</b> 348 280 373 304 259 252 324 252	<b>Cmp</b> 174 153 187 153 155 133 176 153	<b>Pct.</b> 20 9 15 13 11 4 12 9	Int 50.0 54.6 50.1 50.3 59.8 52.8 54.3 60.7	<b>Yds</b> 2404 1650 2383 1997 1821 1827 2502 1854	<b>TD</b> 10 8 13 14 12 16 22 17	Effic. 106.0 107.1 107.3 112.2 125.7 131.5 134.2 137.6

Punting										
School				<b>/ds</b>	Avg	Ret	Yds	Avg	Net	
Western Illinois (2)				632	47.0	23	284	5.1	41.9	
Illinois State (10)				259	39.6	27	156	2.7	36.9	
Southern Illinois (11				053	38.7	20	101	1.9	36.8	
UNI (14)				194	41.4	25	259	4.9	36.5	
Western Kentucky (3				663	39.2	33	318	4.7	34.5	
SMS (83)				937	34.6	26	227	4.1	30.5	
Youngstown State (				416	35.5	39	444	6.5	29.0	
Indiana State (105)		12 6	68 2	355	34.6	36	414	6.1	28.5	
3rd Down Co	-	maio								
School	nive	G	Cor		Att	Det				
Western Illinois		13	85		<b>A</b> ll 192	<b>Pct</b> 44.3				
Western Kentucky		15	91		212	44.0				
SMS		11	68		166	41.0				
Southern Illinois		12	65		161	40.4				
Illinois State		11	65		165	39.4				
Youngstown State		11	54		154	35.1				
UNI		11	58		167	34.7				
Indiana State		12	54		159	34.0				
<b>Opp 3rd Dow</b>	/n C	conve	rsio	ns						
School	G	Con			Pct.					
Western Kentucky	15	61	19		30.8					
Western Illinois	13	66	19		33.3					
Illinois State	11	58	16		34.3					
UNI Vaurantaura Stata	11	64	17		37.6					
Youngstown State SMS	11 11	65 66	16 16		38.5					
Southern Illinois	12	67	16		40.7 41.9					
Indiana State	12	78	18		43.1					
		10	10		40.1					
Penalties										
Penalties School	G	No	Yo	ls .	Avg/G					
	<b>G</b> 11	<b>No</b> 56	<b>Yo</b> 54		<b>Avg/G</b> 49.1					
School				0						
<b>School</b> Youngstown State Illinois State SMS	11 11 11	56 68 63	54 57 58	10 76 14	49.1 52.4 53.1					
School Youngstown State Illinois State SMS Western Kentucky	11 11 11 15	56 68	54 57 58 80	10 76 34 34	49.1 52.4 53.1 53.6					
School Youngstown State Illinois State SMS Western Kentucky Southern Illinois	11 11 11 15 12	56 68 63 97 84	54 57 58 80 75	0 76 34 34 34 39	49.1 52.4 53.1 53.6 63.2					
School Youngstown State Illinois State SMS Western Kentucky Southern Illinois UNI	11 11 15 12 11	56 68 63 97 84 84	54 57 58 80 75 75	0 6 4 94 9 9 60	49.1 52.4 53.1 53.6 63.2 68.2					
School Youngstown State Illinois State SMS Western Kentucky Southern Illinois UNI Indiana State	11 11 11 15 12 11 12	56 68 63 97 84 84 96	54 57 58 80 75 75 82	0 76 84 99 90 80	49.1 52.4 53.1 53.6 63.2 68.2 68.4					
School Youngstown State Illinois State SMS Western Kentucky Southern Illinois UNI	11 11 15 12 11	56 68 63 97 84 84	54 57 58 80 75 75	0 76 84 99 90 80	49.1 52.4 53.1 53.6 63.2 68.2					
School Youngstown State Illinois State SMS Western Kentucky Southern Illinois UNI Indiana State Western Illinois	11 11 11 15 12 11 12	56 68 63 97 84 84 96	54 57 58 80 75 75 82	0 76 84 99 90 80	49.1 52.4 53.1 53.6 63.2 68.2 68.4					
School Youngstown State Illinois State SMS Western Kentucky Southern Illinois UNI Indiana State Western Illinois Sacks By	11 11 11 15 12 11 12	56 68 63 97 84 84 96 105	54 57 58 80 75 75 82 90	0 76 84 99 90 80	49.1 52.4 53.1 53.6 63.2 68.2 68.4					
School Youngstown State Illinois State SMS Western Kentucky Southern Illinois UNI Indiana State Western Illinois Sacks By School	11 11 11 15 12 11 12	56 68 63 97 84 84 96	54 57 58 80 75 75 82 90 <b>Yds</b>	0 76 84 99 90 80	49.1 52.4 53.1 53.6 63.2 68.2 68.4					
School Youngstown State Illinois State SMS Western Kentucky Southern Illinois UNI Indiana State Western Illinois Sacks By	11 11 11 15 12 11 12	56 68 63 97 84 84 96 105	54 57 58 80 75 75 82 90	0 76 84 99 90 80	49.1 52.4 53.1 53.6 63.2 68.2 68.4					
School Youngstown State Illinois State SMS Western Kentucky Southern Illinois UNI Indiana State Western Illinois Sacks By School Western Kentucky	11 11 11 15 12 11 12	56 68 63 97 84 84 96 105 <b>No</b> 41	54 57 58 80 75 75 82 90 <b>Yds</b> 296	0 76 84 99 90 80	49.1 52.4 53.1 53.6 63.2 68.2 68.4					
School Youngstown State Illinois State SMS Western Kentucky Southern Illinois UNI Indiana State Western Illinois Sacks By School Western Kentucky Youngstown State	11 11 11 15 12 11 12	56 68 63 97 84 84 96 105 <b>No</b> 41 34	54 57 58 80 75 75 82 90 <b>Yds</b> 296 202	0 76 84 99 90 80	49.1 52.4 53.1 53.6 63.2 68.2 68.4					
School Youngstown State Illinois State SMS Western Kentucky Southern Illinois UNI Indiana State Western Illinois School Western Kentucky Youngstown State Western Illinois Indiana State Illinois State	11 11 11 15 12 11 12	56 68 63 97 84 84 96 105 <b>No</b> 41 34 33	54 57 58 80 75 75 82 90 <b>Yds</b> 296 202 180	0 76 84 99 90 80	49.1 52.4 53.1 53.6 63.2 68.2 68.4					
School Youngstown State Illinois State SMS Western Kentucky Southern Illinois UNI Indiana State Western Illinois Sacks By School Western Kentucky Youngstown State Western Illinois Indiana State Illinois State SMS	11 11 11 15 12 11 12	56 68 63 97 84 84 96 105 <b>No</b> 41 34 33 33 27 24	54 57 58 80 75 75 82 90 <b>Yds</b> 296 202 180 142 158 110	0 76 84 99 90 80	49.1 52.4 53.1 53.6 63.2 68.2 68.4					
School Youngstown State Illinois State SMS Western Kentucky Southern Illinois UNI Indiana State Western Illinois School Western Kentucky Youngstown State Western Illinois Indiana State Illinois State SMS Southern Illinois	11 11 11 15 12 11 12	56 68 63 97 84 84 96 105 <b>No</b> 41 34 33 33 27 24 21	54 57 58 80 75 75 82 90 <b>Yds</b> 296 202 180 142 158 110 154	0 76 84 99 90 80	49.1 52.4 53.1 53.6 63.2 68.2 68.4					
School Youngstown State Illinois State SMS Western Kentucky Southern Illinois UNI Indiana State Western Illinois Sacks By School Western Kentucky Youngstown State Western Illinois Indiana State Illinois State SMS	11 11 11 15 12 11 12	56 68 63 97 84 84 96 105 <b>No</b> 41 34 33 33 27 24	54 57 58 80 75 75 82 90 <b>Yds</b> 296 202 180 142 158 110	0 76 84 99 90 80	49.1 52.4 53.1 53.6 63.2 68.2 68.4					
School Youngstown State Illinois State SMS Western Kentucky Southern Illinois UNI Indiana State Western Illinois School Western Kentucky Youngstown State Western Illinois Indiana State Illinois State SMS Southern Illinois UNI	11 11 11 15 12 11 12 11 12 13	56 68 63 97 84 84 96 105 <b>No</b> 41 34 33 33 27 24 21	54 57 58 80 75 75 82 90 <b>Yds</b> 296 202 180 142 158 110 154	0 76 84 99 90 80	49.1 52.4 53.1 53.6 63.2 68.2 68.4					
School Youngstown State Illinois State SMS Western Kentucky Southern Illinois UNI Indiana State Western Illinois School Western Kentucky Youngstown State Western Illinois Indiana State Illinois State SMS Southern Illinois UNI	11 11 11 15 12 11 12 11 12 13	56 68 63 97 84 84 96 105 <b>No</b> 41 34 33 33 27 24 21 18	54 57 58 80 75 82 90 <b>Yds</b> 296 202 180 142 158 110 154 75	0 76 84 99 90 80	49.1 52.4 53.1 53.6 63.2 68.2 68.4					
School Youngstown State Illinois State SMS Western Kentucky Southern Illinois UNI Indiana State Western Illinois School Western Kentucky Youngstown State Western Illinois Indiana State Illinois State SMS Southern Illinois UNI Tackles for Lo School	11 11 11 15 12 11 12 11 12 13	56 68 63 97 84 84 96 105 <b>No</b> 41 34 33 33 27 24 21 18 <b>No</b>	54 57 58 80 75 75 82 90 <b>Yds</b> 296 202 180 142 158 110 154 75 <b>Yds</b>	0 76 84 99 90 80	49.1 52.4 53.1 53.6 63.2 68.2 68.4					
School Youngstown State Illinois State SMS Western Kentucky Southern Illinois UNI Indiana State Western Illinois Sacks By School Western Kentucky Youngstown State Western Illinois Indiana State Illinois State SMS Southern Illinois UNI Tackles for Lo School Western Illinois	11 11 11 15 12 11 12 11 12 13	56 68 63 97 84 84 96 105 <b>No</b> 41 34 33 33 27 24 21 18	54 57 58 80 75 75 82 90 <b>Yds</b> 296 202 180 142 158 110 154 75 <b>Yds</b> 504	0 76 84 99 90 80	49.1 52.4 53.1 53.6 63.2 68.2 68.4					
School Youngstown State Illinois State SMS Western Kentucky Southern Illinois UNI Indiana State Western Illinois School Western Kentucky Youngstown State Western Illinois Indiana State Illinois State SMS Southern Illinois UNI Tackles for Lo School	11 11 11 15 12 11 12 11 12 13	56 68 63 97 84 84 96 105 <b>No</b> 41 34 33 33 27 24 21 18 <b>No</b> 145	54 57 58 80 75 75 82 90 <b>Yds</b> 296 202 180 142 158 110 154 75 <b>Yds</b>	0 76 84 99 90 80	49.1 52.4 53.1 53.6 63.2 68.2 68.4					
School Youngstown State Illinois State SMS Western Kentucky Southern Illinois UNI Indiana State Western Illinois School Western Kentucky Youngstown State Western Illinois Indiana State Illinois State SMS Southern Illinois UNI Tackles for Lo School Western Illinois Western Illinois Western Illinois	11 11 11 15 12 11 12 11 12 13	56 68 63 97 84 84 96 105 <b>No</b> 41 34 33 33 27 24 21 18 <b>No</b> 145 132	54 57 58 80 75 75 82 90 <b>Yds</b> 296 202 180 142 158 110 154 75 <b>Yds</b> 504 490	0 76 84 99 90 80	49.1 52.4 53.1 53.6 63.2 68.2 68.4					
School Youngstown State Illinois State SMS Western Kentucky Southern Illinois UNI Indiana State Western Illinois Sacks By School Western Kentucky Youngstown State Western Illinois Indiana State Illinois State SMS Southern Illinois UNI Tackles for Lo School Western Illinois Western Illinois UNI	11 11 11 15 12 11 12 11 12 13	56 68 63 97 84 84 96 105 <b>No</b> 41 34 33 33 27 24 21 18 <b>No</b> 145 132 112	54 57 58 80 75 75 82 90 <b>Yds</b> 296 202 180 142 158 110 154 75 <b>Yds</b> 504 490 291	0 76 84 99 90 80	49.1 52.4 53.1 53.6 63.2 68.2 68.4					
School Youngstown State Illinois State SMS Western Kentucky Southern Illinois UNI Indiana State Western Illinois Sacks By School Western Kentucky Youngstown State Western Illinois Indiana State Illinois State SMS Southern Illinois UNI Tackles for Lo School Western Illinois Western Illinois UNI	11 11 11 15 12 11 12 11 12 13	56 68 63 97 84 84 96 105 <b>No</b> 41 34 33 33 27 24 21 18 <b>No</b> 145 132 112 94 94 90	54 57 58 80 75 75 82 90 <b>Yds</b> 296 202 180 142 158 110 154 75 <b>Yds</b> 504 490 291 346 275 334	0 76 84 99 90 80	49.1 52.4 53.1 53.6 63.2 68.2 68.4					
School Youngstown State Illinois State SMS Western Kentucky Southern Illinois UNI Indiana State Western Illinois Sacks By School Western Kentucky Youngstown State Western Illinois Indiana State Illinois State SMS Southern Illinois UNI Tackles for Lo School Western Illinois Western Illinois UNI	11 11 11 15 12 11 12 11 12 13	56 68 63 97 84 84 96 105 <b>No</b> 41 34 33 33 27 24 21 18 <b>No</b> 145 132 112 94 94	54 57 58 80 75 75 82 90 <b>Yds</b> 296 202 180 142 158 110 154 75 <b>Yds</b> 504 490 291 346 275	0 76 84 99 90 80	49.1 52.4 53.1 53.6 63.2 68.2 68.4					

# 2002 Gateway Conference Statistics

<b>rg TD</b> 8 20	
8 20	
	Yds/G
	166.4
0 11	116.7
6 9	105.3
26	103.0
1 12	102.5
5 3	84.2
8 5	68.9
0 8	66.2
5 3	60.6
	44.4
	Yds/G
	90.2
	84.8
	67.3
	58.1
	55.8
	42.7
	41.3
	40.2
	37.4
	36.3
Yds TD	Avg/G
	136.3
	127.6
	110.7
	64.6
	57.7 23.2
'D Int/G	
0 0.36	
0 0.36	
0 0.33	
0 0.33	
2 0.31	
2 0.31 0 0.27	
2 0.31 0 0.27 0 0.27	
2 0.31 0 0.27 0 0.27 0 0.27	
2 0.31 0 0.27 0 0.27 0 0.27 0 0.27 0 0.27	
2 0.31 0 0.27 0 0.27 0 0.27	
2 0.31 0 0.27 0 0.27 0 0.27 0 0.27 0 0.25	
2 0.31 0 0.27 0 0.27 0 0.27 0 0.27 0 0.27	
2 0.31 0 0.27 0 0.27 0 0.27 0 0.27 0 0.25	
2 0.31 0 0.27 0 0.27 0 0.27 0 0.27 0 0.27 0 0.25	
2 0.31 0 0.27 0 0.27 0 0.27 0 0.27 0 0.25 <b>TD Avg</b> 1 25.5	
2 0.31 0 0.27 0 0.27 0 0.27 0 0.27 0 0.25 <b>TD Avg</b> 1 25.5 0 23.5 0 22.8	
2 0.31 0 0.27 0 0.27 0 0.27 0 0.27 0 0.25 <b>TD Avg</b> 1 25.5 0 23.5 0 22.8 0 22.0	
2 0.31 0 0.27 0 0.27 0 0.27 0 0.27 0 0.25 1 25.5 0 23.5 0 22.8 0 22.0 0 21.4	
2 0.31 0 0.27 0 0.27 0 0.27 0 0.27 0 0.25 1 25.5 0 23.5 0 22.8 0 22.0 0 21.4 0 21.1	
2 0.31 0 0.27 0 0.27 0 0.27 0 0.27 0 0.25 1 25.5 0 23.5 0 22.8 0 22.0 0 21.4	
	5       3         0       2         0       15.8         5       16.4         2       14.2         5       16.4         2       14.2         6       18.1         3       12.1         4       19.1         2       20.8         3       12.5         3       18.1         Yds TD         3037       23         1708       12         1725       12         1363       6         1404       8         1661       9         1308       10         711       6         577       2         186       0

Total Offense	~							V-1 /4
Player, School	G		Rush	Pass	Plays			Yds/C
Russ Michna, WIU (19)	13		130	3037	411	310		243.6
Julian Reese, INS (45)	12		533	1725	442	22		188.2
Tom Petrie, UNI (58)	10		322	1363	298	16	85	168.5
M. Abdulqaadir, SIU	8		1331	14	197	134	45	168.1
M. White, SMS (63)	10		-73	1708	296	16	35	163.5
Jason Michael, WKU (67)	15		642	1661	335	23		153.5
J. Sambursky, SIU (70)	12		487	1308	305	17		149.6
M. Souza, ILS (71)	11		224	1404	321	16		148.0
	11		1284	0		12		116.7
P.J. Mays, YSU					256			
Q. Washington, ILS	11		1158	0	254	11	00	105.3
Passing Efficienc	y							
Player, School G		Att	Cmp	Int	Pct.	Yds	TD	Effi
Jason Michael, WKU 15		165	100	5	60.6	1661	9	157
Russ Michna, WIU (4) 13		330	189	5	57.3	3037	23	154
Joel Sambursky, SIU 12		167	92	5	55.1	1308	10	134
Aaron Marshall, YSU 11		98	51	2	52.0	711	6	129
Colby Street, YSU 11		22	11	2	50.0	214	1	128
M. White, SMS (53) 10		249	138	9	55.4	1708	12	12
Julian Reese, INS (65) 12		266	143	9	53.8	1725	12	116
					54.3			108
K. Zouzounis, ILS 10		94	51	2		577	2	
Tom Petrie, UNI (77) 10		210	108	8	51.4	1363	6	107
M. Zouza, ILS (90) 11		233	108	9	46.4	1404	8	100
Punt Returns								
Player, School	G		No	Yds	TD		Avg	
Antonio Veals, WKU (7)	12		33	484	1		14.7	
Justin George, SIU (11)	10		14	194	0		13.9	
Lee Coleman, SMS	9		12	126	0		10.5	
Ben Sanderson, UNI (33	)11		40	418	1		10.4	
Shannon Hayes, WKU	14		14	125	0		8.9	
Anthony Sullivan, SMS	11		12	102	0		8.5	
D. Butler, ILS (58)	11		31	263	0		8.5	
Reggie Gray, WIU (60)	13		19	158	2		8.3	
Jerald Burley, YSU (80)	10		18	124	0		6.9	
C. Branson, INS (93)	12		24	148	0		6.2	
<b>Receptions Per C</b>		me						_
Player, School S. Coleman, WIU (32)	<b>G</b> 13		<b>No</b> 70	Yds 1103	<b>TD</b> 10		<b>g/C</b> 5.8	<b>Rec</b> 5.3
								4.9
Marlus Mays, UNI (40)	11		54	992	5		3.4	
Mark Marcos, SMS (83)	10		41	581	2		.2	4.1
V. Golson, ILS (85)	11		45	740	5		6.4	4.0
D. Smith, ILS	11		39	470	3		2.1	3.5
RJ Luke, WIU	13		40	725	6	18	3.1	3.0
Ben Sanderson, UNI	11		33	411	3		.5	3.0
Terrence Hall, WIU	13		30	437	3		1.6	2.3
Courtney Abbott, SIU	12		26	496	4		9.1	2.1
Geno Gore, SMS	11		23	327	2		1.2	2.0
Punting	•		No	V-L-	A			
Player, School	G		No	Yds	Avg			
Mike Scifres, WIU (2)	13		53	2545				
Derrick Frost, UNI (7)	11		49	2137				
B. Claybourn, WKU (28)	15		67	2653	39.6	6		
T. Maskel, ILS (30)	11		52	2051	39.4			
S. Everhart, SIU (31)	12		52	2045				
	12		57	2169				
			JI	2109	JO. 1			
Pat Jordan, INS (54)								
Robbie Kemp, SMS (54) Karapetsas, YSU (85)	11 11		52 67	1926 2416	37.0			

NCAA 1-AA PLAYOFFS 85 87 90 91 92 93 94 95 96 01

94

# 2002 Cateway Conference Statistics

all Dummono							
All-Purpose							
Player, School	G	Rush	Rec	PR	KR	Yds	Avg/G
M. Abdulqaadir, SIU	8	1331	80	0	0	1411	176.4
P.J. Mays, YSU (22)	11	1284	192	0	0	1476	134.2
Jon Frazier, WKU (28)	15	1537	78	0	328	1943	129.5
Ben Sanderson, UNI (3	4)11	4	411	418	502	1335	121.4
Adam Benge, UNI (54)	11	1133	103	0	0	1236	112.4
Washington, ILS (56)	11	1158	71	0	0	1229	111.7
E. Linscomb, SMS (92)	9	758	74	0	48	880	97.8
Soso Dede, INS	12	423	210	0	459	1092	91.0
Marlus Mays, UNI	11	-3	992	0	0	989	89.9
B. Robinson, SIU	12	727	217	0	73	1017	84.8

Sacks			
Player, School	No	Yds	
Sherrod Coates, WKU (16)	13	83	
Kyle Mitchell, INS (13)	11	49	
Brian Ceaser, WIU	10	41	
Matt Mitchell, UNI	8	38	
Jonathan Friend, ILS	7.5	72	
Jon Drummond, WKU	7	37	
Charles Thompson, WKU	7	37	
Chad Daun, WIU	7	31	
Richard Harris, INS	7	29	
Jon Tekac, YSU	6	47	
Jon Kowalyshen, WIU	6	36	
Guy Mazard, YSU	6	25	

Field Goals					
Player, School	G	FG	FGA	Pct.	FG/G
Mackenzie Hoambrecker, UNI (1)	11	25	28	89.3	2.27
J. Langan, WIU (2)	13	20	27	74.1	1.54
S. Carroll, ILS (7)	10	13	19	68.4	1.30
P. Martinez, WKU (14)	15	18	35	72.0	1.20
J. Stewart, YSU (70)	11	7	10	70.0	0.64
Mike Megyesi, INS (75)	12	7	14	50.0	0.58
Brian Long, SMS (79)	11	6	11	54.5	0.55
S. Everhart, SIU (83)	12	6	11	54.5	0.50
Jonathan Scifres, SMS	8	3	6	50.0	0.38

		-	
lack	les	for	Loss

Player, School	No	Yds
Sherrod Coates, WKU (12)	31	134
Jonathan Friend, ILS (8)	25	119
Kyle Mitchell, INS (16)	23	77
Brian Ceaser, WIU (26)	23	68
Richard Harris, INS (16)	23	66
Steve Watson, SMS (7)	21	67
Charles Thompson, WKU	21	63
Jon Tekac, YSU	18	79
Lee Russell, WIU	17	60
Boomer Grigsby, ILS	16	38

# Passes Broken Up

Player, School	No
Vinceson Campbell, WIU	20
Victor Campbell, WIU	17
Alexis Moreland, SIU	12
Chris Gadson, SIU	11
Benny Sapp, UNI	11
Ryle Irish, WIU	10
Justin Sandy, UNI	10

<b>Scoring</b> Player, School		G	TD	PAT	FG	Pts	Pts/G
M. Abdulgaadir, SIU		8	21	2	0	128	16.0
Justin Langan, WIU (8)		13	0	56	20	116	8.9
Mackenzie Hoambrecker	LINI (11)	11	0	18	25	93	8.5
P.J. Mays, YSU (31)	, 0111 (117)	11	13	0	0	78	7.1
		10	0	30	13	69	6.9
S. Carroll, ILS (41)							
P. Martinez, WKU (42)		15	0	49	18	103	6.9
Jason Michael, WKU (91)		15	14	0	0	84	5.6
Stacy Coleman, WIU		13	11	0	0	66	5.1
Q. Washington, ILS		11	9	0	0	54	4.9
Scott Everhart, SIU		12	0	40	6	58	4.8
Tackles							
Player, School	UT		AT	Π			
Boomer Grigsby, ILS (1)	108		71	179			
Dietrich Lapsley, INS (3)	103		68	171			
Chuck Thompson, WKU (24)	93 (2		66	159			
			53	154			
Cornell Middlebrook, WIU (9							
Alexis Moreland, SIU (13)	70		64	134			
Lee Russell, WIU (20)	97 (1		45	142			
Jarvis Phillips, UNI (10)	57		72	129			
Jonathan Harrell, UNI (21			52	120			
Jason McWilliams, WIU	86 (1	9)	31	117			
Brandon Chambers, SMS (29	3) 30		85	115	ō		
Greg Helle, ILS	62		48	110	)		
Jon Tekac, YSU	48		61	109	9		
Brian Lowder, WKU	58		38	96			
Karl Maslowski, WKU	60		35	95			
Ryan Merriwether, INS	54		40	94			
Darryl Robinson, SMS	28		66	94			
Sherrod Coates, WKU	64		29	93			
Russell Stuvaints, YSU	52		29	91			
Colin Johnson, SMS	29		62	91			
Erik Dandy, WKU	54		36	90			
Andrew Papoccia, ILS	57		32	89			
Jonathan Friend, ILS	58		30	88			
Eric Egan, SIU	50		38	88			
Richard Harris, INS	49		38	87			
Casey Tierney, UNI	53		33	86			
Fumbles Forced	-						
	lo						
	5						
	5						
	5						
	4						
Russell Stuvaints, YSU	4						
Kevin McDavid, INS	3						
	3						
	3						
	3						
	3						
0							
	3						
Stuart Sands, ILS	3						
Travis Washington, WIU							



# 2002 Cateway Football Honors

# All-Conference Teams

#### **1st Team Offense**

- OB Russ Michna, WIU RB Mo Abdulgaadir, SIU P.J. Mays, YSU
- TE R.J. Luke, WIU
- WR Stacy Coleman, WIU **Marlus Mays, UNI**
- OL Buster Ashley, WKU Crockett Ladd, SMS Fred Lavne, WIU Chris Price, WKU **Chad Setterstrom**, UNI

#### Mackenzie Hoambrecker, UNI

- PK
- Mike Scifres, WIU Ρ

#### **2nd Team Offense**

- OB Julian Reese, INS RB Adam Benge, UNI
- Jon Frazier, WKU
- TE Ryan King, INS WR Vito Golson, ILS
- Mark Marcos, SMS OL Eric Bowman, INS
- Stafford Davis, ILS Mike Fritzler SIU Nick Roberts, YSU Daniel Withrow, WKU Justin Langan, WIU PK

#### **Honorable Mention**

#### Illinois State: DB/RS Dennis Butler, PK Stephen Carroll, RB Quincy Washington; Indiana State: DB Clythel Branson, DE Kyle Mitchell, OL Mark Phillips; UNI: DT Robert Hamre, SS Jarvis Phillips, RS Ben Sanderson; Southern Illinois: WR Courtney Abbott, OL Brian Akins, OB Joel Sambursky; SMS: FS Colin Johnson, RB Eddie Linscomb, FB Nathan Schurman; Western Illinois: LB Jason McWilliams, LB Cornell Middlebrook, OL James Rennick; Western Kentucky: P Brian Claybourn, LB Jon Drummond, PK Peter Martinez, QB Jason Michael; Youngstown State: WR/RS Jerald Burley, TE John Schumacher, SS Russell Stuvaints

Offensive Player of the Year: QB Russ Michna, WIU Defensive Player of the Year: LB Boomer Grigsby, ILS Bruce Craddock Gateway Coach of the Year: Don Patterson, WIU

# **1st Team All-Academic**

Zach Dechant, SMS, Sr. Soso Dede, INS, Sr. Mike Gilbert, INS, Sr. Mackenzie Hoambrecker, UNI, Sr. 3.39 Marketing Crockett Ladd, SMS, Sr.

#### Justin Langan, WIU, So. Brian Lowder, WKU, Jr. Mark Marcos, SMS, Sr. Max Matthews, IS, Jr. Ryan Merriwether, INS, Jr. Jason Michael, WKU, Sr. Russ Michna, WIU, Jr. Aaron Peterson, ILS, Sr.

3.78 Recreation & Leisure 3.54 Mathematics Ed. 3.51 U.S. History 3.47 History 3.77 Biology

4.00 Government/Sociology 3.66 Psychology 3.87 Political Science 3.455 Finance 3.82 Civil Eng. Tech. 3.77 Finance 3.64 Anthropology

#### **1st Team Defense**

- DL Jonathan Friend, ILS **Richard Harris**, INS Mike O'Brien, WIU Patrick Reynolds, WKU
- Sherrod Coates, WKU IR Boomer Grigsby, ILS **Dietrich Lapsley, INS** Lee Russell, WIU
- DB Victor Campbell, WIU Jeremy Chandler, WKU Alexis Moreland, SIU Antonio Veals, WKU
- RS Soso Dede, INS

#### **2nd Team Defense**

DL Brian Ceaser, WIU Guy Mazard, YSU Matt Mitchell, UNI

- Ray Robinson, ILS LB Erik Dandy, WKU
- **Jonathan Harrell, UNI** Darryl Robinson, SMS Jon Tekac, YSU
- DB Anthony Barone, YSU **Justin Sandy, UNI** Darryl Warren, SMS Travis Washington, WIU
- **Derrick Frost, UNI**
- RS Reggie Gray, WIU

# All-Newcomer Offense

RB Mo Abdulgaadir, SIU WR Courtney Abbott, SIU **OL Stafford David, ILS RB** Travis Glasford, WIU WR Reggie Grav, WIU WR Terrence Hall, WIU RB Jeremi Johnson, WKU TE R.J. Luke, WIU QB Aaron Marshall, YSU WR Casey Rooney, WKU QB Joel Sambrusky, SIU OG Will Sanders, YSU WR Dwavne Smith, ILS QB Michael Souza, ILS

# All-Newcomer Defense

DB Brandon Allen, ILS DB Victor Campbell, WIU **IB Brandon Chambers, SMS** LB Jonathan Harrell, UNI CB Sherod Holmes, YSU LB T.J. Jackson, ILS DL Jon Kowalyshen, WIU P Troy Maskel, ILS DE Kyle Mitchell, INS **SS Jarvis Phillips, UNI** LB Darryl Robinson, SMS **DB Benny Sapp, UNI** DB Travis Washington, WIU LB Roval Whitaker, SIU

# Newcomer of the Year

**RB Mo Abdulgaadir, SIU** 

#### Freshman of the Year

QB Joel Sambursky, SIU

# **Honorable Mention** All-Academic

Indiana State: Richard Harris UNI: Eddie Galles, Robert Hamre, Tom Petrie

Southwest Missouri State: Jeff Bristol Western Kentucky: Derek Forster, Jon Drummond Youngstown State: Justin Dellarose, Martin Stachowicz

# **2nd Team All-Academic**

Matt Anderson, SIU, Sr. 3.48 Inf. Systems Tech. 3.49 U.S. History Tom Brillhart, INS, So. Stephen Carroll, ILS, So. 3.68 General Studies 3.31 Inf. Systems Tech. Scott Everhart, SIU, Sr. **Derrick Frost, UNI, Sr. 3.01 Computer Science** Attley Lawson, WIU, So. 3.23 Accounting Jon Laurenti, ILS, Sr. 3.27 Marketing Julian Reese, INS, Sr. 3.35 Rec. & Sports Man. Matt Scheffler, SIU, Sr. 3.64 Civil Eng. Jake Shields, INS, So. 3.31 Open Preference Jon Tekac, YSU, Sr. 3.12 Inter. Mark./Spanish Adam Vogel, INS, SO. 3.39 Open Preference

# 002 in Review

#### Wayne State (MI) 0 UNI 34 Aug. 29, 2002 **UNI-Dome**

Cedar Falls, IA

UNI opened the season with a win over Division II Wavne State (MI), the second consecutive season-opening win over the Warriors. This was the first Panther shutout since defeating Southern Illinois at home 13-0 in 1995. UNI now is 53-44-7 in openers and has won five straight.

Junior wide receiver Marlus Mays was named the Gateway's Offensive Player of the Week after recording a career-high 144 yards on five catches with a long of 80, scoring three TDs. Senior Ben Sanderson caught three passes for 27 yards and was big on special teams, returning five punts for 85 yards, including a 51-yard TD return that ended all scoring with no time left in the third guarter. Senior tailback Adam Benge rushed 23 times for 170 yards, seven yards shy of tying his career high. Iowa Central Junior College transfer Jarvis Phillips recorded a team-high nine tackles from his strong safety position.

UNI's young defense held the Warriors to just 174 total yards, 58 rushing, and just seven first downs and two-of-17 third-down conversions. UNI gained 521 yards, 292 on the around.

Wayne State	0	0	0	0	0	
UNI	3	17	14	0	34	

HNI Mackenzie Hoambrecker 40 Field Goal, 10:21 1st

- Marlus Mays 80 Pass from Griff Jurgens (Hoambrecker UN kick), 14:42 2nd
- UNI Mays 10 Pass from Jurgens (Hoambrecker kick), 8:42 2nd
- UN Hoambrecker 33 Field Goal, 5:23 2nd
- UN Mays 12 Pass from Jurgens (Hoambrecker kick), 1:54 3rd
- UN Ben Sanderson 51 Punt Return (Hoambrecker kick), :00 3rd

	WSU	UNI
First Downs	7	25
Rushes-Yards	31-58	52-292
Passing Yards	116	229
Att-Com-Int	29-10-0	26-13-1
Total Offense	60-174	78-521
Fumbles-Lost	1-1	4-3
Penalties-Yards	6-79	7-60
Time of Possession	28:03	29:56

Rushing: WSU—Duppong 9-21, Gomez 8-13, Williamson 5-11; UNI-Benge 23-170, Carter 9-55, Lizzi 5-31

Passing: WSU-Gray 8-26-0, 100 yds; Hutchison 2-3-0, 16 yds: UNI-Jurgens 11-19-1, 195 yds; Petrie 2-7-0, 34 yds Receiving: WSU—Anthony 3-21, Johnson 2-28, White 2-24, Collins 2-8; UNI-Mays 5-144, Sanderson 3-27, Walter 2-17

# UNI **Oklahoma State** Sept. 7. 2002 Lewis Field Stillwater, OK

UNI's first scoring drive on its first possession took only eight plays and 44 yards, culminating in a five-yard run by Adam Benge. This was the first score against the Cowboys by a 1-AA team in three contests. But UNI ended the first quarter with only 30 total yards, while OSU gained 183 despite being whistled for five penalties for 58 yards.

10

45

OSU tied the game at seven with 1:25 left in the first quarter on a one-yard pass play. UNI's Matt Mitchell had intercepted a Cowboy pass earlier but the Panthers couldn't capitalize, and OSU returned a punt for a TD that was called back because of a penalty. OSU took the lead for good with 27 seconds left in the first period on a 29-yard interception return. The Panthers trailed 28-7 at the half. Mackenzie Hoambrecker's 42-yard field goal with 2:40 left in the game ended all scoring at 45-10.

UNI guarterback Griff Jurgens was intercepted four times and completed just 12-of-31 passes for 94 yards. He was replaced late in the third quarter by Tom Petrie, who was three-of-seven passing for 15 yards. The last time a UNI starting quarterback was held to under 100 yards passing was on Oct 6, 2001, when Petrie gained just 80 yards on eight-of-11 attempts in a 27-3 win over Southwest Missouri State.

UNI also lost one fumble and was penalized 10 times for 87 yards. OSU turned the ball over twice. Besides Mitchell's interception, Justin Sandy picked off a pass with 12:37 left in the game. OSU's all-American candidate, Rashaun Woods, caught nine passes for 175 yards.

UNI	7	0	0	3	10	
Oklahoma State	14	14	17	0	45	

- UNI Adam Benge 5 Run (Mackenzie Hoambrecker kick), 10.43 1st
- OSU Billy Bajema 1 Pass from Josh Fields (Luke Phillips kick), 1:25 1st
- OSU Darren Williams 29 Interception Return (Phillips kick), ·27 1st
- OSU Willie Young 6 Pass from Fields (Phillips kick), 10:24 2nd
- OSU Field 1 Run (Phillips kick), 2:32 2nd
- OSU Phillips 37 Field Goal, 11:17 3rd
- OSU Vernon Morency 2 Run (Phillips kick), 8:54 3rd
- OSU Mike Denard 1 Run (Phillips kick), 3:27 3rd

INI	Hoambrecker 42	2 Field Goal, 2:40	4th
		UNI	OSU
irst	Downs	15	23

First Downs	15	23	
<b>Rushes-Yards</b>	41-104	36-130	
Passing Yards	109	275	
Att-Com-Int	38-15-4	42-24-2	
Total Offense	79-213	78-405	
Fumbles-Lost	2-1	0-0	
Penalties-Yards	10-87	11-108	
Time of Possession	31:45	28:15	

Rushing: UNI-Benge 15-53, Fiech 9-35, Carter 10-20 OSU-Morency 14-50, Bell 6-31, Shaw 5-22 Passing: UNI-Jurgens 12-31-4, 94 yds; Petrie 3-7-0, 15 yds OSU-Fields 23-33-1, 261 yds; Pogi 1-8-1, 14 yds; Rylant 0-1-0, 0 yds

Receiving: UNI-Mays 3-38, Surrency 2-18, Sanderson 2-13, Cutright 2-4, Carter 2--9; OSU-Woods 9-175, Davis-Bryant 6-43, Young 2-17, Bajema 2-7

#### Stephen F. Austin 24 UNI 31 Sept. 21. 2002 **UNI-Dome** Cedar Falls, IA

Senior tailback Adam Benge carried the ball a career-high 36 times for 172 yards and one TD to lead UNI to the victory. He carried the load on the ground with his sidekick, junior tailback Richard Carter, sidelined for the season. Benge's 172 vards was his second 100-plus rushing effort of the season and was just five yards shy of tying his career high.

Defensively, UNI intercepted the Lumberiacks four times two each by junior corner Benny Sapp and senior free safety Justin Jansen. Sapp recorded five solo and one assisted tackles to go along with two deflections. His first swipe came in the third guarter and nine plays later, UNI went up 24-21 on Benge's eight-yard run. UNI never trailed again. His second interception came on UNI's eight yard line with just two seconds left on the clock, preserving the win.

The Lumberjacks took a 21-17 lead with 12:02 remaining in the third guarter on a 17-yard pass. Benge's eight-yard run with 4:57 left in the third period regained the lead for UNI. Titus lvory blocked an SFA punt with 3:09 left in the third which Derc Albrecht proceeded to cover in the end zone for UNI's final score. SFA kicked a 42-yard field goal with 11 minutes left in the game for the final margin.

Step UNI	hen F. Austin	0 14	14 3	7 14	3 0	24 31
UNI	Griff Jurgens 1 10:35 1st	Run (M	ackenz	ie Hoa	mbrec	ker kick),
UNI	Marlus Mays 55 3:32 1st	5 Pass 1	from Ju	Irgens	(Hoam	brecker kick)
UNI	Hoambreacker 3	5 Field	Goal,	10:10 2	Ind	
SFA	Cliff Edwards 7					7:01 2nd
SFA	Michael William	ns 13 R	un (Col	ker kick	(), :39	2nd
SFA	Michael David 1 12:02, 3rd	7 Pass	from \	Villiam	s (Cok	er kick),
UNI	Adam Benge 8 I	Run (Ho	ambre	cker ki	ck), 4:5	57 3rd
UNI	Derc Albrecht 0 kick), 3:09 3rd					
SFA	Coker 42 Field 0	Goal, 11	:00, 4t	h		
			SFA		UNI	
First	Downs		21		23	
Rush	es-Yards		31-124		48-171	
Pass	ing Yards		225		163	
Att-C	com-Int		38-22-4	L 1	8-11-2	2
Total	Offense		69-349	1	66-334	L .
Fuml	oles-Lost		0-0		4-1	
Pena	Penalties-Yards 11-95 10-94					
Time	Time of Possession         28:25         31:35					
Rush	ing: SFA—Tomp	kins 13	-95, Ec	lwards	8-23,	Williams 8-
	NI-Benge 36-1					

Passing: SFA-Williams 15-25-4, 142 yds; Dixon 7-13-0, 83 yds; UNI-Jurgens 8-13-2, 133 yds; Petrie 3-5-0, 30 yds Receiving: SFA—Garcia 7-111, Dingle 4-48, Todd 4-20 UNI-Sanderson 5-61, Mays 2-69



# 2002 in Review

# UNI Cal Poly Sept. 28, 2002 Mustang Stadium San Luis Obispo, CA

Senior Mackenzie Hoambrecker was named the Gateway's and Sports Network's Special Teams Player of the Week after leading the Panthers to a 29-26 triple overtime victory over winless Cal Poly. He opened all scoring with a 40-yard field goal with 11:25 left in the first quarter following a fumble recovery by UNI's Terrell Morgan on the CP 45. The home team led 13-10 at the break after several ties and lead changes on a 41-yard field goal with 4:57 left. Hoambrecker's 38-yard attempt with 31 seconds remaining sailed wide.

The third quarter remained scoreless and UNI fell behind 20-10 with 12:22 left in the game. Adam Benge left the game in the fourth quarter after sustaining a concussion earlier and sophomore Jim Lizzi pulled UNI back to within 20-17 with 4:05 left in regulation when he scored on a two-yard run. Hoambrecker sent the game into overtime on a career-high 57yard field goal with 14 seconds left. He outlasted CP's kicker in the three OTs.

Hoambrecker's 57-yarder tied a school record for distance and matches the Gateway's second-longest in league history. He tied a school and league record with the five goals and his six attempts was a school mark. Only twice previously has a Gateway kicker notched five three-pointers in a game.

Marlus Mays caught a career-high 10 passes for 149 yards. Lizzi finished with 13 carries for 45 yards. In OT alone, he rushed 10 times for 31 yards. Junior corner Benny Sapp picked off his third interception of the year, and junior corner Justin Sandy got his second interception to go along with five solo and two assisted tackles, one fumble recovery and two breakups.

UNI		10	0	0	10	9	29
Cal F	Poly	3	10	0	7	6	26
UNI	Mackenzie Hoa	mbreck	er 40 Fi	ield G	oal, 11:	25 1st	
CP	Navid Niakan 2	7 Field	Goal, 7	:24 1:	st		
UNI	Adam Benge 7	Run (Ho	ambre	cker k	ick), 3:4	9 1st	
СР	Jonah Russell 2 14:30 2nd	9 Pass	from K	evin (	Cooper (	Niaka	n kick),
CP	Niakan 41 Field	Goal, 4	:57 2n	d			
CP	Chris Peterson	1 Run (M	Viakan	kick),	12:22 4	th	
UNI	Jim Lizzi 2 Run	(Hoamb	recker	kick),	4:05 4t	n	
UNI	Hoambrecker 5	7 Field (	Goal, :1	4 4th			
CP	Niakan 22 Field	Goal, C	T				
UNI	Hoambrecker 30	6 Field (	Goal, O	Т			
UNI	Hoambrecker 28	3 Field (	Goal, O	Т			
CP	Niakan 42 Field	Goal, C	)T				
UNI	Hoambrecker 34	4 Field (	Goal, O	Т			
			UNI		CP		
First	Downs		19		24		
Rush	es-Yards		47-138		49-209		
Pass	ing Yards		233		218		
Att-0	com-Int	:	39-20-1		37-15-2		
Total	Offense		86-371		86-427		
Fuml	bles-Lost		1-1		3-3		
Pena	Ities-Yards		13-121		12-105		

Time of Possession 28:13 31:47
Rushing: UNI—Benge 28-118, Lizzi 13-45; CP—Konaris 10-

102, George 20-96 **Passing: UNI**—Jurgens 20-39-1, 233 yds; **CP**—Cooper 13-32-2, 183 yds; Peterson 0-3-0, 0 yds; Jones 2-2-0, 35 yds **Receiving: UNI-**Mays 10-149; **CP-**Russell 5-124, Jones 4-33

29 Western Kentucky 31 26 UNI 12 Oct. 5, 2002 UNI-Dome Cedar Falls, IA

> The Panthers' eight-game home winning streak came to an end. They now are 12-6 in Gateway openers after this loss. UNI also falls to 52-22-7 in its own Homecoming games and had won seven straight games on this special day.

> A two-yard run by Adam Benge with 9:16 left in the game pulled UNI to within 17-12 and gave the Panthers new energy, but on the very next play, WKU's Jeremi Johnson broke free for a 47-yard run to UNI's 37, and eight plays later, the Hilltoppers went up 24-12. Tom Petrie, in relief of Griff Jurgens, threw an interception that was returned 20 yards for a score with 21 seconds left in the game for the final 31-12 score.

UNI punter Derrick Frost was named the league's Special Teams Player of the Week, the second consecutive such honor for UNI. He set a school record with his 52.0 average on seven punts with a long of 61. Junior corner Benny Sapp got his fourth interception of the year.

Western Kentucky	0	7	10	14	31	
UNI	3	0	3	6	12	

- UNI Mackenzie Hoambrecker 28 Field Goal, 1:35 1st
- WKU Maurice Bradley 6 Run (Peter Martinez kick), 5:52 2nd
- WKU Martinez 27 Field Goal, 8:51 3rd
- WKU Jon Frazier 1 Run (Martinez kick), 6:43 3rd
- UNI Hoambrecker 21 Field Goal, 2:58 3rd
- UNI Adam Benge 2 Run (Tom Petrie Run No Good), 9:16 4th
- WKU Chris Miller 10 Run (Martinez kick), 5:03 4th
- WKU Sherrod Coates 20 Interception Return (Martinez kick), :21 4th

WKU	UNI
20	16
57-254	38-108
150	181
15-10-1	31-13-1
72-404	69-289
2-2	2-2
7-40	4-39
33:11	26:49
	20 57-254 150 15-10-1 72-404 2-2 7-40

Rushing: WKU—Frazier 22-80, Johnson 7-73, Miller 15-57, Bradley 7-39; UNI—Benge 27-77, Petrie 6-33 Passing: WKU—Michael 10-15-1, 150 yds; UNI—Petrie 7-19-1, 103 yds; Jurgens 6-12-0, 78 yds Receiving: WKU—Reaves 4-92, Johnson 3-33;

UNI—Sanderson 6-68, Mays 5-105

# UNI 13 Southern Illinois 42 Oct. 12, 2002 McAndrew Stadium Carbondale, IL

With this loss, the Panthers lost two straight Gateway games, the first team to do so since 1998. The last time UNI had lost two straight games overall was in 2000. This was UNI's third straight loss in Carbondale and its worst loss ever in the GFC.

SIU's Mo Abdulqaadir, the league's leading rusher, tallied 209 of the Salukis' 373 yards on the ground on 38 carries, while Brandon Robinson had 122 yards on five carries. The former scored four TDs.

UNI senior punter Derrick Frost averaged 45.2 yards on six punts, including a career-long 70-yarder, and placed three inside SIU's 20 yard line.

UNI	0	6	0	7	13	
Southern Illinois	7	14	14	7	42	

- SIU Brandon Robinson 67 Run (Scott Everhart kick), 8:36 1st SIU Courtney Abbott 14 Pass from Mo Abdulqaadir (Everhart kick), 12:29 2nd
- SIU Abdulgaadir 23 Run (Everhart kick), 9:47 2nd
- UNI Ben Sanderson 7 Pass from Tom Petrie (Mackenzie Hoambrecker kick failed), 8:48 2nd
- SIU Abdulqaadir 57 Run (Everhart kick), 14:34 3rd
- SIU Abdulqaadir 2 Run (Everhart kick), 10:03 3rd
- SIU Abdulqaadir 1 Run (Everhart kick), 11:10 4th
- UNI Sanderson 9 Pass from Petrie (Hoambrecker kick), 6:20 4th

	UNI	SIU
First Downs	11	24
<b>Rushes-Yards</b>	33-103	55-373
Passing Yards	185	161
Att-Com-Int	23-11-2	18-12-0
Total Offense	56-288	73-534
Fumbles-Lost	2-1	3-0
Penalties-Yards	6-73	13-121
Time of Possession	24:00	36:00

Rushing: UNI--Benge 14-43, Petrie 10-43; SIU—Abdulqaadi 38-209, Robinson 5-122

Passing: UNI-Petrie 11-23-2, 185 yds; SIU-Sambursky

11-17-0, 147 yds; Abdulqaadir 1-1-0, 14 yds

Receiving: UNI—Sanderson 5-64, Mays 2-80; SIU—Abbott 4-68, Montes 3-54

# 2002 in Review

# UNI 22 Youngstown State 7 Oct. 19, 2002 Stambaugh Stadium Youngstown, OH

UNI snapped a two-game losing streak against 17thranked Youngstown State and was the Panthers' third straight win on Gateway television. The Panthers never trailed. Mackenzie Hoambrecker's first field goal followed a fumble recovery by Matt Mitchell on the YSU 34. His 44-yarder followed a YSU fumble caused by Benny Sapp's strip and Titus lyony recovered the ball on the UNI 17. Hoambrecker was named the Gateway's Special Teams Player of the Week for the second time this season after scoring 16 of the team's 22 points. He re-tied the school and conference record with his five field goals made in five attempts, becoming the first player in league history to kick five field goals in a game more than once. Adam Benge had been held to less than 100 yards the previous two games but broke out of the slump to run for 147 yards.

After giving up 836 rushing yards the previous three games, the Panthers held YSU to 104 yards on the ground, 94 yards less than its average. P.J. Mays, the league's and nation's second- and fourth-leading rusher, respectively, was held to just 47 yards. UNI is the only team that Mays has never been able to score against on the ground in his career.

Mitchell was named the league's Defensive Player of the Week after accounting for 16 stops, including seven solos, three assisted tackles, four for loss and two sacks to go along with one forced fumble and a recovery. Senior wide receiver Ben Sanderson added to the "special" special teams play by averaging 11.9 yards on eight punt returns, long of 21, and 29 yards on two kick returns, long of 46. His 46-yarder returned to the YSU 49 occurred right after YSU scored its lone TD to pull within 16-7. Eight plays later, UNI went up 19-7. Senior punter Derrick Frost averaged over 40 yards for the third week in a row, this time 46.2 yards with a long of 51.

UNI	3	13	3	3	22
Youngstown State	0	0	7	0	7

UNI Mackenzie Hoambrecker 25 Field Goal, 5:25 1st

UNI Hoambrecker 27 Field Goal, 10:24 2nd

.....

UNI Ryan Walter 7 Pass from Tom Petrie (Hoambrecker kick), 2:51 2nd

UNI Hoambrecker 44 Field Goal, :00 2nd

- YSU P.J. Mays 37 Pass from Aaron Marshall (Jake Stewart kick), 5:08 3rd
- UNI Hoambrecker 21 Field Goal, 1:14 3rd
- UNI Hoambrecker 23 Field Goal, 2:25 4th

	UNI	YSU
First Downs	20	11
Rushes-Yards	50-220	34-104
Passing Yards	122	137
Att-Com-Int	28-15-0	23-10-0
Total Offense	78-342	57-241
Fumbles-Lost	4-2	3-2
Penalties-Yards	5-30	4-35
Time of Possession	34:22	25:38

Rushing: UNI—Benge 35-147, Petrie 13-65; YSU—Marshall 14-49, Mays 17-47

Passing: UNI—Petrie 15-27-0, 122 yds; Team 0-1-0, 0 yds YSU—Marshall 10-23-0, 137 yds;

Receiving: UNI—Mays 3-45, Walter 3-20, Benge 3-14; YSU—Mays 2-51, Smith 2-44, Schumacher 2-19, Larmon 2-15

# Illinois State UNI Oct. 26, 2002 UNI-Dome Cedar Falls. IA

UNI played its way out of the 1-AA playoffs. ISU had lost eight straight road games heading into the contest. UNI never trailed until the Redbirds scored on a 33-yard pass to take a 24-20 lead with 1:44 left in the game. After the Panthers failed to move the ball on their last possession, ISU scored on a three-yard run with six seconds left for the final margin.

31

20

This was UNI's first loss of the season when leading at halftime. The last time UNI lost two games in the UNI-Dome was in 1998. The last time UNI lost three Gateway games overall was in 2000.

Illinois State	10	0	0	21	31
UNI	10	7	0	3	20

- UNI Eddie Galles 74 Pass from Tom Petrie (Mackenzie Hoambrecker kick), 13:52 1st
- ISU Stephen Carroll 47 Field Goal, 9:22 1st
- UNI Hoambrecker 24 Field Goal, 4:43 1st
- ISU R. Barber 22 Pass from Michael Souza (Carroll kick), :20 1st
- UNI Ben Sanderson 67 Pass from Petrie (Hoambrecker kick), 7:15 2nd
- ISU Vito Golson 4 Pass from Souza (Carroll kick), 8:27 4th
- UNI Hoambrecker 37 Field Goal, 4:30 4th
- ISU Barber 33 Pass from Souza (Carroll kick), 1:44 4th
- ISU Souza 3 Run (Carroll kick), :06 4th

ISU	UNI	
21	19	
44-144	46-204	
202	241	
36-15-0	19-8-1	
80-346	65-445	
2-1	1-1	
4-30	9-70	
29:31	30:29	
	21 44-144 202 36-15-0 80-346 2-1 4-30	21         19           44-144         46-204           202         241           36-15-0         19-8-1           80-346         65-445           2-1         1-1           4-30         9-70

Rushing: ISU—Washington 26-104, Edwards 6-21, Souza 12-19; UNI—Benge 24-112, Petrie 16-60, Breeland 6-32 Passing: ISU—Souza 13-33-0, 184 yds; Zouzounis 2-3-0, 18 yds; UNI—Petrie 8-19-1, 241 yds

Receiving: ISU—Smith 4-51, Barber 3-60, Golson 3-33; UNI—Sanderson 2-80, Mays 2-27, Galles 1-74

# UNI Indiana State Nov. 2, 2002 Memorial Stadium Terre Haute, IN

The Panthers let another game slip away after leading 21-17 with 5:11 left in the game. It was the second week in a row UNI gave up a lead with just five minutes remaining. UNI led 10-0 at intermission, but the score should have been much higher. UNI turned the ball over four times in the first half, twice on interceptions and two fumbles. Despite the miscues, the Panthers gained 243 yards, 179 rushing, in the first half alone and gave up just 56 yards, including only 17 through the air.

UNI seemingly won the game on a 16-yard pass from Tom Petrie to Marlus Mays on a fourth-and-four down with just 2:09 left in the game, but the officials called him out-ofbounds on the catch. Subsequent viewing of the film shows Mays with both feet in-bounds. ISU then ran the clock down until forcing an intentional safety.

UNI senior Adam Benge rushed for 156 yards, giving him over 1,000 yards for the second straight year. Senior tight end Ryan Walter caught a career-high eight passes. Senior punter Derrick Frost averaged 45.8 yards on four punts with a careerlong 75-yarder.

The loss ended UNI's school-record 11-game win streak against the Sycamores and was UNI's first loss in Terre Haute since 1990. The Panthers' four losses in league play are the most ever since joining the Gateway. They also snapped a 13year streak of winning at least seven games.

UNI		7	3	7	2	19		
India	ana State	0	0	7	14	21		
UNI	JNI Jason Breeland 27 Run (Mackenzie Hoambrecker k 11:03 1st							
UNI	Hoambrecker 3	B Field	Goal, 5	:30 2n	d			
ISU								
UNI	Adam Benge 12	Run (H	loambr	ecker	kick), 1	:12 3rd		
ISU	Jake Shields 7	Run (M	egyesi	kick),	10:33 4	th		
ISU	Shields 3 Run (I	Megyes	si kick),	5:11	4th			
UNI	Team Safety, :0	0 4th						
			UNI		ISU			
First	Downs		21		19			
Rushes-Yards 46-247 46-197					1			
Passing Yards 134 83								
Att-Com-Int 24-14-2 20-8-2								
Tota	Offense		70-381		66-280	)		
Fum	bles-Lost		2-2		3-0			
Pena	alties-Yards		8-61		8-59			
Time	of Possession		33:14		26:46			

 Rushing: UNI—Benge 31-156, Breeland 6-52, Petrie 8-35;

 ISU—Shields 16-136, Reese 16-39, Dede 10-22

 Passing: UNI—Petrie 14-24-2, 134 yds;

 ISU—Reese 8-18-2, 83 yds;

 Cunningham 0-2-0, 0 yds

 Receiving: UNI—Walter 8-91, Mays 2-15;

 ISU—King 3-33, Dede 2-0



# Western Illinois UNI Nov. 9, 2002 UNI-Dome Cedar Falls, IA

UNI assured itself of its first losing season since 1988 with its loss to eighth-ranked WIU and snapped a 13-year streak of winning at least seven games. The Panthers lost three home games for the first time since 1998. The last time UNI lost three games in the UNI-Dome was in 1988.

35

12

Trailing only 14-6, UNI's Adam Benge fumbled the ball on WIU's 10 yard line and it was returned 90 yards by Cornell Middlebrook for the TD. The Panthers had 29 first downs to WIU's 12, gained 418 yards, 351 passing, to WIU's 335, only 99 on the ground, had only four penalties for 39 yards compared to WIU's nine for 100 yards, and had a 31:32 to 28:28 possession advantage. But UNI had three turnovers to none for the Leathernecks.

Tom Petrie, in his fifth consecutive start, completed a career-high 24 passes in a personal-best 45 attempts for 240 yards. Marlus Mays caught a career-high 13 passes for 219 yards. Benge was held to 17 yards on 15 carries and sustained sprains to both ankles before the end of the first half.

West	tern Illinois	7	7	14	7	35	
UNI		0	6	6	0	12	
WIU	Attley Lawson	1 Run (.	Justin I	angan	kick),	10:39 1	st
WIU	R.J. Luke 17 Pa	ass from	Russ I	Vichna	(Lang	an kick	),
	14:12 2nd						
UNI	Mackenzie Hoa	ambreck	er 49 F	ield Go	al, 3:4	0 2nd	
UNI	Hoambrecker 3	9 Field	Goal, 1	:02 2nd	t		
14/111	Cornell Middlebreek 90 Europle Receivery / angen k						ki

- WIU Cornell Middlebrook 90 Fumble Recovery (Langan kick), 6:11 3rd
- WIU Lawson 1 Run (Langan kick), 3:10 3rd
- UNI Marlus Mays 80 Pass from Griff Jurgens (Jurgens Pass failed), 2:53 3rd
- WIU Michna 1 Run (Langan kick), 11:45 4th

12 7-99	29 38-67
200	
236	351
-11-0	55-28-2
9-335	93-418
0-0	2-1
-100	4-37
0.00	31:32
	0-0

Rushing: WIU—Lawson 28-82, Michna 7-13; UNI—Lizzi 5-37, Benge 15-17, Petrie 14-11

Passing: WIU—Michna 11-22-0, 236 yds; UNI—Petrie 24-45-0, 240 yds; Jurgens 4-10-2, 111 yds

**Receiving: WIU**—Luke 5-100, Gray 3-36, Coleman 2-91; **UNI**—Mays 13-219, Galles 5-35, Sanderson 4-52

# SW Missouri St. 24 UNI 25 Nov. 16, 2002 UNI-Dome Cedar Falls, IA

UNI ended the season on a high note. Senior Mackenzie Hoambrecker's career-long 59-yard field goal with just 43 seconds left on the clock gave UNI the win and just its third lead since going ahead 7-3 and 13-10 with 9:24 left in the third quarter. UNI senior Adam Benge set a UNI single-season record with 1,133 yards rushing. The Panthers trailed 24-16 with 1:02 left in the third period and Benge's two-yard run with 10:05 left in the game pulled UNI back to within two points before Hoambrecker's game-winning goal.

Southwest Missouri State	3	7	14	0	24
UNI	7	6	3	9	25

- SMS Jonathan Scifres 29 Field Goal, 10:37 1st
- UNI Eddie Galles 8 Pass from Tom Petrie (Mackenzie Hoambrecker kick), 2:27 1st
- SMS Ricky Ricks 17 Pass from Michael White (Brian Long kick), 8:29 2nd
- UNI Hoambrecker 45 Field Goal, 4:47 2nd
- UNI Hoambrecker 34 Field Goal, :06 2nd SMS Tony Hill 7 Pass from White (Long kick) 9:2
- SMS Tony Hill 7 Pass from White (Long kick), 9:24 3rd UNI Hoambrecker 26 Field Goal 5:44 3rd
- UNI Hoambrecker 26 Field Goal, 5:44 3rd SMS Hill 26 Pass from White (Long kick), 1:02 3rd
- UNI Adam Benge 2 Run (Petrie Pass fails), 10:05 4th
- UNI Hoambrecker 59 Field Goal, :43 4th
- SMS UNI **First Downs** 17 18 **Rushes-Yards** 40-164 32-125 **Passing Yards** 194 259 Att-Com-Int 24-16-2 34-21-2 **Total Offense** 64-358 66-384 **Fumbles-Lost** 1-0 1-1 **Penalties-Yards** 6-39 8-78 **Time of Possession** 31:22 28:38

Rushing: SMS—Linscomb 21-122, Ennis 10-25, White 7-19; UNI—Benge 23-68, Petrie 9-57

Passing: SMS—White 16-24-2, 194 yds; UNI—Petrie 21-34-2, 259 yds

Receiving: SMS—Marcos 4-37, Hill 3-48; UNI—Mays 7-101, Benge 4-60, Galles 4-25

# The Last Time...

#### Individual

Two Rushed for 100 Yards: Adam Benge, Richard Carter vs. Cal Poly, 111 yds, 122 yds, 11-17-01

**One Rushed for 100 Yards:** Adam Benge at Indiana State, 156 yds, 11-2-02

**One Rushed for 200 Yards:** Jeff Stovall vs. Southern Illinois, 248 yds, 10-26-96

Passed for 200 Yards: Tom Petrie vs. Southwest Missouri State, 259 yds, 11-16-02

Passed for 300 Yards: Ryan Helming at Western Illinois, 360 vds. 11-18-00

Passed for 400 Yards: Ryan Helming vs. Southwest Missouri State, 410 yds, 10-28-00

Last 300-Yard Total Offense: Tom Petrie vs. Southwest

# 2002 in Review

Missouri State, 316 yds, 11-16-02

Received for 100 Yards: Marlus Mays vs. Southwest Missouri State, 101 yds, 11-16-02

Received for 150 Yards: Marlus Mays vs. Western Illinois, 219 yds, 11-9-02

Received for 200 Yards: Marlus Mays vs. Western Illinois, 219 yds, 11-9-02

Scored 2 TDs Rushing: Adam Benge vs. Maine, 3 TDs, 12-8-01 Scored 3 TDs Rushing: Adam Benge vs. Maine, 3 TDs, 12-8-01 Scored 4 TDs Rushing: Adam Benge at Eastern Illinois, 4 TDs, 12-01-01

Scored 2 TDs Receiving: Ben Sanderson at Southern Illinois, 2 TDs. 10-12-02

Scored 3 TDs Receiving: Marlus Mays vs. Wayne State (MI), 3 TDs. 8-29-02

Scored 4 TDs Receiving: Dedric Ward vs. Western Illinois, 4 TDs, 9-29-95

Kicked 3 Field Goals: Mackenzie Hoambrecker vs. Southwes Missouri State, 4 FGs, 11-16-02

Kicked 4 Field Goals: Mackenzie Hoambrecker vs. Southwes Missouri State, 4 FGs, 11-16-02

Kicked 5 Field Goals: Mackenzie Hoambrecker at Youngstown State, 5 FGs, 10-19-02

Kicked 50+-Yard Field Goal: Mackenzie Hoambrecker vs. Southwest Missouri State, 59 yds, 11-16-02

Punt Return for a TD: Ben Sanderson vs. Wayne State (MI), 51 yds, 8-29-02

Kickoff Return for a TD: Ben Sanderson vs. Cal Poly, 87 yds, 11-17-01

2 Punt Returns for TD: Dedric Ward vs. St. Cloud State, 46, 42 vds, 9-7-96

Interception Return for a TD: Ken Harris vs. Maine, 47 yds, 12-8-01

Fumble Recovery for a TD: Ken Harris vs. Youngstown State, 9-29-01

Safety: Panther Team Safety at Indiana State, 11-2-02 Intercepted 2 Passes: Justin Jansen, Benny Sapp vs. Stepher F. Austin, 9-21-02

Intercepted 3 Passes: Tyree Talton at Iowa, 9-9-95

#### Team

Rushed for 200 Yards: Nov. 2, 2002, at Indiana State, 247 yds Rushed for 300 Yards: Sept. 29, 2001, vs. Youngstown State, 300 vds Passed for 200 Yards: Nov. 9, 2002, vs. Southwest Missouri State, 259 yds, 11-16-02 Passed for 300 Yards: Nov. 9, 2002, vs. Western Illinois, 351 vds. 11-9-02 Passed for 400 Yards: Oct. 28, 2000, vs. Southwest Missouri State, 410 yds Had 400 Yards in Total Offense: Nov. 9, 2002, vs. Western Illinois, 418 vds Had 600 Yards in Total Offense: Nov. 9, 1991, vs. Indiana State, 650 yds Scored 30 Points: Sept. 21, 2002, vs. Stephen F. Austin, 31 pts Scored 40 Points: Dec. 8, 2001, vs. Maine, 56 pts Scored 50 Points: Dec. 8, 2001, vs. Maine, 56 pts Scored 60 Points: Nov. 11, 2000, vs. Prairie View A&M, 60 pts Had 3 TDs Rushing: Dec. 8, 2001, vs. Maine, 4 TDs Had 4 TDs Rushing: Dec. 8, 2001, vs. Maine, 4 TDs Had 5 TDs Rushing: Dec. 1, 2001, at Eastern Illinois, 5 TDs Had 6 TDs Rushing: Sept. 17, 1988, vs. Morgan State, 7 TDs Had 2 TDs Passing: Oct. 26, 2002, vs. Illinois State, 2 TDs Had 3 TDs Passing: Aug. 29, 2002, vs. Wayne State (MI), 3 TDs Had 4 TDs Passing: Nov. 11, 2000, vs. Prairie View A&M, 5 TDs Had 5 TDs Passing: Nov. 11, 2000, vs. Prairie View A&M, 5 TDs Had 6 TDs Passing: Nov. 20, 1999, vs. Southwest State, 6 TDs Had 20 First Downs: Nov. 9, 2002, vs. Western Illinois, 29 Had 25 First Downs: Nov. 9, 2002, vs. Western Illinois, 29 Had 30 First Downs: Oct. 28, 2000, vs. Southwest Missouri State, 31

# RIG

# The Program



(Includes Playoff Games Beginning in 2002)

#### RUSHING

Attempted

Game: 47, Steve Harris vs. Northwest Missouri State (1984) Season: 275, Steve Harris (1984) Career: 750, Jeff Stovall (1993-96)

Yards Gained Rushing

Game: 382, Kelly Ellis vs. Western Illinois (1979)\*\*

Season: 1,133, Adam Benge (2002) Career: 3,452, Jeff Stovall (1993-96)

#### **Rushing TDs**

Game: 4, Art Landau vs. Morningside (1953); Randy Schultz vs. South Dakota (1965); Terry Allen vs. Nebraska-Omaha (1976); Kelly Ellis vs. South Dakota (1977); Terry Allen vs. North Dakota (1978); Adam Benge vs. Youngstown State (1998)

Season: 16, Jeff Stovall (1993) Career: 43, Jeff Stovall (1993-96)

Longest TD Run

98, Arnold Paulsen vs. Augustana (1951)

Longest Running Play from Scrimmage

98, Arnold Paulsen vs. Augustana (1951)

#### PASSING

Attempted

Game: 69, Ryan Helming at Western Illinois (1999) Season: 403, Ryan Helming (1999) Career: 1,093, Ryan Helming (1997 2000)

#### Completed

Season: 253, Ryan Helming (1999) Consecutive Games with TD Pass Individual: 20, Ryan Helming (1998 2000)

#### **Longest TD Pass**

99, Jay Johnson to Kenny Shedd (vs. Oklahoma State, 1990)

#### **TD Passes Thrown**

Game: 6, Mike Smith vs. McNeese State (1986)

Season: 31, Ryan Helming (1999) Career: 77, Ryan Helming (1997 2000)

#### **Passes Had Intercepted**

Game: 6, Al Wichtendahl vs. Augustana (1970); Ryan Helming at Western Illinois (1999) Season: 26, Steve Sandon (1981) Career: 60, Steve Sandon (1978-81)

Yards Gained Passing

Game: 541, Ryan Helming at Western Illinois (1999) Season: 3,469, Ryan Helming (1999) Career: 9,089, Ryan Helming (1997 2000)

#### **Most Yards Passing As**

Freshman: 1,152, Tom Petrie (2001) Sophomore: 2,894, Mike Smith (1985) Junior: 3,469, Ryan Helming (1999) Senior: 3,145, Ryan Helming (2000)

#### TOTAL OFFENSE

**Total Attempts** 

Game: 72, Ryan Helming at Western Illinois (1999) Season: 449, Ryan Helming (1999) Career: 1,250, Ryan Helming (1997 2000)

#### **Yards Gained**

Game: 548, Ryan Helming at Western Illinois (1999) Season: 3,469, Ryan Helming (1999) Career: 9,215, Ryan Helming (1997 2000)

# RECEPTIONS

#### **Passes Caught**

Game: 14, Eddie Berlin at Western Illinois (1999) Season: 86, Mike Furrey (1998) Career: 249, Eddie Berlin (1997-2000) **Consecutive Games With a Catch** 44, Eddie Berlin (1997-2000) **Yards Gained Passes Caught** Game: 286, Mike Furrey at Western

#### Illinois (1999)

Season: 1,291, Mike Furrey (1997) Career: 3,876, Dedric Ward (1993-96) Longest Reception 99, Jay Johnson to Kenny Shedd (1990,

vs. Oklahoma State)

#### TD Passes Caught Game: 4, Dick Beetsch vs. South

Dakota (1954); Dedric Ward vs. Western Illinois (1995) Season: 16, Eddie Berlin (2000)

#### Career: 41, Dedric Ward (1993-96)

Consecutive Games Reception TDs 7, Dedric Ward (1994-95); Eddie Berlin

(2000)

#### SCORING TDs Scored

Game: 4, Randy Schultz vs. South Dakota (1965); Dick Beetsch vs. South Dakota (1953); Terry Allen vs. Morningside (1953); Terry Allen vs. Nebraska-Omaha (1976); Kelly Ellis vs. South Dakota (1977); Terry Allen vs. North Dakota (1977); Dedric Ward vs. Western Illinois (1995); Adam Benge vs. Youngstown State (1998) Season: 17, Jeff Stovall (1993) Career: 44, Jeff Stovall (1993-96)

#### **PATs Scored**

Game: 11, Doug Jackson vs. Wayne State (1988) Season: 46, Brian Stegall (1999)

Career: 101, Brian Mitchell (1989-91)

#### Consecutive PATs Scored

101, Brian Mitchell (1989-91) **Points Scored** Game: 24, Randy Schultz vs. South Dakota (1965): Dick Beetsch vs. South Dakota (1954): Art Landau vs. Morningside (1953); Terry Allen vs. Nebraska-Omaha (1976), vs. North Dakota (1978); Kelly Ellis vs. South Dakota State (1977); Dedric Ward vs. Western Illinois (1995); Adam Benge vs. Youngstown State (1998) Season: 109, Brian Mitchell (1990) Career: 278, Brian Mitchell (1989-91) **Consecutive Games Scoring Points** 33, Brian Mitchell (1989-91) **Most Points Scored by a Kicker** Game: 18, Brian Mitchell (vs. Idaho, 1991) Season: 109, Brian Mitchell (1990) Career: 278, Brian Mitchell (1989-91) Most Points Scored by Kicking Per Game, Season 9.9, Brian Mitchell (1990)\*\*

#### FIELD GOALS

**Longest Field Goal** 59, Mackenzie Hoambrecker (vs. Southwest Missouri State, 2002) **Field Goals Attempted** Game: 6, Mackenzie Hoambrecker vs. Cal Poly (2002) Season: 30, Mike Molstead (1984) **Field Goals Made** Game: 5, Brian Mitchell vs. Idaho (1991); Mackenzie Hoambrecker vs. Cal Poly, vs. Youngstown State (2002)Season: 26, Brian Mitchell (1990)\*\* Career: 59, Brian Mitchell (1989-91) **Consecutive Field Goals Made** Season: 21, Brian Mitchell (1990)\*\* Career: 26, Brian Mitchell (1990-91) **Highest Percentage Field Goals** Made, Season .96, Brian Mitchell (1990)\*\* **Highest Percentage Field Goals** Made Under 40 Yards, Season 100, Brian Mitchell (1990)\*\*; Scott Obermeier (1992) **Most Times Kicking Three Field Goals in a Game, Season** 7, Brian Mitchell (1990)\*\*

Most Times Kicking Two or More Field Goals in a Game, Season 10, Brian Mitchell (1990)\*\*

#### PUNTING

#### **Punting Average**

Game: 52.0, Derrick Frost vs. Western Kentucky (2002) Season: 43.6, Derrick Frost (2002)

#### Most Punts

Game: 13, Clay Netusil vs. Youngstow State (1984)

Season: 79, Mike Johnson (1982)

#### Career: 207, Mike Johnson (1980-83)

**Most Punt Yardage** 

Season: 3,000, Mike Johnson (1982) Career: 8,169, Mike Johnson (1980-83) Longest Punt

#### 76 Tim Maalau

76, Tim Mosley vs. Indiana State (1992)

#### RETURNS Pass Interceptions

Game: 3, Nelson Converse vs. Morningside (1972); Randy Junkman vs. Augustana (1971); Lynn King vs. Augustana (1966); Bruce Montgomery vs. North Dakota (1964); Dave Cox vs. South Dakota (1960); Leo Kagan vs. Northeast Missouri State (1939); Nick Maragos vs. Morningside (1975); Mike Smiley vs. Eastern Illinois (1979); Tyree Talton vs. lowa (1995) Season: 8, Bill Smith (1967); Willie Beamon (1990) Career: 20, Mike Woodley (1970-73) Yards, Intercepted Passes Game: 110, Willie Beamon (vs. Eastern Illinois, 1989) Season: 212, Ryan Doak (2000) Career: 310, Ryan Doak (1997-2000) **Longest Interception Return** 100, Moses Aimable (vs. Western Illinois, 1985); Ryan Doak (vs. Indiana State, 2000) **Longest Kickoff Return** 100, Ben McCabe vs. Coe (1939-TD); Craig Nordlie vs. Drake (1981-TD) **Most Kickoff Return Yards** Game: 197, Tyree Talton (vs. lowa State, 1996) Season: 835, Wes Anderson (1988) Career: 1,999, Tyree Talton (1995-98) **Longest Punt Return** 93, Joe Fuller vs. Wisconsin Whitewater (1984) **Most Punt Return Yards** Game: 131, Milo Popovic (vs. Wayne State, 1988) Season: 525, Milo Popovic (1989) Career: 1,072, Kenny Shedd (1989-92) **Blocked Kicks** Game: 2, David Gunn vs. Cal Poly (2000) Career: 7, David Gunn (1999-00)



# Individual Records

# Individual Records

#### **TOP 10 SINGLE-GAME DEFENSIVE RECORDS**

(Since 1981)

#### **Total Tackles**

- 25, Joe Anderson vs. Idaho, 9-19-81
- 23, Marcus Easter vs. Iowa State, 10-21-96 Matt Pedersen vs. Youngstown State, 10-23-99
- 22, Adam Vogt vs. Youngstown State, 10-14-00
- 21, John Root vs. North Dakota State, 11-6-82
- 20, Jarvis Phillips vs. Western Kentucky, 10-5-02 Mark Farley vs. Illinois State, 11-22-86
- 19, Adam Vogt vs. Ball State, 9-22-01 Matt Pedersen vs. Youngstown State, 11-7-98 Scott Durflinger vs. Eastern Illinois, 10-8-94

#### Solo Tackles

- 16, Matt Pedersen vs. Western Illinois, 11-13-99
- 15, William Freeney vs. Morgan State, 10-5-91
- 14, Chris Stimmel vs. Ball State, 9-22-01 Peter Burns vs. Eastern Illinois, 11-7-92 James Jones vs. Iowa State, 9-9-90 Chris Klieman vs. Southwest Missouri State, 11-7-98 Troy Long vs. Nevada, 10-30-82
- 13, Luke Smith vs. Cal Poly, 10-31-2000 Matt Pedersen vs. Illinois State, 10-10-98
- 12, Marcus Easter vs. Iowa State, 10-21-96 Mark Heins vs. Eastern Illinois, 10-28-89 Steve Peitler vs. Northern Arizona, 11-3-88

#### Tackles for Loss

- 4, Carlos Dallis vs. Youngstown State, 9-29-01 Erik Nelson vs. Indiana State, 11-15-97
- 3. Jonathan Harrell vs. Southern Illinois, 10-12-02 Danny Banks vs. Prairie View A&M, 11-11-00 Jack Mitchell vs. Ohio University, 9-11-99 Tim O'Neill vs. Ohio University, 9-11-99 Kevin Hammond vs. Stephen F. Austin, 9-2-95 Andre Allen vs. McNeese State, 9-24-94 Tony Monroe vs. Southern Illinois, 11-13-93 William Freeney vs. Indiana State, 10-31-92 William Freeney vs. Iowa State, 9-26-92 Peter Burns vs. Southern Illinois, 10-17-92 Andre Allen vs. Western Kentucky, 10-10-92 Todd Eagen vs. Wayne State (NE), 11-12-88 Mike Campbell vs. Indiana State, 10-29-88

#### Sacks

4, Matt Peterson vs. Indiana State, 11-15-97
3, Matt Mitchell vs. Cal Poly, 11-17-01 Matt Mitchell vs. Wayne State (MI), 8-30-01 Kevin Hammond vs. Eastern Washington, 11-20-9 Andre Allen vs. Idaho, 11-5-94 Andre Allen vs. Iowa State, 9-26-92 William Freeney vs. Iowa State, 9-26-92 William Freeney vs. Illinois State, 10-6-90 William Freeney vs. Oklahoma State, 9-15-90 Bryce Paup vs. Western Illinois, 10-24-87 Ed Grimes vs. Eastern Illinois, 11-3-84 Joe O'Brien vs. Eastern Illinois, 11-3-84 Terry Szopinski vs. Drake, 9-3-83 Mark Salz vs. Northern Michigan, 10-23-82 Mark Wilson vs. North Dakota State, 11-6-82

#### **Passes Defended**

- 5, Willie Beamon vs. Southern Illinois, 11-11-89 Charles Jenkins vs. Drake, 9-8-84 Mark Holmes vs. Central Missouri State, 11-5-83 Joe Fuller vs. Western Illinois, 10-1-83
- 4, Justin Sandy vs. Southwest Missouri State, 11-16-02 Willie Beamon vs. Indiana State, 10-31-92 Willie Beamon vs. Oklahoma State, 9-15-90 Kevin Anderson vs. Southern Illinois, 11-14-87 Dave McCorvey vs. Western Illinois, 10-24-87 Tom Jones vs. Northern Michigan, 10-23-82 Franchot Yancey vs. Western Illinois, 10-2-82

#### **Forced Fumbles**

- 4, Joe O'Brien vs. Wisconsin-La Crosse, 10-8-83
- 3, Bryce Paup vs. Western Illinois, 10-24-87
- 2, Benny Sapp vs. Youngstown State, 10-19-02 Jarvis Phillips vs. Western Kentucky, 10-5-02 Jason Boehlke vs. Ball State, 9-22-01 Mack Mitchell vs. Cal Poly, 10-9-99 Ryan Doak vs. Illinois State, 10-10-98 Terrance Malone vs. Illinois State, 10-10-98 Jack Mitchell vs. Indiana State, 10-31-98 Andre Allen vs. Southwest Texas, 9-25-93 Andre Allen vs. Moorhead State, 11-6-93 Simon Nelson vs. Morgan State, 10-5-91 William Freeney vs. Northern Arizona, 11-17-90 Todd Eagen vs. Eastern Illinois, 10-28-90 Joe Anderson vs. Youngstown State, 11-21-81





Matt Pedersen



**Carlos Dallis** 



Matt Peterson



Willie Beamon

Joe O'Brien



#### (Includes playoff games beginning in 2002)

#### RUSHING

Rushing Attempts Game: 79 vs. North Dakota (1951) Season: 624 (1976) Fewest Rushes Allowed 11 vs. Western Illinois (1987) Net Yards Rushing Game: 636 vs. Augustana (1951) Season: 2,760 (1976) TDs Scored Rushing Game: 10 vs. Augustana (1951) Season: 29 (1964)

First Downs Rushing Game: 22 vs. Morgan State (1988); vs. Southern Illinois (1992) Season: 142 (1964)

#### PASSING

Passes Attempted Game: 69 at Western Illinois (1999) Season: 439 (1999) Passes Completed · Game: 38 at Western Illinois (1999)

Season: 279 (1999) Passes Had Intercepted Game: 7 vs. North Dakota (1970); vs. Montana State (1986) Season: 31 (1970)

Net Yards Passing Game: 541 at Western Illinois (1999) Season: 3,717 (1999)

TDs Scored Passing Game: 6 vs. McNeese State (1986); vs. Winona State (1998) Season: 33 (1999)

Consecutive Games With TD Pass 2, 1998-2000 (Todd Goebbel, Ryan Helming) First Downs Passing Game: 20 vs. Montana State (1986) Season: 157 (1999)

#### **TOTAL OFFENSE**

Total Offense Attempts Game: 103 vs. Western Illinois (1987) Season: 872 (1985) Net Yards Total Offense Game: 726 vs. Evansville (1980) Season: 5,235 (1999) Total First Downs Game: 33 vs. Augustana (1977); vs. Western Illinois (1987) Season: 262 (1999)

#### WINS, LOSSES

Most Victories, Season 10 (1985, 1991, 1992, 1996) Most Consecutive Wins (Reg. Season)

16 (1991-92)
Consecutive Conference Wins
31 (North Central Conference), Nov. 4, 1939-Oct. 8, 1949

Most All-Time Consecutive Wins Over an Opponent in a Series

phonent in a series

9, vs. Augustana (SD) (1947-55, 1960-68); vs. Morningside (1959-67); vs. North Dakota (1947-55); vs. South Dakota State (1964-72)

Most Consecutive CURRENT Wins Over an Opponent in a Series

 vs. Indiana State (1991-2001); 4, vs. Southwest Missouri State (1999-Present)

All-Time Home Winning Streak In Regular-Season Games

29, Sept. 23, 1989-Sept. 17, 1994 Most Losses, Season

9 (1978)

**Most Consecutive Losses** 

7 (1916, 1968-69) Most Ties, Season

3 (1928, 1937) Consecutive 1-AA Poll Rankings 96, Sept. 24, 1990-Nov. 9, 1997

#### SCORING

Points ScoredGame: 82 vs. Wisconsin-Platteville (1915, 82-0)Season: 400 (1999, 11 games)Points Scored AgainstGame: 95 vs. Iowa State (1914, 95-0)Season: 339 (1987, 11 games)Most Points Scored, Second Half49 vs. Wisconsin-Whitewater (1984)Most Field Goals Made Per Game2.4 (1990, 26 made)

#### DEFENSE

Fumbles in a Game 9 vs. Southern Illinois (1983) Fumbles Lost in a Game 6 vs. Southern Illinois (1983) Interceptions Made

Game: 7 vs. South Dakota (1960) Season: 27 (1975)

Most Punt Returns, Game 12 vs. Youngstown State (1984)

# Team Records

#### TOP 10 SINGLE-GAME TEAM DEFENSIVE RECORDS

#### **Tackles for Loss**

- 11 vs. Youngstown State, 9-29-01
- 10 vs. Prairie View A&M, 11-11-00 vs. Indiana State, 11-15-97
  - vs. Montana, 9-26-81
- 9 vs. Western Kentucky, 10-10-92 vs. Idaho State, 9-9-92
- vs. Wayne State (NE), 11-12-88
- vs. Southwest Missouri State, 11-3-90
   vs. Illinois State, 11-21-87
   vs. McNeese State, 9-5-87

#### **Pass Sacks**

- 11 vs. Indiana State, 11-15-97
  - vs. Idaho State, 9-19-92
  - vs. Northwest Missouri State, 11-16-85
- 9 vs. Morgan State, 10-5-91 8 vs. Western Illinois 10-7-89
- vs. Western Illinois, 10-7-89
- vs. Central Missouri State, 11-10-84
- 7.5 vs. Winona State, 11-21-98
- 7 vs. Cal Poly, 11-17-01
  - vs. Cal Poly, 10-31-00 vs. Youngstown State, 10-14-00
  - vs. Southern Illinois, 11-13-93
  - vs. Southwest Missouri State, 11-7-87

#### **Passes Defended**

- 22 vs. Eastern Illinois, 11-3-84
- 18 vs. Central Missouri State, 11-5-83 vs. Youngstown State, 10-22-83
  - vs. Western Illinois, 10-1-83
- 16 vs. Western Illinois, 10-2-82
- 14 vs. Northeast Missouri State, 11-23-85
- 13 vs. Cal Poly, 9-28-02
- 12 vs. Cal Poly, 11-17-01
- 11 vs. Cal Poly, 10-9-99 vs. Northern Arizona, 11-17-90 vs. Eastern Illinois, 10-11-86

#### **Forced Fumbles**

- 7 vs. Wisconsin-La Crosse, 10-8-83
- 5 vs. Illinois State, 10-10-98
- vs. Northern Michigan, 10-3-81
- 4 vs. Wyoming, 9-9-93 vs. Northern Arizona, 11-17-90
  - vs. Montana State, 9-19-87
  - vs. Delaware State, 9-28-85
- 3 vs. Youngstown State, 10-19-02 vs. Ball State, 9-22-01
  - vs. Western Illinois, 11-18-00
  - vs. Cal Poly, 10-9-99
  - vs. McNeese State, 9-20-97
  - vs. McNeese State, 9-28-96
  - vs. Stephen F. Austin, 9-14-96
  - vs. Illinois State, 10-3-92 vs. McNeese State, 9-12-92
  - vs. Morgan State, 10-5-91
  - vs. McNeese State, 9-7-91
  - vs. Eastern Washington, 11-18-89
  - vs. Eastern Illinois, 9-25-82

# eam Records

	HEST SCOR	ING	GA	MES	
	h Teams)				
	Opponent	Yr.		.Score	
	Coe	1899	L	57-80	
96		1980	W	63-33	
95	lowa	1914	L	0-95	
93	McNeese State	1986	W	55-38	
92	Eastern Illinois	2001	W	49-43	
88	Youngstown St.	1981	W	45-43	
87	Wyoming	1993	L	42-45	
86	Southern Utah	1997	W	53-33	
85	Western Illinois	2001	L	41-44	
84	Illinois State	1997	Ŵ	50-34	
84	Cal Poly	2000	W	43-41	
84	Maine	2001	W	56-28	
82	UW-Platteville	1915		82-0	
81	Iowa Training	1904	W	76-5	
-	0				
81	South Dakota St.	1952	W	47-34	
81	Ball State	2001	W	42-39	
80	Upper Iowa	1900	L	12-68	
80	UW-Whitewater	1984	W	73-7	
78	Nevada-Las Vegas		L	30-48	
77	Wayne State (NE)	1988	W	77-0	
77	lowa State	1987	L	38-39	
76	Youngstown St.	1985	W	50-26	
75	Coe	1904	W	75-0	
75	Illinois State	1999	L	28-47	
74	Augustana	1951	W	67-7	
74	Prairie View A&M		W	60-14	
73	Western Illinois	1999	L	27-46	
73	Winona State	1998	W	66-7	
73	Morgan State	1998	W		
	0			59-14	
73	Idaho	1981	L	14-59	
71	Dubuque	1919	W	71-0	
71	South Dakota St.	1953	L	19-52	
71	Montana State	1986	L	25-46	
70	NE Missouri St.	1956	W	44-26	
70	Western Kentucky	1991	W	49-21	
70	Indiana State	1991	W	49-21	
8/1/	RGINS OF D		AT		
	Dpponent			Score	
95					
	lowa		14	0-95	
68	lowa		00	0-68	
66	lowa		97	0-66	
58	North Dakota Sta		77	0-58	
58	lowa		02	5-63	
56	Upper Iowa	19	00	12-68	
52	lowa State	19	02	0-52	
50	Drake	19	00	0-50	
49	Coe	19	18	3-52	
49	Pitt		88	10-59	
47	Drake		45	6-53	
45	Idaho	19		14-59	
45	lowa State	20		0-45	
42	Lennox		96	0-43	
42	lowa				
42	North Dakota Sta		13	3-45	
72	NOLLI DAKOTA 213	118 19	12	0-42	

VICTORY	MARGINS

Mar	Opponent	Year	Score
82	UW-Platteville	1915	82-0

77	Wayne State (NE)	1988	77-0
75	Coe	1904	75-0
71	Iowa Training	1904	76-5
71	Dubuque	1919	71-0
66	UW-Whitewater	1984	73-7
63	Lennox	1910	63-0
59	Winona State	1998	66-7
56	Waterloo HS	1897	56-0
56	Ellsworth JC	1921	56-0
55	Lennox	1903	5-0
54	Fairbank HS	1908	4-0
51	Ellsworth JC		
50		1919 1954	51-0 50-0
50	Augustana		
	Morgan State	1991	56-6
49	Augustana	1949	49-0
49	Augustana	1964	9-0
48	Moorhead State	1993	48-0
48	Nebraska-Omaha	1942	48-0
48	Iowa Wesleyan	1924	54-6
47	Augustana	1952	47-0
46	Drake	1946	46-0
46	Montana State	1987	53-7
46	Prairie View A&M	2000	60-14
45	Western Illinois	1987	52-7
45	Simpson	1940	52-7
45	North Dakota State		51-6
45	Morgan State	1988	59-14
45	Lock Haven	1995	55-10
45	Winona State	1995	48-3
Δ	<b>TENDANCE MA</b>	RKS	
	ce 1976)		
	e UNI-Dome		
1.	16,324 vs. Southwest	st Miss	ouri
	State (1990); vs. dah		
	Southwest Missouri		
	vs. Southern Illinois		
	vs. McNeese State (		
	Illinois State (1994);		
	Idaho (1995)		
8.	15,476 vs. Western	Illinois	(1996)
9.	15,429 vs. Indiana S		
10.	15,383 vs. Western		
11.	15,100 vs. North Dal		
	(1976)	.oru or	
12.	15,086 vs. Illinois St	ate (10	92)
13.	14,920 vs. Indiana S		
14.	14,727 vs. Southwest		
i-†.	State (1006)	or 141199	oun

State (1996) 15. 14,692 vs. McNeese State (1996) 16. 14,689 vs. Illinois State (1990) 17. 14,684 vs. Western Kentucky (2002)18. 14,552 vs. Western Illinois (1992) 19. 14,522 vs. Illinois State (1996) 20. 14,431 vs. Indiana State (1993) **On the Road** 1. 70.397 at Iowa (1995) 2. 66,325 at lowa (1997) 3. 50,120 at Minnesota (1987) 4. 47,092 at Iowa State (2001) 5. 46,515 at Iowa State (1987)

46,219 at Iowa State (1988)

6.

1940

1941

UNI 13, Pittsburg State

Western Michigan 28, UNI 7

6

7.	45,647 at Iowa State (1990)
8.	40,646 at Iowa State (1992)
9.	40,294 at Iowa State (1994)
10.	40,122 at Iowa State (1996)
11.	40,085 at Oklahoma State (2002)
12.	36,300 at Oklahoma State (1990)
13.	35,755 at Pittsburgh (1988)
14.	28,820 at Kansas State (1986)
15.	28,275 at Kansas State (1989)
16.	26,490 at Boise State (2000)
17.	21,275 at Ohio (1999)
18.	
19.	19,572 at McNeese State (1993)
20.	18,848 at Montana (2001)
21.	18,699 at Youngstown State (2002)
Ove	-
1.	70,397 at Iowa (1995)
2.	66,325 at Iowa (1997
3.	50,120 at Minnesota (1987)
4.	47,092 at Iowa State (2001)
5.	46,515 at Iowa State (1987)
6.	46,219 at Iowa State (1988)
7.	45,647 at Iowa State (1990)
8.	40,646 at Iowa State (1992)
9.	40,295 at Iowa State (1994)
10.	40,122 at Iowa State (1996)
11.	40,085 at Oklahoma State (2002)
12.	36,300 at Oklahoma State (1990)
13.	35,755 at Pittsburgh (1988)
14.	28,820 at Kansas State (1986)
15.	28,275 at Kansas State (1989)
16.	26,490 at Boise State (2000)
17.	21,275 at Ohio (1999)
18.	21,119 at Youngstown State (2000)
19.	
20.	
21.	18,699 at Youngstown State (2002)
	MECOMING RESULTS ce 1920 (52-22-7)
1920	
1921	
1922	
1923	
1924	
1925	
1926	
1927	
1928	
1929	
1930	
1931	
1932	
1933	-
1934	
1935	
1936	-
1937	
1938	
1939	
10/0	

UNI 26, Morningside 7 1942 1945 UNI 58, South Dakota State 7 1946 UNI 0, Western Michigan 0 1947 UNI 31, Morningside 13 1948 UNI 33, South Dakota State 7 1949 UNI 49, Augustana (SD) 0 1950 Drake 34, UNI 18 1951 UNI 27, Morningside 7 1952 South Dakota 34, UNI 20 1953 UNI 34, Morningside 20 1954 South Dakota 34, UNI 33 1955 UNI 13, Morningside 12 1956 UNI 20, Morningside 20 1957 UNI 27, North Dakota 20 1958 Morningside 26, UNI 18 1959 UNI 14, North Dakota 9 1960 UNI 26, Mornigside 0 1961 UNI 34, Augustana 6 1962 UNI 21, Morningside 18 1963 UNI 9, North Dakota 0 1964 UNI 24, Morningside 14 1965 UNI 27, Augustana 21 1966 UNI 2, Morningside 0 1967 UNI 23, Augustana 10 1968 Morningside 14, UNI 13 1969 UNI 14, South Dakota 2 1970 Morningside 19, UNI 7 1971 North Dakota 23, UNI 10 1972 UNI 27, Morningside 13 1973 South Dakota 19, UNI 7 1974 UNI 41, Drake 17 1975 UNI 20, Augustana 14 1976 UNI 37, Morningside 7 1977 Augustana 35, UNI 27 1978 Western Illinois 21, UNI 7 1979 UNI 20, Akron 17 1980 UNI 41, Southwest Missouri State 0 1981 Northern Michigan 17, UNI 13 1982 Idaho 38, UNI 13 1983 UNI 41, Wisconsin-La Crosse 0 1984 UNI 24, Southwest Missouri State 10 1985 UNI 24, Indiana State 7 1986 UNI 45, Southwest Missouri State 3 1987 Montana 33, UNI 16 1988 Western Illinois 28, UNI 27 1989 UNI 39, Ferris State 3 1990 UNI 31, Illinois State 0 1991 UNI 56, Morgan State 6 1992 UNI 41, Illinois State 14 1993 UNI 17, Indiana State 10 1994 McNeese State 34, UNI 24 1995 UNI 17, Eastern Illinois 7 UNI 47, Illinois State 10 1996 1997 UNI 35, Youngstown State 32 1998 UNI 31, Cal Poly 7 1999 UNI 42, Cal Poly 21 2000 UNI 34, Illinois State 28 2001 UNI 19, Southern Illinois 14 2002 Western Kentucky 31, UNI 12



# 2003 NCAA 1-AA PLAYOFF NFORMATION

First Rounds	November 29, 2003			
(Campus Sites)				
Quarterfinals	December 6, 2003			
(Campus Sites)				
Semifinals	December 13, 2003			
(Campus Sites)				
Championship	December 19, 2003			
Max Finley Stadium, Chattanooga, TN				
Host: University of Tennessee at Chattanooga				

# PAST 1-AA CHAMPIONS GAMES AND RESULTS

2002	Western Kentucky 34, McNeese State 14 Chattanooga, TN
2001	Montana 13, Furman 6 Chattanooga, TN
2000	Georgia Southern 27, Montana 25 Chattanooga, TN
1999	Georgia Southern 59, Youngstown State 24 Chattanooga, TN
1998	Massachusetts 55, Georgia Southern 43 Chattanooga, TN
1997	Youngstown State 10, McNeese State 9 Chattanooga, TN
1996	Marshall 49, Montana 29 Huntington, WV
1995	Montana 22, Marshall 20 Huntington, WV
1994	Youngstown State 28, Boise State 14 Huntington, WV
1993	Youngstown State 17, Marshall 5 Huntington, WV
1992	Marshall 31, Youngstown State 28 Huntington, WV
1991	Youngstown State 25, Marshall 17 Statesboro, GA
1990	Georgia Southern 36, Nevada 13 Statesboro, GA
1989	Georgia Southern 37, Stephen F. Austin 34 Statesboro, GA
1988	Furman 17, Georgia Southern 12 Pocatello, ID
1987	Northeast Louisiana 43, Marshall 42 Pocatello, ID
1986	Georgia Southern 48, Arkansas State 21
1985	Tacoma, WA Georgia Southern 44, Furman 42
1984	Tacoma, WA Montana State 19, Louisiana Tech 6
1983	Charleston, SC Southern Illinois 43, Western Carolina 7

- 1982 Eastern Kentucky 17, Delaware 14 Wichita Falls, TX
- 1981 Idaho State 34, Eastern Kentucky 23 Wichita Falls, TX
- 1980 Boise State 31, Eastern Kentucky 29 Sacramento, CA
- 1979 Eastern Kentucky 30, Lehigh 7 Orlando, FL
- 1978 Florida A&M 35, Massachusetts 28 Wichita Falls, TX

# TEAM-BY-TEAM PLAYOFF APPEARANCES

Team (Appearances-Last)	Record
Akron (1-1985)	0-1
Alcorn State (3-1994)	0-3
Appalachian State (12-2002)	8-12
Arkansas State (4-1987)	6-4
Bethune-Cookman (1-2002)	0-1
Boise State (5-1994)	8-4
Boston University (5-1994)	2-5
Central Florida (2-1993(	2-2
Chattanooga (1-1984)	0-1
The Citadel (3-1992(	1-3
Colgate (5-1999)	1-5
Delaware (11-2000)	11-11
East Tennessee State (1-1996)	1-1
Eastern Illinois (9-2002)	3-9
Eastern Kentucky (17-1997)	16-15
Eastern Washington (3-1997)	3-3
Florida A&M (7-2001)	5-6
Fordham (1-2002)	1-1
Furman (12-2002)	14-11
Georgia Southern (14-2002)	38-8
Grambling (3-1989)	0-3
Hampton (2-1998)	0-2
Hofstra (5-2001)	2-5
Holy Cross (1-1983)	0-1
Howard (1-1993(	0-1
Idaho (11-1995)	6-11
Idaho State (2-1983)	3-1
Illinois State (2-1999)	2-2
Indiana State (2-1984)	1-2
Jackson State (12-1997) James Madison (5-1999)	0-12
Lehigh (6-2001)	2-5 4-6
Louisiana Tech (2-1984)	4-0 4-2
Maine (4-2002)	2-4
Marshall (8-1996)	23-6
Massachusetts (5-1999)	6-4
McNeese State (10-2002)	11-10
Middle Tennessee State (7-1994)	6-7
Mississippi Valley State (1-1984)	0-1
Montana (13-2002)	19-11
Montana State (2-2002)	3-1

# 2003 Playoffs

Murray State (5-2002) Nevada (7-1991) New Hampshire (2-1994) Nicholls State (2-1996) North Carolina A&T (3-1999) North Texas (4-1994) Northeast Louisiana (4-1993) Northeast Louisiana (4-1993) Northeastern (1-2002) Northern Arizona (3-2001) Northern Iowa (10-2001) Northern Iowa (10-2001) Northwestern State (5-2002) Portland State (1-2000) Rhode Island (3-1985) Richmond (4-2000) Samford (2-1992( Sam Houston State (3-2001) South Carolina State (2-1982) Southern Illinois (1-1983) Southwest Missouri State (2-1990) Stephen F. Austin (4-1995) Tennessee State (5-1999) Troy State (7-2000) Villanova (6-2002) Weber State (2-1991) Western Carolina (1-1983) Western Kentucky (6-2002) Willian & Mary (6-2001)	6-4 2-5 5-7 3-6 1-2 3-1 4-7 7-5
William & Mary (6-2001) Youngstown State (10-2000)	2-6 23-6



Charleston, SC

# off/Bowl

# INDIVIDUAL

#### Rushing

Game: 77, Adam Benge (vs. Eastern Illinois), 2001 Longest Run: 68, Sylvester Brown (vs. Montana), 1994

#### Passing

Attempted: 62, Mike Smith (vs. Northeast Louisiana), 1987

- Completed: 37, Mike Smith (vs. Northeast Louisiana). 1987
- Intercepted: 6, Jay Johnson (vs. Boise State), 1990 Yardage: 418, Mike Smith (vs. Northeast Louisiana), 1987
- TDs: 6, Mike Smith (vs. Northeast Louisiana), 1987 Longest Completion: 78, Mike Smith (vs. Arkansas State), 1987
- Longest Scoring: 78, Mike Smith (vs. Arkansas State), 1987

#### Receiving

- Caught: 12, Wes Anderson (vs. Northeast Louisiana), 1987
- Longest: 78, Wes Anderson (vs. Arkansas State), 1987
- Longest TD: 78, Wes Anderson (vs. Arkansas State), 1987
- Most Yardage: 143, Scott Francke (vs. Georgia Southern), 1985
- TD Catches: 3, Sherrod Howard (vs. Northeast Louisiana), 1987; Alonzo Clayton (vs. Murray State), 1995

#### Scoring

- TDs: 4, Adam Benge (vs. Eastern Illinois), 2001 PAT Attempts: 6, Mackenzie Hoambrecker (vs. Eastern
- Illinois, Maine), 2001 PATs Made: 6, Mackenzie Hoambrecker (vs. Maine), 2001

# **Total Offense**

Yards: 410, Mike Smith (vs. Northeast Louisiana), 1987

#### Miscellaneous

- Longest KO Return: 97, Tyree Talton (vs. Eastern Illinois), 1996
- Longest Punt Return: 58, Alonzo Clayton (vs. Marshall), 1996
- Passes Intercepted: 2, Bruce Montgomery (Pecan Bowl), 1964; Todd Harrington (vs. Boston University), 1993
- Longest Interception Return: 47, Ken Harris (vs. Maine), 2001

# TEAM

#### Rushing

No.: 71 (Pecan Bowl), 1964 Yards: 266 (vs. Weber State), 1991

#### Passing

Attempts: 62 (vs. Northeast Louisiana), 1987 Completions: 37 (vs. Northeast Louisiana), 1987 Interceptions: 6 (vs. Boise State), 1990 Yards: 418 (vs. Northeast Louisiana), 1987 TDs: 6 (vs. Northeast Louisiana), 1987

#### **Total Offense**

Plays: 107 (vs. Northeast Louisiana), 1987 Yards: 552 (vs. Georgia Southern), 1985

# **DEFENSIVE RECORDS**

#### **Rushing by an Opponent**

Plays: 60 (Eastern Illinois), 1996 Yards: 415 (Georgia Southern), 1985 TDs: 5 (Montana), 2001 Longest TD: 70 (Georgia Southern), 1985

#### Passing by an Opponent

Attempts: 51 (Montana), 1994; (Murray State), 1995 Completions: 38 (Montana), 1994 Interceptions: 4 (McNeese State), 1992 Yards: 436 (Montana), 1994 TDs: 5 (William & Mary), 1996; (Eastern Illinois), 2001 Longest TD: 80 (Pecan Bowl), 1964

#### **Total Offense**

Plays: 91 (Murray State), 1995 Yards: 590 (Murray State), 1995

#### Rushing — Least Against UNI

Plavs: 23 (Eastern Washington), 1985 Yards: 18 (Montana), 1994

#### Passing — Least Against UNI

Attempts: 6 (Georgia Southern), 1985 Completions: 2 (Georgia Southern), 1985 Interceptions: 0 (Several) TDs: 0 (Several)

#### Total Offense — Least Against UNI

Plays: 50 (Pecan Bowl), 1964 Yards: 164 (Western Kentucky), 1975

#### Scoring

Most Points: 44 (Northeast Louisiana), 1987 Least Points: 7 (McNeese State), 1992

# TOP 1-AA ALL-TIME WON-LOST RECORDS BY VICTORIES

(Includes records as a senior college only, minimum 20 seasons of competition. Bowl and playoff games are included.)

Team	Wins	Team	Wins
Yale	815	Grambling	451
Pennsylvania	758	Montana	450
Harvard	750	New Hampsh	nire
Princeton	749		448
Fordham	706	Maine	447
Dartmouth	630	Georgetown	446
Lafayette	599	Western Illin	ois
Cornell	591		445
Lehigh	584	Howard	439
Delaware	583	VMI	437
Dayton	554	Richmond	435
Holy Cross	552	Elon	433
Colgate	537	Southwest Te	exas St.
UNI	536		433
Bucknell	531	Citadel	422
Brown	530	Eastern Illino	is
Butler	511		421
Villanova	508	Idaho State	420
Drake	506	Murray State	
Furman	502	South Carolin	na
Florida A&M	497	State	414
Southern	488	Eastern	
William & Ma	ary	Washington	411
	488	Wofford	409
Eastern Kentu	,	SW Missouri	State
	486		406
Massachuset	ts	North Carolin	
- 10 m	486	100 million	405
Tennessee St		Alabama Sta	
	471		400
Western Kent	,	Illinois State	
	471	Samford	396
Hampton	468	Montana Sta	
Appalachian 3			388
	465	Alcorn State	
Northwestern		SE Missouri	
01	458		383
Chattanooga	453		



(x-Statistic Unavailable)



**CARL BOYD** 

Carl Boyd rushed for 203 yards vs. Delaware State in 1985 and had two 1,000-yard rushing seasons.

#### **RUSHING (1949-2002)**

YEAR	PLAYER	ATT.	YDS.	AVG.	TD
2002	Adam Benge	271	1133	4.2	6
2001	Adam Benge	241	1383	5.7	16
2000	Michael Gerrell	162	611	3.8	13
1999	Adam Benge	166	778	4.7	9
1998	Steve Jenkins	174	829	4.8	6
1997	Terry Hollimon	200	864	4.3	10
1996	Jeff Stovall	258	1105	4.3	15
1995	Jeff Stovall	173	716	4.1	7
1994	Jeff Stovall	176	823	4.7	8
1993	Jeff Stovall	266	1191	4.5	16
1992	Tank Corner	240	903	3.8	6
1991	Tank Corner	172	873	5.1	5
1990	Mike Schulte	151	642	4.3	0
1989	Steve Hougom	152	618	4.1	4
1988	Woody Wright	159	599	3.8	4
1987	Carl Boyd	253	1223	4.8	12
1986	Errol Peebles	147	747	5.1	6
1985	Carl Boyd	288	1258	4.4	17
1984	Steve Harris	275	1131	4.1	9
1983	Chris Miliner	134	530	4.0	7
1982	Chris Miliner	115	455	4.0	3
1981	Davey Lewis	176	654	3.7	5
1980	Chris Miliner	163	899	5.5	5
1979	Kelly Ellis	228	1093	4.8	3
1978	Kelly Ellis	189	742	3.9	4
1977	Kelly Ellis	157	853	5.4	10
1976	Neal Moses	167	1010	6.0	6
1975	Tom Scalissi	241	1104	4.6	6
1974	Pat Batten	184	1013	5.5	12
1973	Pat Batten	133	645	4.9	0
1972	Scott Swartzendruber	144	547	3.8	7

ALL-TIME RUSHING LEADERS			1,000-YARD RUSHERS (Since 1949.			
Game			Includes playoff games)			
1. Kelly Ellis vs. Western Illinois,	1979	382	Season			
2. Steve Harris vs. NW Missouri St.,	1984	275	1. 1,383, Adam Benge (2001)			
3. Tank Corner vs. Southern Illinois,	1992	254	2. 1,258, Carl Boyd (1985)			
4. Randy Schultz vs. South Dakota St.,	1963	253	3. 1,223, Carl Boyd (1987)			
5. Jeff Stovall vs. Southern Illinois,	1996	248	4. 1,191, Jeff Stovall (1993)			
6. Chris Miliner vs. Evansville,	1980	221	5. 1,131, Steve Harris (1984)			
7. Wes Anderson vs. Wayne State,	1988	219	6. 1,105, Jeff Stovall (1996			
8. Dan Boals vs. North Dakota,	1961	208	7. 1,104, Tom Scalissi (1975)			
9. Chris Miliner vs. Arkansas Tech,	1980	205	8. 1,093, Kelly Ellis (1979)			
10. Carl Boyd vs. Delaware State,	1985	203	9. 1,072, Randy Schultz (1964)			
11. Carl Boyd vs. Eastern Illinois,	1987	195	10. 1,039, Dan Boals (1962)			
			11. 1,013, Pat Batten (1974)			
			12. 1,010, Neal Moses (1976)			
			13. 1,003, Dan Boals (1961)			

1971	Jerry Roling	160	388	2.2	5
1970	Roger Jones	127	404	3.2	5
1969	Roger Jones	160	676	4.2	5
1968	Dennis Kettner	186	826	4.4	8
1967	Ralph Thomsen	186	776	4.1	8
1966	Terry Fox	140	620	4.4	Х
1965	Randy Schultz	210	909	4.3	Х
1964	Randy Schultz	236	1072	4.5	Х
1963	Randy Schultz	142	827	5.8	Х
1962	Dan Boals	182	1039	5.7	Х
1961	Dan Boals	162	1003	6.2	Х
1960	Warren Hansen	124	602	4.9	Х
1959	Max Huffman	93	489	5.3	Х
1958	Max Huffman	66	400	6.1	Х
1957	Lew Roberts	96	514	5.4	Х
1956	Ron Brinkley	129	626	4.8	Х
1955	Larry Bitcon	138	639	4.6	Х
1954	Larry Bitcon	65	301	4.6	Х
1953	Arthur Landau	157	676	4.3	Х
1951	Leland Crew	71	418	5.9	Х
1950	Bud Fisher	132	873	6.6	Х
1949	<b>Bud Rainbow</b>	99	361	3.7	Х



#### JAY JOHNSON

Jay Johnson carried UNI to the 1990, '91 and '92 playoffs.

#### PASSING (1949-2002)

YEAR	PLAYER	ATT.	COM.	YDS.	INT.	TD
2002	Tom Petrie	210	108	1363	8	6
2001	Tom Petrie	209	107	1330	12	7
2000	Ryan Helming	380	219	3145	9	30
1999	Ryan Helming	403	253	3469	14	31
1998	Ryan Helming	310	190	2475	6	16
1997	Shane Fortney	349	180	2558	12	16
1996	Steve Beard	360	197	3433	12	26
1995	Chris Berg	258	146	2751	8	23
1994	Brett O'Donnell	325	177	2417	12	12
1993	Kurt Warner	296	173	2747	14	17
1992	Jay Johnson	336	175	2937	14	23
1991	Jay Johnson	290	159	2399	7	20
1990	Jay Johnson	320	163	2929	13	15
1989	Ken Macklin	255	139	2046	15	15
1988	Ken Macklin	217	116	1415	11	5
1987	Mike Smith	386	228	2859	15	23
1986	Mike Smith	303	190	3125	16	27
1985	Mike Smith	358	205	2894	15	18
1984	Larry Miller	276	147	1988	12	18
1983	Larry Miller	287	145	1862	15	10
1982	Larry Miller	257	142	1767	9	12
1981	Steve Sandon	367	219	2700	26	24
1980	Steve Sandon	334	186	2761	19	22
1979	Steve Sandon	168	79	797	13	2
1978	Terry Allen	211	79	1113	18	12
1977	Terry Allen	115	50	970	7	5

# Annual Leaders

18.5

15.5

33.0

14.5

29.0

# Annual Leaders

1976	Terry Allen	188	83	1119	12	8	1983	James Hutchings	43	580	13.5
1975	Bill Salmon	236	111	1773	12	18	1982	Darryl Goree	25	478	19.1
1974	Bill Salmon	180	80	1699	9	11	1981	Ken Harvey	78	1161	14.9
1973	Bill Salmon	140	50	963	14	5	1980	Ken Harvey	51	935	18.3
1972	Jim O'Donnell	84	32	460	10	4	1979	Kenny McNeail	29	330	11.4
1971	Al Wichtendahl	175	66	774	8	5	1978	Ron Hadley	25	358	14.3
1970	Gary Weber	113	41	578	11	3	1977	Mark Hendrickson	22	334	15.2
1969	Bill Raun	290	128	1818	23	10	1976	Rick Ver Huel	34	459	13.5
1968	Phil Schooley	301	148	1745	12	12	1975	Dave Schooley	43	814	18.9
1967	Phil Schooley	261	112	1193	11	5	1974	Dave Schooley	35	892	15.5
1966	Ed Mulholland	115	47	537	6	1	1973	Dave Schooley	22	483	22.0
1965	Dick Olin	108	45	705	8	6	1972	Bruce Dinnebier	12	186	15.5
1964	<b>Rich Oliphant</b>	91	59	893	5	6	1971	Larry Skartvedt	35	469	13.4
1963	<b>Rich Oliphant</b>	60	28	302	1	3	1970	Larry Skartvedt	30	488	16.3
	Dick Lange	66	25	315	7	0	1969	Randy Ruisch	39	455	11.4
1962	Dave Cox	83	43	464	7	4	1968	Marv Johnson	48	586	12.2
1961	Dave Cox	99	47	738	7	14	1967	Marv Johnson	32	403	12.5
1960	Jerry Morgan	160	72	1130	5	10	1966	Terry Fox	30	439	14.6
1959	Jerry Morgan	41	15	273	6	2	1965	Ted McPherson	16	228	14.2
	Jim Damron	50	16	240	7	1	1964	Del Hammond	17	242	14.2
1958	Jim Damron	116	45	663	5	5	1963	Larry Thompson	22	221	10.0
1957	Tom Murphy	30	14	232	2	2	1962	Larry Thompson	13	142	10.9
1956	Ron Brinkley	70	30	400	5	6	1961	Howard Becker	16	299	18.6
1955	Ollie Isaak	86	39	632	2	7	1960	John Raffensperger	23	378	16.4
1954	Ralph Capitani	173	81	1358	12	10	1959	Greg Bice	7	135	19.2
1953	Ralph Capitani	208	97	1444	15	13		Dean Hartman	7	122	17.4
1951	<b>Bud Rainbow</b>	35	13	316	9	1	1958	Bobby Hahn	18	202	11.2
1950	<b>Bud Rainbow</b>	75	34	507	10	2	1957	Lew Roberts	5	132	26.4
1949	<b>Bud Rainbow</b>	39	18	352	2	3	1956	Larry Sabus	7	80	11.4
							1955	Dick Beetsch	15	342	22.8



#### WES ANDERSON

Wes Anderson was the Panthers' leading receiver in 1987.

#### **RECEIVING (BY RECEPTIONS) (1949-2002)**

YEAR	PLAYER	NO.	YDS.	AVG.	TD
2002	Marlus Mays	54	992	18.4	5
2001	Jake Soliday	56	907	16.2	8
2000	Eddie Berlin	74	1195	16.2	16
1999	Mike Furrey	74	1179	15.9	10
1998	Mike Furrey	86	1074	12.5	10
1997	Mike Furrey	82	1291	15.7	7
1996	Dedric Ward	70	1556	22.2	17
1995	Dedric Ward	50	1283	25.7	15
1994	Dedric Ward	60	1083	18.1	9
1993	Tim Mosley	47	956	20.3	9
1992	Chris Nuss	44	547	12.4	5
1991	Mike Schulte	35	333	9.5	3
1990	Chris Nuss	31	502	16.2	2
1989	Milo Popovic	36	526	14.6	9
1988	Woody Wright	40	447	11.2	3
1987	Wes Anderson	71	791	11.1	5
1986	Carl Boyd	52	893	17.2	5
1985	Scott Francke	50	810	16.2	5
1984	Martin Bruder	41	662	16.1	6



#### MARK FULLBRIGHT

Mark Fullbright led the Panthers in scoring in 1979, scoring 50 points.

#### SCORING (1949-2002)

Dick Beetsch

Dick Beetsch

Leland Crew

Don Prior

Stan Brown

YEAR	PLAYER	TD	PAT	FG	PTS.
2002	Mackenzie				
	Hoambrecker	0	18	25	93
2001	Adam Benge	16	1	0	98
2000	Eddie Berlin	16	0	0	96
1999	Brian Stegall	0	46	10	76
1998	Mike Furrey	10	0	0	60
1997	Terry Hollimon	10	0	0	60
1996	Dedric Ward	19	0	0	114
1995	Dedric Ward	15	0	0	90
1994	Matt Waller	0	24	17	75
1993	Jeff Stovall	17	0	0	102
1992	Scott Obermeier	0	43	18	97
1991	Brian Mitchell	0	46	22	112

# Annual Leaders

1990 1989	Brian Mitchell Brian Mitchell	0 0	31 30	27 14	112 72
1988	Doug Jackson	0	31	9	58
1987	Carl Boyd	18	0	0	108
1986	Brian Baker	10	2	0	62
1985	Carl Boyd	19	2	0	116
1984	Mike Molstead	0	36	17	87
1983	Mike Molstead	0	17	15	62
1982	Steve Schonert	0	39	13	78
1981	Ken Harvey	15	2	0	92
1980	Steve Schonert	0	39	13	78
1979	Mark Fullbright	8	2	0	50
1978	Terry Allen	10	0	0	60
1977	Kelly Ellis	10	0	0	60
1976	Terry Allen	14	0	0	84
1975	Dave Schooley	11	2	0	68
1974	Pat Batten	12	0	0	72
1973	Dave Hodam	6	0	0	36
1972	Scott Swartzendruber	7	2	0	44
1971	Jerry Roling	5	0	0	30
1970	Gene Dietrich	0	10	7	31
1969	Gene Dietrich	0	22	6	40
1968	Dennis Kettner	8	2	0	50
1967	Ralph Thomsen	8	0	0	48
1966	Terry Fox	5	0	0	30
1965	Randy Schultz	10	0	0	60
1964	Bruce Montgomery	13	0	0	78
1963	Larry Thompson	7	12	2	60
1962	Dan Boals	12	18	0	90
1961	Dan Boals	10	19	0	79
1960	Warren Hansen	8	0	0	48
1959	Allee Nowden	5	2	0	32
1958	Max Huffman	5	10	0	40
1957	Lew Roberts	8	0	0	48
1956	Pat Halligan	7	0	0	42
1955	Larry Bitcon	12	0	0	72
1954	Dick Beetsch	11	0	0	66
1953	Arthur Landau	14	0	0	84
1951	Pat Halligan	6	0	0	36
1950	Bud Rainbow	9	0	0	54
1949	Paul DeVan	7	0	0	42
			0	0	14



#### **BRIAN MITCHELL**

Kicker Brian Mitchell still holds several national and school records for his kicking skills.

# KICK SCORING (1949-2002)

YEAR	PLAYER	PAT	FG	PTS
2002	Mackenzie	40.40	05.00	
0004	Hoambrecker	18-19	25-28	93
2001	Mackenzie			
	Hoambrecker	41-43	18-25	95
2000	Mackenzie			
	Hoambrecker	44-49	13-22	83
1999	Brian Stegall	46-52	10-14	76
1998	Julio Guzman	32-34	8-13	56
1997	Julio Guzman	25-34	9-15	52
1996	Matt Waller	50-53	17-24	101
1995	Matt Waller	30-34	10-20	60
1994	Matt Waller	24-26	17-27	75
1993	Scott Obermeier	35-39	12-21	71
1992	Scott Obermeier	43-44	18-23	97
1991	Brian Mitchell	46-46	22-28	112
1990	Brian Mitchell	31-31	27-28	112
1989	Brian Mitchell	30-30	14-19	72
1988	Doug Jackson	31-32	9-13	58
1987	Kevin Mote	30-31	6-8	48
1986	Kevin Mote	22-25	7-12	43
1985	Mike Angell	29-33	15-22	74
1984	Mike Molstead	36-38	17-30	87
1983	Mike Molstead	17-22	15-21	62
1982	Steve Schonert	19-20	7-14	40
1981	Steve Schonert	29-32	6-13	47
1980	Steve Schonert	39-40	13-20	78
1979	Terry Lang	17-18	7-8	38
1978	Terry Lang	17-18	7-8	38
1977	Mark Whitver	21-24	3-4	30
1976	Mark Whitver	26-31	6-8	44
1975	Jim Fransen	33-35	3-6	42
1974	Kriss Smith	30-34	2-8	36
1973	Kriss Smith	15-16	5-11	30
1972	Herb McNeil	9-10	0-2	9
1971	Gene Dietrich	10-10	4-15	22
1970	Gene Dietrich	10-12	7-10	31
1969	Gene Dietrich	22-X	6-12	40
1968	Dick Klaudt	22-X	1-X	25
1967	Bill Kovacevich	12-X	6-X	30
1966	Jerry Malloy	5-X	4-X	17
1965	Doug Korver	20-23	0-0	20
1964	Sid Sickles	15-X	1-X	18
1963	Larry Thompson	10-X	2-X	16
1962	Dan Boals	18-X	0-0	18
1961	Dan Boals	19-X	0	19
1960	Jerry Morgan	17-X	0	17
1955	Frank Sovich	18-33	0	18
1954	Larry Bitcon	12-21	0	12
1953	James Wachenheim	22-X	0	22

92

# Annual Leaders

1951	James Wachenheim	18-26	0	18
1950	Don Prior	11-X	0	11
1949	Dick Skain	20-X	0	20



#### KURT WARNER

Kurt Warner has gone on to twice being named the NFL's Offensive Most Valuable Player.

#### **TOTAL OFFENSE (1949-2002)**

YE/		YER Petrie	<b>PLAYS</b> 298	<b>RUSH</b> 322	<b>PASS</b> 1363	<b>TOTAL</b> 1685	1
2002		Petrie	293	232	1330	1562	
2000		Helming	429	113	3145	3258	F
1999		Helming	449	0	3469	3469	
1998		Helming	368	10	2475	2485	Y
1997		ne Fortney	411	97	2558	2655	2
1996		e Beard	409	-30	3433	3403	2
1995		s Berg	328	-231	2751	2520	2
1994		t O'Donnell	385	-68	2417	2349	1
1993		Warner	354	-144	2747	2603	1
1992		Johnson	406	-155	2937	2782	1
1991	/	Johnson	367	-16	2399	2383	1
1990	/	Johnson	390	-192	2929	2737	1
1989	,	Macklin	327	-218	2046	1828	1
1988		Macklin	286	33	1415	1448	1
1987		Smith	465	-104	2859	2755	1
1986		Smith	372	-11	3125	3114	19
1985		Smith	435	79	2894	2973	19
1984		Miller	337	-91	1988	1897	19
1983		Miller	361	-7	1862	1855	1
1982		Miller	324	-119	1767	1648	1
1981		e Sandon	426	-119	2700	2581	19
1980	Stev	e Sandon	388	-121	2761	2640	1
1979		Ellis	230	1093	23	1116	19
1978		Allen	351	226	1113	1339	19
1977	7 Terry	Allen	217	348	970	1318	19
1978	6 Terry	Allen	387	656	1119	1775	19
1975	5 Bill S	Salmon	401	335	1773	2108	19
1974	4 Bill S	Salmon	314	458	1699	2157	19
1973	Bill S	Salmon	312	224	963	1187	19
1972	2 Jim I	0'Donnell	187	265	460	725	19
1971	AIW	/ichtendahl	252	-5	774	669	19
1970	) Gary	Weber	180	-25	578	553	19
1969	Bill F	laun	327	-79	1818	1739	19
1968		Schooley	331	-123	1745	1622	19
1967		Schooley	306	-95	1193	1148	19
1966	5 Terry	Fox	151	620	92	712	19
1965	5 Rand	ly Schultz	210	909	0	909	19
1964		ly Schultz	236	1072	0	1072	19
1963		ly Schultz	142	827	0	827	19
1962	Barr	Boals	182	1039	0	1039	19
1961	Dun	Boals	162	1003	0	1003	19
1960	/	/ Morgan	221	76	1130	1206	19
1959	9 Max	Huffman	96	489	30	519	19

1958	Jim Damron	171	61	663	724
1957	Tom Murphy	149	422	232	654
1956	Ron Brinkley	199	626	400	1026
1955	Larry Bitcon	138	639	0	639
1954	Ralph Capitani	252	210	1358	1568
1953	Ralph Capitani	317	311	1444	1755
1951	John Beach	104	387	148	535
1950	Bud Fisher	133	873	21	894
1949	<b>Bud Rainbow</b>	138	361	352	713



#### TIM MOSLEY

Tim Mosley still holds the school record for longest punt, 76 yards.

#### PUNTING (1949-2002)

YEAR	PLAYER	NO.	YDS.	AVG.
2002	Derrick Frost	49	2137	43.6
2001	Derrick Frost	62	2457	39.6
2000	Derrick Frost	48	1883	39.2
1999	Matt Malausky	41	1645	40.1
1998	Randy Hall	62	2419	39.0
1997	Randy Hall	55	1993	36.2
1996	Justin Urbanek	52	2002	38.5
1995	Justin Urbanek	63	2465	39.1
1994	Ryan Elsbernd	59	2331	39.5
1993	Tim Mosley	35	1489	42.5
1992	Tim Mosley	78	3322	42.6
1991	Tim Mosley	63	2474	39.3
1990	Dan Rush	67	2673	39.9
1989	Dan Rush	69	2615	37.9
1988	Doug Jackson	35	1442	41.2
1987	Doug Jackson	30	1171	39.0
1986	Clay Netusil	47	2026	43.1
1985	Clay Netusil	67	2752	41.1
1984	Clay Netusil	54	2264	41.9
1983	Mike Johnson	54	2328	43.1
1982	Mike Johnson	79	3000	38.0
1981	Mike Johnson	65	2475	38.1
1980	Brad Zumbach	43	1730	40.2
1979	Kevin Thorp	65	2346	36.1
1978	Mark Whitver	70	2759	39.4
1977	Mark Whitver	41	1539	37.5
1976	Mark Whitver	59	2383	40.4
1975	Jim Fransen	62	2394	38.6
1974	Jim Fransen	45	1682	37.4
1973	Jim Fransen	64	2517	39.3
1972	Mike Butler	69	2810	40.7
1971	Mike Butler	72	2556	35.5
1970	Mike Butler	65	2562	39.4
1969	Mike Butler	58	2290	39.5
1968	Bob Livingston	66	2345	35.5
1967	Dick Miller	60	2265	37.7
1966	Dick Miller	49	1916	39.0
1965	Steve Wedgbury	50	1609	32.1
1964	Chuck Nolting	23	677	29.4
	0			

# Annual Leaders

1962	Dave Cox	41	1353	33.0
1961	Dave Cox	36	1384	38.4
1960	Dave Cox	28	1069	38.2
1959	Jim Damron	23	767	33.4
1958	Jim Damron	34	1172	34.5
1957	Ron Sturch	20	773	38.6
1956	Frank Sovich	19	582	30.6
1955	Larry Bitcon	34	1183	34.8
1954	Ralph Capitani	24	711	29.6
1953	Ralph Capitani	28	862	30.8
1951	Bud Rowray	39	1263	32.4
1950	Jim Miller	38	1395	36.7
1949	Bob Lee	38	1201	31.6



#### DAVE HODAM

Dave Hodam averaged 23.4 yards on 16 kickoff returns in 1970.

# KICKOFF RETURNS (BY YARDS) (1950-2002)

YEAR	PLAYER	NO.	YDS.	AVG.	TD
2002	Ben Sanderson	22	502	22.8	0
2001	Adam Benge	25	588	23.5	0
2000	David Gunn	24	606	25.3	0
1999	Jerome Peterson	17	422	24.8	0
1998	Tyree Talton	22	605	27.5	0
1997	Tyree Talton	25	604	24.2	0
1996	Tyree Talton	27	927	34.3	3
1995	Anthony Taylor	18	455	25.3	0
1994	Anthony Taylor	11	271	24.6	0
1993	Jason McCleary	22	568	25.8	0
1992	Kenny Shedd	16	389	24.3	0
1991	Kenny Shedd	20	481	24.1	0
1990	Kenny Shedd	25	652	26.1	0
1989	Milo Popovic	28	604	21.6	0
1988	Wes Anderson	35	835	23.9	1
1987	Eric White	16	333	20.8	0
1986	Kevin Anderson	24	605	25.2	1
1985	Scott Owens	15	324	21.6	0
1984	Scott Owens	12	244	20.3	0
1983	Mario Sanders	8	193	24.1	0
1982	Steve Harris	17	312	18.4	0
1981	Craig Nordlie	26	569	21.9	1
1980	Craig Nordlie	13	280	21.5	0
1979	Kenny McNeail	16	311	17.9	0
1978	Kelly Ellis	21	427	20.3	0
1977	Kelly Ellis	31	505	16.3	0
1976	Marty Burroughs	11	228	20.7	0
1975	Joe Manigault	12	278	23.1	0
1974	Dave Schooley	20	422	21.1	0
1973	Dave Hodam	10	184	18.4	0
1972	Mike Woodley	13	256	19.7	0
1971	Mike Woodley	11	205	18.6	0
1970	Dave Hodam	16	375	23.4	0
1969	<b>Clarence Rivers</b>	22	395	17.9	0

1968	Tom Pinkham	14	216	15.4	Х
1967	Bill Smith	16	357	22.3	0
1966	Lon Scriven	24	408	17.0	Х
1965	Terry Fox	12	250	20.8	Х
1964	Ron Franz	7	176	25.1	Х
1963	Bruce Montgomery	8	250	31.2	Х
1962	Larry Thompson	10	170	17.0	Х
1961	Larry Thompson	14	210	15.0	Х
1960	Dan Boals	13	198	15.2	Х
1959	Max Huffman	11	162	14.7	Х
1958	Bobby Hahn	13	360	27.7	0
1957	Lew Roberts	11	265	24.0	1
1956	Ron Brinkley	10	264	26.4	0
1954	Larry Bitcon	11	249	22.6	Х
1953	Larry Bitcon	12	246	20.5	Х
1950	Bud Fisher	17	308	18.1	Х



#### **MILO POPOVIC**

Milo Popovic returned a school-record 131 yards on punts in 1988.

#### PUNT RETURNS (BY YARDS) (1950-2002)

YEAR	PLAYER	NO.	YDS.	AVG.	TD
2002	Ben Sanderson	40	418	10.5	1
2001	Jake Soliday	27	355	13.2	2
2000	David Gunn	26	218	8.4	0
1999	Mike Furrey	23	287	12.5	1
1998	Mike Furrey	20	199	10.0	0
1997	Mike Furrey	9	146	16.2	0
1996	Dedric Ward	15	166	11.1	2
1995	Anthony Taylor	20	98	4.9	0
1994	Jason McCleary	15	129	8.6	0
1993	Jason McCleary	20	234	11.7	1
1992	Kenny Shedd	36	508	14.1	4
1991	Kenny Shedd	30	310	10.3	2
1990	Kenny Shedd	26	300	11.5	1
1989	Milo Popovic	38	525	13.8	2
1988	Milo Popovic	22	265	12.1	0
1987	Wes Anderson	30	264	8.8	0
1986	Chris Klieman	20	128	6.4	0
1985	Joe Fuller	22	211	9.6	0
1984	Joe Fuller	27	346	12.8	1
1983	Joe Fuller	22	344	15.6	1
1982	Craig Nordlie	17	119	7.0	0
1981	Craig Nordlie	22	130	5.9	0
1980	Kenny McNeail	32	146	4.6	0
1979	Kenny McNeail	22	237	10.8	1
1978	Mark Hendrickson	23	106	4.6	0
1977	Mark Hendrickson	14	78	5.5	0
1976	Mark Hendrickson	14	87	6.2	0
	Marty Burroughs	11	87	7.8	0
1975	Joe Manigault	10	66	6.6	0
1974	Jim Thomas	8	48	6.0	0
1973	Mike Woodley	17	96	5.6	0

# Annual Leaders

1972	Mike Woodley	10	172	17.2	0
1971	Mike Woodley	14	142	10.1	0
1970	Larry Skartvedt	8	75	9.4	0
1969	Clarence Rivers	23	177	7.6	0
1968	Tom Pinkham	29	152	5.2	Х
1967	Bill Smith	22	240	10.9	1
1966	Lon Scriven	17	114	6.7	Х
1965	Randy Schultz	10	87	8.7	Х
1964	Rod Franz	18	205	11.3	Х
1963	Bruce Montgomery	9	49	5.4	Х
	Larry Thompson	14	49	3.4	Х
1958	Bobby Hahn	4	157	39.3	1
1957	Max Huffman	5	82	16.4	1
1956	Ron Brinkley	6	60	10.0	0
1954	Larry Bitcon	17	115	6.7	Х
1953	Larry Bitcon	17	175	10.3	Х
1950	Dick Eisenlauer	6	83	13.8	Х



#### MARKEL ODEN

Markel Oden shared honors with three interception returns in 1982.

#### INTERCEPTION RETURNS (BY NO.) (1950-2002)

YEAR	PLAYER	NO.	YDS.	AVG.	TD
2002	Benny Sapp	4	42	10.5	0
	Justin Sandy	4	26	6.5	0
2001	Brent Browner	6	13	2.2	0
2000	Ryan Doak	7	212	30.3	1
1999	David Gunn	3	18	6.0	0
1998	Tyree Talton	2	21	10.5	0
1997	Tyree Talton	3	21	7.0	0
1996	Tyree Talton	9	182	20.2	1
1995	Tyree Talton	8	57	7.1	0
1994	Todd Harrington	4	95	23.8	0
	Jason McCleary	4	53	13.3	0
1993	Todd Harrington	4	2	0.5	0
1992	Willie Beamon	3	34	11.3	0
1991	Simon Nelson	3	23	7.7	0
	<b>Duane Peterson</b>	3	5	1.7	0
	Jason McCleary	3	43	14.3	0
1990	Willie Beamon	8	72	9.0	1
1989	Chris Klieman	6	98	16.3	1
1988	<b>Duane Petersen</b>	5	71	14.2	1
1987	Kevin Anderson	4	44	11.0	0
1986	Mark Hein	3	5	1.7	0
1985	Moses Aimable	5	130	26.0	1
1984	Mark Farley	5	55	11.0	0
	Joe Fuller	5	115	23.0	1
1983	Charles Jenkins	3	29	9.7	0
1982	Mark Wilson	3	31	10.3	0
	Markel Oden	3	40	13.3	0
1981	Don Stewart	7	58	8.3	0
1980	John Root	7	66	9.4	1

1979	Mike Smiley	5	104	34.7	1
1978	Kevin Coughlin	3	26	8.7	0
1977	Kevin Coughlin	3	38	12.6	0
	Randy Hoffa	3	30	10.0	0
1976	Nick Maragos	7	35	5.0	0
1975	Nick Maragos	7	59	8.4	1
1974	Jim Thomas	2	87	43.5	1
	Nick Maragos	2	82	41.0	1
	Doug Jones	2	20	10.0	0
1973	Mike Woodley	7	74	10.6	0
1972	Jerry Ward	5	73	14.6	1
	Mike Woodley	5	60	12.0	0
	Nelson Converse	5	43	8.6	0
1971	Mike Woodley	4	81	20.3	0
	Randy Junkman	4	0	0	0
1970	Mike Woodley	4	28	7.0	0
	Randy Junkman	4	28	7.0	0
1969	Jim Luhring	4	26	6.5	0
1968	Bob Livingston	4	57	14.2	0
1967	Bill Smith	8	101	12.6	0
1966	Bill Smith	7	98	14.0	Х
1965	Bill Strottman	2	45	22.5	1
	Lynn King	2	19	9.5	0
	Rick Price	2	9	4.5	0
1964	Bruce Montgomery	4	0	0	0
1963	Bruce Montgomery	4	45	11.3	Х
1962	Dan Boals	4	63	15.7	Х
1961	John Raffensperger	4	26	6.5	Х
1960	Jerry Morgan	6	81	13.5	0
1959	Jerry Morgan	4	31	7.8	Х
1958	Max Huffman	3	42	14.0	Х
1957	Tom Murphy	2	58	29.0	0
1954	Ollie Isaak	1	40	40.0	Х
1953	Bud Bitcon	3	60	20	1
1951	Mahlon Kaylor	1	71	71.0	Х
1950	Homer Bienfang	3	148	48.0	0



#### **KENNY SHEDD**

Kenny Shedd still holds the school record for career punt return yardage.

#### ALL-PURPOSE YARDS (BY YARDS) (1950-2002)

YEAR	PLAYER	RUSH	REC	PR	КО	TOTAL
2002	Ben Sanderson	4	411	418	502	1335
2001	Adam Benge	1383	44	0	588	2015
2000	Eddie Berlin	5	1195	0	5	1205
1999	Mike Furrey	93	1179	287	20	1579
1998	Mike Furrey	52	1074	199	0	1325
1997	Mike Furrey	7	1291	146	106	1550
1996	Dedric Ward	0	1556	166	54	1776
1995	Dedric Ward	0	1283	41	0	1324
1994	Dedric Ward	0	1083	75	0	1158
1993	Jeff Stovall	1191	236	0	0	1427
1992	Kenny Shedd	0	978	508	389	1875
1991	Kenny Shedd	-1	662	310	481	1452



1990 1989 1988 1987	Kenny Shedd Milo Popovic Wes Anderson Carl Boyd	11 17 484 1223	621 526 243 814	300 525 51 0	652 604 835 169	1584 1672 1613 2206
1986	Carl Boyd	715	893	0	0	1608
1985	Carl Boyd	1258	459	0	0	1717
1984	Steve Harris	1131	354	0	0	1485
1983	Chris Miliner	530	130	0	0	660
1982	Craig Nordlie	-8	339	119	269	719
1981	Ken Harvey	0	1161	0	0	1161
1980	Chris Miliner	899	162	0	0	1061
1979	Kelly Ellis	1093	49	9	251	1402
1978	Kelly Ellis	811	223	0	427	1461
1977	Kelly Ellis	853	214	0	505	1572
1976	Neal Moses	1010	34	0	0	1044
1975	Tom Scalissi	1104	84	0	24	1212
1974	Pat Batten	1013	104	0	0	1117
1973	Pat Batten	645	150	0	0	795
1972	Scott Swartzendruber	547	47	0	0	594
1971	Larry Skartvedt	9	469	1	67	546
1970	Dave Hodam	177	138	0	375	690
1969	Roger Jones	676	129	0	0	805
1968	Dennis Kettner	826	127	0	13	966
1967	Ralph Thomsen	776	143	0	0	919
1966	Terry Fox	620	439	2	95	1156
1965	Randy Schultz	909	55	87	178	1229
1964	Randy Schultz	1072	40	2	149	1263
1963	Randy Schultz	827	0	0	0	827
1962	Dan Boals	1039	40	Х	33	1112
1961	Howard Becker	610	299	Х	129	1038
1960	Warren Hansen	602	0	Х	0	602
1959	Max Huffman	489	0	Х	162	651
1958	Bobby Hahn	261	202	157	360	980
1957	Lew Roberts	514	132	28	265	939
1956	Ron Brinkey	626	0	60	264	950
1955	Larry Bitcon	639	95	0	0	734
1954	Larry Bitcon	301	319	115	249	984
1953	Larry Bitcon	555	227	175	246	1203
1951	Leland Crew	418	198	Х	82	698
1950	Bud Fisher	873	66	60	308	1307



#### WILLIAM FREENEY

Former all-American William Freeney had 15 solo tackles vs. Morgan State in 1991.

#### TACKLES (1975-2002)

YEAR	PLAYER	SOLO	ASST.	TOTAL
2002	Jarvis Phillips	57	<b>A331.</b> 72	129
2002	Adam Voqt	93	67	129
2001	0	93 64	74	
	Ryan Doak			138
1999	Matt Pedersen	107	43	150
1998	Matt Pedersen	79	54	133
1997	Matt Pedersen	71	60	131
1996	Dannie Spann	37	85	122
1995	Dannie Spann	37	76	113
1994	Scott Durflinger	80	40	120
1993	Andre Allen	68	52	120
1992	Peter Burns	101	62	163
1991	Kevin Keith	64	33	97
1990	William Freeney	56	29	85
1989	Bryce Paup	84	31	115
1988	Mike Kolpin	53	49	102
1987	Chris Klieman	65	57	122
1986	Mark Farley	29	63	92
1985	Mark Farley	20	67	87
1984	Mark Farley	25	52	77
1983	Charles Jenkins	36	57	93
1982	Mark Wilson	33	86	119
1981	Joe Anderson	43	127	170
1980	Joe Anderson	24	70	94
1979	Matt Spaniers	32	95	127
1978	Reed Hunemuller	45	96	141
1977	Reed Hunemuller	34	83	117
1976	Mel Campbell	38	60	98
1975	Chuck Dickens	41	75	116

Gatev	vay Ope	ners (12-6)				
Year 1985 1986 1987 1988 1989 1990 1991	<b>Score</b> 38-17 45-3 38-14 9-28 22-37 30-9 20-21	Opponent @Southwest Missouri Southwest Missouri @Indiana State Southwest Missouri @Southwest Missouri Southern Illinois @Southern Illinois	Year 1995 1996 1997 1998 1999 2000 2001 2002	Score 17-7 47-10 28-27 20-27 34-14 14-34 30-11 12-31	Opponent @Western Illinois Illinois State Southern Illinois @Southern Illinois @Southern Illinois Youngstown State Western Kentucky	
1992 1993 1994	41-14 20-14 12-7	Illinois State @Southwest Missouri Southwest Missouri	2002	12 01		

# Annual Team Yardage

# OFFENSE

	RUSHING	RUSH	PASSING	PASS	TOTAL		RUSHING	RUSH	PASSING	PASS	TOTAL
<b>YEAR</b> 2002	<b>YARDS</b> 1779	Y/GAME 161.7	<b>YARDS</b> 2207	Y/GAME 200.6	<b>YARDS</b> 3986	<b>YEAR</b> 2002	<b>YARDS</b> 1684	Y/GAME 153.1	<b>YARDS</b> 1997	Y/GAME 181.6	<b>YARDS</b> 3681
2001	2679	191.4	2309	164.9	4988	2001	2498	178.4	2743	195.9	5241
2000	1644	149.5	3184	289.5	4828	2000	2031	184.6	2523	229.4	4554
1999	1518	138.0	3717	337.9	5235	1999	1653	150.3	2055	186.8	3708
1998	1704	154.9	2981	271.0	4685	1998	1449	131.7	2190	199.1	3639
1997	1581	143.7	2881	261.9	4462	1997	2212	201.1	2298	208.9	4510
1996	2038	145.6	3607	257.6	5645	1996	2560	182.9	2488	177.7	5048
1995	1715	131.9	3223	247.9	4938	1995	1845	141.9	2281	175.5	4126
1994	1804	150.3	2525	210.4	4329	1994	1526	127.2	2212	184.3	3738
1993	1986	136.3	3116	259.7	4751	1993	2388	162.4	1661	138.4	3610
1992	2148	123.8	3006	214.7	4739	1992	2282	122.6	2171	155.1	3887
1991	2256	173.5	2728	209.9	4984	1991	1967	113.6	2095	161.2	3572
1990	1217	101.4	3070	255.8	4287	1990	1912	122.0	2496	208.0	3960
1989	1259	114.5	2163	196.6	3422	1989	1984	145.4	1643	149.4	3242
1988	2538	204.0	1702	154.7	3946	1988	1639	115.5	1937	176.1	3207
1987	2340	167.1	3661	261.5	6001	1987	2522	180.1	2456	175.4	4978
1986	1787	162.5	3426	311.5	5213	1986	1372	124.7	2021	183.7	3393
1985	2622	201.7	3205	246.5	5827	1985	1464	112.6	2612	200.9	4076
1984	1583	143.9	2714	246.7	4297	1984	704	64.0	2063	187.5	2767
1983	1210	110.0	2231	202.8	3441	1983	1346	122.4	1874	170.4	3220
1982	1243	113.0	1915	174.1	3158	1982	1673	152.1	2089	189.9	3762
1981	964	87.6	2710	246.4	3674	1981	2371	215.5	1699	154.5	4070
1980	1649	149.9	2904	264.0	4553	1980	1137	103.4	1742	154.5	2879
1979	1795	163.2	820	74.5	2615	1979	1748	158.9	1742	154.6	3449
1978	1751	159.2	1289	117.2	3040	1978	2352	213.8	1604	145.8	3956
1977	2463	223.9	1317	119.7	3780	1977	2332	213.8	1802	163.8	4137
1976	2760	250.9	1131	102.8	3891	1976	1314	119.5	1954	177.6	3793
1975	2366	197.2	1793	149.4	4159	1975	2296	191.3	1235	102.9	3531
1974	2250	225.0	1750	175.0	4000	1973	2653	265.3	1235	102.9	3699
1973	1794	179.4	1303	130.3	3097	1974	1845	184.5	1040	104.0	2848
1972	1728	172.8	867	86.7	2595	1973	1731	173.1	1562	156.2	3293
1971	781	86.8	850	94.4	1643	1972	1258	139.8	797	88.6	2103
1970	1048	104.8	992	99.2	2040	1970	2203	220.3	1337	133.7	3540
1969	1463	146.3	1905	190.5	3368	1969	2203	220.3	1202	120.2	3264
1968	1553	155.3	1800	180.0	3353	1968	1591	159.1	1202	113.5	2726
1967	1530	153.0	1226	122.6	2756	1967	1209		1100	110.0	2309
1966	1262	140.2	1097	122.0	2359	1966	1209	120.9 163.7	1074	119.3	2547
1965	1478	164.2	789	87.7	2355	1965	1473	118.8	1074	118.6	2136
1964	2632	239.3	960	87.3	3592	1964	888	80.7	985	89.5	1873
1963	2032	239.3	655	72.8	2732	1963	1351	150.1	965 667	74.1	2018
1962	2260	250.0	511	56.8	2732	1962	960	106.7	913	101.4	1873
	2276	252.9	791	87.9							
1961					3067	1962	1027	114.1	763	84.8	1790
1960 1959	1979 2027	197.9 225.2	1222 548	122.2 60.9	3201 2575	1962	1445	144.5	806	80.6	2251
1959	1400					1959	1305	145.0	733	81.4	2038
		155.6	856	95.1 45.9	2256	1958	1768	196.4	452	50.2	2220
1957	2064	258.0	366	45.8	2430	1957	1466	183.3	883	110.4	2340
1956	2054	256.8	467	58.4	2521	1956	1401	175.1	852	106.5	2253
1955	2202	244.7	680	75.6	2882	1955	1493	165.9	581	64.6	2074
1954	1414	176.8	1649	206.1	3063	1954	1372	171.5	759	94.9	2131



# National Stat Leaders

# Panthers Among National Statistical Leaders (beginning in 1990)

#### (Regular Season Only)

#### 2002

46th in rushing offense 53rd in passing offense 53rd in total offense 89th in scoring offense 72nd in rushing defense 53rd in pass defense efficiency 65th in total defense 71st in scoring defense 14th in net punting 34th in punt returns 68th in kickoff returns 117th in turnover margin 55th in pass defense Adam Benge 16th in rushing Tom Petrie 77th in passing efficiency Tom Petrie 58th in total offense Marlus Mays 40th in receptions per game Marlus Mays 19th in receiving yards per game Benny Sapp, Justin Sandy 55th in interceptions Derrick Frost 7th in punting Ben Sanderson 33rd in punt returns Ben Sanderson 45th in kickoff returns Mackenzie Hoambrecker 1st in field goals Mackenzie Hoambrecker 11th in scoring Ben Sanderson 34th in all-purpose running Adam Benge 54th in all-purpose running

#### 2001

T58th in scoring offense T33rd in scoring defense 95th in pass offense 35th in pass defense T81st in pass efficiency 42nd in pass defense efficiency 27th in rushing offense 76th in rushing defense 73rd in total offense 60th in total defense 43rd in kickoff returns 20th in punt returns 32nd in net punting T47th in turnover margin Adam Benge 33rd in rushing Richard Carter 67th in rushing Tom Petrie 74th in pass efficiency Tom Petrie 93rd in total offense Jake Soliday 82nd in receptions per game Jake Soliday 82nd in receiving yards per game Brent Browner T35th in interceptons Jake Soliday 17th in punt returns Adam Benge 55th in kickoff returns Derrick Frost 22nd in punting average Adam Benge 28th in all-purpose running Mackenzie Hoambrecker T4th in field goals per game

#### 2000

72nd in rushing offense 9th in passing offense

20th in total offense 10th in scoring offense 86th in rushing defense 81st in passing defense 97th in total defense 74th in scoring defense 11th in net punting 33rd in punt returns 3rd in kickoff returns 47th in turnover margin Ryan Helming 9th in pass efficiency Ryan Helming 8th in total offense Eddie Berlin 10th in receptions per game Jake Soliday 20th in receptions per game Eddie Berlin 4th in receiving yards per game Jake Soliday 25th in receiving yards per game Ryan Doak 14th in interceptions Derrick Frost 35th in punting average David Gunn 20th in kickoff returns Mackenzie Hoambrecker 18th in field goals Eddie Berlin 17th in scoring Mackenzie Hoambrecker 32nd in scoring Michael Gerrell 49th in scoring

#### 1999

77th in rushing offense 3rd in pass offense 7th in total offense 14th in scoring offense 48th in rush defense 74th in pass defense 45th in total defense T47th in scoring defense 67th in net punting 16th in punt returns 50th in kickoff returns T104th in turnover margin Ryan Helming 7th in pass efficiency Ryan Helming 5th in total offense Mike Furrey 11th in receptions per game Eddie Berlin T28th in receptions per game Mike Furrey 6th in receiving yards per game Eddie Berlin 24th in receiving vards per game Matt Malausky 27th in punting average Mike Furrey 19th in punt returns Jerome Peterson 24th in kickoff returns Brian Stegall T32nd in field goals Mike Furrey 30th in all-purpose running

#### 1998

63rd in rushing offense 15th in pass offense 18th in total offense 50th in scoring offense 35th in rushing defense 46th in pass defense 42nd in total defense T16th in scoring defense 46th in net punting 46th in punt returns 10th in kickoff returns T85th in turnover margin Ryan Helming 18th in pass efficiency Ryan Helming 27th in total offense Mike Furrey 5th in receptions per game Eddie Berlin T27th in receiving yards per game Eddie Berlin 26th in receiving yards per game Randy Hall 50th in punting Mike Furrey 31st in punt returns Tyree Talton 11th in kickoff returns

#### 1997

58th in rushing offense 15th in pass offense 22nd in total offense T31st in scoring offense 102nd in rushing defense 95th in pass defense 104th in total defense 101st in scoring defense 86th in net punting 26th in punt returns 40th in kickoff returns T88th in turnover margin Shane Fortney 44th in pass effficiency Shane Fortney 16th in total offense Mike Furrey T3rd in receptions per game Mike Furrey 4th in receiving yards per game Tyree Talton 17 in kickoff returns Julio Guzman T38th in field goals Mike Furrey 20th in all-purpose running

#### 1996

52nd in rushing offense 17th in pass offense 13th in total offense 11th in scoring offense 78th in rushing defense 31st in pass defense 67th in total defense 17th in scoring defense 41st in net punting 17th in punt returns 3rd in kickoff returns 2nd in turnover margin Jeff Stovall 27th in rushing Steve Beard 2nd in pass efficiency Steve Beard 14th in total offense Dedric Ward 5th in receptions per game Alonzo Clayton T30th in receptions per game Tyree Talton T7th in interceptions Mickey Dalton T23rd in interceptions Tyree Talton 2nd in kickoff returns Matt Wallter T10th in field goals Dedric Ward T13th in scoring Matt Waller 23d in scoring Jeff Stovall T33rd in scoring Dedric Ward 45th in all-purpose running

# National Stat Leaders

#### 1995

73rd in rushing offense 15th in pass offense 30th in total offense 40th in scoring offense 28th in rushing defense 12th in pass defense T16th in total defense 13th in scoring defense 32nd in net putning 108th in punt returns 9th in kickoff returns T50th in turnover margin Chris Berg 4th in pass efficiency Chris Berg 35th in total offense Dedric Ward 45th in receptions per game Dedric Ward 1st in receiving yards per game Tyree Talton T13th in interceptions Marcus Easter T28th in interceptions Justin Urbanek 34th in punting average Anthony Taylor 15th in kickoff returns Matt Waller T34th in field goals Dedric Ward T31st in scoring Dedric Ward 43rd in all-purpose running

#### 1994

81st in rushing offense 34th in pass efficiency 58th in total offense 68th in scoring offense 34th in rushing defense 23rd in pass defense 25th in total defense 19th in scoring defense 49th in net punting 71st in punt returns 19th in kickoff returns T66th in turnover margin Brett O'Donnell 41st in total offense Dedric Ward T29th in receptions per game Dedric Ward 18th in receiving yards per game Ryan Elsbernd 24th in punting average Matt Waller 2nd in field goals Matt Waller T45th in scoring

#### 1993

80th in rushing offense 15th in pass efficiency 27th in total offense 723rd in scoring offense 71st in rushing defense 6th in pass defense 10th in total defense 25th in scoring defense 19th in net punting 8th in punt returns 3rd in kickoff returns 187th in turnover margin Jeff Stovall 35th in rushing Kurt Warner 9th in pass efficiency Kurt Warner 24th in total offense Tim Mosley 25th in receiving yards per game Soctt Obermeier T28th in field goals Jeff Stovall T9th in scoring

#### 1992

66th in rushing offense 32nd in pass efficiency 49th in total offense 14th in scoring offense 15th in rushing defense 41st in pass defense 9th in total defense 6th in scoring defense 20th in net punting 2nd in punt returns 28th in kickoff returns T25th in turnover margin Tank Corner 50th in rushing Jay Johnson 10th in pass efficiency Jay Johnson 33rd in total offense Kenny Shedd 16th in receiving yards per game Tim Mosley 5th in punting average Kenny Shedd 3rd in punt returns Kenny Shedd 21st in kickoff returns Scott Obermeier 2nd in field goals Scott Obermeier 14th in scoring Kenny Shedd 9th in scoring Kenny Shedd T24th in all-purpose running

#### 1991

37th in rushing offense 33rd in pass efficiency 30th in total offense 10th in scoring offense 8th in rushing defense 11th in pass defense 4th in total defense 8th in scoring defense 16th in net punting 17th in punt returns 8th in kickoff returns T10th in turnover margin Jay Johnson 7th in pass efficiency Jay Johnson 34th in total offense Tim Mosley 18th in punting Kenny Shedd 18th in punt returns Brian Mitchell 1st in field goals Brian Mitchell 6th in scoring

#### 1990

69th in rushing offense 12th in pass efficiency 29th in total offense 17th in scoring offense 14th in rushing defense 25th in pass defense 36th in total defense T18th in scoring defense 11th in net punting 4th in punt returns 2nd in kickoff returns T6th in turnover margin Jay Johnson 2nd in pass efficiency Jay Johnson 13th in total offense Willie Beamon T7th in interceptions Dan Rush 26th in punting average Kenny Shedd 2nd in punt returns Kenny Shedd 7th in kickoff returns Brian Mitchell 1st in field goals Brian Mitchell 3rd in scoring Kenny Shedd 12th in all-purpose running

#### ACADEMIC ALL-AMERICANS

1974	Paul James, LB
1980	Owen Dockter, DT (2nd Team)
1985	Mark Farley, LB (District 7)
1986	Mark Farley, LB (District 7)
1991	Mike Schulte, RB (2nd Team)
1998	Brad Meester, OC (District 7)
1999	Brad Meester, OC (District 7/1st Team)
2000	Adam Vogt, LB (District 7)
2001	Chris Stimmel, FS (District 7)
	Adam Vogt, LB (District 7)
2002	Eddie Galles, WR (District 7/2nd Team
	Mackenzie
	Hoambrecker (District 7/2nd Team)

#### 1-AA ATHLETIC DIRECTORS ACADEMIC ALL-STAR

1998	Brad Meester, OC
	Matt Pedersen, LB
2001	Chris Stimmel, FS
	Adam Vogt, LB

#### **BURGER KING SCHOLAR ATHLETE**

1999 Brad Meester, OC

#### NATIONAL ASSOC. OF ACADEMIC ADVISORS FOR ATHLETICS STUDENT ACHIEVEMENT AWARD

1999 Terrance Malone, DB

#### NCAA POST-GRADUATE SCHOLARSHIP

1981 Owen Dockter, Sociology

2

#### **UNI POST-SEASON BOWL PLAYERS**

962	Dan Boals, FB (All-American Bowl)
965	Randy Schultz, RB (Senior Bowl)
982	Steve Schonert, PK (Blue/Grey)
984	Scott Etzel, OL (Senior Bowl)
990	Bryce Paup, LB (Senior Bowl)
993	Kenny Shedd, WR (Senior Bowl)
996	Dedric Ward (EastWest Shrine
999	Tyree Talton, DB (Senior Bowl)
2000	Brad Meester, OC (Gridiron
	Classic/EastWest Shrine)
2002	Mackenzie Hoambrecker, PK
	(Paradise Bowl)
	Chad Setterstrom OL (East-West Shrine)



100

# Miscellaneous Records/Awards

# UNI'S NCAA 1-AA/MISCELLANEOUS RECORDS

(THROUGH 2001)

Mike Smith, 1986 Most Passing Yards Per Attempt, Career (min 500-999 att.)-9.5, Jay Johnson, 1989-92 Most Yards Gained Per Completion, Career (min. 350-999 att.)-17.8, Jay Johnson, 1989-92 Highest Average Gain Per Reception, Career (min. 125 receps.)-22.0, Dedric Ward, 1993-96 (176 for 3.876) Most TDs Scored on Punt Returns, Career-7, Kenny Shedd, 1989-92 Gaining 1,000 Yards on Punt Returns and 1,000 Yards on Kickoff Returns, Career-Kenny Shedd, 1989-92 (1,081 on punts and 1,359 on kickoffs) Most TDs Scored on Kick Returns, Career-7, (Ties) Kenny Shedd, 1989-92 (7 punts) Most Consecutive PATs Made, Career-121, Brian Mitchell, 1987, 1989-91 Highest Percentage of PATs Made, Career (min. 120 att.)-99.2, Brian Mitchell, 1987, 1989-91 (130-131) Most Field Goals Made, Season-26 (Ties), Brian Mitchell, 1990 Most Field Goals Made Per Game, Season-2.4 (Ties), Brian Mitchell, 1990 Highest Percentage Field Goals Made, Season (min. 20 att.)-96.3, Brian Mitchell, 1990 (26-27) Consecutive Field Goals Made, Season-21, Brian Mitchell, 1990 Consecutive Field Goals Made, Career-26, Brian Mitchell, 1990-91 Highest Percentage of Field Goals Made, Under 40 Yards, Season (min. 15)-100.0 (Ties), Brian Mitchell, 1990 (23-23) Most Times Kicking Two or More Field Goals in a Game, Season-10, Brian Mitchell, 1991 Most Times Kicking Three or More Field Goals in a Game, Season-7, Brian Mitchell, 1990 Most Times Kicking Three or More Field Goals in a Game, Career-11, Brian Mitchell, 1987, 1989-91 Fewest Rushes Allowed, Game-11 (Ties), by Western Illinois, 1987 Most Punt Returns, Game-12, UNI vs. Youngstown State, 1984 Highest Average Gain Per Pass Attempt (min. 250-399 atts.)-10.7, 1996 (252-2,700) All-Time Career Total Offense-Ryan Helming, 25th (9,215 yards); Mike Smith, 47th (8,145 yards) Single-Game Yards Total Offense-Ryan Helming, 26th (548 yards) Career Passing Efficiency-Jay Johnson, T6th (148.9); Mike Smith, 24th (143.5) Season Passing Efficiency-Steve Beard, 1996, T14th (169.5); Mike Smith, 1986, T19th (168.2) Career Passing Yards-Ryan Helming (1997-00), 25th (9,089); Mike Smith (1984-87), 41st (8,219) Career TD Passes—Ryan Helming (1997-00), T17th (77) Season TD Passes-Ryan Helming (1999), T23rd (31); Ryan Helming (2000), T29th (30) Single-Game Passing Yards-Ryan Helming (1999), 22nd (541 vs. Western Illinois) Single-Game Attempts-Ryan Helming (1999), T10th (69 vs. Western Illinois) Career Receptions Per Game-Mike Furrey (1997-99), 3rd (7.3) Career Receptions—Eddie Berlin (1983-85, '87), 6th (249); Mike Furrey (1997-99). 1987 8th (242) Season Receptions—Mike Furrey (1998), T25th (86) Season TD Receptions-Eddie Berlin, 2000, T11th (16); Dedric Ward, 1996. T26th (14) Career Receiving Yards-Dedric Ward (1993-96), 3rd (3,876 yards, 41 TDs); Eddie Berlin (1997-00), 6th (3,735); Mike Furrey (1997-99), 11th (3,544 yards, 27 TDs) NCAA 1-AA PLAYOFFS 85 87

Most Passing Yards Per Attempt, Season (min. 250-324 att.)-10.3,

Career Receiving Yards Per Game-Mike Furrey (1997-99), 3rd (107.4); Dedric Ward (1993-96), 16th (90.1) Career TD Receptions—Dedric Ward (1993-96), 3rd (41); Eddie Berlin (1997-00) T12th (34) Single-Game Receiving Yards-Mike Furrey (1999), T12th (286 yards vs. Western Illinois) Career Points Per Game-Brian Mitchell (1987, 89-91), T38th(7.3) Career Points, Kickers-Brian Mitchell (1987, 89-91), T3rd (322) Career Punt Return Average-Kenny Shedd (1989-92), T12th (13.7); Joe Fuller (1982-85) 18th (12.9) Season Punt Return Average—Kenny Shedd, 1992, T25th (17.7) Career Kickoff Return Average-Tyree Talton (1995-98), T12th (27.8); Anthony Taylor (1992-95), 17th (27.4); Kenny Shedd (1989-92), 38th (25.2) Season Kickoff Return Average-Tyree Talton, 1996, 18th (32.0) Career All-Purpose Yards Per Game-Carl Boyd (1983, 85-87), 31st (144.3) Career Field Goals—Brian Mitchell (1987, 89-91), 5th (.790) Longest Plays, Passing-99 Yards (T1st), Jay Johnson to Kenny Shedd vs. Oklahoma State, 1990; 96 (T27th); Chris Berg to Dedric Ward vs. Western Illinois, 1995 Longest Plays, Interception Returns—100 Yards (T1st), Moses Aimable vs. Western Illinois, 1985 Longest Plays, Punt Returns-93 Yards (T8th), Joe Fuller vs. Wisconsin-Whitewater, 1984 All-Division Single-Game Rushing Yards-382 (T14th), Kelly Ellis vs. Western Illinois, 10-13-79 (Ranks 3rd in Division II) All-Division Career Passing Efficiency (min. 475 comp.)-Mike Smith (1984-87), 55th (143.5) All-Division Career Passing Efficiency (min. 325-474 comp.)-Jay Johnson (1989-92), T21st (148.9) All-Division Career Receptions-Eddie Berlin (1997-00), 33rd (249); Mike Furrey (1997-99), 39th (242) All-Division Career Receptions Per Game-Mike Furrey (1997-99), T24th (7.3)All-Division Career TD Receptions—Dedric Ward (1993-96), T24th (41) All-Division Career Receiving Yards-Dedric Ward (1993-96), 26th (3,876); Eddie Berlin (1997-00), 33rd (3,735) All-Division Career Receiving Yards Per Game-Mike Furrey (1997-99), 32nd (107.4) All-Division Season Field Goals-Brian Mitchell, 1990, T6th (.963, also record for soccer-style kicker) College Football Hall of Fame Inductees—Darrell Mudra, 2000 Post-Graduate Scholarship Winners-Owen Dockter, 1981 Longest Home Winning Streaks-25 (6th), 1989-92; 23 (7th), 1983-87 Toughest Schedule-10th, 1997 1-AA Playoffs TD Passes Completed-6, Mike Smith vs. Northeast Lousiana,

987 I-AA Playoffs Punts-29, 1992 (11 vs. Eastern Washington, 10 vs. McNeese

93

94

95

01

96

1-AA Playoffs Punts—29, 1992 (11 vs. Eastern Washington, 10 vs. McNeese State, 8 vs. Youngstown State

90

91

92

# Honor Roll

# GATEWAY PLAYERS OF THE WEEK

#### 2002

OL Ben Deike (1) P Derrick Frost (1) PK Mackenzie Hoambrecker (3) WR Marlus Mays (1) DE Matt Mitchell (1)

#### 2001

TB Adam Benge (3) LB Carlos Dallis (1) OT Ben Deike (1) P Derrick Frost (1) DT Robert Hamre (1) DB Ken Harris (1) PK Mackenzie Hoambrecker (2) DB Ben Sanderson (1) OG Chad Setterstrom (1) WR Jake Soliday (1) LB Casey Tierney (1)

#### 2000

ST Carlos Dallis (1) P Derrick Frost (1) ST David Gunn (1) QB Ryan Helming (3) DB Justin Jansen (1) OL Chad Setterstrom (1)

#### **1999**

WR Mike Furrey (2) QB Ryan Helming (1) LB Matt Pedersen (1) PK Brian Stegall (1)

#### 1998

OT Brian Billick (1) P Randy Hall (1) RB Steve Jenkins (1) OT Nate Zehr (1)

#### 1997

QB Shane Fortney (1) WR Mike Furrey (2) PK Julio Guzman (1) SS Terrance Malone (1) OL Brad Meester (1) OL Andy Pattee (1) LB Matt Pedersen (2)

#### 1996

DL T.C. Barney (1) DB Mickey Dalton (1) DB Marcus Easter (1) OC Brad Meester (1) RB Jeff Stovall (2) PK Matt Waller (1) WR Dedric Ward (4)

#### 1995

OL Dan Bower (1) DB Marcus Easter (1) DL Brian Moretz (1) DB Tyree Talton (1) P Justin Urbanek (1) WR Dedric Ward (2)

#### 1994

P Ryan Elsbernd (1) DB Todd Harrington (1) OC D.J. Mumma (1) PK Matt Waller (1) LB Paul Wolf (2)

#### 1993

LB Andre Allen (1) RS Jason McCleary (1) WR Tim Mosley (2) OC D.J. Mumma (2) RB Jeff Stovall (1) OB Kurt Warner (2)

#### 1992

LB Peter Burns (1) RB Tank Corner (1) LB William Freeney (3) QB Jay Johnson (1) FL Kenny Shedd (1)

#### 1991

RB Tank Corner (1) QB Jay Johnson (1) PK Brian Mitchell (1) DB Duane Peterson (1) WR Kenny Shedd (1)

#### 1990

DE Todd Eagen (1) LB William Freeney (1) QB Jay Johnson (2) PK Brian Mitchell (1)

#### 1989

DB Willie Beamon (1) QB Ken Macklin (1) LB Bryce Paup (1)

#### 1988 FL Wes Anderson (1)

**1987** RB Carl Boyd (4) DB Chris Klieman (1)

**1986** QB Mike Smith (4)

#### 1985

RB Carl Boyd (1) LB Mark Farley (1) RB Errol Peebles (1) LB Henry Saxon (1) LB Bob Storbeck (1) ACADEMIC ALL-CONFERENCE (SINCE 1974)

#### **1974** Dennis Harms, OL

Charles Frisk, OL Paul James, LB

**1976** Dave Schooley, WR Mel Campbell, DL

**1977** Terry Allen, QB Neil Phipps, DL

1979 Owen Dockter, DL

**1980** Jerry Griffith, DE Owen Dockter, DT

**1981** Jerry Griffith, DE

**1982** Jim Lewis, DL Joe O'Brien, DL

**1983** Troy Thomas, OT

**1984** Mark Farley, LB Mike Molstead, PK Troy Thomas, OT

1994 First Team: Donald Mumma, OC Brett O'Donnell, QB Second Team: Paul Wolf, LB Honorable Mention: Ryan Elsbernd, P Matt Harken, TE Jeff Helgeson, FS

#### 1995

First Team: Chris Berg, QB Matt Harken, TE Second Team: Andy Pattee, OT Honorable Mention: Steve Beard, QB Troy Dooley, RB Eric Lyons, OL Marc Salmon, DB Travis Schipper, LB

#### 1996

First Team: Steve Beard, QB Greg Hawthorne, TE Travis Schipper, LB Second Team: Andy Morris, LB Honorable Mention: Andy Pattee, OL

#### 1997

First Team: Brad Meester, OC Matt Peterson, DE Travis Schipper, LB Second Team: Matt Pedersen, LB Honorable Mention: Andy Pattee, OL Luke Wilson, DE

#### 1998

First Team: Brad Meester, OC Second Team: Drew Elmer, LB Matt Pedersen, LB Luke Wilson, LB Honorable Mention: Randy Hall, P Andy Morris, LB/S Matt Peterson, DE

1999

First Team: Brad Meester, OC Matt Pedersen, LB Matt Peterson, DL Second Team: Drew Elmer, LB Joseph Rieber, OT Honorable Mention: Ryan Hannam, TE Tyler Powell, FS Chris Stimmel, CB Adam Vogt, LB

#### 2000

First Team: Ryan Hannam, TE Chris Stimmel, SS Second Team: Derrick Frost, P Robert Hamre, NT Brad Richtsmeier, WR Joseph Rieber, OG Adam Vogt, LB Honorable Mention: Nathan Smith, LB

#### 2001

First Team: Ryan Hannam, TE Jake Soliday, WR Chris Stimmel, FS Adam Vogt, LB Second Team: Robert Hamre, DT Honorable Mention: Ross Bohner, OG Brad Richtsmeier, WR Matt Trump, OC

#### 2002

First Team: Mackenzie Hoambrecker, PK Second Team: Derrick Frost, P Honorable Mention: Eddie Galles, WR Robert Hamre, DT Tom Petrie, QB



#### (From 1936)

1936

Paul Jones, E Melvin Nelson, C Bernard Schmidt, T

#### 1937

Paul Jones, E John Magovich, HB

#### 1938

George Dutcher, HB Leo Kagan, G

#### 1939

Wendlen Burckhard, FB Leo Kagan, G James Podemski, T Hugh Roberts, G

#### 1940

Wendlen Burckhard, FB Milo Jensen, T Benny McCabe, HB Harland Riebe, E Bill Wright, G

#### 1941

Don Barnhart, T Cy Bellock. HB Bob Hunt, E Aaron Linn, G Leon Martin, T Charles Pastorino, HB

#### 1946

Nick Avelchas, E Cy Bellock, E Pudge Camarata, HB Jason Loving, T Paul Salzman, G Bob Williams, HB

#### 1947

Paul DeVan, HB Bob Williams, HB

#### 1948

Paul DeVan, HB Elvin Goodvin, HB Jason Loving, T Lee Wachenheim, T Harvey Wissler, G

#### 1949

Don Abney, C Stanley Brown, T Chuck Cacek, HB Paul DeVan, HB Bob Miller, G Robert Ogren, T Lee Wachenheim, T

#### 1950

Home Bienfang, HB Bud Fisher, HB Hans Sorenson, G Lee Wachenheim, E

#### 1951

Lou Bohnsack, C Leland Crew, HB Mahlon Kaylor, E

#### 1952

Lou Bohnsack, C John Corey, FB Mahlon Kaylor, E Bill Olson, HB Karl Raush, G Bud Rowray, T

#### 1953

Dick Beetsch, E Ralph Capitani, HB LeRoy Dunn, T Art Landau, HB Jim Wachenheim, G

# 1954

Dick Beetsch, E LeRoy Dunn, T

#### 1955

LeRoy Dunn, T (MVP) Dick Formanek, G Jim Rosien, E

#### 1956 Dick Formanek, G

1957

#### Bob Knock, C Tom Murphy, HB Morris Smith, G Lou Roberts, HB

1958 Bob Hahn, HB Dennis Remmert, T

#### 1959

Warren Hansen, HB Dennis Remmert, T John Sullivan, G

#### 1960

George Asleson, G Jerry Morgan, QB (MVB) Mace Reverson, E Charles Schulte, C Wendell Williams, G

# 1961

Dan Boals, FB (MVB) Al Sonnenberg, T

Wendell Williams, G

#### 1962 Dan Boals, FB (MVB) Ted Minnick, T

1963

Jim Jackson, G Randy Schultz, FB Larry Thompson, HB

#### 1964

Merle Masonholder, T Phil Minnick, G (MVL) Randy Schultz, FB (MVB)

#### 1965

Loren Buser, LB Merle Masonholder, T Ray Pedersen, G Randy Schultz, FB (MVB)

#### 1966

Terry Fox, HB Ray Pedersen, G Rick Price, E

#### 1967

Larry Clement, LB Ray Pedersen, DT (MVP) Bill Smith, DHB

#### 1968

Dan Goddard, OG Tom Pinkham, DHB John Williams, LB Warren Woepking, C

#### 1969

Larry Green, DE Jim Luhring, DHB James Rudd, DG John Williams, LB

1970 Doug Walter, MG

1971 Mike Allen, DE Bob Lee, LB Larry Skartvedt, SE Mike Woodley, FS

1972 Tom Jones, OT Mike Woodley, FS

1973 Steve Lounsberry, C Mike Woodley, FS

1974 Pat Batten, RB Charles Frisk, OG Nick Maragos, DB Dave Schooley, SE

#### 1975

Randy Erion, DT Nick Maragos, DB Bill Salmon, QB Dave Schooley, WR Mike Timmermans, OT

#### 1976

Mel Campbell, DT Dallas Deike, OT Nick Maragos, FS Neal Moses, RB Marty Stratton, DE

#### 1977

Kevin Barz, OT Kelly Ellis, RB Jim Spahn, C

1978 First Team: Paul Christensen, OT

#### 1979 First Team: Kelly Ellis, TB Owen Dockter, DT Danny Todd, DB Second Team: Dave Ehrig, OT Terry Lang, K Ed Stratton, DE Dave Ramthun, DT Matt Spanjers, LB

#### 1980

First Team: Steve Schonert, K Owen Dockter, DT Danny Todd, SS Second Team: Ken Harvey, SE Skip Eckhardt, OG Steve Sandon, QB Chris Miliner, TB Ed Stratton, DE Dave Ramthun, DT Larry Formanek, LB John Root, WS

#### 1981

First Team: Ken Harvey, SE Roger Schultz, OT Steve Sandon, QB Steve Schonert, K John Root, WS Second Team:

Kirk Hobbs, WR

Scott Hamilton, OG Jerry Griffith, DE Joe Anderson, LB **Player of Year:** Steve Sandon, QB

#### 1982

First Team: Steve Ingalls, OL Steve Schonert, K Craig Nordlie, Ret. Spec. Mark Salz, NG John Root, DB Second Team: Darryl Goree, SE Kevin Webster, OL Mark Wilson, LB Joe Anderson, LB Tom Jones, DB

#### 1983

First Team: James Hutchings, TE Darryl Goree, WR John Waskosky, OL Larry Miller, QB Joe Fuller, DB Mike Johnson, P Second Team: Scott Etzel, OL Chris Miliner, RB Mike Molstead, K Joe O'Brien, DL Mark Holmes, LB James McFadden, LB

#### 1984

First Team: Marty Bruder, TE Ralph Clark, OL Steve Harris, RB Mike Molstead, K Joe O'Brien, DL Mark Farley, LB Joe Fuller, DB Clay Netusil, P Second Team: Bill Bealles, OL Dwavne Price, DL Henry Saxon, LB Charles Jenkins, DB **Defensive Player of** Year: Joe O'Brien

#### 1985

First Team: Edward Grimes, DE Terry Orth, DT Mark Farley, ILB Joe Fuller, CB Moses Aimable, CB Second Team: Mike Smith, QB

Carl Boyd, HB Scott Francke, SE Al Speicher, OT Bill Bealles, OT Frank Ori, OG Mark Caballero, OG Jeff Bealles, DE Henry Saxon, OLB **Offensive Player of** Year: Mike Smith, QB **Co-Defensive Player** of Year: Mark Farley, LB Coach of the Year: Darrell Mudra

#### 1986

First Team: Carl Boyd, RB Brian Baker, TE Jeff Bealles, DE Mark Farley, ILB Clay Netusil, P Second Team: Mike Smith, QB Scott Francke, WR Mark Hanssen, OC Terry Orth, DT Dave McCorvey, DB Honorable Mention: Louis Cox. OG Art Stelken, DE Spencer Cowan, OLB Chris Klieman, DB

#### 1987

First Team: Jeff Bealles, DE Carl Boyd, RB Louis Cox, OG Kevin Anderson, DB Mark Hanssen, C Sherrod Howard, TE Mike Smith, QB Second Team: Wes Anderson, WR Ken Kolthoff, OT Bryce Paup, LB **Honorable Mention:** John Hill, LB Chris Klieman, S **Offensive Player of** Year: Carl Boyd, RB **Co-Coach of Year:** Darrell Mudra

#### 1988

First Team: Sherrod Howard, TE Doug Jackson, P-K Second Team: George Crouch, C Mark Botkin, OT

# All-Time All-Conference

# All-Time All-Conference

Russ Rubie, OG Tim Peterson, DE Mike Kolpin, LB Mark Hein, OLB **Honorable Mention:** Errol Peebles, RB Wes Anderson, FL James Jones, DE Mike Campbell, DT Bryce Paup, OLB

#### 1989

First Team: Milo Popovic, WR Brian Mitchell, K James Jones, DT Bryce Paup, LB Second Team: David Campbell, OG Mark Hein, S

#### 1990

First Team: Mike Fontana, C Brian Mitchell, PK James Jones, LB Willie Beamon, DB

#### Second Team:

Jay Johnson, QB Chris Nuss, TE Kenny Shedd, WR Seth Bonnette, OT Todd Eagen, DE Matt Brinkman, LB Chris Klieman, DB **Honorable Mention:** Rory Feddersen, WR William Freeney, LB

William Freeney, LB Dan Rush, P

#### 1991

First Team: Jay Johnson, QB Chris Nuss, TE Kenny Shedd, WR Steve Dhaemers, OT Brian Mitchell, PK William Freeney, LB

#### Second Team:

Pat Williams, OG Kevin Keith, LB Duane Petersen, DB Tim Mosley, P Honorable Mention: Charles Lister, RB Casey Smith, DL

Casey Smith, DL Simon Nelson, DB Defensive Player of Year: William Freeney Bruce Craddock Gateway Coach of Year: Terry Allen

#### 1992

First Team: Willie Beamon, DB Peter Burns, LB William Freeney, LB John Herrin, OT Tim Mosley, P Chris Nuss, TE Scott Obermeier, PK Kenny Shedd, WR Casey Smith, DL Second Team: Tank Corner, RB Jay Johnson, QB Jason McCleary, DB Joseph Wallace, DB **Honorable Mention:** Andre Allen, LB Tony Monroe, DL Donald Mumma, C **Defensive Player of** Year: William Freenev **Bruce Craddock Gateway Coach** of Year: Terry Allen

#### 1993

First Team: Andre Allen, LB Matt Harken, TE John Herrin, OT Tony Monroe, DL Tim Mosley, WR/P Donald Mumma, OC Kurt Warner, QB Second Team: Myron Glass, DB Michael Hudnutt, OG Jason McCleary, DB Jeff Stovall, RB Joseph Wallace, DB Honorable Mention: Todd Harrington, DB Darnell Minnieweather, LB Casey Smith, DL Paul Wolf, LB **Offensive Player of** Year: Kurt Warner, QB **Defensive Player of** Year: Andre Allen, LB **Bruce Craddock Gateway Coach** 

#### 1994

First Team: Andre Allen, LB Dan Bower, OL Myron Glass, DB Matt Harken, TE Jason McCleary, DB Brian Moretz, NT

of Year: Terry Allen

D.J. Mumma, OC Matt Waller, PK Dedric Ward, FL Second Team: Scott Durflinger, LB Todd Harrington, DB Brett O'Donnell, QB Jeff Stovall, RB Paul Wolf, LB **Honorable Mention:** Ryan Behr, DL Kevin Hammond, LB Jake Kothe, WR Jason McCleary, RS All-Newcomer: Andy Pattee, OT Marvin Sims, RB Maceo Strickland, DB **Defensive Player of** Year: Andre Allen, LB **Bruce Craddock Gateway Coach** of Year: Terry Allen

#### 1995

First Team: Chris Berg, QB **Dan Bower, OL** Brian Moretz, NT Tyree Talton, DB Second Team: Ryan Behr, DL Kevin Hammond, LB Tim Miller, LB Jon Pilcher, C Jeff Stovall, RB **Honorable Mention:** Matt Harken, TE Dannie Spann, LB Anthony Taylor, RS All-Newcomer: Dannie Spann, LB Tyree Talton, DB **Offensive Player of** Year: Dedric Ward, WR

#### 1996

First Team: Steve Beard, OB Alonzo Clayton, WR Tim Miller, LB Andy Pattee, OL Tyree Talton, DB/RS Dedric Ward, WR Second Team: T.C. Barney, DL Chris Clapp, OL Mickey Dalton, DB Brad Meester, OL Lincoln Sharar, TE Dannie Spann, LB Jeff Stovall, RB

#### Honorable Mention: Marcus Easter, DB

Terrance Malone, DB Matt Waller, PK **All-Newcomer:** Mickey Dalton, DB Brad Meester, OC Erik Nelson, DL Justin Roberson, RB **Offensive Player of** Year: Dedric Ward **Bruce Craddock** Gateway Coach of Year: Terry Allen

#### 1997

First Team: Mike Furrey, WR Erik Nelson, DL Andy Pattee, OL Matt Pedersen, LB Tyree Talton, DB Second Team: Shane Fortney, QB Terry Hollimon, RB Alonzo Clayton, WR Chris Clapp, OL Brad Meester, OL Honorable Mention: Eddie Berlin, SE Matt Beals, OL Travis Schipper, LB Tyree Talton, RS All-Newcomer: Eddie Berlin, SE Shane Fortney, QB Mike Furrey, WR Terry Hollimon, RB

#### 1998

First Team: Matt Beals, OL Mike Furrey, WR Brad Meester, OL Matt Pedersen, LB Tyree Talton, DB Second Team: Eddie Berlin, WR Terrance Malone, DB Scott Meredith, DL Erik Nelson, DL Dorrick Roy, TE **Honorable Mention:** Brian Billick, OL Ryan Helming, QB Steve Jenkins, RB Tyree Talton, RS All-Newcomer: Adam Benge, RB Jack Mitchell, DL Dorrick Roy, TE

#### 1999

First Team: Matt Beals, OL Mike Furrey, WR Ryan Helming, QB Brad Meester, OL Matt Pedersen, LB Second Team: Adam Benge, RB Eddie Berlin, WR Ryan Doak, DB Jack Mitchell, DL Jerome Peterson, DB **Honorable Mention:** David Gunn, DB Matt Peterson, DL Brandon Rutledge, LB **All-Newcomer:** Jeremy Dusho, FL David Gunn, CB Jerome Peterson, CB

2000

Chad Setterstrom, OT

Brian Stegall, PK

#### First Team: Eddie Berlin, WR Aaron Buss. OL Rvan Doak, DB David Gunn, RS Brad Harms, OL Ryan Helming, QB Second Team: David Gunn, DB Robert Hamre, DL Mackenzie Hoambrecker. PK Justin Nofal, TE Chad Setterstrom, OL Jake Soliday, WR Honorable Mention: Brent Browner, DB

Michael Gerrell, RB Ryan Hannam, TE Matt Mitchell, DE Adam Vogt, LB **All-Newcomer:** Richard Carter, RB Ben Deike, OT Mackenzie Hoambrecker, PK Matt Mitchell, DE **2001 First Team:** Mackenzie Hoambrecker, PK

First Team: Mackenzi Hoambrecker, PK Chad Setterstrom, OL Jake Soliday, WR Adam Vogt, LB Second Team: Adam Benge, RB Brent Browner, DB Daryon Brutley, DB

Robert Hamre, DL Ryan Hannam, TE Terrell Morgan, DL Jake Soliday, RS Honorable Mention: Carlos Dallis, LB Ben Deike, OL Chris Stimmel, DB All-Newcomer: Darvon Brutley, DB Tom Petrie, QB **Defensive Player of** Year: Adam Vogt, LB **Freshman of Year:** Tom Petrie, QB **Bruce Craddock Gateway Coach** of Year: Mark Farley

#### 2002

First Team: Mackenzie Hoambrecker, PK Marlus Mays, WR Chad Setterstrom, OL Second Team: Adam Benge, RB Derrick Frost, P Jonathan Harrell, LB Matt Mitchell, DL Justin Sandy, DB **Honorable Mention:** Robert Hamre, DT Jarvis Phillips, SS Ben Sanderson, RS All-Newcomer: Jonathan Harrell, LB Jarvis Phillips, SS Benny Sapp, CB

#### UNI'S Gateway Conference All-Decade Team

First Team: William Freeney, LB (1990-92); James Jones, DL (1987-90); Brian Mitchell, PK (1989-91); Tim Mosley, P (1990-93); Chris Nuss, TE (1989-92); Bryce Paup, LB (1988-89); Kenny Shedd, WR/RS (1989-92) Honorable Mention: Andre Allen, LB (1991-94); Willie Beamon, DB (1989-90, 1992); Carl Boyd, RB (1985-87); Marc Hanssen, OC (1985-87)



# Captains

(1960-2002)

#### 1960

George Asleson, G Warren Hansen, HB Jerry Morgan, QB Charlie Schulte, C

#### 1961

Dan Boals, FB Carl Bowman, E Bruce Wiegmann, HB Wendell Williams, G

#### 1962

Dan Boals, FB Ted Minnick, T Duane Waters, C Bruce Wiegmann, HB

#### 1963

Jim Jackson, G Phil Minnick, FB Larry Thompson, HB Larry VanOort, C

#### 1964

Ken Beverlin, G Jim Jackson, G Phil Minnick, G Kent Stephenson, C

#### 1965

Ken Beverlin, G Loren Buser, FB Del Hammond, E Randy Schultz, FB

#### 1966

James Bosye, T Rick Price, E Phil Roberts, T Ralph Thomsen, FB

#### 1967

Terry Fox, HB Ray Pedersen, G/DT

#### 1968

Robert Hampton, T Thomas Pinkham, DB Phil Schooley, QB John Williams, LB

#### 1969

104

Jim Rudd, DG John Williams, LB

#### 1970

Mike Filer, SE Jim Luhring, DB Randy Ruisch, SE Gary Weber, QB

#### 1971

Mike Allen, DT Gene Dietrich, OT Jim Gorsch, FB Larry Skartvedt, FL

#### 1972

Walt Fieseler, CB Jerry Roling, DE Ken Rosenkrans, G Nelson White, DT Mike Woodley, FS

#### 1973

Steve Lounsberry, C Mike Woodley, FS

#### 1974

Pat Batten, HB Ed Brown, DT Charles Frisk, G Larry Norman, SS

#### 1975

Randy Erion, DT Bill Salmon, QB Jim Thomas, CB Michael Timmermans, G

#### 1976

Mel Campbell, NG Dallas Dieke, OT Nick Maragos, FS Tom Scalissi, RB

#### **1977** Kevin Barz, OT

William Clark, LB Bob Klavas, TE Neil Phipps, DT

#### 1978

Terry Allen, QB William Clark, LB David Erstad, FS Jim Pitlik, OG

#### 1979

Ed Arnold, LB Dana Deines, QB Kelly Ellis, TB Dave Erstad, FS

NCAA 1-AA PLAYOFFS

#### 1980

Owen Dockter, DT Skip Eckhardt, OG Kelly Ellis, TB Danny Todd, SS

#### 1981

Joe Anderson, LB Kelly Ellis, RB Jerry Griffith, DE Ken Harvey, SE John Root, S Steve Sandon, QB

#### 1982

Joe Anderson, LB Steve Ingalls, OT John Root, S Mike Tatoian, G

#### 1983

Scott Etzel, C James McFadden, LB Joe O'Brien, NT Marion Sanders, FL

#### 1984

Charles Jenkins, S Larry Miller, QB Joe O'Brien, DT Troy Thomas, OT

#### 1985

Bill Bealles, OT Mark Farley, LB Joe Fuller, DB

#### 1986

Carl Boyd, RB Spencer Cowan, LB Mark Farley, LB Mark Hanssen, C Mike Smith, QB

# 1987

Jeff Bealles, DE Carl Boyd, RB Mark Hanssen, C John Hill, LB

#### 1988

Chris Klieman, DB Bryce Paup, LB Russ Rubie, OG Steve Spoden, OT

#### **1989** David Campbell, OL Mark Hein, LB James Jones, LB Bryce Paup, LB

85

87

#### 1990

Mike Brinkman, DL Todd Eagen, DL Seth Bonnette, OL James Jones, LB Chris Klieman, DB

#### 1991

Brad Baumler, LB Steve Dhaemers, OT Kevin Keith, LB Duane Petersen, DB Pat Williams, OG

#### 1992

Peter Burns, LB William Freeney, LB Jay Johnson, QB Chris Nuss, TE Kenny Shedd, WR

#### 1993

Mike Hudnutt, OG Tim Mosley, SE/P Casey Smith, DE Joseph Wallace, S Kurt Warner, QB











90

91

92

93

#### 1994

Andre Allen, LB Jason McCleary, S Donald Mumma, C Brett O'Donnell, QB Paul Wolf, LB

#### 1995

Ryan Behr, OL Troy Dooley, RB Kevin Hammond, LB Matt Harken, TE Brian Moretz, NT

#### 1996

T.C. Barney, DE Steve Beard, QB Marcus Easter, DB Tim Miller, LB Jeff Stovall, RB Dedric Ward, FL

#### 1997

Jay Heimsoth, DT Tendai Muyengwa, LB Andy Pattee, OG

#### Travis Schipper, LB

#### 1998

Terrance Malone, DB Brad Meester, OC

#### 1999

Brad Meester, OC Matt Pedersen, LB

#### 2000

Eddie Berlin, WR Ryan Doak, DB Ryan Helming, QB

#### 2001

Brent Brown, DB Ryan Hannam, TE Mark Moothart, FB Adam Vogt, LB Matt Zehr, OG

#### 2002

Robert Hamre, DT Mark Moothart, FB Chad Setterstrom, OT

#### UNI Athletics Hall of Fame Football Inductees

- **1985:** Clyde "Buck" Starbeck, L.L. Mendenhall
- **1986:** Stan Sheriff, Dick Beetsch **1987:** Randy Schultz, Duane Josephson

1992: George Asleson, Kelly Ellis

1998: Carl Boyd, Philip Minnick

2000: Don Erusha, Darrell Mudra

2001: Eugene Fisher, Bryce Paup

2003: Leroy Dunn, John Gregory

2002: Lou Bohnsack, Kent Stephenson

From top left: Paul DeVan, Leroy Dunn,

Don Erusha, James Fox, John Gregory,

Jim Harmon, Paul Jones, Phil Minnick,

95

01

96

**Curly Steinkamp, Wendell Williams** 

94

1993: Burl Berry, Paul DeVan

1995: Wendell Williams

1996: Paul Jones

1997: Steve Wright

- 1988: Loren Buser, George Dutcher
- 1989: Dan Boals

Remmert

Harmon

**1990:** Jerry Morgan, Charlie Pastorino **1991:** August "Pudge" Camarata, Dennis

1994: James Fox, Curly Steinkamp, Jim

# All-Americans



**Dedric Ward** 

# FIRST TEAM

- 1937- Paul Jones, End\* 1949-Paul DeVan, Halfback\*\* 1952— Lou Bohnsack, Center\*\* 1955- LeRoy Dunn, Tackle\* 1956— Dick Formanek, Tackle\* 1960- Jerry Morgan, Quarterback\* George Asleson, Guard\*\* 1961- Wendell Williams, Guard\*\* 1962- Dan Boals, Fullback\* 1964— Randy Schultz, Fullback\*\* 1967- Ray Pedersen, Guard\*\* 1975— Mike Timmermans, Tackle\*\* 1985— Joe Fuller, Defensive Back+ 1987- Carl Boyd, Running Back+ 1990- Brian Mitchell, Placekicker\*\*+&\$ 1991- Brian Mitchell. Placekicker\*\*+&\$% 1992- Kenny Shedd, Wide Receiver+ Kenny Shedd, All-Purpose\*\*&% William Freeney, Linebacker+\$\*\*&% 1993- Andre Allen, Linebacker+ 1994— Andre Allen, Linebacker@\*\*& 1995- Dedric Ward, Flanker\*\*@%&\$
- 1996— Dedric Ward, Flanker@\*\*%\$^ 1999- Mike Furrey, Wide Receiver(\$
- Brad Meester, Center&@\*\*% 2000- Eddie Berlin, Wide Receiver&\$
- Ryan Doak, Defensive Back%&\$ Ryan Helming, Quarterback&
- 2001— Adam Vogt, Linebacker\*\*& Mackenzie Hoambrecker, Placekicker&%\$
- 2002- Mackenzie Hoambrecker, Placekicker\$@)~\*\*

# SECOND TEAM

- 1948- Jason Loving, Tackle\*\*
- 1959- Dennis Remmert, Tackle\* 1961- Wendell Williams, Guard\*
- 1973- Mike Woodley, Free Safety\*\*
- 1984— Joe O'Brien, Tackle\*\*
- 1986— Carl Boyd, Running Back#
- 1987-Carl Boyd, Running Back\*\*
- Jeff Bealles, End# 1989— David Campbell, Guard&\*\* Bryce Paup, Linebacker&
- 1990— Seth Bonnette, Tackle& Kenny Shedd, Returns\*\*



**Mike Furrey** 



**Eddie Berlin** 

- 1991- Kenny Shedd, Return\*\*% William Freeney, Linebacker% 1992— Scott Obermeier, Placekicker\*\* 1993— Andre Allen, Linebacker\*\*&%! 1994— Andre Allen, Linebacker% 1996- Dedric Ward, Flanker& Tyree Talton, Cornerback&\*\* 1997- Mike Furrey, Wide Receiver\*\*!!& Erik Nelson, Defensive Line% Matt Pedersen, Linebacker% 1998- Mike Furrey, Wide Receiver\*\* Matt Pedersen, Linebacker\*\* Brad Meester, Center% 1999- Mike Furrey, Wide Receiver&\*\* Ryan Helming, Quarterback% Brad Meester, Center(\*\* Matt Pedersen, Linebacker&% 2000- Eddie Berlin, Wide Receiver\*\*% Ryan Doak, Defensive Back\*\* Ryan Helming, Quarterback\*\* 2001- Mackenzie Hoambrecker\*\* 2002- Mackenzie Hoambrecker, Placekicker&% Chad Setterstrom, Offensive Tackle% THIRD TEAM 1946— Pudge Camarata, Halfback\*\* 1960- Jerry Morgan, Quarterback\*\*
- 1962- Dan Boals, Fullback\*\* 1975-Bill Salmon, Quarterback\*\*
- 1976— Nick Maragos, Free Safety\*\*
- 1981- Ken Harvey, Split End\*\* 1987- Mark Hanssen, Center\*\*
- Jeff Bealles, End\*\*
- 1988- Sherrod Howard, Tight End\*\*
- 1989-Bryce Paup, Linebacker\*\* 1992-Peter Burns, Linebacker%
- 1993— Tim Mosley, Wide Receiver/P&
- 1994— Jason McCleary, Defensive Back\*\*%
- 1995— Kevin Hammond, Linebacker% 1996- Tyree Talton,
- Returner/Cornerback& 1997- Mike Furrey, Wide Receiver%
- Matt Pedersen, Linebacker& 1998- Brad Meester, Center\*\*& Erik Nelson, Defensive End%
- Mike Furrey, Wide Receiver& 1999- Ryan Helming, Quarterback( Matt Pedersen, Linebacker(



2000- Brad Harms, Offensive Line& 2001— Chad Setterstrom, OL&% 2002- Chad Setterstrom, Offensive Line&

**Ryan Helming** 

# HONORABLE MENTION

1939—	Wendlen Burckhard, Halfback*
	Leo Kagan, Center*
1940—	Jim Podemski, Tackle*
	Hugh Roberts, Guard*
1945—	George Dutcher, Halfback*
1946—	Jason Loving, Tackle*
1947—	Paul DeVan, Halfback**
	Bob Williams, Halfback**
1950—	Eugene Fisher, Halfback**
1951—	Lou Bohnsack, Center**
	Maholon Kaylor, End**
	Ralph Capitani, Quarterback**
1956—	Ron Brinkley, Fullback*
1959—	Dennis Remmert, Tackle**
	Bob Hahn, Halfback**
1960-	George Asleson, Guard*
	Warren Hansen, Halfback*
1961—	John Raffensberger, End*
	Al Sonnenberg, Tackle*
	Howie Becker, Halfback*
	Dan Boals, Fullback***
1962	Ted Minnick, Tackle*
1963—	Jim Jackson, Guard**
	Larry Thompson, Halfback*
	Phil Minnick, Guard*
	Randy Schultz, Fullback*
	Phil Minnick, Guard**
	Doug Kover, Center**
	Bill Smith, Def. Halfback**
	Tom Barbatti, Def. Guard**
1969—	John Williams, Linebacker**
1969	Jim Rudd, Middle Guard**
1972—	Mike Woodley, Free Safety**
1979—	Owen Dockter, Tackle**
	Danny Todd, Defensive Back**
1980—	Chris Miliner, Running Back**
1985—	Mike Smith, Quarterback**
	Edward Grimes, End**
	Terry Orth, Tackle**
	Mark Farley, Linebacker**
	Moses Aimable, Defensive
	Back**
	Joe Fuller, Defensive Back**
1986—	Brian Baker, Tight End**
	MIL 0 11 0 1 1 188

Mike Smith, Quarterback\*\*+





Adam Vogt Mackenzie Hoambrecker

	Carl Boyd, F	lunning Back	**
	Jeff Bealles		
	Mark Farley	, Linebacker*	**+
	Clay Netusi		
1987—	- Mike Smith,		(**
	Louis Cox, G	iuard**	
	Sherrod Hov	ward, Tight E	nd**
	Kevin Ander	son, Cornerb	ack**
	- Sherrod Hov		nd%
	- Mike Fontar		
1991—	- Kenny Shed	d, Returns&,	
	<b>Receiver%</b>		
	- Kenny Shed		
1993-	- Jason McCl	eary, Defens	ive
	Back&		
1994—	- Dedric Ward	d, Flanker&%	)
		n, Tight End8	
	D.J. Mumma	a, Center&%	
	Matt Waller	; Kicker&%	
	Jason McCl	eary, Defens	ive
	Back&		
	Dan Bower,	Offensive Li	ne%
	Brian Moret	z, Nose Tack	le%
	Myron Glass	s, Defensive	Back%
1995	Brian Moret	z, Nose Tack	le%
1996—	Tim Miller, L	inebacker%	
		nn, Linebacke	er%
1997—	Andy Pattee	, Offensive L	ine%
	Tyree Talton	, Defensive	
	Back/Return	s%	
1998	Mike Furrey,	Wide Recei	ver%
	Matt Peders	en, Lineback	er%
1999—	Mike Furrey,	Returns%	
2000-	Brad Harms,	Offensive Li	ine%
	Ryan Helmir	ng, Quarterba	ack%
2001-	Adam Benge	e, RB/RS	
	Ryan Hanna		
	Jake Soliday	, WR/RS%	
	Adam Vogt,		
*William	son Ratings	American Fo	otball
	ated Press	Quarterly	
+Kodak 1	-AA I News 1-AA	!!ESPN/Sport (Teamlink.Con	
	II Gazette	~All-Americar	
&Sports	Network	Foundation	
\$Walter		)Professional	0
!College @AFCA	FUULDAII	Services, Inc	
WALT	ER PAYTO		)
1996	Dedric W	/ard, WR	5th

1996	Dedric Ward, WR	5th
1999	Ryan Helming, QB	14th
2000	Ryan Helming, QB	5th
BUCK	<b>BUCHANAN AWA</b>	RD
2001	Adam Vogt, LB	4th



Wide receiver Eddie Berlin was drafted in the fifth round by the Tennessee Titans, the 159th pick overall and the 21st receiver taken in the 2001 NFL draft. Berlin set school and Gateway Conference career records with 249 receptions



Tight end Ryan Hannam became UNI's 12th NFL pick when he was chosen last spring in the fifth round by the Seattle Seahawks. Hannam was a two-year starter for the Panthers. He was an honorable mention all-American by Don Hansen's National Weekly Football Gazette.

Strong safety Ken Harris signed a free agent contract

with the San Francisco 49ers in

May of 2002. Harris trans-ferred to UNI from Pittsburgh in

1999 and played in 2000 and

126 total

2001. He was the team's third-leading tackler in 2001 with



and Mike Furrey, but he finished his career as a Don Hansen's National Football Weekly Gazette honorable mention all-American receiver and return specialist, and a first team all-conference receiver and second team return specialist. He signed a free agent contract with the Arizona Cardinals last spring.

Offensive tackle Chad

Setterstrom signed a free


Orleans Saints this spring.

agent contract with the New





Defensive back Daryon Brutley signed a free agent contract in the spring of 2002 with the Buffalo Bills. He was taken in the third round by the Berlin Thunder of the 2003 NFL Europe free agent draft. Brutley was named second team all-conference and to the Gateway All-Newcomer Team in 2001. He played only one year for the Panthers after transferring from Southern Mississippi.



Punter **Derrick Frost** signed a free agent contract with the Philadelphia Eagles this spring Frost, a second team all-confer-ence choice in 2002, set school records for average in a game (52.0) and season (43.6) this past



NORTHERN INTE



Wide receiver Mike Furrey signed a free agent contract May 1 with the St. Louis Rams. An all-American who played for the Panthers from 1997-99, he signed a free agent contract with the Indianapolis Colts after his senior year in 2000 but was released. He also spent time in the New York Jets training camp in 2002 before heading to the Arena Football League's New York Dragons. He played the 2000 season with the Las Vegas franchise of the XFL. In 2002, he led the Dragons with 74

catches for 1,055 yards and 27 TDs on his way to being named the 2002 All-Ironman. He was leading the league with 108 recep-tions for 1,574 yards with just three games left on the schedule this spring and had 46 TDs (tying a league season record) with 288 points.

highest pick in the NFL draft when he was selected by the Jacksonville Jaguars in the second round, the 60th pick over-all, in 2000. He was a twotime all-American center for the Panthers

efensive back Jerome Peterson played only the 1999 season for the Panthers after transferring from Nebraska. He was a second team all-conference choice and was named to the All-Newcomer Team. He has gone on to play for the Edmonton Eskimos of the Canadian Football League.

#### All-American placekicker Mackenzie Hoambrecker signed a free agent contract with the San Diego Chargers this spring. Hoambrecker finished his collegiate career set-ting school records for longest field goal (59), goals attempted

in a game (6), and goals made in a game (5), which also is a

Gateway Football Conference record. He played in the 2003 Paradise Bowl. Brad Meester became UNI's



Two-time allplayer drafted overall, taken in Dolphins in 2001 and signed a free agent contract with the for the Panthers from 1993-96



1994 UNI starting quarterback Kurt Warner signed with the Iowa Barnstormers of the Arena League in 1995 after being cut by the Green Bay Packers. He signed with the St. Louis Rams in 1998 and played with Amsterdam prior to being named the NFL's and Super Bowl's Most Valuable Player in 1999 and 2001.

## Panthers in the Pros

## Panthers in the Pros (inactive)



Two-time all-American linebacker and Gateway Conference Defensive Player of the Year **Andre Allen** signed a free

agent contract in 1995

with the Philadelphia Eagles, but didn't survive the cut. He played for the London Monarchs of the World Football League six years ago, was with the lowa Barnstormers of the Arena League in 1997 and was traded to Nashville in 1998.

\*Defensive end **Willie T.C. Barney** played for the Panthers from 1993-96 and signed a contract with the Roughriders of the Canadian Football League in 1997. He played briefly for the Iowa Barnstormers in 1998.



Defensive back Willie

Beamon signed a free agent contract in 1993 with the New York Giants. He played several years there before moving over to the

Kansas City Chiefs in 1996, then returned to the Giants. He's currently inactive.

\*Linebacker **Peter Burns** played one year with the Cleveland Thunderbolts of Arena Football in 1993. He was a four-year letterman from 1989-92 and led the Panthers in tackles in 1992 with 163.



Loren Buser played for SCI from 1963-65. He was drafted by the Montreal Alouettes of the Canadian league, where he played two seasons.

\*Wide receiver **Alonzo Clayton** signed with the Quad City Steamwheelers of the AF2 in November of 2000. An all-conference pick with UNI, playing from 1994-97, he played for the Peoria Pirates of the Indoor Football League in 2000. He was in the Cincinnati Bengals' mini camp in 1998 before suffering an injury.

\*Running back **Troy Dooley** played for the Panthers from 1994-96 after transferring from UCLA. He signed with the Iowa Barnstormers of the Arena League in 1997, but later was cut.

\*Linebacker **William Freeney** signed with the Hamilton Tigercats of the Canadian Football League in 1993. He signed a contract with the Saskatchewan Rough Riders in 1994 and played with the lowa Barnstormers of the Arena League until a shoulder injury sidelined him in 1995. He spent the 1996 season with the Minnesota Fighting Pike of the Arena League.



Without waiting for the NFL draft, defensive back **Joe Fuller** signed with the Saskatchewan Rough Riders in 1985, where he played four years. He then played briefly with

the Minnesota Vikings, the San Diego Chargers, the Green Bay Packers, the Ottawa Roughriders and with the Shreveport Pirates of the CFL. He then played for the Minnesota Fighting Pike of the Arena League. He's no longer playing professionally.

\*After signing a free agency with the Buffalo Bills in 1995, defensive back **Myron Glass** signed with the Rhein of the World League of Football in 1996. He played for Milwaukee of the Arena League in 1998. Glass played for the Panthers from 1991-94.

\*Offensive lineman **Brad Harms** signed a free agent contract last spring with the Washington Redskins after being named a first team all-conference choice and an honorable mention all-American by Don Hansen's Weekly Football Gazette.

\*Defensive back **Todd Harrington**, who played for the Panthers from 1991-94, signed with the Iowa Barnstormers of the Arena League in 1995. He's no longer active.



Drafted in 1991, James Jones was selected by the Cleveland Browns in the third round as the 57th pick overall. He moved over to the Denver Broncos in 1995 and

began playing for Baltimore in 1997. He was traded to the Detroit Lions in 1999 and retired prior to the 2001 season.

\*A four-year letterman for the Panthers from 1991-94 and first team all-conference selection at defensive back his senior year, **Jason McCleary** signed with the Iowa Barnstormers in January of 2001. An injury cut short his debut season.

\*Phil Minnick played for the Panthers from 1961-64 at linebacker, fullback and guard. Upon graduation, he played linebacker five years with the Winnipeg Blue Bombers in the Canadian league. A captain, he was named to the Canadian All-Star teams in 1966 and 1969. Knee surgery forced the early end to his career. \*All-American placekicker **Brian Mitchel** signed his first professional contract in 1994 with the Shreveport Pirates of the CFL after graduating in 1992, but was released during preseason camp. He also spent time with the St. Louis franchise of Arena League.



Bryce Paup, a linebacker at UNI, was picked by the Green Bay Packers in the sixth round of the 1990 draft. He signed with the Buffalo Bills in 1995, when he was named the NFL Defensive

Player of the Year. He played for Jacksonville through the 1999 season and with the Minnesota Vikings in 2000. He retired prior to the 2001 season.

\*Assistant coach **Bill Salmon** was drafted in the 10th round by the Minnesota Vikings in 1976 but an off-season knee injury eventually led to the end of his playing career.

\*Quarterback **Steve Sandon** was drafted by the New England Patriots in the 11th round in 1982.



Running back **Randy Schultz** played football for State College of Iowa from 1963-65. He became the first SCI player to be drafted by the pros, going in the fifth

round to the Cleveland Browns. He played for the Browns from 1966-67 and the New Orleans Saints two more seasons.

\*Wide receiver and return specialist Kenny Shedd was drafted by the New York Jets in the fifth round of the 1993 draft. He signed with the Chicago Bears in 1994, but didn't make the final cut. He played for Barcelona of the World League of American Football before signing with the Oakland Raiders in 1996. He was picked up by the Washington Redskins in 2000. He's no longer playing.

\*Defensive back and return specialist **Tyree Talton** was drafted by the Detroit Lions in 1999 in the fifth round in a trade. He was claimed off waivers by the Oakland Raiders in October of that year, then was reclaimed by Detroit later in the season. After being released in 2000, he was drafted by the New York-New Jersey franchise of the XFL.

\*All-American offensive guard **Mike Timmermans** was drafted in the 17th round by the Green Bay Packers in 1976.

#### **FREE AGENTS**

Tom Jones—1974 Kansas City Chiefs Larry Skartveedt-1974 Minnesota Vikings Tom Jones—1975 Los Angeles Rams Charlie Frisk-1976 Atlanta Falcons Kevin Barz-1977 New York Jets Steve Wright-1981 Dallas Cowboys Ken Harvey-1982 Minnesota Vikings, 1983 San **Diego Chargers** Mike Daniels-1983 Winnipeg Blue Bombers Steve Ingalls-1983 Seattle Seahawks Jim Lanning-1983 Dallas Cowboys Terry Szopinski-1983 Arizona Wranglers Scott Etzel-1984 Kansas City Chiefs Joe O'Brien-1984 Kansas City Chiefs Steve Schonert-1984 Chicago Bears Mike Molstead-1985 Memphis Showboats Bill Bealles-1986 New Orleans Saints Steve Harris-1986 Minnesota Vikings Frank Ori-1986 Minnesota Vikings Troy Thomas-1986 Washington Redskins Allen Donnell-1987 Saskatchewan Roughriders Ken Knapczyk-1987 Chicago Bears (players' strike), Cincinnati Bengals Willie Beamon-1993 New York Giants, 1996 Kansas City Chiefs Tim Mosley-1994 Denver Broncos, 1995 Memphis Mad Dogs Kurt Warner-1994 Green Bay Packers, 1998 St. Louis Rams Andre Allen-1995 Philadelphia Eagles Myron Glass-1995 Buffalo Bills Alonzo Clayton-1998 Cincinnati Bengals Jay Heimsoth-1998 Kansas City Chiefs Mike Furrey-2000 Indianapolis Colts Jerome Peterson-2000 Edmonton Eskimos Brad Harms-2001 Washington Redskins Ryan Helming-2001 Kansas City Chiefs Daryon Brutley-2002 Buffalo Bills Ken Harris-2002 San Francisco 49ers Ryan Helming-2002 St. Louis Rams Jake Soliday-2002 Arizona Cardinals



Despite an abundance of offensive line talent, the Dallas Cowboys kept free agent **Steve Wright** as one of 18 athletes who made the Rookie Class of 1981

because of "the potential he displayed in training camp." He was traded to Baltimore in 1983 and became its starting right guard. He signed with the Michigan Panthers in December of 1984, with his contract assigned to the Invaders following consolidation. In the spring of 1987, he was picked up by the Los Angeles Raiders. He announced his retirement in June of 1994. He played tight end and tackle at UNI.



## Playoff/Bowl Appearances

#### 2001 DIVISION 1-AA FIRST ROUND December 1, 2001, at Charleston, IL (Attend. 6,824) UNI 10 15 14

Eastern Illinois 7 13 8 15 43 **Highlights:** UNI won just its second 1-AA road playoff game in history when it out-lasted third-ranked Eastern Illinois. UNI's 49 points scored tied a school playoff record for points, matching the 49 scored against Arkansas State in the 1987 quarterfinals. EIU's J.R. Taylor broke loose for a 49-yard rushing TD with 5:03 left in the second quarter to pull EIU within two points. A one-yard plunge by UNI's Adam Benge with 2:33 left put UNI up 23-14. Eastern

closed ranks again with a 39-yard pass play, but UNI's Adam Vogt blocked the PAT attempt and Daryon Brutley returned it for two UNI points. UNI never trailed in the second half, but EIU did close the gap to three points, 39-36, with 14:08 left in the game. After UNI went up 49-36 with 6:58 remaining on Mackenzie Hoambrecker's 27-yard field goal, EIU ended all scoring with 3:27 left on a three-yard pass play. run out the clock for the victory



10

49

a three-yard pass play. The Panthers were able to run out the clock for the victory. UNI's Adam Benge set school playoff records when he rushed for 177 yards and four TDs on 29 carries in the win over Eastern Illinois.

#### 2001 DIVISION 1-AA QUARTERFINALS December 8, 2001, at Cedar Falls, IA (Attend 9 525)

In secondar ofor					
Maine	7	14	7	0	28
UNI	14	7	14	21	56
<b>Highlights</b> :	Northern Iowa	advand	ced to	its fifth	1-AA set

**Highlights:** Northern Iowa advanced to its fifth 1-AA semifinal game with the victory. UNI set four school playoff records, including its 56 points. Mackenzie Hoambrecker was successful on all six PAT attempts, setting marks for made and attempted extra points. Ken Harris returned a 47yard interception for a TD with 6:12 left in the game for the final score, setting a new standard for interception return yards. Griff Jurgens threw for a career-high 299 yards and two TDs. Adam Benge rushed for 114 yards and TDs of three, 63 and five yards, giving him his eighth 100-yard-plus game of the season. The game was tied at 21 at the half and at 28 with 4:23 left in the third quarter before UNI busted loose for several key defensive plays and the 63-yard breakaway TD run by Benge.



#### 2001 DIVISION 1-AA SEMIFINALS December 15, 2001, at Missoula, MT (Attend. 18.848)

UNI	0	0	0	0	0
Montana	17	14	7	0	38
112.1.12.1.4.1.1.1	A 11				

**Highlights:** UNI ran into a buzz saw at no. 1-ranked Montana. The Grizzlies went up 3-0 on a 36-yard field goal with 9:03 left in the first quarter after the Panthers first held them with no score. UM missed on a 50-yarder with 10:29 left in the first period, but UNI's Brent Browner was flagged for roughing the kicker, which gave UM a first down on UNI's 18, leading to the first score. UNI's Griff Jurgens fumbled on the Panthers' own 30 and less than one minute later, UM went up 10-0. Jurgens injured his knee with 33 seconds left in the first period, and the game never was in hand after that. Tom Petrie came into the game in relief of Jurgens, completing 10-of-21 passes with no interceptions for 178 yards. Carlos Dallis recorded 17 tackles, including 13 solos.

#### 1996 DIVISION 1-AA FIRST ROUND November 30, 1996, at Cedar Falls, IA (Attend. 10,402)

astern Illinois	7	7	0	0	14
JNI	7	7	0	7	21
17 1 17 1 4 · · · · · · · · · · · ·		4.1		1404	1 1 5 1 1

**Highlights:** UNI defeated 14th-seed and 16th-ranked EIU in a game typical of the series between these two teams the outcome not decided until the final second. The Panthers scored the winning TD with 7:02 left in the game. EIU fumbled on its next two possessions, with UNI's Steve Beard intercepted in between. Then Beard fumbled and EIU got the ball back at the 3:19 mark. Eastern got down to UNI's two yard line. Quarterback Mike Simpson pitched to running back Chris Szarka, who in desperation threw an incomplete pass in the end zone to tight end Mike Mangan as time ran out.

#### 1996 DIVISION 1-AA QUARTERFINALS December 7, 1996, at Cedar Falls, IA (Attend 10,796)

[/////////////////////////////////////								
William & Mary	0	0	28	7	35			
UNI	17	10	8	3	38			
Highlights: UNI defe	Highlights: UNI defeated eighth-seed and seventh-ranked							
William & Mary, holding the Tribe to only 67 yards, including								
minus-27 rushing, in the first half while gaining 293 yards								
itself. But W&M came back to tie the score at 35 with 5:40								

left in the game. Matt Waller's 32-yard field goal with 2:13 left gave UNI the win. His field goal was set up by W&M's Darren Sharper's fumble on a punt return which was recovered by the Panthers at the Tribe 30. UNI's Dedric Ward fell just short of a 1-AA playoff record with 11 catches for 245 yards and two TDs. Jeff Stovall gained 55 yards and scored twice before leaving the game in the second half with an ankle injury. Steve Beard's 360 passing yards was a career high.

#### 1996 DIVISION 1-AA SEMIFINALS December 14, 1996, at Huntington, WV (Attend. 14,414)

0 0

7 3 14 7

UNI Marshall

Highlights: UNI's playoff nemesis, firstranked and no. 2 seed Marshall, pulled out another win to advance to the national championship game. It was the fourth time the Panthers fell one game short of making the title game. Alonzo Clayton's 58vard punt return set a school playoff record, while Marshall tied a UNI mark with four rushing TDs. Matt Waller's 44-yard blocked field goal at was a heartbreaker and would have put down at intermission



0 14

14

31

rushing TDs. Matt Waller's 44-yard blocked field goal at the end of the first half was a heartbreaker and would have put the Panthers only a TD

#### 1995 DIVISION 1-AA FIRST ROUND November 25, 1995, at Murray, KY (Attend. 7,633)

M

NI	7	14	7	7	35	
lurray State	0	14	7	13	34	
Salella have tible at				e 1	1 0	

Highlights: UNI advanced to the guarterfinal round after defeating fourth-ranked and fourth seed Murray State. The victory marked UNI's first road win in the 1-AA playoffs following five losses. The Panthers were one of two lower seeds to win their first-round games. UNI never trailed in the game. Alonzo Clayton tied a school playoff record with three TDs. MSU tied the game at 21-all with 9:05 left in the third guarter, but Chris Berg's 60-yard pass to Matt Harken with nine seconds left put the Panthers back up 28-21. MSU tied the game again with 10:24 remaining and Berg's 13-yard pass to Dedric Ward gave UNI a 35-28 lead. Matt Waller's fifth extra point of the day also tied a school playoff record. With 1:26 left, MSU scored on a seven-yard run, but Clayton blocked the extra point, snapping a streak of 79 straight PATs, Ward recovered the ensuing onside kick and UNI was able to run out the clock.

## Playoff/Bowl Appearances

#### **1995 DIVISION 1-AA** QUARTERFINALS December 3, 1995, at Hungtington, WV

14,472)					
	14	0	3	7	24
	21	0	7	13	41

Marshall Highlights: UNI, ranked 18th and seeded 16th, fell to sixth-ranked and fifth seed Marshall. The Panthers never led in the dame but did tie it twice. the last at 14-all with 5:23 left in the first quarter. The closest they could get after that was 21-17 with 10:30 left in the third quarter on a 42-yard field goal by Matt Waller. The Panthers but gained only 36 yards rushing to Marshall's 251.

(Attend.

UNI



Matt Waller's 42-yard field kept up in the passing game, goal with 10:30 left in the third quarter pulled UNI to within 21-17 in the 1995 quarterfinals at Marshall.

#### **1994 DIVISION 1-AA FIRST ROUND** November 28, 1994, at Missoula. MT (Attend. 7,958)

UNE 6 0 7 20 Montana 7 10 0 6 23 Highlights: UNI's fifth straight playoff appearance ended

for the second year in a row in a first-round loss. The Panthers had chances to tie the game or go for the win on its last series, but Jeff Stovall was stopped for a loss of three vards on the Grizzlie 16 on a third-and-one play, and Matt Waller's 36yard field goal attempt failed with 1:34 left in the game. Sylvester Brown rushed for a game-high 147 yards on 13 carries and Dedric Ward caught two passes for 77 yards, but UNI could not contain UM's Dave Dickenson, who completed 38-of-50 passes for 436 yards for a game-high 147 yards and two TDs. His leading receiver was Shalon Baker with eight catches for 145



Sylvester Brown rushed on 13 carries in UNI's 23-20 loss at Montana in the 1994 first round.

#### **1993 DIVISION 1-AA FIRST ROUND** November 27, 1993, at Boston, MA (Attend. 6,882)

vards.

UNI 0 0 0 21 9 Boston University 0 6 7 8 0 6 27 Highlights: UNI, ranked 13th in the final Sports Network poll, traveled to sixth-ranked and fourth-seeded Boston University for the first round. After leading 12-6 at halftime and seemingly having the game under control with a 21-6 lead with 11:07 remaining in the third quarter, the Terriers began their comeback bid following a 48-yard fumble recovery return with 6:48 left in the third. Boston tied the game at 21-all with 3:14 left in the game.

In the first overtime, UNI's Todd Harrington intercepted a BU pass on the one-yard line and Scott Obermeier's 20-yard field goal attempt hit the right upright. Obermeier missed a

32-yard attempt in the second overtime. After BU's 33-yard field goal attempt was blocked by Myron Glass, Andre Allen was flagged for a questionable facemask penalty and the Terriers got the ball back on the eight yard line. Two plays later. BU's Zack Burwell scored from four vards out to advance to the guarterfinal round.

UNI gained 362 yards, 263 passing, to Boston's 346, 300 passing. Jeff Stovall rushed 35 times for 122 yards, while Kurt Warner completed 15-of-28 passes with one interception and one TD

1992 DIVISION 1-	AA					
FIRST ROUND						
November 28, 1992, at Cedar Falls, IA						
(Attend. 13,149)						
Eastern Washington	0	7	0	7		
UNI	0	17	0	0		

Highlights: UNI, ranked third in the final NCAA poll, hosted 14th ranked Eastern Washington in the first round and advanced to the guarterfinal round with the 17-14 win. EWU's Alex Lacson missed a 49-yard field goal with four seconds left in the game to preserve UNI's win. The Panthers led 17-7 at halftime on a 41-yard field goal by Scott Obermeier, a 17-vard pass from Jay Johnson to Tim Mosley and a 19-yard pass from Johnson to Kenny Shedd. EWU scored on a one-yard run with 3:02 left in the half. It made the game close when Lavon Major returned a blocked Obermeier field goal attempt 89 yards for the score with 11:59 left in the game, but UNI's defense knuckled under, holding the Eagles to only 186 yards in total offense, including 35 rushing. UNI gained 253 yards, only 29 on the around.

#### **1992 DIVISION 1-AA** QUARTERFINALS December 5, 1992, at Cedar Falls, IA (Attend. 13,375)

McNeese State	0	0	7	0	7
UNI	7	15	7	0	29
					-

Highlights: UNI took advantage of seven McNeese State turnovers to advance to the semifinal round. UNI scored on TD passes of 31, 11 and 12 yards by Jay Johnson, including two to Tim Mosley, on a safety blocked out of the end zone by Willie Beamon and on a one-yard run by linebacker William Freeney. Johnson's other TD pass was an 11-yarder to all-American Kenny Shedd, who missed the second half after running into the wall. MSU's only score of the game came on a 100-vard kickoff return which opened the second half, setting a school and 1-AA playoff record. The

Cowboys' seven turnovers were more than they had given up in all of its previous three games. Freshman Kerry Joseph was intercepted four times and he had only four total heading into the game. MSU's running game, a strength all season, was limited to 62 yards, with freshman Henry Fields gaining a game-high 91 yards. Joseph completed nine-of-24 passes for 102 yards. UNI gained 96 yards rushing and Johnson completed 19-of-39 passes with one interception for 222 yards.



**Tim Mosley caught two TD** passes in UNI's 29-7 win over McNeese State in the 1992 quarterfinals.

#### 1992 1-04 SEMIFINALS December 12, 1992, at Cedar Falls, IA (Attend. 14,682)

Youngstown State 6 ۵ 19 7 6 UNI 0 0 7 0 7

Highlights: UNI hosted seventh-ranked and defending national champion Youngstown State. Despite holding YSU to 253 yards, over 100 yards below its average, and containing rushing threat Tamron Smith to 98 yards, the Panthers couldn't overcome three lost fumbles, an interception, the fact that all-American Kenny Shedd played only in the first half with a hip pointer, and a 71-yard punt return for a TD on YSU's first possession to put the Penguins up 7-0. The loss broke UNI's 25-game home winning streak. UNI's only score was a one-yard run by Jay Johnson with eight seconds left in the third guarter. YSU scored on the punt return and four field goals, the longest being 54 yards. UNI compiled 319 vards

#### **1991 DIVISION 1-AA FIRST ROUND** November 30, 1991, at Cedar Falls, IA (Attend. 8,723)

0	7	14	0	21
14	10	7	7	38

Weber State Highlights: UNI

UNI

14

17

advanced to the guarterfinal game with its win over 13th-ranked Weber State in the UNI-Dome. UNI held the potent Wildcat offense to 383 yards in total offense, including only 71 rushing yards. The Panthers gained a season-high 486 yards, including 266 on the ground, half of that coming from Tank Corner who carried the ball 26 times for 137 14-25 passes for 220 yards and three TDs.



Tank Corner gained 137 of UNI's yards. UNI guarterback 266 rushing yards on 26 carries Jay Johnson completed in UNI's 38-21 win over Weber State in the 1991 first round game.

13

#### **1991 DIVISION 1-AA QUARTERFINALS** December 7, 1991, at Huntington, WV

tend. 16,889)					
I	10	3	0	0	
rshall	21	14	3	3	

Ma 41 Highlights: The fourth-ranked Panthers couldn't contain the nation's no. 1 passer and his contingent at Marshall University. UNI was held to 295 yards in total offense, including only 66 on the ground, while the Thundering Herd compiled 509 yards, including 344 through the air. The Panthers trailed 35-13 at the half and failed to score in the last two guarters, but did pick up the defense and held Marshall to only six points in the second half.



## Playoff/Bowl Appearances

1990 DIVISION	1-AA				
FIRST ROUND					
November 24, 19	90, at Boi	se, ID			
(Attend. 11,691)					
UNI	0	3	0	0	
Boise State	6	0	7	7	
	1 1 4 4				

**Highlights:** UNI, ranked 11th in the nation, lost to 10thranked Boise State. The Panthers obviously struggled offensively, compiling only 156 yards in total offense to the Broncos' 260 yards. UNI could manage only a minus-five yards rushing. Sophomore quarterback Jay Johnson, who led the Gateway Conference in passing efficiency, completed only 13 of 45 passes for 161 yards and had six interceptions, only one less than he had thrown during the entire regular season. UNI's only scoring came on a 29-yard field goal by all-American Brian Mitchell.

3

20

#### 1987 DIVISION 1-AA SEMIFINALS December 12, 1987, at Monroe, LA (Attend. 14,443)

UNI ٥ 14 41 7 20 0 Northeast Louisiana 7 28 0 6 3 44 Highlights: UNI played without the services of Kodak All-American running back Carl Boyd, who broke his leg the week before against Arkansas State. The Panthers, ranked fourth, trailed 35-14 at the half but they came back to score seven unanswered points in the third period. In the fourth, they scored 20 more and tied the game with seven seconds left in regulation on a five-yard pass from Mike Smith to Sherrod Howard. The two-point conversion pass to Woody Wright sent the game into overtime. UNI's Errol Peebles fumbled on NLU's three in the first overtime possession. NLU's Teddy Garcia missed a 41-yard field goal on the Indians' first play, but he connected on his next 41-yard attempt to give NLU the lead. UNI's Danny Helmer missed a 38-yard field goal to give NLU the victory. Wright, replacing the injured Boyd in his first start, rushed for 112 yards on 20 carries. Smith's six TD passes set a playoff record.

#### 1987 DIVISION 1-AA QUARTERFINALS December 5, 1987, at Cedar Falls, IA

6 15

(Attend. 6,100) Arkansas State

UNI

Highlights: The Panthers defeated 12th ranked and 1986's national runner-up to advance to the semifinals. The Panthers took advantage of three Arkansas State fumbles in the fourth quarter to stretch the margin. UNI compiled 530 yards to ASU's 363. Kodak All-American Carl Boyd rushed for 124 yards before breaking his leg late in the game, while Wes Anderson caught five passes for 121 yards.



14 0

21

28

49

All-American Carl Boyd rushed for 124 yards against Arkansas State before breaking his leg late in the game.

#### **1987 DIVISION 1-AA** FIRST ROUND November 28, 1987, at Cedar Falls, IA (Attend. 3,887) 7 Youngstown State 7 7 7 28 10 14 UNI 7 0 31

**Highlights:** UNI foiled a Youngstown State attempt at a comeback, intercepting a Penguin pass and holding YSU on two consecutive fourth down conversions in the fourth quarter. YSU scored its last TD with only 8:51 left in the game, necessitating the Panthers' heroics to preserve the win. Even with the interception and fourth down saves, UNI's Carl Boyd fumbled the ball at Youngstown's 20 with just over a minute to play. The Penguins drove to UNI's 23, but missed a 40 yard field goal with seconds left. Boyd rushed for 126 yards on 23 carries.

#### 1985 DIVISION 1-AA SEMIFINALS December 14, 1985, at Cedar Falls, IA (Attend. 12,300)

Georgia Southern 40 14 3 7 16 UNI 14 6 3 10 33 Highlights: Georgia Southern brought its "Hambone" offense to the UNI-Dome. The Eagles scored their last TD with only 34 seconds left in the game after UNI had tied the contest at the 2:44 mark. The game see-sawed back and forth until it came down to which team had last possession, or at least enough time to make a score possible. The game was tied four times.

#### 1985 DIVISION 1-AA QUARTERFINALS December 7, 1985, at Cedar Falls, IA (Attend. 6,220)

 Eastern Washington
 0
 0
 7
 7
 14

 UNI
 10
 7
 0
 0
 17

 Highlights:
 UNI took a 10-0 first quarter lead on a 32 yard

field goal by Kevin Mote and a 13 yard pass from Mike Smith to Brian Baker, who later broke his hand. The Panthers had a 17-0 halftime advantage but didn't score

again, while EWU pulled to within 10 points in the third period and scored its last TD with 12:47 left in the game on an 84 yard punt return. The Eagles got as far as their own 44 with time running out on the clock, but the quarterback was sacked for a loss of four on a fourth down play. Errol Peebles rushed for 129 yards on 26 carries, his fifth 100-plus game of the vear.



Errol Peebles rushed for 129 yards on 26 carries, his fifth 100-plus game of the year, in UNI's 17-14 win over Eastern Washington in the 1985 quarterfinals. 
 1975 DIVISION II PLAYOFFS

 (First Round)

 November 29, 1975, at Cedar Falls, IA

 (Attend. 2,500)

 Western Kentucky
 0
 7
 7
 0

 UNI
 6
 0
 0
 6

**Highlights:** In what has since been dubbed the "Mud Bowl", UNI struggled with Western Kentucky in heavy rain, 42-degree temperatures

and a 16 mph wind in the last game to be played in O.R. Latham Stadium. The Panthers closed to within two points when they rallied with 12:25 left in the game. The last TD was set up when Jim Fransen put WKU in a hole by booting a 64yard punt to its one vard line. UNI had two chances to cash in in the final period but two errant field goals by Fransen buried the Panthers' chances deep into the muddy field. Fransen missed from 38 and 27 yards.



14

12

Jim Fransen found kicking in heavy rain and wind difficult in the last football game to be played in O.R. Latham Stadium.

#### 1964 PECAN BOWL

 December 12, 1964, at Abilene, TX

 State College of Iowa
 7
 6
 6
 19

 Lamar Tech
 3
 0
 7
 17

Highlights: In the first NCAA-sanctioned Pecan Bowl, UNI scored an impressive victory over Lamar Tech behind a sensational performance by two-time All-American fullback Randy Schultz. Schultz ran for 160 vards on 38 carries and scored two TDs. He was named outstanding back of the game and teammate Loren Buser received the outstanding lineman award.



Two-time all-American Randy Schultz ran for 160 yards and two TDs in the Panthers' 19-17 win in the 1964 Pecan Bowl.

#### 1960 MINERAL WATER BOWL

November 26, 1960, at Excelsior Springs, MO Highlights: Iowa State Teachers College ran into a bulldozer from Hillsdale College (MI) which won the contest 17-6. The Panthers never really got going after finishing the season with a fine 9-0 record and winning the North Central Conference title.

10. Hofstra

13. UNI

18. Idaho

11. Georgia Southern

14. Eastern Illinois

15. James Madison

19. William & Mary

22. Northern Arizona

25. Middle Tennessee State

1996 (Sports Network)

Marshall

Montana

**Troy State** 

Furman

10. Delaware

12. Villanova

11. Jackson State

13. Western Illinois

14. Florida A&M

15. Nicholls State

16. Eastern Illinois

19. Dartmouth

20. Howard

24. Dayton

Sept. 30-Final)

Poll

Poll

University of Northern Iowa 111

17. New Hampshire

18. Youngstown State

21. Stephen F. Austin

22. Appalachian State

25. James Madison

23. Southwest Missouri

(Highest Ranking: No. 3, 2nd

time, nine consecutive weeks

Not Ranked in Sports Network

Sports Network Preseason Poll)

Not Ranked in Sports Network

1997 (Sports Network)

(Highest Ranking: No. 3 in

1998 (Sports Network)

(Highest Ranking: No. 5

Preseason-Sept. 6)

William & Mary

Northern Arizona

Murray State East Tennessee State

(Highest Ranking: No. 11 two

consecutive weeks Oct. 23-Oct.

16. Jackson State

17. Florida A&M

20. Richmond

21. Boise State

23. Connecticut

30)

1

2.

3. UNI

4.

5.

6.

7.

8.

9.

24. Indiana State

Eastern Kentucky

**Boston University** 

Youngstown State

Howard

Marshall

11. Idaho

13. UNI

10. William & Mary

12. Central Florida

14. Stephen F. Austin

17. Eastern Kentucky

19. Western Kentucky

20. Eastern Washington

21. North Carolina A&T

22. Tennessee Tech

23. Alcorn State

24. Towson State

Preseason)

1

2.

3.

4.

5.

6.

7.

8. Idaho

9.

11. UNI

12. Troy State

25. Massachusetts

(Highest Ranking: No. 4

1994 (Sports Network)

**Boise State** 

Marshall

Montana

Youngstown State

Eastern Kentucky

McNeese State

James Madison

Appalachian State

10. Boston University

13. New Hampshire

16. Middle Tennessee

17. Grambling State

19. William & Mary

21. Stephen F. Austin

24. Western Illinois

25. Northern Arizona

(Highest Ranking:

Montana

Marshall

Delaware

**Trov State** 

Murray State

No. 3 Sept. 5)

1

2.

3.

4.

5.

6.

7.

8.

9.

23. South Carolina State

1995 (Sports Network)

McNeese State

Stephen F. Austin

Appalachian State

Southern University

20. Central Florida

22. Hofstra

14. Pennsylvania

15. North Texas

18. Alcorn State

16. Pennsylvania

18. Delaware

15. Southern University

6.

7.

8.

9

## I-AA National Polls

10. Weber State

11. Western Kentucky

15. Youngstown State

16. North Texas State

19. Sam Houston State

(Highest Ranking: No. 4 NCAA

Poll Sept. 28 and two consecu-

tive weeks at end of season)

Not Ranked in NCAA Poll

Georgia Southern

Stephen F. Austin

Appalachian State

Southwest Missouri

10. Middle Tennessee State

William & Mary

12. Eastern Kentucky

14. Youngstown State

15. Eastern Illinois

17. Jackson State

18. Connecticut

1990 (NCAA)

Nevada

20. UNI

30)

1.

2

3.

4.

5.

6.

7.

8.

9.

10

11. UNI

12. Furman

15. The Citadel

17. Dartmouth

16. Jackson State

13. Idaho

19. Nevada-Reno

(Highest Ranking: No. 17 Oct.

Middle Tennessee State

Youngstown State

Georgia Southern

Eastern Kentucky

William & Mary

Massachusetts

14. Northeast Louisiana

Holy Cross

**Boise State** 

Southwest Missouri

13. Grambling

16. Villanova

NCAA Preseason Poll)

(Highest Ranking: No. 8 in

20. Delaware State

12. Arkansas State

13. Maine

14. Marshall

17. Richmond

1988 (NCAA)

1989 (NCAA)

Furman

Idaho

Holy Cross

Montana

1

2.

3.

4

6.

7.

8. Maine

9.

18. Howard

#### 1984 (NCAA)

- 1. Alcorn State
- 2. Montana State Rhode Island
- 4. Boston University
- 5. Indiana State
- 6. Mississippi Valley State Middle Tennessee State
- 8. Eastern Kentucky
- 9. Louisiana Tech
- 10. Arkansas State
- 11. New Hampshire
- 12. Richmond
- 13. Murray State
- 14. Western Carolina
- 15. Holy Cross
- 16. Furman
- 17. Tennessee-Chattanooga
- 18. UNI
- 19. Delaware
- 20. McNeese State

#### 1985 (NCAA)

- 1. Middle Tennessee State
- 2. Furman
- Nevada-Reno
- 4. UNI
- 5. Idaho
- 6. Arkansas State
- 7. Rhode Island
- 8. Grambling
- 9. Georgia Southern
- 10. Akron
- 11. Eastern Washington
- 12. Appalachian State Delaware State
- 14. Louisiana Tech
- 15. Jackson State
- 16. William & Mary
- 17. Murray State
- 18. Richmond
- 19. Eastern Kentucky

20. Alcorn State (Highest Ranking: No. 4 two

consecutive weeks in NCAA Poll)

#### 1986 (NCAA)

Not Ranked in NCAA Poll (Highest Ranking: No. 8 NCAA Poll Oct. 6)

#### 1987 (NCAA)

- 1. Holy Cross
- 2. Appalachian State
- 3. Northeast Louisiana
- 4. UNI
- 5. Idaho
- 6. Georgia Southern
- 7. Eastern Kentucky
- 8. James Madison

UNIPANTHERS.COM

9. Jackson State

- 18. Central Florida
- 19. New Hampshire

North Carolina A&T (Highest Ranking: No. 10 Oct. 15)

#### 1991 (NCAA)

- 1. Nevada
- 2. Eastern Kentucky
- 3. Holy Cross

#### 4. UNI

- 5. Alabama State
- 6. Delaware
- Villanova
   Marshall
- 9. Middle Tennessee State
- 10. Samford
- 11. New Hampshire
- 12. Sam Houston State
- 13. Youngstown State
- 14. Western Illinois
- 15. Weber State
- 16. James Madison
- 17. Appalachian State
- 18. Northeast Louisiana
- 19. McNeese State
- 20. The Citadel

Furman (Highest Ranking: No. 4 six consecutive weeks)

#### 1992 (NCAA)

1. The Citadel Northeast Louisiana

#### 3. UNI

- 4. Middle Tennessee State
- 5. Idaho
- 6. Marshall
- 7. Youngstown State
- 8. Delaware
- 9. Samford
- 10. Villanova
- 11. McNeese State
- 12. Eastern Kentucky
- 13. William & Mary
- 14. Eastern Washington
- 15. Florida A&M
- 16. Appalachian State
- 17. North Carolina A&T
- 18. Alcorn State
- 19. Liberty
- 20. Western Illinois
- (Highest Ranking: No. 1 five consecutive weeks

1993 (Sports Network)

Georgia Southern

Northeast Louisiana

**Troy State** 

Montana

5. McNeese State

Oct. 5-Nov. 2)

1.

2.

3.

4.



## I-AA National Polls

4-7

7

.364

#### 1999 (Sports Network) 1. Georgia Southern

Youngstown State

2.

4. UNI

6.

7.

5. Lehigh

10. Maine

11. Hofstra

Appalachian State

Sam Houston State

8. Grambling State

12. Western Kentucky

14. Northwestern State 15 Voungstown State

13. McNeese State

9. Eastern Illinois

3.	Illinois State	
4.	Florida A&M	
5.	Hofstra	
6.	Troy State	
7.	Massachusetts	
	Montana	
9.	Appalachian State	
	North Carolina A&T	
11.	Tennessee State	
12.	Furman	
13.	James Madison	
14.	Lehigh	
15.	UNI	
16.	Northern Arizona	
17.	Southern University	
18.	Colgate	
19.	Jackson State	
20.	Portland State	
21.	Elon College	
22.	Stephen F. Austin	
23.	South Florida	
24.	Villanova	
25.	Brown	

#### 2000 (Sports Netwo 1. Georgia Southern 2. Montana 3. Delaware Appalachian State 4. Western Kentucky 5.

3. Georgia Southern

1	1. Tennessee State	15. Youngstown State	L				
	2. Furman	16. Northern Arizona	OF	100		1935	0-0
	3. James Madison	17. William & Mary	SE	ASO	N	1936	0-0
		,	05		00	1937	12-14
	4. Lehigh	18. Eastern Kentucky	UF	PENE	KS	1938	10-0
	5. UNI	19. Harvard	(53-4	4.7)		1939	12-0
	6. Northern Arizona	20. Villanova		-	Onnont		
	7. Southern University	21. Rhode Island	Year		Opponent	1940	0-20
1	8. Colgate	22. Florida A&M	1895	12-10	Coe	1941	21-0
1	9. Jackson State	23. Tennessee Tech	1896	5-10	Coe		
2	0. Portland State	24. Pennsylvania	1897	56-0	Waterloo	1942	38-0
2	1. Elon College	25. Tennessee State			High School		000
2	2. Stephen F. Austin	(Highest Ranking: 4th Final	1898	23-0	Waterloo	1943	
	3. South Florida	Poll)			YMCA	1944	
	4. Villanova	,	1899	0-22	lowa	1945	38-14
_	5. Brown	2002 (Sports Network)	1900	42-0	Waterloo	1946	6-6
	lighest Ranking: No. 5 Sept.	Not ranked in Sports Network			High School	1040	00
	-		1901	11-6	Cornell	1947	14-31
Z	7)	Poll	1902	5-63	lowa	1948	7-27
		(Highest Ranking: 2nd-Sept. 2)	1903	0-0	Iowa Training	1949	6-20
	000 (Sports Network)		1904	76-5	Iowa Training	1343	0-20
1		UNI in the Final 1-AA Top 10	1905	23-6	Waterloo	1950	13-34
2	. Montana	1985 4th			High School	1900	13-34
3	. Delaware	1987 4th	1906		No Football	1951	6-48
4	. Appalachian State		1907		No Football	1331	0-40
5	Western Kentucky	1991 4th	1908	54-0	Fairbank High	1952	12-14
	Richmond	1992 3rd			School	1953	20-34
7	Hofstra	1996 3rd	1909	28-0	Charles City	1900	20-34
	. Lehigh	2001 4th	1910	63-0	Lennox	1954	21-42
9	5		1911	27-0	Waterloo	1954	Z1-4Z
	0. Furman	The 1992 Panther football			High School	1055	20.7
		team was ranked no. 1 in the	1912	7-35	lowa	1955	26-7 20-0
	1. Youngstown State	nation for five consecutive	1913	3-45	lowa	1956	12-34
	2. Western Illinois	weeks, from Oct. 5 through	1914	6-0	Des Moines	1957	
	3. Grambling State	Nov. 2. It finished the year	1915	7-25	Dubuque	1958	29-12
	4. Florida A&M	ranked no. 3.	1916	0-12	Iowa State	1959	22-15
1	5. Portland State	Tanked no. o.	1917	42-0	lowa	1960	41-16
1	<ol><li>McNeese State</li></ol>				Wesleyan	1961	37-6
1	7. Eastern Illinois		1918	0-28	Morningside	1962	27-6
1	8. Weber State		1919	0-14	Cornell	1963	12-11
1	9. UNI		1920	0-10	Coe	1004	447
2	0. Bethune-Cookman		1921	7-13	Coe	1964	14-7
	1. North Carolina A&T		1922	3-0	Cornell	1005	7 40
	2. Tennessee Tech		1923	0-0	St. Ambrose	1965	7-10
	3. Wofford		1924	0-3	St. Ambrose	1000	0.04
_	4. Illinois State		1925	30-0	Ellsworth	1966	0-21
			1926	20-0	St. Thomas		
	5. Southwest Texas		1927	6-6	St. Thomas	1967	3-7
	Highest Ranking: No. 10 Pre-		1928	0-32	Coe		
S	leason)		1929	0-7	Coe	1968	13-24
			1930	6-0	Loras		
2	001 (Sports Network)		1931	19-0	Loras	1969	14-24
1	. Montana		1932	7-0	Loras		
2	. Furman		1933	12-0	Loras	1970	0-21
0	Coordia Couthorn		1004	10.0	0	1	

Only)

Western Illinois ('88, '91, '96, '97, '98, '00, '02)

#### Gateway Teams' Records in 1-AA Tournament Play (GFC Seasons W-L Team (Years Played) Yrs. Pct. Eastern Illinois ('86, 89, '95, ) 2-3 .400 3 Illinois State ('98, '99) 2 2-2 .500 .524 UNI ('85, '87, '90, '91, '92, '93, '94, '95, '96, '01) 10 11-10 Southwest Missouri State ('89, '90) .333 2 1-2

		(88, 91, 96, 97	, 98, 00,	UZ)	/	4-/	.304	
		ky ('01, '02)			2	4-1	.800	
Youngs	stown Sta	te ('97, '99, '00)			3	7-2	.778	
			1935	0-0	Cornell	1 1971	9-22	Northeast
SE.	ASO	N	1936	0-0	lowa State	15/1	5 22	Missouri State
			1937	12-14	lowa State	1972	41-6	Wisconsin-
OP	ENE	RS	1938	10-0	Grinnell	10/2	11 0	Stevens Point
(53-4	4 7)		1939	12-0	Northeast	1973	13-0	Pittsburg State
-			1000	12 0	Missouri State	1974	31-22	Pittsburg State
Year		Opponent	1940	0-20	Creighton	1975	14-8	Eastern Illinois
1895	12-10	Coe	1941	21-0	South Dakota	1976	7-41	Northern
1896	5-10	Coe			State			Michigan
1897	56-0	Waterloo	1942	38-0	South Dakota	1977	21-31	Northeast
4000		High School			State			Missouri State
1898	23-0	Waterloo	1943		No Football	1978	15-12	Wisconsin-
1000	0.00	YMCA	1944		No Football			Whitewater
1899	0-22	lowa	1945	38-14	Central	1979	0-13	Minnesota-
1900	42-0	Waterloo	1946	6-6	South Dakota			Morris
1001	11.0	High School			State	1980	8-32	@Nebraska-
1901	11-6	Cornell	1947	14-31	Iowa State			Omaha
1902	5-63	lowa	1948	7-27	Iowa State	1981	30-39	Drake
1903 1904	0-0 76-5	Iowa Training	1949	6-20	Western	1982	13-40	@Drake
	23-6	Iowa Training			Michigan	1983	34-10	Drake
1905	23-0	Waterloo High School	1950	13-34	South Dakota	1984	37-0	Winona State
1906		No Football			State	1985	9-24	@Drake
1907		No Football	1951	6-48	South Dakota	1986	16-16	@Mankato
1908	54-0	Fairbank High			State			State
1300	54-0	School	1952	12-14	Drake	1987	34-31	@McNeese
1909	28-0	Charles City	1953	20-34	Central			State
1910	63-0	Lennox			Michigan	1988	10-59	@Pittsburgh
1911	27-0	Waterloo	1954	21-42	Central	1989	14-22	Mankato State
		High School			Michigan	1990	30-9	Southern
1912	7-35	lowa	1955	26-7	Hastings	1001	00 F	Illinois
1913	3-45	lowa	1956	20-0	Drake	1991	30-5	McNeese
1914	6-0	Des Moines	1957	12-34	Drake	4000	04.40	State
1915	7-25	Dubuque	1958	29-12	Bradley	1992	21-18	@McNeese
1916	0-12	Iowa State	1959	22-15	Bradley	1002	10-27	State @McNeese
1917	42-0	lowa	1960	41-16 37-6	Mankato State	1993	10-27	State
		Wesleyan	1961 1962	27-6	Bradley Bradley	1994	28-14	@lowa State
1918	0-28	Morningside	1963	12-11	Northern	1995	7-26	@Stephen F.
1919	0-14	Cornell	1505	12-11	Michigan	1333	7-20	Austin
1920	0-10	Coe	1964	14-7	Northern	1996	31-21	@Southern
1921	7-13	Coe	1504	14-7	Michigan	1330	01-21	Utah
1922	3-0	Cornell	1965	7-10	Northern	1997	0-66	@lowa
1923	0-0	St. Ambrose	1000	/ 10	Michigan	1998	13-10	@Eastern
1924	0-3	St. Ambrose	1966	0-21	Northern	1000	10 10	Michigan
1925	30-0	Ellsworth	1000	0 21	Michigan	1999	41-17	@McNeese
1926	20-0	St. Thomas	1967	3-7	Northern	1000		State
1927	6-6	St. Thomas			Michigan	2000	47-14	Morningside
1928	0-32	Coe	1968	13-24	Northern			College
1929	0-7	Coe			Michigan	2001	34-14	Wayne State
1930	6-0	Loras	1969	14-24	Northern			(MI)
1931	19-0	Loras			Michigan	2002	34-0	Wayne State
1932 1933	7-0 12-0	Loras Loras	1970	0-21	Northern			(MI)
1933 1934	12-0	Cornell			Michigan			
1334	10-0	GOILIEII	1			1		

#### All-Time L .ettermen

1989

1958

1999

1965

2002

1974

1984, 85

1973, 74

1990, 91

1995, 96

1973

1994

1987, 88

1985.86

2002

1980

1959

1996

1992.93

1941, 42

1962, 63

1966, 67

1940 41

1976, 77

1972 73

1949 50

1983, 84, 85

1989, 90, 92

1996, 97, 98

1940, 41, 42

1960

1967

1999

1967

1979

1958

1974

1973

1966

2001

1999

1963.64

1953, 54

1960, 61

2000, 01, 02

1950 51

1938 39

1989, 90

1957, 58

1957

1990

1992

1987.88

1941, 42

1985, 86, 87

1960

1982

1950

1981

2002

2002

1937

2000, 01, 02

1994, 95

1953. 54

1965

2002

1939

1998 99 01

1985, 86

1976, 77, 78

1947, 48, 49

1

#### (Since 1937)

A - Abel, Jason Abney, Don Abrahamson, Dick Adams, Dymon Agnew, Dan Aimable, Moses Albrecht, Derc Aldrich, Charles Aldrich, John Alexander, Troy Allen, Andre 1991, 92, 93, 94 Allen, Andy Allen, Terry 1975, 76, 77, 78 Alston, Barry 1996, 97, 98, 99 Andersen, Brian Anderson, Jeff Anderson, Joe 1979, 80, 81, 82 Anderson, Kevin 1986, 87, 88, 89 Anderson, Mike 1991, 92, 93, 94 Anderson, Wes Angell, Mike Arnold, Ed Arnold, Ryan Armstrong, Terry Arvidson, Tim Asleson, George Augustin, Tim Austin, Brendan Avelchas, Nick B — Bahr, Dennis Baker, Brian 1984, 85, 86, 87 Banks, Danny Barbatti, Thomas Barney, Willie 1993, 94, 95, 96 Barnhart, Don Barz, Kevin Basye, James Bates, Jeff Batten Pat Baumler, Brad 1988, 89, 90, 91 Bayevsky, Jesse Beach, John Bealles, Bill Bealles, Jeff 1984, 85, 86, 87 Beals, Matt 1996, 97, 98, 99 Beamon, Willie 1993, 94, 95, 96 Beard, Steven Beck, Brian Becker, Howard Beetsch, Richard Behr, Ryan 1992, 93, 94, 95 Bellock, Cyril Bellock, Vincent 1998, 99, 01, 02 Benge, Adam Bennett, Aaron Berg, Chris Bergstrom, Richard Berlin, Eddie 1997, 98, 99, 2000 Berry, Nelson Beverlin, Ken Bice, Greg Bienfang, Homer 1947, 48, 49, 50 Bitcon, Lawrence Blaha, Dale Blankenberg, Steve Boals, Dan Bock, Michael Boehlke, Jason Boeve, Adam Bohner, Ross Bohnsack, Lou Boland, Art Bonnette, Seth Bonsall, Duane Borland, Glen Borman, Eric Bormann, Eric Bostic, Alan Botkin Mark 1985, 86, 87, 88 Bowen, Dick 1992, 93, 94, 95 Bower, Dan Bowman, Carl Boyd, Carl Bratschie, Jeff Braunschweig, R Bray, Carter Brechin, Bill Breeland, Jason Breitbach, Louis Brelsford, Brodie

Brinkley, Ronald	1954, 55
Brinkman, Matt	1989, 90
Brinkman, Mike	1988, 89
Brown, Dominick	2002
Brown, Ed	1972, 73
Brown, Jim	1949, 50
Brown, Jimmie	2002
Brown, Mike	1979, 80
Brown, Neville	1997
Brown, Stanley	1947, 48, 49
Brown, Sylvester	1990, 92, 93, 94
Brown, Ted	1977
Browner, Brent Bruder, Marty	1998, 99, 2000, 01
Brutley, Daryon	1984 2001
Bryan, Fred	
Buchwald, Randall	1980, 81, 82 1974, 75, 76
Buck, Don	1958
Burngardner, Mark	1950, 51
Burckhard, Wendlen	1938, 39
Burdick, Harold	1949
Burkle, Cory	1993, 94, 95, 96
Burns, Peter	1989, 90, 91, 92
Buser, Loren	1963, 64
Bush, Delond	1993, 94, 95
Buss, Aaron	1998, 99, 2000
Buss, Jeff	1982, 83, 84
Bute, Gordon	1937
Butler, Doug	1951, 53, 54
Button, Dennis	1962
Byrnes, Ray	1948, 49
C — Caballero, Mark	1984, 85
Cacek, Charles	1948
Cade, Renaldo	1981
Camarata, Laverne	1942
Campbell, Dave	1986, 87, 88, 89
Campbell, Jim	1972, 73
Campbell, Melvin	1974, 75, 76
Campbell, Mike	1985, 86, 87, 88
Capitani, Ralph	1951, 53, 54
Cappaert, Jim	1982
Carlo, Douglas	1974, 75, 76
Carlsen, Travis	1999
Carlson, Luke	1986, 87, 88
Carson, Tim	1973, 74
Carter, Richard	2000, 01
Case, Walter	1947, 48
Chambers, Bill	1945
Chambers, Jeff	1985, 86, 87, 88
Christensen, Paul Christianson, W.	1977, 78 1940
Church, Kenneth	1940
Clapp, Chris	1994, 95, 96, 97
Clarahan, Rick	1979
Clark, Ralph	1982, 83, 84
Clark, William	1974, 76, 77
Clayton, Alonzo	1994, 95, 96, 97
Clement, Larry	1966
Clemmenson, Harvey	1945
Cochrane, Clark	1956
Cook, Carroll	1937
Cook, Ray	1982, 84, 85
Corner, Tank	1991, 92
Cory, Mark	1981
Coughlin, Kevin	1977
Cowan, Spencer	1983, 84, 85, 86
Cox, Dave	1960, 61
Cox, Louis	1986, 87
Cramer, Dean	1953
Crane, Bob	1959, 60
Crew, Leland	1949, 50
Cribbs, William	1947
Crouch, George	1987, 88
Culver, Mark	1995, 96
Curry, Mike	1977, 78
Cutright, Brian	2002
Cutshall, Bob	1941
D – Dallis, Carlos	1999, 2000, 01
Dalton, Mickey	1996
Damron, Jim	1958
Daniels, Clarence	1973
Daniels, Mike	1982, 83
Davis, Carl	1975, 76
Davis, Clee	1974
Davis, Damian	1988, 89
Davis, DeMarus	2002
Davis, Parnell	1989
Davison, Brian	1995
Day, Pat	1988, 89, 90
DeHaan, Cody	1997, 98, 99, 2000
Deike, Ben	2000, 01, 02
20110/2011	2000, 01, 0

1954, 55	Deike, Dallas
1989, 90	Deines, Dana
1988, 89 2002	Delaere, Marc
1972, 73	Derhammer, David DeVan, Paul
1949, 50	DeVries, Dusty
	Dhaemers, Steve Dickens, Charles
1997	Dillavou, Darrell
1947, 48, 49	Doak, Ryan
1990, 92, 93, 94 1977	Dockter, Owen Dodd, Ron
998, 99, 2000, 01	Donnel, Allen
1984 2001	Donovan, Scott
1980, 81, 82	Dooley, Troy Dreyer, Jordan
1974, 75, 76	Dunn, LeRoy
1958 1950, 51	Dunnigan, Charlie Durflinger, Scott
1938, 39	Dusho, Jeremy
	Dutcher, George
1993, 94, 95, 96 1989, 90, 91, 92	<b>E</b> — Eagen, Todd
	Easter, Marcus
1993, 94, 95	Eastman, Dale
1998, 99, 2000 1982, 83, 84	Eckhardt, Skip Ehrig, Dave
1937	Eichelberger, Don
1951, 53, 54 1962	Eilander, Darrin Eisenlauer, Richard
1948, 49	Eisenmenger, Pat
	Ellingson, Rick
1984, 85 1948	Elliot, Richard Ellis, Kelly
1981	Elmer, Andrew
1942	Elsbernd, Ryan
1986, 87, 88, 89 1972, 73	Erion, Randy Erstad, David
1974, 75, 76	Etzel, Scott
1985, 86, 87, 88 1951, 53, 54	Evans, Dave
	F — Farley, Mark
1974, 75, 76	Feddersen, Rory
1999 1986, 87, 88	Ferguson, Garrett Fertig, Robert
1973, 74	Fiacco, Ron
2000, 01	Fiech, Michael
1947, 48 1945	Finn, Howard Fisher, Bud
1985, 86, 87, 88	Fisher, Donald
1977, 78 1940	Fisk, Jack Flynn, Paul
1940	Fontana, Mike
1994, 95, 96, 97	Formanek, Larry
1979 1982, 83, 84	Formanek, Richard Fortney, Shane
1974, 76, 77	Foster, Jerry
1994, 95, 96, 97	Foster, Jerry
1966 1945	Fox, Terry Francke, Scott
1956	Fransen, Jim
1937 1982, 84, 85	Fredericks, Chris Freebolin, Fred
1991, 92	Freeman, Roger
1981	Freeney, William
1977 1983, 84, 85, 86	Friess, Doug Friess, Keith
1960, 61	Frisk, Charles
1986, 87 1953	Fromholtz, Kyle Frost, Derrick
	Fullbright, Mark
1949, 50	Fuller, Joe
1947 1987, 88	Fulton, Derrick Furrey, Mike
1995, 96	
1977, 78	G - Galles, Eddie
2002 1941	Gant, Richard Gardner, Scott
	Gau, Mike
1999, 2000, 01 1996	Gehrke, Brad Geise, Doran
1958	Gentzler, Dave
1973	Gerrell, Michael
1982, 83 1975, 76	Ginn, Bryan Gipper, Tim
1974	Girdner, Jeff
1988, 89 2002	Glass, Myron Goff, Mark
1989	Golly, Tracy
1995	Gonzalez, Luis
1988, 89, 90 997, 98, 99, 2000	Goodvin, Elvin Goodwille, Gene
2000, 01, 02	Goree, Darryl

1973, 74, 75, 76 1976, 77, 78, 79 1922, 93, 94 1966 1945, 47, 48 2000 1989, 90, 91 1974, 75 1947, 98, 99, 2000 1977, 78, 79, 80 1972, 73, 74 1987 1973 1994, 95 2002 1953, 54 1959 1991, 92, 93, 94 1999	6 6 6 6 6 6 6 6 6 6 6 6 6 6 6 6 6 6 6
1986, 88, 89, 90 1994, 95, 96 1976, 79, 80 1978, 79, 80 1978, 79, 80 1978, 78, 88, 89 1950 1973, 74, 75 1977, 78, 79, 81 1977, 78, 79, 81 1997, 98, 99 1992, 93, 94 1974, 77, 78 1981, 62, 83 1980	
1983, 84, 85, 86 1987, 88, 89, 90 1996, 97 1975, 76, 77 1975, 76, 77 2001, 02 1939 1948, 49, 50 1953, 54 1956, 87, 88 1989, 90 1979, 80 1954, 55 1959 1955, 66 1965, 86 1965, 86 1965, 86 1965, 86 1995, 86 1995, 86 1995, 86 1995, 86 1995, 82, 83, 84 1972, 73 2000 2000, 01, 02 1978, 79, 80	
2002 1947 1954, 85 1979, 80 1989, 90 1978, 80 1978, 80 1976, 77 1981 1979, 80 1991, 92, 93, 94 1982 1987 1985, 86 1946, 47 1941 1982, 83	

Gougis, Jeff	19
Graham, Kevin Gray, Mike	19 19
Gray, Rodney	1990, 91,
Green, Larry	19
Green, Troy Gregory, John	19 19
Griffin, Kenneth	1942,
Griffith, Donald	19
Griffith, Jerry Griffin, Anthony	1979, 80, 19
Grimes, Edward	1984,
Grove, Don	1954,
Grover, Judd Grundy, Randy	19 19
Gulick, Bruce	1966,
Gunn, David	1999, 20
Gustafson, Chris Guzman, Julio	1999, 20 1997,
duzitian, Juno	1557,
H — Haberman, Wayne	
Hadennfeldt, Bob Hadley, Ron	1941, 19
Hagge, Lauren	19
Hahn, Bobby	1956,
Hall, Lance	1995,
Hall, Pat Hall, Randy	1975, 1997,
Halligan, Pat	1955,
Hamilton, Jeff	1976,
Hamilton, Scott Hammar, Greg	1979, 80, 19
Hammond, Del	19
Hammond, Kevin	1992, 93, 94,
Hampton, Robert Hamre, Robert	19 1999, 2000, 01,
Hamrock, Jason	1992, 93, 94,
Haning, Thomas	1974, 75,
Hanley, Hurley	1959,
Hannam, Ryan Hansen, Bryce	1998, 99, 2000, 19
Hansen, Denny	1986,
Hansen, Pat	1986,
Hansen, Warren Hanssen, Mark	1958, 1984, 85, 86,
Harken, Matt	1992, 93, 94,
Harms, Brad	1998, 99, 20
Harms, Dennis Harnack, Don	1972, 1987,
Harraway, Adrien	1999, 20
Harrell, Jonathan	20
Harrington, Todd Harris, Kenny	1991, 92, 93, 2000,
Harris, Steve	1981, 82, 83,
Hartema, Ron	19
Hartman, Dean Hartung, Dan	19 1978,
Harvey, Ken	1970,
Hawthorne, Greg	1994, 95,
Hayes, Brad Healy, Dennis	1979, 80, 81, 19
Heideman, Darin	20
Heimsoth, Jay	1994, 95, 96,
Hein, Mark	1986, 87, 88,
Heins, Justin Helgeson, Jeff	2001, 1993, 94,
Helmer, Danny	19
Helming, Ryan	1997, 98, 99, 20
Henderson, Raishaun Hendrickson, Mark	2001, 1976, 77, 78,
Herdliska, Mike	19
Herndon, Jamal	1999, 20
Herrin, John Hershberger, James	1990, 91, 92, 1954,
Hill, Cedric	1983,
Hill, Charlie	19
Hill, Eric Hill, John	19 1984, 85, 86,
Hillman, Mike	1904, 03, 00,
Hines, Jerry	1987,
Hoagland, Rodney	1953, 2000, 01,
Hoambrecker, Mackenzie Hobbs, Kirk	1980, 81,
Hodam, Rick	19
Hoffa, Randy	1975, 76,
Holcomb, Randy Hollimon, Terry	1983, 19
Holmes, Mark	1981, 82,
Holt, Greg	19
Honsbruch, Merlyn Hougom, Steve	19 1988,
Houser, Steven	19
Howard, Anthony	2001,

1986	Howard, Sherrod	1985, 86, 87, 88
1981	Hudnutt, Michael	1990, 91, 92, 93
1997	Huffman, Max	1956, 57, 58
1990, 91, 92	Hull, Chris	1990
1967	Hunemuller, Reed	1975, 76, 77, 78
1989	Hunt, Bob	1941
1959	Hutchings, James	1983, 84
1942, 46	1 (ad. 3) Da	1041 40
1939	I — Indvik, Bo	1941, 42
1979, 80, 81 1993	Ingalls, Steve Isaacson, Mike	1980, 81, 82 1991, 92
1984, 85	Issak, Oliver	1951, 92
1954, 56	Ivory, Titus	2001, 02
1990	ivory, indo	2001, 02
1982	J - Jackson, Carly	1981, 82
1966, 67	Jackson, Doug	1987, 88
1999, 2000	Jackson, Jim	1962, 63
1999, 2000	James, Paul	1972, 73, 74
1997, 98	Jansen, Justin	2000, 01, 02
	Jenkins, Charles	1983, 84
1977	Jenkins, John	1996, 98
1941, 45	Jensen, Milo	1939
1978	Johansen, Norman	1941
1945	Johnson, Doug	1974
1956, 57	Johnson, Jay	1989, 90, 91, 92
1995, 96 1975, 76	Johnson, Jim Johnson, Marvin	1979, 80, 81, 82 1967
1975, 76	Johnson, Mike	1979, 81, 82, 83
1957, 56	Johnson, Steve	1979, 81, 82, 83
1976, 77	Johnson, Tyler	2001, 02
1979, 80, 81	Jones, Doug	1973, 74
1993	Jones, James	1987, 88, 89, 90
1964	Jones, Jason	1995, 96
92, 93, 94, 95	Jones, Marvin	1937
1967	Jones, Scott	1991
, 2000, 01, 02	Jones, Tom	1981, 82, 83
92, 93, 94, 95	Judge, Joe	1991, 92
1974, 75, 76	Jongejeugd, Kris	2001, 02
1959, 60	Joseph, Moses	2002
, 99, 2000, 01	Junkman, Charles	1983, 84
1966	Junkman, Randy	1970, 71
1986, 87	Jurgens, Griffith	2001, 02
1986, 89	M Karala	4007 00
1958, 59	K — Kagan, Leo	1937, 38
84, 85, 86, 87	Kalis, Ed	1950
92, 93, 94, 95	Kane, Allen	1937
998, 99, 2000 1972, 73	Kanne, Todd Kaylor, Mahlon	1985 1950, 51
1987, 88	Keith, Kevin	1990, 91
1999, 2000	Keller, Joe	2002
2002	Kelley, Matt	1994, 95, 96
91, 92, 93, 94	Kelly, Walt	2001, 02
2000, 01	Kettner, Dennis	1967
81, 82, 83, 84	Key, Thelonious	1985, 86, 87, 88
1964	Killins, Pete	1982
1959	King, Lynn	1965, 66
1978, 79	King, Ron	1981, 83
1980, 81	Klahn, Scott	1991, 1993
1994, 95, 96	Klavas, Bob	1976, 77
79, 80, 81, 82	Klieman, Chris	1986, 87, 89, 90
1966	Klostermann, Barry	1986, 87
2002	Knapcyzk, Ken	1984
94, 95, 96, 97	Knock, Bob	1955, 56
86, 87, 88, 89 2001, 02	Koch, Les Kolpin, Mike	1963, 64 1985, 86, 87, 88
1993, 94, 95	Kolsrud, Don	1965, 60, 67, 66
1993, 94, 95	Kolthoff, Ken	1984, 86, 87
, 98, 99, 2000	Koos, Dave	1956
2001, 02	Kortemeter, Karl	1974
76, 77, 78, 79	Korver, Doug	1963, 64
1989	Kothe, Jacob	1992, 93, 94, 95
1999, 2000	Kovacevich, Bill	1965, 66
90, 91, 92, 93	Krapfl, Mike	1989, 90
1954, 55	Kratky, Robert	1953
1983, 84	Krebs, Walt	1975, 76
1961	Kroemer, Ken	1959, 60
1981		
84, 85, 86, 87	L — Lafollette, Andy	1994, 95, 96
1973	LaGrant, Quincy	1997, 98
1987, 88	Lakin, Jeffrey	1974, 75, 76 1953, 54
1953, 54 2000, 01, 02	Lanaghan, Richard Lancaster, Aaron	1953, 54
1980, 81, 82	Landau, Arthur	1953, 54
1960, 61, 62	Lang, Terry	1955, 54
1975, 76, 77	Lange, Dick	1962
1983, 84	Lanning, Jim	1981, 82
1997	Lappe, Graydon	1947
1981, 82, 83	Larimore, Don	1948
1980	Lee, Bob	1946, 47, 48, 49
1941	Lee, John E.	1992, 92, 93, 94
1988, 89	Lee, John P.	1990, 91, 92, 93
1975	Lee, Terry	1989
2001, 02	Leonardelli, Terry	1975, 76

## 2003 PANTHER FOOTBALL

UNIPANTHERS.COM

## II-Time Lettermer

2002

1949

1941

1939

1963

1947

1950

1954

1949

1973

1980

1966

1958

1992

1991

1973

2000

1953

1956

2000

1966

1973

1976

1960

1949

1982

1955, 56

1976, 77

1977.78

1995, 96

1983, 85

1959

1999

1977.78

1983.84

1940, 41

1983, 85, 86

1982

2002

1962, 63

1960, 61

1989.90

1984 85 86

1978, 79, 80

1965

2002

1980

1976, 77

2000, 02

1981 82 83

1980, 81, 82

1983 1999. 2000

1977.78

1955, 56

1973, 74

1997, 98

1982, 83, 84

1999

1990

1999

1981

1961.62

1965, 66

1979, 80

1980 81 82

1948, 49, 50

1955 56

1986.87

1994, 1996

1976, 77, 79

Leonardelli, Todd Lewis, Davey Lewis, Jim Lewis, Michael Linn, Aaron Linsenmeyer, Jeremy 1993, 94, 95, 96 Lippman, Matt Lister, Charles Lizzi .lim Long, Troy Lounsberry, Steve Loving, Jason Ludwig, Nate Luense, Kirk Lyle, Levi Lynch, Pat Lyons, Darryl Lyons, Edward Lyons, Eric M - Maas, Jim MacAllister, Jack MacDonald, Joel Macklin, Ken Magrane Jerry Mailander, Chris Malausky, Matt Malone, Terrance 1995, 96, 97, 98 Manigault .loe Maragos, Nicholas Marbles, Derrick 1991, 92, 93, 94 Marchman, Otis Martin, Scott Marsden, Clement Martin, Dale Martin, Leon Martin, Ralph Masonholder, Merle Matthews, Dave Matsen, Nick Mays, Marlus McCabe, Ben McCalley, Ryan McCleary, Garland McCleary, Jason 1991, 92, 93, 94 McComas, Rob 1989, 90, 91, 92 McCorison, Kyle McCorvey, Dave McDermott, Don McFadden, James McFarland, Scott McKenzie, Ray McKinstry, Greg McMahon, Brad McNeail Kenny McNeal Stephen McPherson, Ted Meester, Brad Mehrl Randy Melchert, Jeff Meredith, Scott Messingham, Court. 1986, 87, 88, 89 Meyer Dave Micho, Jim Mikesh, Marvin Mikkelson, Scott 1980, 81, 82, 83 Miliner, Chris Miller, Clint Miller, Dempsey Miller, Dick Miller, Jim Miller, Larry Miller, Leon Miller Llovd Miller, Richard Miller, Robert Miller, Tim Minnick, Phil Minnick, Ted Minnieweather, D Mitchell Brian Mitchell, Jack Mitchell, Matt Mitchell, Pat Mohling, Paul Mohr. Bruce Molstead, Mike Monroe, Tony Monson, Chad Montgomery, Bruce Montgomery, Norm

1977, 78 Moore, Randy 1981 Monthart Mark 1981, 82 Moretz, Brian 2000 Morgan, Jerry 1940, 41 Morgan, Terrell Morris, Andy 1994 Morrison, Dick 1990, 91 Morrison, Greg 2002 Morrison, Ken Morrison, Michael 1982 1971, 72, 73 Morrison, Mike 1946, 47 Moses, Neal 1997.98 Moses, Tim Mosley, Tim 1996.97 1999, 2000, 01 Mote, Kevin 1976, 77, 78 Mulholland, Ed 1981 82 Mumma D.J Murphy, Tom 1939 1994, 95 Murray, Jon Muyengwa, Tendai 1940 41 1946 N — Nelson, Erik 1992 Nelson, Rick 1988.89 Nelson, Simon 1951 Nelson Walter Nepote, Rick 1987 1999 Netusil, Clay Neuwohner, Jon 1975 76 77 Nixon Tom 1974, 75, 76 Nofal, Justin Nordlie, Craig 1995, 96, 97 Norenberg, Stan 1992 Norman, Larry 1939 Norris, Jeremy 1942 Nuss, Chris 1940 41 0 — Obermeier, Scott 1950 1963, 64 O'Brien, Joe 1965 Oden, Markel 2001.02 Oddo, Pat O'Donnell, Brett 2001.02 1938, 39 O'Donnell, Jim 1996 Oaren, Bob 1985 Olin, Dick Olinyk, Mike Oliphant, Rich 2000 Olsen Christian 1985, 86, 87 O'Neill, Tim 1946, 47, 48 Ori, Frank 1982, 83 Orth, Terry 1990 Otto, Nick 1955 Overman, Justin 1997, 98 Owen, Ron 1976 Owens, Scott 1980 Ozbun, Ryan 1982, 83 1963, 64 P — Page, Earl 1996, 97, 98, 99 Panasci, Frank 1989 90 Pantazis John 1983, 84, 85 Parson, Merritt Pastorino, Charles 1996, 97, 98 Pattee, Andy Paulsen Arnold 1982 1990 Paulsen, William 1955 Paup, Bryce 1999 Pedersen, Ray Pedersen, Matt 2000 Peebles, Errol 1996, 97, 98 Peitler, Steve 1965 Pena, Javier 1950, 51 Penelton, James 1982, 83, 84 Petersen, Duane 1997 Peterson, Jerome 1941 Peterson, Matt 1966 Peterson, Scott 1947, 48, 49 Peterson, Tim 1993, 94, 95, 96 Petrie, Tom 1962.63 Phillips, Jarvis Phipps, Neil 1960.61 1993 Pilcher, Jon 1989, 90, 91 Pinkham, Thomas 1998.99 Pippett, Mark 2000, 01, 02 Pitlik, James 1959, 60, 61 Podemski, James 1947 Popovic, Milo 1965, 66 Poppen, Mike 1983, 84 Porter, James Powell, Earl 1990, 91, 92, 93 1990 91 92 Powell Tyler 1962.63 Pratt. David 1977.78 Price, Anthony

1977 Price, Dwayne 2001 02 Price Bick 1992, 93, 94, 95 Prior. Don 1959 2000.01.02 0 - Quirarte, Tony 1995, 96, 98, 99 1984 R - Rabey, Howard Raffensperger, John 1985 1983.85 Rainhow Bud 1999 Ramthum, David 1994, 95, 96 Randall, Walter 1976 Ranum, Brad 1984.85 Rater, Larry 1990, 91, 92, 93 Rauch, Karl 1985, 86, 87 Reading, Jason 1966 Reed, Rvan 1991 92 93 94 Reimer, Rick Reinhardt, Eldon 1956 2000 Remmert, Brad 1995, 96, 97 Remmert, Chad Remmert, Dennis Reverson, Mace 1996, 97, 98 1982, 83 Reynolds, Jerry 1990, 91, 92 Reynolds, Lee 1994 Rhone Dedrick 1979 Rial, Tim 1984, 85, 86 Richtsmeier, Brad 1979.80 **Riebe Harland** 1976 Rieber Joseph 1997, 98, 99, 2000 Roberson, Justin Roberts, Hugh 1980, 81, 82 1955 Roberts Keelan 1972, 73, 74 Roberts, Lew 1992 Roberts, Phil 1989, 90, 91, 92 Roberts, Tom Robinson Daniel 1992, 93 Roby, Bill 1981, 82, 83, 84 Roby, Kelson 1981, 82, 83, 84 Roderick, Ron 1980 Rogers, Larry 1991, 92, 93, 94 Rohlfsen, LaVerne 1972, 73 Rokes, Tracy 1948 49 Roloff Harlan 1965 Root, John 1977 Rosene, Vernon 1962, 63 Rosien, James 1995 96 Ross Phil Rowray, Richard 1997, 98, 99 1984, 85 Rubie, Russ 1984, 85, 86 Rush, Dan 1977, 78 Rutledge, Brandon 2002 1965 S — Sabus, Larry 1982, 83, 84, 85 Safly, Jason 2000.01.02 St. Meyer, Steve Salinas, Steve 1947 Salmon, Bill 1941 Salmon, Marc 2000 Salz Mark 1947 Sanders, Al 1939, 40, 41 Sanders, Mario 1994, 95, 96, 97 Sanderson, Ben 1951 Sandifer Brian 1950, 51 Sandon, Steve 1986, 87, 88, 89 Sandy, Justin 1965.66 Sanford, Darnell 1996, 97, 98, 99 Santee, Claude 1985, 86, 87, 88 Santifer, Jason 1988, 89 Sapp, Benny Saxon, Henry 1990, 91, 92, 93 1994 Scalissi, Tom 1988, 89, 90, 91 Schipper, Travis 1999 Schmitt, Al 1996, 97, 98, 99 Schoenenberger, J. 1975, 77, 78 Schonert, Steve 1987, 88, 89, 90 Schooley, Dave 2001.02 Schooley, Phil 2002 Schramm, Earl 1976, 77 Schuler, Doug 1992, 93, 94, 95 Schulte, Charles 1966.67 Schulte Mike 1987 Schultz, Randy 1975, 76, 77, 78 Schultz, Roger 1938 Schwartz, Bill 1988 89 Schwartz, Ken 1997, 98, 99 Scott, Randy Scriven, Lon 1994.95 1995 Seiple, Larry 1998 99 Seitz Reid Setterstrom, Chad 1989 1985, 86, 87, 88 Shafrath, Jerry

1982 83 84 85 1964 65 1949.50 1980 1937, 38 1959, 60 1949 50 1977, 78, 79, 80 1997.98 1990 1967 1951, 53 1990, 91, 92, 93 1996 1980 1960, 61 1993, 94 1990 1956.58 1958, 59 1953, 54 2002 1999, 2000 1990, 91, 92 2000.02 1938 39 1998 99 2000 1996, 97, 98, 99 1938 1977 78 80 1956 1963, 64, 65 1981, 82, 83 1984 85 1981 1979 1957 1976 1948, 50, 53 1982, 83 1947 48 49 1980, 81, 82 1953 54 1953, 54 1973 74 1951 1985, 86, 87, 88 1987, 88, 89, 90 1998, 99 1956 1990 1995 96 1994 1973, 74 1993, 94, 95 1979, 80, 81, 82 1980 1983, 84 2001, 02 1989 1979, 80, 81 2000, 01 1961 1939 2002 2002 1984 85 1973, 74, 75, 76 1994, 95, 96, 97 1984 1978 1980, 81, 82 1973, 74 1967 1942 1970, 71 1958, 59 1988 89 90 91 1963.64 1980, 81 1960, 61 1973, 74 1973, 74 1966 1982 2001 1999, 2000, 01, 02

Shannon Tyler 1993, 94, 95, 96 Sharar Lincoln Shaw, Mike Shedd Kenny 1989 90 91 92 Shelton, Chris 1990, 91, 92, 93 Sherman, Walt Shimp, Martin Shirk, Clifford Sickles Sid Siddens, Robert Simkus, Tony Simpson, Bill Sims, Marvin Skain, Dick Skibsted, Dave Sloan Marvin Smallwood, Scott Smiley, Mike Smith, Bill Smith Casev 1990 91 92 93 Smith, Jack Smith, Jason E. Smith, Jason L. Smith Kriss Smith Luke Smith, Lyle Smith, Mike 1984, 85, 86, 87 Smith Morris Smith, Nathan Smith, Robert Smith. Tom Soli Terry 1997, 99, 2000, 01 Soliday, Jake Sonnenberg, Al Sorensen, Hans Sovereign George Sovich, Frank Spahn, Jim Spani, Jim Spaniers, Matt Spann, Dannie Speicher, Al 1985, 86, 87, 88 Spoden, Steve Sauire, Rick 1977, 78, 79, 80 Squiers, Curt Stegall, Brian Stegall, Rod Steines, Mark Steinkamp, Gene Stelk, Jeff Stelken Art Stensrud, Kevin Stephenson, Kent Stevens, Bob Stewart, Don Stien, Zach 1999, 2000, 02 Stimmel, Chris 1999, 2000, 01 Stolz, Todd Storbeck Bob 1993, 94, 95, 96 Stovall, Jeff Stratton, Ed 1973, 74, 75, 76 Stratton, Marty 1994 95 96 97 Streets Scott Strickland, Maceo 1994, 95, 96, 97 Strottman, Bill Sullivan, John 1958 Surrency, Justin Sutherland, Kerry Swisher, Kurt Szoninski Terry Szymanski, Gordon T — Talton, Tyree 1995, 96, 97, 98 Tatoian, Mike Taylor, Anthony 1992, 93, 94, 95 Taylor, Bryan Tecklenburg, Aaron Tegeler, Rod Tenpenny, Tracy 1988, 89, 90, 91 Thomas, Clayton Thomas Edward Thomas, Jim Thomas, Tramon Thomas, Troy Thompson, Brett Thompson, Larry Thompson, Londo Thomsen, Ralph Thorne, Brian Thorp, Kevin 1990, 91, 92, 93 Threatt, Ed

Tierney, Casey Timmermans, Mike Toben, Josh	2000, 01, 02 1973, 74 1992, 93, 94, 95
Todd, Danny Tollefson, David	1979, 80 1953, 54
Toom, Michael Trewin, Joe	1960 1990
Trosky, Gregg	1971
<b>U</b> — Urbanek, Justin Ursini, Mike	1995, 90 1983
<b>V</b> — VanOort, Larry Vaughn, James	1961, 62 1982, 83
Vettraino, Regi	1997, 98, 99, 200
Vice, Jason	1993, 95, 9
Voggessor, Roy Vogt, Adam	1953, 5 1998, 99, 2000, 0
W — Wachenheim, Ja	
Wachenheim, Lee Waite, Mike	1947, 49, 50, 5 198
Walker, Taras	1996, 9
Walker, Thomas	1953, 5
Wallace, Greg Wallace, Joseph	1988, 89, 9 1990, 91, 92, 9
Waller, Matt	1993, 94, 95, 9
Walter, Eric	1995, 9
Walter, Ryan	2000, 01, 0
Ward, Dedric Ware, Doug	1993, 94, 95, 9 1983, 8
Warner, Kurt	1990, 91, 92, 9
Washington, Maurice	197
Waskosky, John	198
Waters, Duane Watson, Eric	1960, 6 198
Webster, Kevin	1980, 81, 8
Weed, Gerald	194
Weissenburger, Tom	198 1990, 9
Wellbrock, Richard Wentzel, Bob	1990, 9
White, Eric	1985, 86, 8
White, Gary	196
Whiteley, Frank Whitver, Mark	194 1976, 77, 7
Wiegmann, Bruce	1960, 6
Wilcox, Gary	1959, 6
Willard, Kevin	1983, 85, 86, 8
Williams, Bob Williams, Brandon	1946, 4 1995, 9
Williams, Glenn	1993, 9
Williams, John	194
Williams, John Williams, Pat	196 1983, 84, 85, 8
Williams, Pat	1988, 89, 90, 9
Williams, Robert	1983, 84, 8
Williams, Wendell	1959, 6
Willett, Mike Wilson, Darren	1976, 7 1984, 8
Wilson, Lucas	1996, 97, 9
Wilson, Mark	1979, 80, 81, 8
Wissler, Harvey	194
Wistey, Glenn Wittman, Ed	194 194
Woepking, Warren	1966, 6
Wohlers, Bill	195
Wolf, Paul	1991, 92, 93, 9 197
Wolter, Greg Womochil, Jim	1987, 88, 8
Woodley, Mike	1970, 71, 72, 7
Woolhiser, Eugene	195
Wright, Dennis Wright, Steve	196 1977, 78, 79, 8
Wright, William	1938, 3
Wright, Woody	1987, 8
x—	
Y — Yancey, Franchot York, Bill	198 195
Young, Charles	1990, 9
roung, chanes	198
Yount, Dave	
Yount, Dave <b>Z</b> — Zabloudil, Bob	
Yount, Dave	194 1999, 200 1996, 97, 9

1981, 82

## Coaching History

## **All-Time Coaches' Records**

COACH	W	L	т	YEARS	TITLES
No Coach	5	5	0	1895-96	0
Fred Wolff	5	1	0	1897	0
E.K. Leighton	4	0	1	1898	0
Sweetland	1	3	2	1899	0
Fred Williams	3	4	1	1900	0
G.B. Affleck	5	3	2	1901	0
Charles Pell	15	15	5	1902-05	0
No Football				1906-07	0
C.B. Simmons	11	0	0	1908-09	0
J.O. Berrine	3	7	1	1910, '17	0
H.F. Pasini	8	4	2	1911-12	0
A. Berkstresser	8	18	2	1913-16	0
Russell Glaesner	1	3	0	1918	0
Ivan Doseff	6	6	2	1919-20	0
L.L. Mendenhall	15	11	2	1921-24	0
Paul Bender	25	9	6	1925-29	2
L.W. Whitford	10	13	2	1930-32	0
John Baker	6	9	2	1933-34	0
Thomas Johnson	4	2	2	1935	0
Clyde Starbeck	95	58	10	1936-42, '45-57	8*
No Football				1943-44	0
William Hammer	10	8	0	1958-59	0
Stan Sheriff	129	101	4	1960-82	4*, 2#
Darrell Mudra	43	16	1	1983-87	2 1/2+
Earle Bruce	5	6	0	. 1988	0
Terry Allen	75	26	0	1989-96	`6+
Mike Dunbar	29	15	0	1997-2000	0
Mark Farley	16	9	0	2001	+
Totals	537	352	47	1895-2002	26

\*lowa Conference Title #North Central Conference Title +Gateway Conference Title



Sheriff



Mudra



Allen

### AFCA COACHES OF THE YEAR

1960	District 6 Coach of Year
1975	District 6 Coach of Year
1985	Region 4 Coach of Year
1992	Region 5 Coach of Year
1996	Region 4 Coach of Year
2001	Region 4 Coach of Year

#### Stan Sheriff Stan Sheriff Darrell Mudra Terry Allen Terry Allen Mark Farley

#### **COLLEGE FOOTBALL HALL OF FAME**

2000 Darrell Mudra 2002 Earle Bruce

## **ALL-TIME ASSISTANT COACHES**

## (1947-03)

#### (Active coaches in boldface)

ALBERT, Jerry, 1982-83 ALLEN, Terry, 1979-88 ANDERSON, Robert, 1985-87 ANDERSON, Wes. 1991-95 BARNHART, Donald, 1947-50 BEARD, Steve, 1997-99 BEHRENS, Chris, 1997-98 BICE, Greg, 1960 BIENFANG, Homer, 1956 BITCON, Lawrence, 1960-62 BOALS, Dan, 1971-74 BOLKS, Robert, 1985-88, 2002-BOWMAN, Carl, 1962 BREITBACH, Louis, 1957 CACEK, Charles, 1955 CALLOWAY, Bill, 1970 CARNEY, Clarence 1959 CHAMBERS, Wally, 1983-84 CLARK, Jim 1951-58 COSO, Nick, 1980-82 DAVIS, Jeremiah, 1981-82 DICKINSON, Art, 1955-61 DORAZIO, Dan, 1980-81 EAGEN, Todd, 1991-02 ERUSHA, Don, 1963-77, 1983 EVANGELISTA, Jim, 1963 FARLEY, Mark, 1987-96 FRENCH, Roger, 1979 FREENEY, William, 1997, 2001 GARRISON, Michael, 1996 GREEN, Reginald, 1974-77 GREGORY, John, 1981-82 HALL, Stanley, 1954-55 HANSEN, Warren, 1961 HART, Don, 1963 HAYNES, Paul, 1997-98 HEDDEN, Chris, 1997-00 HENRY, Glen, 1966-69 HUZJAK, Ryan, 1997-98 INGALLS, Bret, 1997-99 INGE, William, 2001-

KAISER, Jay, 1999-2000 KETTNER, Dennis, 1972 KLIEMAN, Chris, 1992-93 KLINKER, Walt, 1983-95 KOLL, Bill, 1952-56, 1958 LANDPHAIR, Ron, 2001-LICHTENBERG, Tom, 1988 LORENZ, Thomas, 1975-78 LYONS, Ed, 1956-57 MASON, Tom, 1997 MCCUSKEY, David, 1950-51 MCGEE, Garrick, 1999 MCQUISTON, Earl, 1971 MITCHELL, Jack, 2000-02 MONTIGNANI, Bill, 1971 MOOTHART, Mark, 2003-MOSELEY, Dick, 1992-96 NABER, Brian, 1971 NELSON, Rick, 2000-NIEMANN, Jay, 1997-2001 NORDLY, Oliver, 1937-52 NORMAN, Larry, 1977-80 NORVELL, Jay, 1989 OLIPHANT, Richard, 1967 PERKINS, Kevin, 2000 PIRO, John, 1984 PIRROTTA, Lou, 1979 REMMERT, Dennis, 1964-87 RUDD, Jim, 1971 RYAN, Frank, 1968

KOLLING, Mike, 1977-1984, 1987-91

#### SALMON, Bill, 1983-96, 2001-SAMS, Doug, 1979-82

Schulter, Denny, 1998 SCHULTE, Charles, 1968-69 SMITH, Mike, 1988-94 SOMMERLOT, Roger, 1982-83 SULLIVAN, John, 1960 SZABO, Steve, 1988 THOMPSON, Larry, 1964, 1970 THURNESS, Bob, 1989 VERDUZCO, Mario, 2001-VOKOLEK, D.J, 2003-

WALTER, Doug, 1972 WHITMORE, Chris, 1999-00 WIEGANDT, Ardell, 1987, 1989-96 WIGHT, Del, 1996 ZENISEK, Jeff, 1997-2000

## Yearly Records

VEAD	CMC	WON	LOCT	TIED	PCT.	OWN PTS.	OPP. PTS.	HEAD COACH	1957 1958	8 9	5 4	3 5	0 0	.625 .444	200 150	130 156	Clyde Starbeck William Hammer
YEAR	GMS 3	WON 1		0	.333	<b>FIS.</b> 16	27	No Coach	1959	9	6	3	0	.667	141	122	William Hammer
1895	3 7		2 3	0	.333 .571	73	81	No Coach	1960#	10	9	1	0	.900	213	71	Stan B. Sheriff
1896		4							1961##	9	7.	2	0	.778	237	118	Stan B. Sheriff
1897	6	5	1	0	.833	108	52	Fred Wolff	1962##	9	7	1	1	.833	191	89	Stan B. Sheriff
1898	5	4	0	1	.900	92	5	E.K. Leighton	1963	9	5	3	1	.611	187	120	Stan B. Sheriff
1899	6	1	3	2	.333	63	45	Mr. Sweetland	1963	9 11		2	0	.818	269	100	Stan B. Sheriff
1900	8	3	4	1	.438	71	178	Fred Williams			9			.010	160	146	Stan B. Sheriff
1901	10	5	3	2	.600	135	78	G.B. Affleck	1965	9	4	5	0				
1902	8	1	6	1	.188	53	219	Charles A. Pell	1966	9	4	5	0	.444	121	141	Stan B. Sheriff
1903	8	4	3	1	.563	145	79	Charles A. Pell	1967	10	7	3	0	.700	136	85	Stan B. Sheriff
1904	9	5	3	1	.611	227	75	Charles A. Pell	1968	10	5	5	0	.500	195	173	Stan B. Sheriff
1905	10	5	3	2	.600	112	74	Charles A. Pell	1969	10	5	5	0	.500	192	183	Stan B. Sheriff
1906-1907	NO	FOOTBA	LL						1970	10	2	8	0	.200	103	249	Stan B. Sheriff
1908	5	5	0	0	1.000	125	100	Clayton Simmons	1971	9	4	5	0	.444	106	117	Stan B. Sheriff
1909	6	6	0	0	1.000	131	22	Clayton Simmons	1972	10	4	6	0	.400	178	185	Stan B. Sheriff
1910	6	1	4	1	.250	78	64	J.O. Perrine	1973	10	5	5	0	.500	132	165	Stan B. Sheriff
1911	6	3	2	1	.583	61	48	H.F. Pasini	1974	10	5	4	1	.550	268	248	Stan B. Sheriff
1912	8	5	2	1	.688	85	81	H.F. Pasini	1975	12	9	3	0	.750	310	193	Stan B. Sheriff
1913	6	2	3	1	.417	27	76	A. Berkstresser	1976	11	8	3	0	.727	231	139	Stan B. Sheriff
1914	8	2	5	1	.313	35	172	A. Berkstresser	1977	11	6	5	0	.545	232	269	Stan B. Sheriff
1915	6	3	3	0	.500	193	77	A. Berkstresser	1978	11	2	9	0	.188	185	282	Stan B. Sheriff
1916	8	1	7	0	.125	25	161	A. Berkstresser	1979	11	6	5	0	.545	162	194	Stan B. Sheriff
1917	5	2	. 3	0	.400	52	45	J.O. Perrine	1980	11	7	4	0	.636	334	187	Stan B. Sheriff
1918	4	1	3	0	.250	22	86	Russell Glaesner	1981+	11	5	6	0	.455	275	322	Stan B. Sheriff
1919	7	2	4	1	.357	131	80	Ivan Doseff	1982+	11	4	6	1	.409	178	229	Stan B. Sheriff
1920	7	4	2	1	.643	101	30	Ivan Doseff	1983	11	6	5	0	.545	228	248	Darrell Mudra
1920	7	4 5	1	1	.786	180	26	L.L. Mendenhall	1984+	11	9	2	0	.818	366	169	Darrell Mudra
		5	2	0	.700	65	20	L.L. Mendenhall	1985++	13	11	2	Õ	.846	392	212	Darrell Mudra
1922	7			1			36		1986	11	7	3	1	.682	347	221	Darrell Mudra
1923	7	3	3		.500	58		L.L. Mendenhall	1987++	14	10	4	0	.714	463	261	Darrell Mudra
1924	7	2	5	0	.286	73	39	L.L. Mendenhall	1988	11	5	6	0	.455	292	239	Earle Bruce
1925	8	5	1	2	.750	104	45	Paul Bender	1989	11	8	3	0	.727	302	233	Terry Allen
1926	8	5	3	0	.625	100	52	Paul Bender	1989		8	4	0	.667	334	209	Terry Allen
1927*	8	7	0	1	.938	140	32	Paul Bender		12	o 11		0	.846		209	Terry Allen
1928*	9	5	1	3	.813	150	52	Paul Bender	1991++	13		2			417		
1929	7	3	4	0	.429	51	62	Paul Bender	1992++	14	12	2	0	.857	405	202	Terry Allen
1930	8	2	5	1	.313	21	76	L.W. Whitford	1993++	12	8	4	0	.667	350	238	Terry Allen
1931	8	3	5	0	.375	52	86	L.W. Whitford	1994++	12	8	4	0	.667	271	204	Terry Allen
1932	9	5	3	1	.611	72	65	L.W. Whitford	1995++	13	8	5	0	.615	337	236	Terry Allen
1933	9	3	6	0	.333	69	97	John Baker	1996++	14	12	2	0	.857	457	255	Terry Allen
1934	8	3	3	2	.500	101	41	John Baker	1997	11	7	4	0	.636	308	339	Mike Dunbar
1935	8	4	2	2	.625	123	69	Thomas Johnson	1998	11	7	4	9	.636	288	191	Mike Dunbar
1936	9	5	2	2	.667	91	45	Clyde Starbeck	1999	11	8	3	0	.727	400	254	Mike Dunbar
1937	9	2	4	3	.389	97	94	Clyde Starbeck	2000	11	7	4	0	.636	397	305	Mike Dunbar
1938	8	3	5	0	.375	60	99	Clyde Starbeck	2001++	14	11	3	0	.786	377	340	Mark Farley
1939	9	5	3	1	.611	94	92	Clyde Starbeck	2002	<u>11</u>	<u>5</u>	<u>6</u>	<u>0</u>	.455	227	286	Mark Farley
1940#	9	8	1	0	.889	165	68	Clyde Starbeck	1895-2002	936	537	352	47	.599			
1941#	8	5	3	0	.625	164	82	Clyde Starbeck									
1942##	7	6	1	0	.857	208	51	Clyde Starbeck	*lowa Confe								
1943-1944	NO	FOOTBA	ALL (Wa	r Years)					#North Centi	ral Confe	erence	litle					
1945	6	3	3	0	.500	141	163	Clyde Starbeck	##Shared No	orth Cent	tral Con	ference	Title				
1946#	7	4	1	2	.714	175	32	Clyde Starbeck	+Shared Mic	I-Contine	ent Con	ference	Title				
1947##	9	5	3	1	.611	164	101	Clyde Starbeck	++Gateway (	Conferer	nce Title	•					
1948#	10	7	3	0	.700	177	113	Clyde Starbeck									
1949##	7	5	2	0	.714	186	64	Clyde Starbeck									
1950	8	4	4	0	.500	159	174	Clyde Starbeck									
1951	7	3	4	0	.429	176	172	Clyde Starbeck									
1952#	8	6	2	0	.750	240	146	Clyde Starbeck									
1952#	9	6	3	0	.667	240	207	Clyde Starbeck									
1953	9	3	5	0	.007	240	164	Clyde Starbeck									
1954			5 1	0	.375	201	114	Clyde Starbeck									
	9 8	8 2	5	1	.889	168	149	Clyde Starbeck									
1956	Ő	2	5	1	.313	100	149	Givue Starbeck									

. 0

.32

.7

0

..... 6

. 0

. 6

1917

(2-3-0)

Coach-J.O. Perrine

1918

42 Iowa Wesleyan ..

Camp Funston.....

Des Moines.....

William Penn......

Upper lowa .....

0

0

0

10

0

... 0

. 6

.17

#### Result ear-bu-Y ear

#### 1895 $(1_{-2_{-}}0)$

	(1-2-0)
12	Coe10
4	Lennox12
0	Upper Iowa5
	No Coach Designated
	1896
	(4-3-0)
5	Coe10
22	Waterloo High School0

#### 0 Lennox 0 Coe..... ....17 12 Cedar Valley Seminary .... .... 0

42

- Reinbeck High School ..... 28 .....10
- 6 Cedar Falls High School ......2 No Coach Designated

#### 1897

	(5-1-0)	
56	Waterloo High School	(
10	Ellsworth	
10	Сое	8
10	Upper Iowa	6
6	Waterloo High School	(
16	Leander Clark	12
	Coach-Fred Wolff	

#### 1898

	(4-0-1)	
23	Waterloo YMCA0	
40	Cornell0	
18	Coe 0	
0	Upper Iowa 0	
11	lowa5	
	Coach-E.K. Leighton	

#### 1899

	(1-3-2)	
0	lowa22	
6	Grinnel12	
0	Cornell11	
0	lowa State0	
57	Coe80	
0	South Dakota0	

## Coach-Mr. Sweetland

	1900	
	(3-4-1)	
42	Waterloo High School0	
0	lowa68	
6	Cornell 6	
12	Upper Iowa5	
6	Coe16	
5	lowa State0	
0	Simpson33	
0	Drake50	

#### Coach-Fred Williams

19	30	
(3-	4-'	1)

11	Cornell	. 6
0	lowa	16
0	lowa State	. 0
0	Drake	32
6	Simpson	. 6
16	William Penn	. 0
72	Des Moines Univ	. 0
12	Woodbine	. 6
0	Coe	. 6
6	lowa	10
	Coach-G.B. Affleck	

	1902
5 12 5 12 6 8 0 5	(1-6-1) lowa
0 0 55 28 18 33 6 5	Coach-Charles A. Pell 1903 (4-3-1) Iowa Training
76 36 0 17 5 75 6 6 6	1904 (5-3-1) lowa Training
23 23 0 12 6 5 6 6 31 0	1905         (5-3-2)         Waterloo High School       6         Charles City.       0         Iowa State       29         Iowa Training.       6         Cornell       0         Iowa       41         Coe       6         William Penn       12         Ellsworth       0         Morningside.       0         Coach-Charles A. Pell
	1906 No Football 1907 No Football
54 22 18	1908 (5-0-0) Fairbank High School0 Lennox

Ellsworth .....

Charles City ....

Lennox .....

Loras .....

Grinnell .....

24

5 Coe .....

6

Coach-Clayton B. Simmons

1909

(6-0-0)

6 6	Grinnell
27 17 0 6 0 11	1911 (3-2-1) Waterloo High School0 Ellsworth
7 6 0 7 6 17 39	1912 (5-2-1) lowa
3 0 12 0 12 0	1913 (2-3-1) lowa
6 0 6 7 0 13 3	(2-5-1) Des Moines
7 10 61 82 9 24	1915 (3-3-0) Dubuque
070	1916 (1-7-0) Iowa State

1910

(1-4-1)

63 Lennox ...

Leander Clark .

Simpson....

0

3

0 Ellsworth.

	1918
	(1-3-0)
0	Morningside28
0	Upper Iowa 6
19	Camp Dodge 0
3	Coe52
	Coach-Russell Glaesner
	1919
	(2-4-1)
0	Cornell14
0	William Penn0
7	Upper Iowa19
2	Morningside41
51	Elisworth 0
71	Dubuque 0
0	Des Moines 6
0	Coach-Ivan Doseff
	ooden ivan bosen
	1920
	(4-2-1)
0	Coe10
14	Buena Vista0
21	William Penn0
14	Parsons 0
38	Ellsworth 0
14	
0	Loras14
U	Des Moines 6 Coach-Ivan Doseff
	COacil-Ivali Doseli
	1921
	(5-1-1)
7	Coe13
66	Still
18	Buena Vista0
56	Ellsworth
0	
-	Upper Iowa0
19 14	Parsons7
14	William Penn
	Coach-L.L. Mendenhall
	1922
	(5-2-0)
3	, ,
0	Cornell 0
7	Buena Vista 3
	Simpson
20	Ellsworth 3
0	Parsons
21	William Penn0
14	Upper Iowa12
14	Upper Iowa12 Coach-L.L. Mendenhall
14	Coach-L.L. Mendenhall
14	Coach-L.L. Mendenhall 1923
	Coach-L.L. Mendenhall 1923 (3-3-1)
0	Coach-L.L. Mendenhall 1923 (3-3-1) St. Ambrose 0
07	Coach-L.L. Mendenhall 1923 (3-3-1) St. Ambrose0 Dubuque17
0 7 7	Coach-L.L. Mendenhall 1923 (3-3-1) St. Ambrose0 Dubuque17 Iowa Wesleyan0
0 7 7 35	Coach-L.L. Mendenhall 1923 (3-3-1) St. Ambrose
0 7 7	Coach-L.L. Mendenhall 1923 (3-3-1) St. Ambrose0 Dubuque17 Iowa Wesleyan0

7

2

Upper Iowa ...

Western Union ...

Coach-L.L. Mendenhall

#### 1924 (2-5-0)0 St. Ambrose...... Iowa Wesleyan

3

54	Iowa Wesleyan 6
0	Simpson13
0	William Penn 3
0	Parsons 2
0	Upper lowa 6
19	Dubuque 6

#### Coach-L.L. Mendenhall



Paul Bender

#### 1925 (5-1-2)

(J-I-C)		
30	Ellsworth 0	
21	Iowa Wesleyan 3	
0	Simpson23	
20	Luther 9	
0	William Penn7	
14	Upper Iowa7	
16	Northeast Missouri 0	
3	Colorado State 3	
	Coach-Paul Bender	

#### 1926

	(5-3-0)	
20	St. Thomas 0	
23	Western Union 0	
34	Buena Vista 0	
0	William Penn14	
3	Luther 0	
13	Upper Iowa 6	
7	Parsons20	
0	Colorado State12	
	Coach-Paul Bender	

#### 1927

	(7-0-1)
6	St. Thomas 6
9	lowa Wesleyan 0
6	Buena Vista 0
12	William Penn7
41	Luther 7
20	Northern Illinois 6
14	Upper Iowa 6
32	Parsons0
	Coach-Paul Bender

#### 1928

(5-1-3)				
0	Coe32			
34	Iowa Wesleyan 0			
40	William Penn0			
39	Northern Illinois 0			
13	Upper Iowa13			
0	Grinnell0			
0	Parsons0			
12	Luther 0			
12	Des Moines 7			
	Cooch Poul Pondor			

Coach-Paul Bender	
-------------------	--

Charles City ..... .27 0 0 Upper lowa ... .27 0 0 Cornell. .16 0 Dubuque. .... .20 . 6 3 Buena Vista.... . 7 . 0 2 Dubuque ..... .30 Leander Clark ...... .....0 13 Ellsworth ..... . 0 Coach-Clayton B. Simmons

0

0

Coach-Allen Berkstresser

1	Cornell 6	18
0	lowa16	15
0	lowa State0	16
0	Drake	
6	Simpson 6	
6	William Penn0	
2	Des Moines Univ 0	
2	Woodbine 6	28
0	Coe 6	36
6	lowa10	32

Coac	n-G.B.	Affleck



#### (3-4-0)

	10 + 01	
0	Сое	7
7	Simpson	0
0	Northeast Missouri	14
13	William Penn	7
6	Grinnell	21
6	Luther	7
19	Parsons	6
	Coach-Paul Bender	
	1930	
	(2-5-1)	
6	Loras	0
13	Luther	0
2	Coe	13
0	William Penn	
0	Simpson	6
Ω	Western Michigan	

Eastern Michigan. .19 Grinnell. .12 Coach-L.W. "Mon" Whitford

#### (3-5-0)

	(0 0 0)	
19	Loras0	
0	Grinnell12	
12	William Penn 3	
6	Luther13	
9	Simpson12	•
0	Western Michigan14	
0	Eastern Michigan32	
6	Coe 0	
	Coach-L.W. "Mon" Whitford	

## 

	(5-3-1)
7	Loras0
13	William Penn 0
13	Cornell 0
0	Luther13
13	Morningside 0
0	Western Michigan26
7	Simpson7
12	Eastern Michigan 6
7	Coe13
	Cooch I W/ "Man" Whitford

Coach-L.W. "Mon" Whitford

#### (3-6-0)

	(5-0-0)	
12	Loras0	
7	Cornell13	
13	Grinnell 6	
6	Western Michigan8	
0	Coe19	
0	Morningside6	
0	Simpson13	
6	Eastern Michigan19	
25	Luther 13	

#### Coach-John Baker

#### 

	(3-3-2)
8	Cornell 0
33	Eastern Michigan 0
0	Western Michigan7
0	Coe 7
6	Simpson 6
2	Grinnell2
0	Luther 0

Coach-John Baker

Cornell	0
Eastern Michigan	3
Western Michigan1	4
Coe1	8
Simpson	7
Grinnell	7
Morningside	7

(4 - 2 - 2)

South Dakota State ...... ....13 Coach-Thomas Johnson



Clyde Starbeck 

(5-2-2)

	(0-2-2)	
0	lowa State	0
24	Grinnell	0
0	North Dakota	19
21	Сое	0
12	Western Michigan	6
21	Haskell	0
0	South Dakota State	13
0	Morningside	0
7	Nebraska-Omaha	7
	Coach-Clyde Starbeck	

#### (2-4-3)

12	lowa State1	4
20	Grinnell2	0
0	North Dakota2	1
0	Western Michigan	7
6	Coe	6
33	South Dakota State	0
0	South Dakota1	3
13	Nebraska-Omaha	0
	Coach-Clyde Starbeck	

	(3-5-0)
0	Grinnell0
0	Western Michigan20
7	North Dakota State14
4	Coe 0
7	Morningside13
4	EmporiaState13
2	South Dakota26
6	Nebraska-Omaha13

Coach-Clyde Starbeck

#### (5-3-1)

	(0-3-1)	
12	Northeast Missouri 0	
0	Creighton26	
6	North Dakota19	
7	Emporia State34	
13	Western Michigan13	
16	Coe 0	
7	Morningside 0	
14	South Dakota0	
19	North Dakota State 0	
	Coach-Clyde Starbeck	

1940	
	(8-1-0)
ton	

0	Creighton20
15	North Dakota0
13	North Dakota State 7
20	Western Michigan19
13	Kansas State-Pitt 6
13	Morningside 0
12	South Dakota State 2
27	Nebraska-Omaha7
52	Simpson 7
	Coach-Clyde Starbeck

#### 15 2 01

	(0-3-0)	
21	South Dakota State	0
32	North Dakota	10
13	Morningside.	0
7	Western Michigan	28
6	Kansas State-Pitt	12
51	North Dakota State	6
0	Drake	13
34	Nebraska-Omaha	13
	Coach-Clyde Starbeck	

#### (6 - 1 - 0)South Dakota State.

27	North Dakota State19
6	Western Michigan14
26	Morningside 6
36	South Dakota 0
27	Drake12
48	Nebraska-Omaha 0
	Coach-Clyde Starbeck

#### 

Vo	Football	(War	Years)

#### 

No	Football	(War	Years)

#### 

(3-3-0)
Central (IA)14
lowa State48
Loras14
Hamlino 27

58	South Dakota State7
6	Drake53

#### Coach-Clyde Starbeck

## 

	(4-1-2)
6	South Dakota State 6
18	Iowa State20
46	Hamline 6
0	Western Michigan 0
38	Morningside 0
21	North Dakota State0
46	Drake 0

#### Coach-Clyde Starbeck

1947
(5-3-1)

	(0-0-1)	
14	lowa State	31
21	NorthDakota	0
13	North Dakota State	12
33	Emporia State	6
0	Western Michigan	14
31	Morningside	13
6	Drake	6
39	Augustana	0

Bowling Green.....

Coach-Clyde Starbeck

#### (7-3-0)

	1 1	
7	lowa State27	
32	Morningside 0	
6	Drake 0	
33	South Dakota State 7	
13	Western Michigan 6	
26	North Dakota14	
34	Augustana 0	
0	Emporia State26	
19	North Dakota State 0	
7	Dayton33	
	Coach-Clyde Starbeck	

	1949
	(5-2-0)
6	Western Michigan20
27	North Dakota State 6
13	South Dakota State14
40	North Dakota0
49	Augustana0
30	Morningside10
21	SouthDakota14

Coach-Clyde Starbeck

#### (4 - 4 - 0)

	(110)	
13	South Dakota State	1
33	North Dakota	
33	North Dakota State	ō
8	lowa State26	6
18	Drake	1
34	Augustana13	3
13	Morningside	7
7	South Dakota14	1
	Coach-Clyde Starbeck	

#### 

	1001	
	(3-4-0)	
6	South Dakota State48	
49	North Dakota19	
14	North Dakota State27	
6	Drake	
67	Augustana 7	
27	Morningside 7	
7	South Dakota25	
	Coach-Clyde Starbeck	

## 

	(6-2-0)	
12	Drake	14
32	North Dakota State	0
27	Coe	24
27	North Dakota	14
47	Augustana	0
28	Morningside	26
20	South Dakota	34
47	South Dakota State	34
	Coach-Clyde Starbeck	

#### 

	1000	
	(6-3-0)	
20	Central Michigan	34
19	South Dakota State	52
21	Сое	7
34	North Dakota	6
27	North Dakota State	21
39	Augustana	13
34	Morningside	20
34	South Dakota	27
20	Drake	27
	Coach-Clyde Starbeck	

1954	
(3-5-0)	
Central Michigan	42
North Dakota State	0
Drake	14
North Dakota	13
Augustana	0
Morningside	20
South Dakota	34
South Dakota State	41
Coach-Clyde Starbeck	
	(3-5-0) Central Michigan North Dakota State Drake Augustana Morningside South Dakota State

#### 

	(8-1-0)
26	Hastings7
21	South Dakota State
21	Drake14
32	North Dakota State 0
13	North Dakota7
28	Augustana7
13	Morningside12
33	South Dakota26
33	Mankato State 7 Coach-Clyde Starbeck

#### 

	(2-5-1)	
20	Drake	0
44	Northeast Missouri	26
6	Augustana	13
20	Morningside	20
19	North Dakota	20
19	South Dakota	20
27	South Dakota State	31
13	North Dakota State	19
	Coach-Clyde Starbeck	

## 

	(5-3-0)	
12	Drake	34
20	South Dakota State	23
18	North Dakota State	0
35	Northeast Missouri	13
54	Augustana	12
7	Morningside	21
27	North Dakota	20
27	South Dakota	7
	Coach-Clyde Starbeck	

## (4-5-0)

29	Bradley12
25	Mankato State 0
21	North Dakota State11
20	Drake
15	Augustana26
18	Morningside26
0	North Dakota14
8	South Dakota State13
14	South Dakota38

Coach-William Hammer

#### (6 - 3 - 0)Bradley. .15 Mankato State... . 0 North Dakota State. .32 Drake..... . 6 Augustana .. Morningside. North Dakota.. South Dakota ..... .27 South Dakota State .. .12 Coach-William Hammer

**1-AA** PLAYOFFS NCAA

...19

30

21 14

38 42 17

45

## ar-bu-Year Result



#### 1960

	(9-1-0)	
41	Mankato State	16
19	North Dakota State	7
14	Drake	3
27	Augustana	7
26	Morningside	0
7	North Dakota	0
40	South Dakota	0
12	South Dakota State	0
21	Wheaton	18
Min	eral Water Bowl	
6	Hillsdale	17
	Coach-Stan B. Sheriff	

1	961
7	-2-01

ľ

37	Bradley 6	
19	Mankato State 0	
33	North Dakota State 8	
6	Drake	
34	Augustana 6	
43	Morningside14	
25	North Dakota0	
27	South Dakota7	
13	South Dakota State	
	Coach-Stan B. Sheriff	

#### 1962 (7 - 1 - 1)

	(/ 1 1)	
27	Bradley 6	
20	Mankato State 8	
28	South Dakota0	
33	North Dakota State 0	
15	Drake21	
21	Morningside18	
13	North Dakota8	
13	South Dakota State13	
21	Augustana15	
	Coach-Stan B. Sheriff	

1963

	(5-3-1)
12	Northern Michigan11
14	Mankato State14
33	South Dakota 6
0	North Dakota State21
12	Drake
49	Morningside14
9	North Dakota0
13	South Dakota State
45	Augustana6

#### Coach-Stan B. Sheriff

#### 1964

	(9-2-0)	
14	Northern Michigan	7
36	Mankato State	
7	North Dakota State	14
34	North Dakota	0
41	Drake	14
24	Morningside.	14
49	Augustana	0
23	South Dakota State	14
13	South Dakota	6
9	Northern Illinois	14
Pec	an Bowl	
19	Lamar Tech Coach-Stan B. Sheriff	17

	1965	
	(4-5-0)	
7	Northern Michigan10	
16	Southern Illinois23	
7	North Dakota State20	
0	North Dakota34	
7	Drake	
14	Morningside 7	
27	Augustana	
41	South Dakota State0	
41	South Dakota0	
	Coach-Stan B. Sheriff	
	1966	
	(4-5-0)	
0	Northern Michigan21	
C	Draka	

U	NULTIETT MICHIgan	Z I
6	Drake	9
10	North Dakota	23
28	Augustana	7
7	Southern Illinois	30
2	Morningside	0
13	South Dakota State	7
14	South Dakota	30
41	North Dakota State	14
	Coach-Stan B. Sheriff	

1967	
(7 - 3 - 0)	

	(1 5 0)	
3	Northern Michigan 7	1
12	Western Illinois 0	J
9	North Dakota State10	)
7	North Dakota 0	J
23	Augustana10	)
7	Drake10	J
29	Morningside19	)
17	South Dakota State	j
15	South Dakota 7	/
14	Eastern Michigan 6	j
	Coach-Stan B. Sheriff	

	1968	
	(5-5-0)	
13	Northern Michigan	24
33	Western Illinois	6
14	North Dakota	10
34	Augustana.	12
38	South Dakota State	10
21	Drake	19
13	Morningside	14
7	South Dakota	13
15	North Dakota State	31
7	Eastern Michigan	34
	Coach-Stan B. Sheriff	

#### 1969 (5-5-0)

14	Northern Michigan	24
10	Central Michigan	28
10	Augustana	21
24	South Dakota State	14
23	Drake	13
30	Morningside	7
14	South Dakota	2
13	North Dakota State	41
40	North Dakota	10
14	Western Illinois	23
	Coach-Stan B. Sheriff	

## 1970

	(Z-8-U)	
0	Northern Michigan	21
9	Central Michigan	27
24	South Dakota State	8
17	South Dakota	
13	Drake	0
7	Morningside	19
10	North Dakota State	43
6	North Dakota	41
10	Augustana	20
7	Western Illinois	29
	Coach-Stan B. Sheriff	

	1971	
	(4-5-0)	
9	Northeast Missouri	2
7	Eastern Kentucky21	
23	South Dakota State	)
8	South Dakota 0	)
0	Drake	3
21	Morningside	)
11	North Dakota State	3
10	North Dakota	3
17	Augustana 0	)
	Coach-Stan B. Sheriff	
	1972	

31

14

28

20

26

41

49

23

22

14

	1972	
	(4-6-0)	
41	WI-Stevens Point	6
14	Illinois State	24
21	Mankato State	0
7	South Dakota	21
(	North Dakota State	42
14	Drake	21
27	Morningside	13
9	North Dakota	38
32	South Dakota State	0
14	Augustana	20
	Coach-Stan B. Sheriff	

	1973	
	(5-5-0)	
13	Kansas State-Pitt	0
20	Western Illinois	14
7	Mankato State	28
7	South Dakota	19
0	North Dakota State	21
31	Drake	3
28	Morningside	14
17	North Dakota	14
0	South Dakota State	16
0	Augustana	36
	Coach-Stan B. Sheriff	

#### 1974 (5-4-1) Kansas State-Pitt .22 Western Illinois .40 Mankato State . .28 North Dakota State .0 North Dakota .. .42 Drake .. .17 Morningside. .14 .38 Augustana ... South Dakota State .21 South Dakota. .26 Coach-Stan B. Sheriff

1975

	10 01*		
	(9-3)*		
14	Eastern Illinois	8	
30	Nevada-Las Vegas		
35	Mankato State	6	
23	North Dakota State	16	
20	North Dakota	21	
27	Drake	24	
21	Morningside	14	
20	Augustana	14	
14	South Dakota State	3	
45	South Dakota	19	
49	Wisconsin-		
	Whitewater	6	
12	Western Kentucky	14	
*Inc	ludes NCAA Div. II game		
with Western Kentucky			
	Coach-Stan B. Sheriff		

(8-3)	
Northern Michigan41	
Nebraska-Omaha13	
at St. Cloud State 0	
at North Dakota22	
at Augustana 6	
Wayne State 0	
Morningside 7	
South Dakota State	
at South Dakota7	
North Dakota State10	
at WI-Whitewater20	
Coach-Stan B. Sheriff	

1976

7

34

1

24

38 37 13

14 9

47

0

11

21

15

0

20

38

7

10

23

17

8

31

49

16

35

30

41

38

9

14

63

Evansville.

1977	
(6-5)	
Northeast Missouri31	
at Northern Michigan41	
Eastern Illinois21	
at North Dakota State58	
North Dakota 6	
Augustana35	
Nebraska-Omaha19	
at Morningside13	
at South Dakota State12	
South Dakota14	
St. Cloud State14	
Coach-Stan B. Sheriff	
	(6-5) Northeast Missouri

## 1978 (2-9)

	(2-9)	
15	Wisconsin-Whitewater	12
14	Youngstown State	31
22	at Eastern Illinois	38
0	at Weber State	35
14	at Nebraska-Omaha	17
35	North Dakota	17
14	at North Dakota State	42
7	Western Illinois	21
9	South Dakota State	10
18	Northern Michigan	20
28	at Akron	39
	Coach-Stan B. Sheriff	

#### 1979 (6-5) Minnesota-Morris .13 at Northern Michigan 7 North Dakota State .. .10 Nebraska-Omaha. .39 .29 at Youngstown State. Akron. 17 at Western Illinois. .25 at South Dakota State 14 Eastern Illinois. 7 at South Dakota 9 Western Kentucky. .24 Coach-Stan B. Sheriff

#### 1980 (7-4)at Nebraska-Omaha. Weber State Arkansas Tech at Northern Michigan.. Western Illinois .. Southeast Missouri Southwest Missouri. at Youngstown State. at Eastern Illinois. South Dakota.

Coach-Stan B. Sheriff

32

10

.20

.28

7

0

.17

.14

.16

33

(5-6)	
Drake	39
Grand Valley State	20
at Idaho	
at Montana	42
Northern Michigan	17
at Western Illinois	
at Southwest	
Missouri	17
Eastern Illinois	
Nebraska-Omaha	
at South Dakota	
Youngstown State	
Coach-Stan B. Sheriff	

1981

## 1982

(4-6-1)			
13	at Drake	40	
10	Southwest Missouri	0	
10	Eastern Illinois	10	
21	Western Illinois	9	
13	Idaho	38	
17	at Southeast Missouri	20	
33	Northern Michigan	14	
0	at Nevada-Reno	37	
7	at North Dakota		
	State	12	
41	South Dakota	24	
13	at Youngstown State	25	
	Coach-Stan B. Sheriff		



#### Darrell Mudra

1	98	3
16	5	01

(6-5-0)				
34	Drake	10		
0	at Indiana State	26		
13	at Southwest Missouri	35		
9	Southern Illinois	52		
32	at Western Illinois	26		
41	Wisconsin-LaCrosse	0		
0	at Eastern Illinois	13		
23	Youngstown State	13		
26	at Northern Michigan	45		
20	at Central Missouri	7		
30	Northwest Missouri	21		
	Coach-Darrell Mudra			

#### 108/

	1964	
	(9-2)	
37	Winona State	0
33	at Drake	
24	Southwest Missouri	10
30	Western Illinois	17
10	at Southern Illinois	40
73	Wisconsin-Whitewater	7
16	at Youngstown State	6
44	Northern Michigan	24
17	at Eastern Illinois	27
34	Central Missouri	0
48	Northwest Missouri	10
	Coach-Darrell Mudra	



#### Result

Coach-Terry Allen

0 -

The 1992 Panther football team was ranked no. 1 in the nation for five consecutive weeks, Oct. 5 through Nov. 2. It finished the year ranked no. 3.

.16

. 0

1985			
(11-2)			
at Drake2	4		
at Kansas State	6		
at Southwest Missouri1	7		
Delaware State1	7		
at Western Illinois1	4		
Indiana State	7		
Youngstown State2	6		
at Illinois State	3		
Eastern Illinois2	0		
Northwest Missouri	0		
Northeast Missouri2	4		
Eastern Washington+1	4		
Georgia Southern++4	0		
+NCAA 1-AA Quarterfinal			
ICAA 1-AA Semifinal			
Coach-Darrell Mudra			
Ì	(11-2) at Drake		



Terry Alle 1989

14 Mankato State ...

at Illinois State.

Southern Illinois.

Eastern Washington...

Coach-Terry Allen

10

43

22

21

24

39

31

13

38

47

45	Southwest Missouri	3
36	Arkansas-Pine Bluff	7
30	at Eastern Illinois	31
24	at Southern Illinois	27
32	Western Illinois	30
25	at Montana State	46
55	McNeese State	38
45	Indiana State	10
22	Illinois State	13
	Coach-Darrell Mudra	

1986

(7-3-1)

at Mankato State

at Kansas State .....

16

17

#### 1987 (10-4)

	(10-4)		
34	at McNeese State	.31	
7	at Minnesota	.24	
53	Montana State	7	
38	at Indiana State	.14	
16	Montana	.33	
38	at Iowa State	.39	
52	at Western Illinois	7	
19	Eastern Illinois	.17	
17	at Southwest Missouri	.13	
20	Southern Illinois	3	
48	Illinois State	.17	
31	Youngstown State+	.28	
49	Arkansas State+	.28	
41	at NE Louisiana St+0	<b>F44</b>	
+NCAA 1AA Playoffs			
Coach Darroll Mudra			

Coach-Darrell Mudra

	1988		1990
	(5-6)		(8-4)
1	0 at Pittsburgh59	30	Southern Illinois
5	9 Morgan State10	6	at Iowa State
	9 Southwest Missouri	23	at Oklahoma State
2	7 Western Illinois	44	at Idaho State
1	7 at Iowa State20	31	Illinois State
3	4 at Illinois State7	50	Western Illinois
1	7 at Eastern Illinois15	23	at Indiana State
	6 Indiana State	16	at Eastern Illinois
1	2 at Northern Arizona25	20	Southwest Missouri St
7	7 Wayne State (NE) 0	52	Clarion University
2	4 at Southern Illinois21	36	Northern Arizona
	Coach-Earle Bruce	3	at Boise State+
		+NC	AA 1-AA Playoffs
			Cooch Torne Allon

	+NCAA 1-AA Playoffs		
(Alexandre)		Coach-Terry Allen	
		1991 (11-2)	
3	30	McNeese State.	
	45	Augustana (SD)	
	20	at Southern Illinois	
	36	at Idaho	
Terry Allen	56	Morgan State	
	17	at Illinois State	
1989	49	at Western Kentucky	
(8-3)	22	at Southwest Missouri	
Mankato State22	49	Indiana State	
at Kansas State 8	24	at Western Illinois	
Fort Hays State15	18	Eastern Illinois	
at Southwest Missouri37	38	Weber State+	
at Western Illinois10	13	at Marshall+	
at Indiana State21	+N0	CAA 1-AA Playoffs	
Ferris State 3		Coach-Terry Allen	
Eastern Illinois28			

32

.14

.21

			•••		
,	49	at Western Kentucky	.2		
1	22	at Southwest Missouri St			
,	49	Indiana State	.2		
	24	at Western Illinois	.1		
	18	Eastern Illinois	.1		
	38	Weber State+	.2		
	13	at Marshall+	.4		
	+NC	AA 1-AA Playoffs			
	Coach-Terry Allen				
		1992			
		(12-2)			
	21	at McNeese State	.1		
	49	Idaho State	.1		
	27	at Iowa State	.1		
	41	Illinois State	.1		
	0.4				

41	Illinois State	14
34	Western Kentucky	6
30	at Southern Illinois	25
27	Idaho	26
34	at Indiana State	13
15	at Eastern Illinois	21
37	Western Illinois	6
37	Southwest Missouri State	12
17	Eastern Washington+	14
29	McNeese State+	7
7	Youngstown State+	19

Coach-Terry Allen

+NCAA 1-AA Playoffs

	1000
All and a local division of the local divisi	1993
	(8-4)
	10 at McNeese State
10.1	
	42 at Wyoming45
	35 Jacksonville State
10.00	34 Southwest Texas
ALL COLOR	
8 = 1	20 at Southwest Missouri St14
100	17 Indiana State10
10.10	31 Eastern Illinois27
1.000	
	23 at Western Illinois25
Alex 1	20 at Illinois State19
	48 Moorhead State0
412	
-	49 Southern Illinois17
<ol> <li>10</li> </ol>	21 at Boston University+20T27
L. 1991	
10. C	+NCAA 1-AA Playoffs
10. T	Coach-Terry Allen
in the second	
States of	1001
	1994
from	(8-4)
	28 at Iowa State14
	19 at Southwest Texas20
	12 Southwest Missouri7
	24 McNeese State
9	
	11 at Indiana State10
35	19 at Eastern Illinois7
33	
10	24 Illinois State
	36 Western Illinois27
0	12 at Idaho21
14	
33	39 at Southern Illinois7
	27 Eastern Washington17
10	20 at Montana+23
17	
	+NCAA 1-AA Playoffs
	Coach-Terry Allen
16	
20	1005
	1995
	(8-5)
	7 at Stephen F. Austin
	13 at lowa
	55 Lock Haven10
	38 at Western Illinois7
5	
22	17 Eastern Illinois7
	27 Indiana State10
21	13 Southern Illinois0
14	
6	19 at Southwest Missouri17
	29 at Illinois State
14	12 Idaho16
21	
t0	48 Winona State3
	35 at Murray State+
21	24 at Marshall+41
17	
17	+NCAA 1-AA Playoffs
	Coach-Terry Allen
21	
41	1000
	1996
	(12-2)
	31 at Southern Utah21
	44 St. Cloud State 7
	38 Stephen F. Austin12
	23 at Iowa State42
18	
	43 McNeese State10
11	47 Illinois State
10	
14	
	33 at Southern Illinois7
6	23 at Youngstown State10
25	
	34 at Indiana State19
	30 Western Illinois6
13	21 Eastern Illinois+14
21	
	38 WIliam & Mary+35
6	14 at Marshall+



Mike Dunbar

1997	
7-4)	

00

U	at iuwa	
39	Mankato State15	
5	at McNeese State	
28	Southern Illinois27	
50	at Illinois State34	
22	at Western Illinois 20T29	
35	Youngstown State32	
24	at Cal Poly-SLO38	
23	at Southwest Missouri State .22	
53	Southern Utah33	
29	Indiana State 30T21	
	Coach-Mike Dunbar	

#### 1998 (7-4)

	17 17	
13	at Eastern Michigan	10
17	McNeese State OT	20
20	at Southern Illinois	27
14	at Stephen F. Austin	10
21	Southwest Missouri State.	24
23	Illinois State	38
31	Cal Poly	7
31	at Indiana State	28
42	at Youngstown State	14
10	Western Illinois	6
66	Winona State	7
	Coach-Mike Dunbar	

#### 1999

	(8-3)
41	at McNeese State17
36	at Ohio University21
44	Central Washington7
34	Southern Illinois14
28	at Illinois State47
42	Cal Poly21
29	at Southwest Missouri State17
20	Youngstown State29
44	Indiana State21
27	at Western Illinois46
55	Southwest State (MN)14
	Coach-Mike Dunbar

#### 2000 17 1

	(/-4)
47	Morningside14
17	at Boise State42
14	at Southern Illinois34
37	Stephen F. Austin
34	Illinois State
24	at Youngstown State28
49	at Indiana State17
31	Southwest Missouri State 13
43	at Cal Poly41
60	Prairie View A&M14
41	Western Illinois44
	Coach-Mike Dunbar

01

## ear-bu-Year Results



Mark Farley

	2001	
	(11-3)	
34	Wayne State (MI)	
0	at Iowa State	45
42	at Ball State	
30	Youngstown State	11
27	at Southwest Missouri S	State.3
19	Southern Illinois	14
17	at Western Illinois	14
14	at Illinois State	
34	Indiana State	13
24	at Western Kentucky	23
31	Cal Poly	13
49	at Eastern Illinois+	43
56	Maine+	
0	at Montana+	38
+N(	CAA 1-AA Playoffs	
	Coach-Mark Farley	

2002	
(5-6)	

34	Wayne State (MI)	0
10	at Oklahoma State	45
31	Stephen F. Austin	24
29	at Cal Poly 30T	26
12	Western Kentucky	31
13	at Southern Illinois	42
22	at Youngstown State	7
20	Illinois State	31
19	at Indiana State	21
12	Western Illinois	35
25	Southwest Missouri State	24
	Coach-Mark Farley	



Eddie Berlin



**Ryan Doak Ryan Helming** Panther Football MVPs (Partial Listing) 1929 David McCuskey, Back 1930 Stewart Cooper, End Burl Berry, Center 1931 Don Gooden, Guard 1932 Clair Kraft, Tackle 1933 William Schultz, Guard 1934 1935 John Champlin, Back 1936 Melvin Nelson, Center 1937 John Magovich, Back 1938 George Dutcher, Back 1939 Leo Kagan, Center Larry Rater, Tackle 1969 1971 Karl Krumm, Safety 1991 William Freeney, Linebacker Kenny Shedd, Wide Receiver



1992

1993

1999

2000

2001


2002

Adam Vogt



Mackenzie Hoambrecker

William Freeney, Linebacker
Kenny Shedd, Wide Receiver
Kurt Warner, Quarterback
Tony Monroe, Defensive End
Mike Furrey, Wide Receiver
Ryan Helming, Quarterback
Brad Meester, Center
Matt Pedersen, Linebacker
Ryan Helming, Quarterback
Eddie Berlin, Wide Receiver
Ryan Doak, Defensive Back
Adam Vogt, Linebacker
Mackenzie Hoambrecker, Placekicker



Wide receiver Eddie Berlin, now with the Tennessee Titans, was chosen the Panthers' tri-MVP in 2000.



## Cateway History in the Making

#### **CLASS ACTS**

The following players are the only players in league history to earn first-team all-Gateway honors three times in their careers. Thirteen players have earned all-conference honors in each of their four years, but Ty Talton of UNI is the only league player to win first team all-conference honors all four years.

#### Four-Time 1st Teamers

DB Ty Talton, UNI (1995-96-97-98)

#### Three-Time 1st Teamers

WR Dedric Ward, UNI (1993-94-95) RB Willie High, Eastern Illinois (1993-94-95) DE John Jurkovic, Eastern Illinois (1986, 88-89) RB David Wright, Indiana State (1992-93, 95) DB Ray McElroy, Eastern Illinois (1992-93-94) DB Ty Talton, UNI (1995-96-97-98) DB Adrion Smith, SMS (1991-92-93) PK Brian Mitchell, UNI (1989-90-91) DE Dan Brandenburg, Indiana State (1993-94-95) TE Brad St. Louis, SMS (1997-98-99) WR Mike Furrey, UNI (1997-98-99) PK Travis Brawner, SMS (1997-98-99) LB Matt Pedersen, UNI (1997-98-99) CB Dwyte Smiley, Youngstown State (1997-98-99) P Mike Scifres, WIU (2000-01-02) DB Jeff Smith, ILS (1985-86-87) DB Ty Talton, UNI (1995-96-97-98)

#### Four-Time All-GFC Honorees

WR Eddie Berlin, UNI (1997-98-99-00) DE Shannon Jackson, INS (1996-97-98-99) OL Brad Kubik, SMS (1994-95-96-97) LB Corky Martin, SMS (1997-98-99-00) OL Brad Meester, UNI (1996-97-98-99) LB Galen Scott, ILS (1997-98-99-00) DB Frank Spraggins, WIU (1994-95-96-97) LB Chris Stevens, ILS (1992-93-94-95) PK Jake Strader, ILS (1997-98-99-00) RB Jeff Stovall, UNI (1993-94-95-96) DB Ty Talton, UNI (1995-96-97-98) DE Tavin Tovin, SIU (1997-98-99-00) RB David Wright, INS (1992-93-94-95)

#### **HIGHEST GATEWAY NFL PICKS**

Rd.	Pick	Player, School
2nd	60	Brad Meester, UNI
		(Jacksonville Jaguars, 2000)
3rd	57	James Jones, UNI
		(Cleveland Browns, 1991)
3rd	74	Joseph Jefferson, Western Kentucky
		(Indianapolis Colts, 2002)
3rd	78	Will Peterson, Western Illinois (New
		York Giants, 2001)
3rd	82	Don Beebe, Western Illinois (Buffalo
		Bills, 1989)
4th	87	Tom Baugh, Southern Illinois (Kansas
		City Chiefs, 1986)
3rd	88	Dedric Ward, UNI
		(New York Jets, 1997)

- 4th 97 Ralph Van Dyke, Southern Illinois (Atlanta Falcons, 1987)
- 5th 113 Bryan Cox, Western Illinois (Miami Dolphins, 1991)
- 4th 118 Harry Deligianis, Youngstown State (Jacksonville Jaguars, 1998)
- 4th 118 Jeremi Johnson, Western Kentucky (Cincinnati Bengals, 2003)
- 4th 126 Edgerton Hartwell, Western Illinois (Baltimore Ravens, 2001)
- 5th137Ty Talton, UNI (Detroit Lions, 1999)5th145Rodney Harrison, Western Illinois (San<br/>Diego Chargers, 1994)
- 5th 147 Damon Jones, Southern Illinois (Jacksonville Jaguars, 1997)
- 5th 149 Mike Scifres, Western Illinois (San Diego Chargers, 2003)
- 5th 150 Mel Mitchell, Western Kentucky (New Orleans Saints, 2002)
- 5th 158 David Bowens, Western Illinois (Denver Broncos, 1999)
- 5th 159 Eddie Berlin, UNI (Tennessee Titans, 2001)
- 5th 169 Ryan Hannam, UNI (Seattle Seahawks, 2002)

#### **1-A GATEWAY WINS**

Yr.	Game	Score
1985	UNI at Kansas State	W, 10-6
1986	WIU at Northern Illinois	W, 10-0
	UNI at Kansas State	W, 17-0
1987	Western Michigan at ILS	W, 20-6
	INS vs. Cincinnati	W, 40-16
	INS vs. Ball State	W, 24-23
1989	Akron at EIU	W, 21-17
	UNI at Kansas State	W, 10-8
1990	SMS at UNLV	W, 31-24
1991	ILS at Akron	W, 25-3
1992	UNI at Iowa State	W, 27-10
1994	UNI at Iowa State	W, 28-14
1996	WIU at Northern Illinois	W, 17-0
1997	Kent at YSU	W, 44-23
1998	UNI at Eastern Michigan	W, 13-10
	YSU at Kent	W, 24-10
1999	WIU at Northern Illinois	W, 27-21
	UNI at Ohio	W, 36-21
2000	WIU at Ball State	W, 24-21
	YSU at Kent	W, 26-20
2001	UNI at Ball State	W, 42-39
	INS at Eastern Michigan	W, 21-14
2002	WIU at Northern Illinois	W, 29-26

#### **GATEWAY RANKED VS. RANKED**

Including five meetings in 2002, there have been 42 games in which two Gateway teams ranked in the top 25 played one another. Eight times the meeting involved teams that were both ranked in the Top 10 at the same time.

In 2001, the Gateway matched conference singleseason highs, as six conference games involved two Gateway ranked teams, while two of those involved two Gateway top-10 teams. In 1997 and 1998, Youngstown State was a No. 1ranked team and fell to a fellow-ranked Gateway member. UNI (no. 24) knocked YSU from the top spot in 1997, while Western Illinois (No. 11) beat No. 1 YSU in 1998.

<b>Date</b>	Teams	Result
10/11/86	#8 UNI at #11 EIU	EIU, 31-30
10/24/87	#12 UNI at #6 WIU	UNI, 52-7
9/9/89	#14 INS at #10 SMS	SMS, 31-10
11/3/90	#2 SMS at #17 UNI	UNI, 20-17
9/28/91	#19 ILS at #18 SIU	SIU, 14-11
10/5/91	#19 SMS at #15 SIU	SMS, 17-13
11/2/91	#4 UNI at #17 SMS	UNI, 22-0
11/16/91	#4 UNI at #13 WIU	UNI, 24-17
11/14/92	#19 WIU at #4 UNI	UNI, 37-6
11/21/92	#22 SMS at #3 UNI	UNI, 37-12
10/7/95	#22 EIU at #21UNI	UNI, 17-7
10/14/95	#23 INS at #18 UNI	UNI, 27-10
11/18/95	#12 EIU at #19 INS	EIU, 27-6
10/19/96	#5 SMS at #3 UNI	UNI, 38-31
11/2/96	#13 WIU at #7 SMS	WIU, 23-17
11/9/96	#3 UNI at #21 INS	UNI, 35-19
11/16/96	#8 WIU at #3 UNI	UNI, 30-6
10/11/97	<b>#17 UNI at #5 WIU</b>	WIU, 29-22
10/18/97	#1 YSU at #24 UNI	UNI, 35-32
11/22/97	#2 WIU at #4 YSU	WIU, 24-21
10/3/98	#1 YSU at #11 WIU	WIU, 14-0
10/24/98	#18 ISL at #3 WIU	WIU, 37-10
9/25/99	#23 SIU at #3 UNI	UNI, 34-14
9/25/99	#12 WIU at #13 YSU	YSU, 28-24
10/2/99	#3 UNI at #10 ILS	ILS, 47-28
10/23/99	#9 YSU at #6 UNI	YSU, 29-20
10/30/99	#11 ILS at #8 YSU	ILS, 31-28
11/6/99	#25 WIU at #10 ISL	ILS, 38-30
10/14/00	#18 UNI at #2 YSU	YSU, 28-24
10/21/00	#2 YSU at #6 WIU	WIU, 24-20
11/18/00	#6 WIU at #18 UNI	WIU, 44-41
8/30/01	#3 WKU at #13 WIU	WIU, 17-13
9/33/01	#6 WIU at #3 YSU	YSU, 41-7
9/29/01	#24 UNI at #2 YSU	UNI, 30-11
10/20/01	#11UNI at #2 WIU	UNI, 17-14
10/27/01	#10 WKU at #5 YSU	WKU, 24-14
11/10/01	#13 UNI at #6 WKU	UNI, 24-23
10/5/02	<b>#25 WKU at #6 UNI</b>	WKU, 31-12
10/19/02	#21 UNI at #17 YSU	UNI, 22-7
10/26/02	#23 YSU at #8 WIU	WIU 19-0
12/7/02	#15 WKU at #2 WIU	WKU 31-28

## **UNI Athletics Mission**

UNI's mission is to provide intercollegiate athletics opportunities that will enrich the educational experience of the students and enhance the image of the University. The following statements reflect the commitment to this mission.

\*The UNI Athletics Department is an integral part of the University, adding to its richness and diversity. The department is based on the involvement of students who participate in our programs and fans who watch our events because they choose to spend their free time with us.

\*We recognize that our most important resource is people. Our students deserve the best facilities, equipment, coaching and supervision that we can provide. Our coaches and administrators not only manage people and programs, but also serve as mentors. All staff members should have opportunities to grow professionally and personally.

\*Our department serves as a focal point for many constituents: alumni, students, faculty, staff, and the general public. These constituents hold us to a high standard in all of our interactions and deserve our best efforts.

\*There is a need for quality time outside the classroom, library or laboratory. We encourage all students to participate in our programs to achieve the proper balance of education between mind, body and spirit.

\*We believe in the overall benefits of athletic competition. Such competition teaches lessons that last beyond our student-athletes' college years.

\*We have high standards for our sports programs. Our teams should compete in the upper half of our conferences and, in some cases, in regional and national competition.

\*We are committed to the proper development and management of financial resources to carry out the goals and objectives for all of our programs and activities.

\*We are committed to the concept of equal opportunity in our programs and in our management practices.

\*Our programs operate within the guidelines, rules and regulations of our institution, our conferences and the NCAA.



## Life After Football

#### LARRY NORMAN

"Over the years, the lessons learned and people met while attending UNI and being a part of Panther football have shaped the person I am today. My greatest successes in business and my best friends in life are a result of my Panther football experience."



—Larry Norman Lettered 1972, '73, '74 President and CEO Financial Markets Group Aegon USA, Inc.

#### **MARK STEINES**

Working 2002 Olympics

"To this day, the growl of a panther sends shivers across my skin. Like a caged animal set loose, I remember sprinting across the turf of that amazing dome with my fellow linebacker and roommate, and now head coach Mark Farley,




leading the charge. We were ready to tackle the world! Back then, I was convinced our win/loss record determined our success, but today, I realize that the lessons learned and earned playing football at UNI have become part of the very fabric of my life over the past 15 years. As a player, dedication, discipline and determination were demanded of me. Today as a husband, father and professional, I ask those things of myself. Though my football days were cut short due to injuries, it's not the disappointment that carries on, but instead, the satisfaction of knowing what it means to be a winner AND a Northern Iowa Panther."

—Mark Steines Lettered 1983, '84 Entertainment Tonight Correspondent

#### **CARL BOYD**

"Once a Panther, always a Panther. As a former UNI football player and currently a lawyer, I assert that the diverse UNI football experience is analogous to real life. First, the timely execution of one's assignment is paramount for both your team and school, or family and career. Second, if one is disciplined, dedicated and determined, success in any area of life is inevitable. Finally, and most important, I discovered that trust, love, loyalty and respect has no color and knows no boundaries. Hail our Panthers, we are ever loyal!"

—Carl Boyd 1985-87 Letterwinner, 2-Time All-American Chicago-area Attorney




## Panther Alums



"This program is the most important thing. It was here before we were here,

and it will be here after we leave. Right now, we represent this program and this university. We represent the community, we represent the state, and we will do everything that we can to put UNI football at the level we're proud of and always have been at this university. When I'm talking about this program, I'm talking about alumni. This place is important to them, just as it is to me."

- UNI Head Coach Mark Farley



Bryce Paup

Berlin

Jake Soliday

# Panther football

DATE	OPPONENT	LOCATION	TIME
August 30	Iowa State	Ames, IA	6:00 p.m.
September 6	NORTHERN MICHIGAN	Cedar Falls, IA	4:05 p.m.
September 18	Stephen F. Austin (Fox Sports Net)	Nacogdoches, TX	6:30 p.m.
September. 27	NORTHWESTERN STATE (Family Day)	Cedar Falls, IA	4:05 p.m.
October 4	Illinois State*	Normal, IL	1:30 p.m.
October 11	INDIANA STATE*	Cedar Falls, IA	4:05 p.m.
October 18	Southwest Missouri State*	Springfield, MO	1:30 p.m.
October 25	Western Illinois*	Macomb, IL	1:05 p.m.
November 1	YOUNGSTOWN STATE*	Cedar Falls, IA	4:05 p.m.
November 8	Western Kentucky*	Bowling Green, KY	4:00 p.m.
November 15	SOUTHERN ILLINOIS*	Cedar Falls, IA	5:05 p.m.

Home games in ALL CAPS; all times Central; \*Gateway Football Conference game; game times are subject to change

