### University of Northern Iowa

### **UNI ScholarWorks**

Athletics Media Guides

**Athletics** 

1995

### 1895-1995 100 Year Celebration Northern Iowa Football

University of Northern Iowa

Let us know how access to this document benefits you

Copyright ©1995 Athletics, University of Northern Iowa

Follow this and additional works at: https://scholarworks.uni.edu/amg



Part of the Higher Education Commons

### **Recommended Citation**

University of Northern Iowa, "1895-1995 100 Year Celebration Northern Iowa Football" (1995). Athletics Media Guides. 211.

https://scholarworks.uni.edu/amg/211


This Book is brought to you for free and open access by the Athletics at UNI ScholarWorks. It has been accepted for inclusion in Athletics Media Guides by an authorized administrator of UNI ScholarWorks. For more information, please contact scholarworks@uni.edu.

Offensive Materials Statement: Materials located in UNI ScholarWorks come from a broad range of sources and time periods. Some of these materials may contain offensive stereotypes, ideas, visuals, or language.



1895-1995

100 YEAR CELEBRATION



NORTHERN IOWA FOOTBALL


















# PANTHER FOOTBALL 1995 SCHEDULE

DATE	OPPONENT/SITE	TIME	SERIES
Sept. 2	Stephen F. Austin/Nacogdoches, TX	7:00	1st Meeting
Sept. 9	Iowa/Iowa City, IA	1:05	UI leads 10-1
Sept. 16	Lock Haven/Cedar Falls	6:30	1st Meeting
Sept. 30	*Western Illinois/Macomb, IL	1:30	UNI leads 16-7
0ct. 7	*Eastern Illinois/Cedar Falls (Homecoming)	1:30	UNI leads 12-6-1
Oct. 14	*Indiana State/Cedar Falls	6:30	UNI leads 8-3
Oct. 21	*Southern Illinois/Cedar Falls (100 Year Celebration)	6:30	UNI leads 7-6
Oct. 28	*Southwest Missouri State/ Springfield, MO	2:00	UNI leads 12-3
Nov. 4	*Illinois State/Normal, IL	1:30	UNI leads 9-2
Nov. 11	Idaho/Cedar Falls (Family Night)	6:30	UI leads 3-2
Nov. 18	Winona State/Cedar Falls	6:30	UNI leads 1-0

<sup>\*</sup>Gateway Football Conference Game All Times Central

# 1994 RESULTS

(8-4-0, 6-0 GFC, 1ST)

		OPP.			
UNI	OPP.	SCORE	DATE/SITE	ATTENDANCE	
28	Iowa State	14	Sept. 3/Ames	40,295	
19	Southwest Texas State	20	Sept. 8/San Marcos	7,139	
12	*Southwest Missouri State	7	Sept. 17/Cedar Falls	13,294	
24	McNeese State	34	Sept. 24/Cedar Falls	16,324	
11	*Indiana State	10	Oct. 1/Terre Haute	3,972	
19	*Eastern Illinois	7	Oct. 8/Charleston	3,731	
24	*Illinois State	17	Oct. 22/Cedar Falls	16,324	
36	*Western Illinois	27	Oct. 29/Cedar Falls	15,383	
12	Idaho	21	Nov. 5/Moscow	10,200	
39	*Southern Illinois	7	Nov. 12/Carbondale	3,100	
27	Eastern Washington	17	Nov. 19/Cedar Falls	12,353	
20	Montana	23	Nov. 26/Missoula	7,958	

<sup>\*</sup>Gateway Football Conference Game



# UNIVERSITY OF NORTHERN IOWA

CREDITS: The 1995 Panther Football Media Guide was produced by the University of Northern Iowa Sports Information Department, Director Nancy Justis. Our thanks to: Susan Ehrlich at UNI Office of Public Relations, photographer Jeff Martin of OPR, contributors Russ Smith and Clare Rampton for their historical commentaries of the last 100 years of UNI football, and student assistants Mike Michaelson and Darin Leach. Printed by Waverly Publishing Co.

**ABOUT THE COVER:** The football program celebrates its Centennial season in 1995.

### TABLE OF CONTENTS

Media Information
100 Years Insert Providing a brief glimpse of 100 Years of Northern Iowa Football
A Look at 1995         Season Outlook       13-15         Personnel Picture       16-17         1995 Rosters       19
Panther CoachesHead Coach Terry Allen.20-21Panther Assistants22-23
<b>The Panthers</b> Biographical Sketches25-36
The Opponents GFC Composite Schedule
<b>A Look Back at 1994</b> 1994 Game by Game. 43-45 1994 Statistics. 46-49
Records and Tradition         .4           NCAA Records         .4           The Record Book         .51-52           Annual Champions         .53-58           All-Time Scores         .59-61           Coaches Records         .63           Bowl Games         .64-65           All-Americas         .67           Panthers in the Pros         .68           Co-Captains         .70           Panther Lettermen         .71-72
UNI and Panther Athletics About Northern Iowa



The 1995 Northern Iowa Football Media Guide is being dedicated to Steve Salinas, who died of cancer at the age of 22 in Houston, TX, on May 26. Salinas, of Mission, TX, would have been a senior defensive back on this year's squad.

### THE MEDIA



# INFORMATION

# NORTHERN IOWA QUICK FACTS

Location: Cedar Falls, IA 50614

Founded: 1876 Enrollment: 12,500 Nickname: Panthers Colors: Purple & Old Gold

**Conference:** Gateway Football Conference (Eastern Illinois, Illinois State, Indiana State, Northern Iowa, Southern Illinois, Southwest Missouri State, Western

Illinois)

Affiliation: NCAA 1-AA
President: Dr. Robert Koob

Faculty Representative: Dr. Jack Wilkinson
Director of Athletics: Christopher Ritrievi (319-

273-2470)

**Head Trainer:** Terry Noonan (319-273-6369) **Head Coach:** Terry Allen (319-273-6175) (Northern

Iowa, 1979)

Record at Northern Iowa: 55-19, 6 Years

Career Record: Same Facility: UNI-Dome (16,324) Press Box Number: 319-273-6311

### **PRESS LUNCHEONS**

Northern lowa head football coach Terry Allen or one of his staff will be in attendance at the weekly **Press Luncheon** held each Monday at 12 noon on the lower level of Tally's Grand Cafe on University Avenue in Cedar Falls. The Press Luncheons are open to the public.

### COACH/PLAYER INTERVIEWS

Members of the media wishing to talk with Coach Allen may contact him directly in the football office (319-273-6175) or may go through the Sports Information Office (319-273-6354) if desired. **All player interviews** should be arranged through the Sports Information Office. Please allow adequate time to make the arrangements.

### CREDENTIAL REQUESTS

All requests for credentials should be made at least **three days in advance**. Credentials are left at the Northwest entrance Will Call window of the UNI-Dome. In accordance with recommendations from the Associated Press Sports Editor's Association, **complimentary passes will not be available** to the media. **Only working press** will be assigned seats in the press box. Those media representatives wishing to purchase tickets are urged to contact the UNI-Dome Ticket Office (319-273-6131). **Parking** is available in the Physical Education Center lot located north of the UNI-Dome.



### SPOTTERS/STATISTICIANS

Spotters and statisticians must be requested at least **three days prior** to the game. One **FAX** machine is available in the Sports Information Office located on the west side of the UNI-Dome opposite the Press Box. It is recommended that members of the media bring their own electronic sending machines. It also is recommended the media install their own **phone lines**.

### RADIOS

Radio stations should make their own arrangements for telephone lines after receiving permission to broadcast. Stations who wish to use the courtesy line should contact UNI SID Nancy Justis. The **courtesy line phone number** is 319-273-6491. The radio bay is located at the south end of the press box.

### **FILMERS**

**Cameras** for television crews should be set up on the risers located just below the press box in the stands, while team cameras may be set up in the middle photo bay area in the press box.

### POST-GAME INTERVIEWS

**UNI's locker room is open** following a 10-minute cooling off period. **A post-game press conference** will be held in the film room located at the Northeast corner of the arena, concourse level. Coach Allen will be available there about 10 minutes after the end of the game, followed by the visiting head coach.

### **FAX ON DEMAND**

To receive Panther football information at your fingertips, you may access Info Connection. Dial 404-399-3066 from the handset of your fax machine. The Missouri Valley Conference System Passcode is 682. The football release request number is 1705, and the stats only request number is 1708. Stats are updated by 12 noon Sundays, and the full release by late Monday afternoons.

### PRESEASON SCHEDULE

August 7 — Gateway Football Conference Media Day,

St. Louis, MO Rookies Report

August 9 — Veterans Report

August 15 — Northern Iowa Press Day

### Your Hosts

Northern Iowa Sports Information

UNI-Dome NW Upper Cedar Falls, IA 50614-0314

Office: 319-273-6354, 273-3642, 273-3100

FAX: 319-273-3602

### NANCY JUSTIS

Director of Sports Information

Home Phone: 319-277-3631



### KEVIN KANE

Assistant Sports
Information Director

Home Phone: 319-277-6828



### SPORTS INFORMATION STAFF:

Linda Wiges, Secretary
David Johnson, Intern
Justin Stockdale, Student Assistant
Mike Michaelson, Student Assistant
Marci Watson, Student Assistant
Chad Guge, Student Assistant
Pat Osterman, Student Assistant

### THE MEDIA



# INFORMATION

# NORTHERN IOWA PRIMARY MEDIA OUTLETS

### **NEWSPAPERS**

Des Moines, IA 50306 ......515-247-8811

QUAD CITY TIMES: Sports Editor, P.O. Box 3828, 124 E.

RADIO
<b>WMT:</b> Ron Gonder, Sports Director, P.O. Box 2147, Cedar Rapids, IA 52406
<b>KXEL:</b> Sports Director, Box 1540, Waterloo, IA 50704319-234-6397
<b>KWLO:</b> Kelly Neff, Sports Director, Box 1330, Waterloo, IA 50703
<b>KHAK:</b> Bob Brooks, Sports Director, 425 Second St. N.E., Suite 450, Cedar Rapids, IA 52401 319-365-9431
<b>KOEL:</b> Gary Rima, Sports Director, P.O. Box 391, Oelwein, IA 50662

### MISCELLANEOUS

**Northern Iowa Sports Information:** Nancy Justis, Director of Sports Information, UNI-Dome NW Upper, Cedar Falls, IA 50614-0314.....319-273-6354

**Scott Peterson:** Radio Play-by-Play, 1410 Pin Oak Dr., Cedar Falls, IA 50613

Here all Panther home and away football games on the Northern Iowa Sports Network. Flagship station KOEL-FM (92.3 Oelwein/Waterloo/Cedar Falls), with affiliates KIWA-FM (105.3 Sheldon), KWKY (1150 AM Des Moines), KCPS (1150 AM Burlington), KCLN-FM (97.7 Clinton), KNOD-FM (105.3 Harlan), KMA (960 AM Shenandoah), KLMJ (104.9 Hampton) and KGRA-FM (98.9 Jefferson). The Northern Iowa Sports Network also sponsors the Terry Allen Live Call-In Show each Wednesday during the season from 6:30-7:00 p.m. To participate, call 1-800-231-9230 or listen to it on TEAMLINE (1-800-846-4700, UNI Code 1158).

# TRAVELLING WITH THE PANTHERS

### NORTHERN IOWA at Stephen F. Austin — Sept. 2 Saturday, Sept. 2

10 a.m. Depart Waterloo by Sun Country charter.
12 noon Arrive Longview, TX. Bus to

Nacogdoches.

1:30 p.m. Arrive Fredonia Hotel & Convention

Center (409-564-1234).

7 p.m. (CT) Kickoff.

### Sunday, Sept. 3

1:30 a.m. Arrive Waterloo Airport.

### NORTHERN IOWA at Iowa — Sept. 9 Friday, Sept. 8

1 p.m. Depart Cedar Falls by Carson Coaches. 2 p.m. Arrive Sheraton Inn-Cedar Rapids (319-366-8671).

### Saturday, Sept. 9

1:05 p.m. (CT) Kickoff. 9:30 p.m. Arrive Cedar Falls.

# NORTHERN IOWA at Western Illinois — Sept. 30 Friday, Sept. 29

12 noon Depart Cedar Falls by Carson Coaches. 4 p.m. Arrive Holiday Inn (309-833-5511).

### Saturday, Sept. 30

1:30 p.m. (CT) Kickoff. 10:30 p.m. Arrive Cedar Falls.

# NORTHERN IOWA at Southwest Missouri State — Oct. 28 Saturday, Oct. 28

8 a.m. Depart Waterloo by Sun Country Charter. 9:15 a.m. Arrive Roadway Inn (417-866-6671).

2 p.m. Kickoff.

7:15 p.m. Arrive Waterloo Airport.

# NORTHERN IOWA at Illinois State — Nov. 4 Friday, Nov. 3

10:30 a.m. Depart Cedar Falls by Carson Coaches. 3 p.m. Arrive Holiday Inn (309-452-8300).

### Saturday, Nov. 4

1:30 p.m. (CT) Kickoff. 11 p.m. Arrive Cedar Falls.

Northern lowa Sports Network personalities, analyst Scott Peterson, left, and Gary Rima, play by-play



# KICKOFFINOT

- Northern lowa has a three-game home winning streak. UNI's last home loss was Sept. 24, 1994, to McNeese State, 34-24. The Panthers had a 25-game home winning streak heading into the 1992 1-AA semifinal game against Youngstown State. The Penguins snapped the streak with their 19-7 win on December 12. UNI won all six home games in 1993 and prior to the MSU loss, had won 29 straight regular-season games in the Dome dating back to the 1989 season when it lost 22-14 to Mankato State in the first game of the year.
- UNI has been the top Division I program in the State
  of lowa since 1985, compiling an 88-34-1-record
  (.720) since helping to found the Gateway football
  division.
- UNI is 35-3 at home under head coach Terry Allen and 101-27-1 since the Dome opened in 1976.
- Several Panthers will be under consideration for 1-AA all-America honors: senior linebacker Kevin Hammond, UNI's top returning tackler and an honorable mention all-Gateway selection last year; junior wide receiver Dedric Ward, UNI's leading receiver in 1994 and a first-team all-conference choice; senior tight end Matt Harken, also a first-team all-league selection last year; and junior running back Jeff Stovall, UNI's leading rusher and a second-team all-confernce pick.
- Since joining the Gateway Conference in 1985, UNI is 88-34-1 (.720) overall. Against Gateway opponents, the Panthers are 48-11-0 (.814), leading the league in wins. UNI is 68-40-1 (.628) against 1995 opponents.
- UNI finished the 1994 season ranked 11th in the
  nation in the Sports Network poll and won the
  Gateway Conference title outright (6-0) for the fourth
  straight year after sharing the crown in 1990. It was
  the Panthers' ninth Top 20 ranking since 1984. The
  Panthers were ranked as high as third to open the
  season and fell to 14th for two straight weeks in
  November in the Sports Network poll.
- The Panthers broke three school marks and tied one in 1994. UNI's five consecutive wins against Illinois State and Southwest Missouri State is the highest for current wins over an opponent in a series. Before losing to McNeese State, UNI had won 29 straight home regular-season games. The Panthers played before two more UNI-Dome sellouts in 1994, versus MSU and ILSU; and their 14,736 home attendance average also is a record.
- Twenty players were named to all-conference teams, including nine first-teamers, and one was named first-team all-American. Returning all-conference players include tight end Matt Harken, offensive tackle Dan Bower, wide receiver Dedric Ward, placekicker Matt Waller, and nose tackle Brian

Moretz, first-team choices; running back Jeff Stovall, second-team pick; and wide receiver Jake Kothe, linebacker Kevin Hammond and nose tackle Ryan Behr, honorable mention picks. Offensive tackle Andy Pattee, running back Marvin Sims and defensive back Maceo Strickland were named to the league's first All-Newcomer team.

Linebacker Andre Allen was the only first-team all-American selection, named by AFCA, AP and the Sports Network, while he was a second-team choice by Don Hansen's Football Gazette. Defensive back Jason McCleary was a third-team choice by AP and the Football Gazette, while Ward, Harken, center D.J. Mumma, Waller, McCleary, Bower, Moretz and defensive back Myron Glass were honorable mention all-Americans by the Sports Network and Football Gazette.

- Head coach Terry Allen was the 1994 Gateway
   Conference Bruce Craddock Coach of the Year for the
   unprecedented fourth straight year. He has a .743
   overall (55-19) and .833 league (30-6) record, leading
   all the league coaches in both categories.
- UNI had Gateway Players of the Week selected six times last year.
- Linebacker Paul Wolf and center D.J. Mumma were named the team's MVPs, while linebacker Scott Durflinger was chosen to receive the Stan Sheriff Award, formerly the Oil Can Award, given to the player who keeps the team running the smoothest, motivated and who is the driving force behind the team. All three players have used up their eligibility.
- Linebacker Andre Allen was named the league's Defensive Player of the Year for the second straight year.
- Several football players also participate in another sport for the Panthers. Alonzo Clayton, John Harden, Ryan McCalley and Maceo Strickland participate in track, while Matt Waller and Steve Beard play baseball.
- UNI plays at lowa on Sept. 9. The two teams have not faced each other since the 1914 season. The Panthers have had some success against current 1-A teams. They are 0-1 against Bowling Green (1947), 0-4 against Central Michigan (last game in 1970), 0-1-1 against Colorado State (last game 1926), 3-5 against Eastern Michigan (last game in 1968), 1-10 against lowa, 2-13-3 against lowa State (last game 1994), 3-0 against Kansas State (last game 1989), 0-1 against Minnesota (1987), 0-1 versus UNLV (1975), 2-1 versus Northern Illinois (1964), 0-1 against Oklahoma State (1990), 0-1 against Pittsburgh (1988), 4-11-2 against Western Michigan (1949) and 0-1 against Wyoming (1993). Most of the success has come in the last 10 years, with a 5-5 mark against 1-A teams since 1985.

### UNI'S NCAA 1-AA RECORDS

Highest Passing Efficiency Rating Points, Game (min. 25-44 att.)—283.3, Mike Smith vs. McNeese State, 1986

Highest Passing Efficiency Rating Points, Career (min. 300-399 comp.)—148.9, Jay Johnson, 1989-92

Most Passing Yards Per Attempt, Season (min. 250-324 att.)—10.31, Mike Smith, 1986

Most Passing Yards Per Attempt, Career (min 500-999 att.)—9.47, Jay Johnson, 1989-92

Most Yards Gained Per Completion, Career (min. 350-999 att.)—17.76, Jay Johnson, 1989-92

Most TDs Scored on Punt Returns, Career—7, Kenny Shedd. 1989-92

Most TDs Scored on Punt Returns, Season—4 (Ties), Kenny

Shedd, 1992 (27 returns)

Gaining 1,000 Yards on Punt Returns and 1,000 Yards on

Kickoff Returns, Career—Kenny Shedd, 1989-92 (1,081 on punts and 1,359 on kickoffs)

Most TDs scored on Kick Returns, Career—7, (Ties) Kenny Shedd, 1989-92 (7 punts)

Most Consecutive PATs Made, Career — 127, Brian Mitchell Highest Percentage of PATs Made, Career (min. 120 att.) — 99.2, Brian Mitchell, 1987, 1989-91

Most Points Scored by Kicking, Season—109, Brian Mitchell, 1990

Most Points Scored by Kicking Per Game, Season—9.9, Brian Mitchell. 1990

Most Field Goals Made, Season—26 (Ties), Brian Mitchell,

Most Field Goals Made Per Game, Season—2.36 (Ties), Brian Mitchell, 1990

Highest Percentage Field Goals Made, Season (min. 20 att.)—96.3, Brian Mitchell, 1990

Consecutive Field Goals Made, Season—21, Brian Mitchell,

Consecutive Field Goals Made, Career—26, Brian Mitchell, 1990-91

Highest Percentage of Field Goals Made, Under 40 Yards, Season (min. 15)—100.0 (Ties), Brian Mitchell, 1990

Most Times Kicking Two or More Field Goals in a Game, Season—10, Brian Mitchell, 1991

Most Times Kicking Three or More Field Goals in a Game, Season—7, Brian Mitchell, 1990

Most Times Kicking Three or More Field Goals in a Game, Career—11, Brian Mitchell, 1987, 1989-91

Most Field Goals Made Per Game—2.4, (Ties) 1990 Longest Home Winning Streaks—25 (4th high)

Fewest Rushes Allowed, Game—11 by Western Illinois,

Most Punt Returns, Game—12, UNI vs. Youngstown State,

Most Points Scored Each Half (2nd)—49, UNI vs. Wisconsin-Whitewater, 1984

**Longest Plays, Passing**—99, Jay Johnson to Kenny Shedd vs. Oklahoma State, 1990 (Ties)

Longest Plays, Interception Returns—100, Moses Aimable vs. Western Illinois, 1985 (Ties)

Longest Plays, Punt Returns—93 (5th high), Joe Fuller vs. Wisconsin-Whitewater, 1984

Post-Graduate Scholarship Winners—Owen Dockter, 1981 Winningest Division 1-AA Coaching Records—Terry Allen



# PURPLE & GOLD



Northern lowa's 1896 team finished 4-3, including wins over three area high schools.

# THE PURPLE & GOLD, THE GRIDIRON, 100 YEARS

by Russ Smith, Former Sports Editor, Waterloo Courier

It was the third Saturday in October of 1895. Iowa State Normal School, a Cedar Falls institution that basically educated students to be teachers in two or fewer years, celebrated a victory in the first football game ever played on the campus. So, what of that era is left after 100 years?

Basically, the purple and the old gold — the fans, a few of whom may still be raucus — and a faculty and administration still concerned about ensuring that student-athletes must be students first and eventual graduates.

Some things — most obviously the facilities and equipment — have changed. One of the more subtle changes took a large portion of the first 100 years — the interest and recognition from the daily newspapers about what is going on surrounding this University's gridiron.

Back in 1895, the Normal Eye, the college's weekly newspaper now known as the Northern lowan, virtually was the only source of information about the emergence of an athletic program designed to accomodate the prospective male teachers-to-be. Afterall, this was a campus that would be involved in bringing to the national education scene a

relatively new concept known as physical education.

As early as September of 1895, the Normal Eye published a note saying that greater interest than ever had been detected for "foote ball". The paper reported scores of two lowa State (College, then) University games in its Oct. 5 edition and said Normal was looking to schedule two games.

The next week, Normal School football players were introduced to the campus in uniform and the Normal Eye asked, "What think ye now of our football players all dressed in full attire? They are all right."

A story one week later reported: "A Mr. John Adams sustained a broken collar bone...Mr. Adams has concluded not to play football again at least for a short time."

Then came the good news on Oct. 26 by way of a headline that could have been repeated 472 times during the next century — "Victory is Ours".

The Purple and Old Gold had ventured all the way to Cedar Rapids, met Coe College on the gridiron, overcame a 10-0 Coe lead and won its first football game in history, 12-10. A 70-yard touchdown run by a player named "Conway" tied the game at 10-10. "Conway" did what any modern-day running back might do after scoring the tying TD — he celebrated by throwing the ball back over his head.

Conway had crossed the goal before he parted with the ball, the touchdown counted and Normal was able to kick the game-winning conversion for the 12-10 victory. TDs, in those days, by the way, counted four points and conversions by either placekick or dropkick could add two more points.



# PURPLE & GOLD



The Panthers' first night home football game was played in 1948

### NORMAL BEATS IOWA

Two years later, in 1898, Normal enjoyed a historic victory — historic because it's still the only one of its kind. Normal defeated the State University of lowa 11-5, the highlight of a five-game season that would have been perfect except for a 0-0 tie the previous week against Upper lowa.

The Panther-Hawkeye rivalry extended 10 more games until Iowa won 95-0 in 1914. The series laid dormant until Sept. 9 of this year when UNI is scheduled to play in Kinnick Stadium.

### A NEW CENTURY

The 1899 season started with a 57-0 win over Coe. The lopsided loss by Coe was explained away because the team had "several" players weighing under 135 pounds. Normal had four TD runs of 50 yards or more in the first half. That was the only win, however, that season in six games, along with two ties. In fact, winning was an uphill battle over the next six years.

Charles Pell directed the team from 1902-05, recording winning records in all but the first campaign. A T.E. Jones and a Joe S. Wright were named "all-lowa" in 1904. Dr. William C. Lang, professor emeritus of history at UNI, said in a history of the University that the 1905 season was free of serious injuries and "only once was it necessary to substitute" in the entire season. But the athletic board cancelled football in 1906 because "of new eligibility rules and because the character of the game as it is now played is undesirable".

Rowdy crowds not averse to violence were mentioned. President Theodore Roosevelt called Eastern football powers to the White House and threatened to end the game if they didn't "change its character". From the other coast came charges by President David Starr Jordan of Stanford of the "fraud" of one scholastic standard for athletes and another for non-athletes. "Anything-to-win" schools had invited "athletic professionalism" and "the football tramp". The Normal Eye said Normal "fostered the program because of the advantage to the student body" and not "primarily to turn out winning teams". The paper noted that only a fourth of the male students had been "deemed physically fit to participate in match games".

Thus, there was no football in 1906 and '07, but by 1907, a rule stating that athletes had to be "bonafide students" who attended classes at least 18 weeks, receiving credit, was recognized nationally,

So, in 1908 a fund of \$350 was raised to help finance the return to the gridiron at lowa Normal. "New yells were produced, new songs developed and a special appeal went out for the girls to wear purple and old gold", supposedly only when attending games. Dr. Lang's book reports that the "majority (of players) had never stepped on a gridiron before and some had never seen a football."

Even though there was an "lowa Conference" by the early 1900s and the basketball team was a member of what was known as the "Hawkeye Conference", the football team still was not competing in an organized league.

Two of the wins in 1909 were over Fairbank High School (54-0) and Charles City. Now known as lowa State Teachers College, the school newspaper changed its name to the College Eye. Taking a logical journalistic view of the team's competition, it pointed out that Fairbank and Charles City had faced off three weeks earlier — "This shows more weakness of our opponents who did not seem to know much about the game than that our team is over brilliant".

Brilliant or not, lowa Teachers took on its first ever out-of-state opponent in 1915 and walloped a similar teacher-training institution — Wisconsin-Platteville, 82-0. It also defeated Ellsworth College and Upper Iowa University that year, but lost to Dubuque, Loras and Morningside.

ISTC got through the 1918 World War I year winning one of its four football games. Twenty-five years later during World War II, the entire intercollegiate program was shut down for both the 1943-44 and 1944-45 seasons because only a handful of males were still on campus.

# FOOTBALL MOVES INTO THE 'MODERN' ERA

ISTC took its first giant step into modern times when an extraordinary "big" man, though quite small in structure, arrived on the scene. L.L. Mendenhall's leadership in blending intercollegiate athletics and physical education dominated the campus for

### **FAREWLL ODE TO FEETBALL**

Kick 'em, bite 'em, siss! boom! bah! Send the doctor bill to pa, 'Leven, forty, eighty-two, Look out, Bill, he's coming through!

Bust his ribs and break his neck; Gee, kid, I'm a lovely wreck; Blow the whistle, call the doc, The guarterback has lost his sock.

Buck the tackle; five to gain; Gosh! my collarbone does pain; Fourteen, ninety, twenty four, Kick 'em in the nose once more.

Honest, Buck, now ain't that great? Cave his slats with all your weight. Kick 'em, bite 'em, siss! boom! bah! Ship my coffin back to ma.

From the 1911 Old Gold



# PURPLE & GOLD

the next four decades.

Mendenhall coached football from 1921-24, then stepped aside to devote fulltime to the directorship of both the PE and athletic departments. His successor at the gridiron helm, Dr. Paul Bender, also was a dominating force over the next 20 years, though he was head coach only from 1925-29. During Bender's reign, ISTC joined the lowa Conference and the undefeated 7-0-1 team in 1927 gave the school its first conference title, a feat repeated in 1928 with a 5-1-3 mark

L.W. "Mon" Whitford coached from 1930-32, compiling a 10-13-2 record, but it was 1936 before Mendenhall made one of his most memorable moves. ISTC joined the North Central Conference, still regarded as one of the outstanding Division II leagues in the country. Mendenhall also found a coach who had experience as a player in the league at South Dakota State — Clyde "Buck" Starbeck.

Starbeck would literally live and die on the ISTC gridiron — known as O.R. Latham Stadium — for the next 22 years. He lived and taught a fantastically successful, innovative offense — the spinning single wingback system — until his failing heart forced him off the field during the final game of the 1957 season. He left the field with a 7-0 lead over South Dakota in the first quarter and UNI went on to win 27-7. He died approximately six weeks later and was buried in Fairview Cemetery, almost in view of the north goalposts.

The new 2,000-seat stadium was to be open for Buck's team's first home game in 1936, but a tornado caused some damage and a change of plans. The first game ended up not being played until Oct. 7, appropriately against Coe College. The Panthers won 21-0 with the help of a 50-yard TD punt return by John Magovich.

His first game, however, was Sept. 8 at lowa State with 38 single platoon players and two hallowed assistant coaches — A.D. "Art" Dickinson and Dave McCuskey. Dickinson is best known for his outstanding track program and McCuskey is viewed as one of the nation's outstanding wrestling coaches, particularly justified after leading the Panthers to a national championship in 1950. Oliver "Hon" Nordly, better known as the basketball coach in the '40s and '50s, also started out as an assistant football coach.

Starbeck's first squad included exactly two returning starters, a quarterback and a center. But he didn't actually employ a quarterback. His passer was a fullback, who handled the ball virtually every play, who handed it off to a halfback or a wingback going one way or another, kept it himself and ran up the middle behind the trap blocking of an unbalanced line, or dropped back and passed it to one of his ends or wingbacks. The quarterback did nothing but block, thus the "blocking back", unless the Panthers shifted into a balanced line, short punt offense, then the blocking back became the spin back.

His offense didn't produce a lot of yards in its 1936 appearance at lowa State, in fact, less than 100, and it completed zero passes. But the Cyclones didn't gain 100 yards, either. They completed four passes and had only a four-to-three edge in first downs. The 0-0 tie between the two teams was their third in eight games.

The Panthers also opened against ISU in 1937. The Cyclones eventually opened up a 14-6 lead and went on to win 14-12. But the camera had made its debut into collegiate football and Buck spent the next 20 years rolling and rerolling a clip of a controversial play from that game that he contended gave ISU the win. The Cyclone



**Buck Starbeck** 

receiver who jumped up and caught the gamewinning TD pass actually came down with the ball outside the endzone. Film turned out to be a major feature of football theory classes for the remainder of his career.

Buck's 1940 team that won its last eight games to finish 8-1, however, may have been his best. Known as the "Mighty Midgets", a tiny spinback from New York City, Charlie Pastorino, directed the offense.

The man found to succeed Starbeck, Bill Hammer, was comfortable both at the Rose Bowl and the National Collegiate Wrestling Tournament. He was the line coach for an Oregon team that represented the Pacific Coast Conference against the Big Ten's Ohio State on Jan. 1, 1958. Three months later, he was a member of the National Wrestling Rules Committee at the national tournament in Laramie, WY. His wrestling team finished in a three-way tie for 14th with ISTC and Penn State. Days later, he was in Cedar Falls preparing the Panthers in spring football practice.

# SHERIFF SPURS CHANGES

Hammer was a West Coaster, however, and after only two years in the Corn Belt, he decided to move back. He'd fulfilled his commitment, leaving a winning record (10-8). More importantly, he left his

no. 1 assistant — former Cal Poly center Stan Sheriff.

ISTC became State College of Iowa in 1961 and University of Northern Iowa in 1967. Sheriff aspired or pushed for even more radical changes during his tenure and developed a host of players and staff who have made history.

- · The first post-season or "bowl" game.
- · The first post-season bowl victory.
- The UNI-Dome.
- A Division I athletic program with football scholarships ballooning from 40 in Division II to 65 and 70 in 1-AA.
- Assistants Dennis Remmert and Don Erusha and players-turned-coaches Bill Salmon and Terry Allen. And Dr. Darrell Mudra.

The latter took over the coaching reigns from Sheriff in 1983 when Sheriff decided to concentrate his energies on leading the athletic department after 22 years and 128 victories. He had taken on the additional duties of athletic director upon the retirement of Jim Witham.

Sheriff's head football coaching career started in 1960 with a perfect 9-0 record. At season's end, they found themselves in Excelsior Springs, MO, on Nov. 26, playing 9-1 Hillsdale College of Michigan in the Mineral Water Bowl. UNI led 6-0 at the half, but Hillsdale had an advantage. A member of the NAIA, it was playing under a free substitutions rule, denied the NCAA-member Panthers. Hillsdale went on to a 17-6 victory before an overflow crowd of 3,800 that included an estimated 600 lowans.

SCI got its first bowl victory in Abilene, TX, on Dec. 13, 1964 — a 19-17 triumph against Lamar Tech in the NCAA-sponsored Midwest Regional Pecan Bowl. Randy Schultz, destined for a brief professional career in the NFL, gained 160 yards in 36 carries, scoring twice.

Three or four years later, UNI found itself in need of a new basketball arena, since



# PURPLE & GOLD

the Panthers were outgrowing the West (then known as the "Men's) Gym. Sheriff got a tentative price tag on a facility seating about 7,000. Then he heard about the inflated, balloon-like arena that had been introduced as an architectural miracle of the future at the 1964 World's Fair in Tokyo. There already was at least one indoor arena in the nation capable of accomodating both football and basketball in Pocatello, ID, but it had a traditional roof and rafters.

Sheriff found an engineer who could give him a figure on the cost of the new balloon-roofed building — one that could accommodate both football and basketball and seat as many as 16,000 people. It turned out be substantially less than the estimate on the smaller, traditional building. He went to work selling the dome idea and raising the funds necessary. By the time UNI earned its next post-season shot in an NCAA Division II football playoff against Western Kentucky in 1975, the UNI-Dome was rising from the earth across the street from 0.R. Latham Stadium.

The final game ever to be played in O.R. Latham was conducted on that rainy afternoon in knee deep (rhetorical) mud (actually at least ankle deep). The Panthers lost 14-12, missing a 37-yard field goal attempt in the closing moments. Not a single home team won any of the four first-round playoff games that day. The UNI-WKU game since has been labeled the "Mud Bowl".

Bill Salmon, who went on to earn all-America honors, hit only six-of-20 passes for 93 yards, while his WKU counterpart completed only three-of-10 for 33 yards. A freshman who watched the game from the bench was Terry Allen. Neither Salmon nor Allen have ever left the UNI campus. After completing their eligibilities, both have served as assistants to three head coaches. Allen begins his seventh year as head coach this fall, while Salmon is his offensive backfield coach.

On Sept. 4, 1976, a UNI home record crowd of 12,000 watched Allen complete 11-of-23 passes in the first game in the UNI-Dome, but Northern Michigan, the defending Division II national champion, scored three times in the first five minutes of play on its way to a 41-7 victory. UNI went on to finish 3-3 in its inaugural year in the Dome, but losing there would not become a tradition. The Panthers start this season with an 83-25-1 UNI-Dome record.

In 1978, they became members of the Mid-Continent Conference, leaving the North Central after 42 years. The Mid-Continent became the Gateway in 1985 and by then, the Panthers had been classified 1-AA in football and Division I in all other sports for four years.


By then, also, Dr. Darrell Mudra, perhaps the gentlest, most scholarly winner in all of college football, had been literally hand-picked away from Eastern Illinois by Sheriff to succeed him at the helm. However, Sheriff was not around to see his 43-16-1 record from 1983-87. Sheriff moved on to become athletic director at Hawaii. He died on the

### RUSS SMITH

For over 47 years, readers of the Waterloo Courier enjoyed the writing of lowa State Teachers College graduate Russ L. Smith. He began working parttime with the Courier in 1942 after graduating from Waterloo East High School. He continued working at the various desks of the Courier through four years at ISTC, from which he graduated with a degree in physical education and social science. After graduation, he taught and coached baseball



and basketball at high schools in New Hartford and Orange Township. While working for the Courier as a student, his beat was the Cedar Falls sports scene. As such, he covered ISTC events. He also served as sports editor on the ISTC's weekly "College Eye". In 1949, he became the Courier's third fulltime sports writer and in 1966, he became the paper's sports editor. He retired in 1990. He has received a lifetime "press pass" to Northern lowa's sporting events.



UNI quarterback Bill Salmon lofts a pass over Western Kentucky's Keith Tandy in the 1975 "Mud Bowl" (photo courtesy of Des Moines Register).

job at the much too young age of 61. A memorial service on the UNI campus included naming the UNI-Dome's playing field for Stan Sheriff.

Mudra's team lost five games his first year and four his last year, when the Panthers reached the 1-AA semifinals before losing 44-41 in double overtime at Northeast Louisiana. However, there was one defeat in his UNI career that won't rest.

In 1987, UNI lost to Iowa State, 39-38, after owning a 38-21 lead in the fourth quarter. With the Panthers leading 38-36 in the closing minutes, the Cyclones successfully executed a controversial on-side kick, wound up with third-and-long yardage with only seconds remaining, then completed a 39-yard pass. They won the game on a 28-yard field goal.

### THE CURRENT ERA

Mudra called it quits at the end of the 1987 season. Former lowa State and Ohio State coach Earle Bruce was brought in for 1988, but he elected to return to 1-A football after only one 5-6 season. UNI played at ISU again on Oct. 8. Down 13-0 at the half, the Panthers rallied to lead 17-13 with 3:18 left in the game, but the 'Clones pulled out a 20-17 win.

Terry Allen took over the reigns in 1989. His six teams have never lost more than four games a year. The Panthers finished 8-3 his first year and fell shy of bringing home the Gateway title. They've never failed since and as loop champion, or co-champion, have advanced to a post-season berth five straight years.

Allen's first encounter as head coach against the Cyclones resulted in one of UNI's widest margins of victories. Then they closed out their first century of football with a pair of moderately one-sided victories — 27-10 in 1992 and 28-14 last year. Since entering the realm of 1-AA football, UNI's performance against 1-A teams has been more than just "credible". In addition to wins over lowa State, UNI has defeated Kansas State of the Big Eight three times — 10-6 in 1985, 17-0 in '86 and 10-8 in 1989. Losses have resulted despite respectable performances — 33-23 at Oklahoma State, 45-42 at Wyoming on a last-minute aerial bomb and 24-7 against Minnesota (under Mudra).

Allen also directed UNI to its first no. 1 national ranking in history, a position the Panthers held for five straight weeks during the 1992 campaign.

Now, as the Panthers look toward their second century on the gridiron, they can also take pride in the careers of such recent stars as Bryce Paup, James Jones, Willie Beamon and Kenny Shedd — names of more than just passing note to National Football League fans around the country.

Welcome to the second 100 years of Northern Iowa football. Let the rich tradition grow and glow.



# PURPLE & GOLD

# A PANTHER CENTURY — A MILLION MEMORIES

by Clare Rampton

My memory of Panther football began in 1939, some 44 years after the boys of the lowa State Normal School defeated Coe 12-10. As a sophomore at LaPorte City High School, our coach brought us to Cedar Falls to watch then lowa State Teachers College play its final game of the '39 season against North Dakota State.

I remember one player from that game, George Dutcher. George was a fine player, playing both quarterback and halfback in Buck Starbeck's single wing. George, who became a fine coach at Oelwein and West Waterloo High Schools, is the only player who earned a freshman numeral and four varsity letters for the Panthers. After lettering in '37, '38 and '39, the war interrupted George's career and at the age of 29, he came back to letter in 1945.

Little did I know on that cold and snowy 1939 day that in 1951, I would be back in the area broadcasting Panther games and Buck Starbeck would still be at the Panther helm. Unlike today, Buck's assistants were parttime, with help coming from basketball coach Hon Nordley, baseball coach Mon Whitford and track coach Art Dickinson, among others.

During the football season, I would lug my recorder to O.R. Latham stadium, and Buck and I would sit under the west stands and record for 15 minutes, the fruit of our efforts to be aired each Thursday night on KWWL radio. Buck coached many fine players and won eight North Central Conference Championships in his 20 years as Panther coach. Some of the players I remember best of that era would be LeRoy Dunn, Lou Bohnsack, Dick Beetsch, Bud Rowray and Ralph Capitani. Beetsch was a four-year starter in three sports — football, basketball and baseball — and I remember Capitani as a back who loved to throw the football and was the best passer I remember at UNI.

Buck Starbeck, I'm sure, wanted to die on the sidelines, doing what he loved best — coaching football. It was not meant to be as he died in December of 1957, when the lowa snows covered his workshop, O.R. Latham Stadium.

I left the area following the 1956 season, not to return until 1974. As a result, I missed seeing a lot of the fine athletes during those 18 years — the Denny Remmerts, Loren Busers, George Aslesons, Jerry Morgans, Randy Schultzs, the Danny Boals, and many of our other greats.

When I came back in 1974, broadcasting was an avocation, not a vocation, as I was with the Rath Packing Company in the sales promotion department. Stan Sheriff was in his 15th year as head coach and his fourth year doing double duty as athletic director. Bill Salmon was the quarterback and although UNI has had many fine signal callers, Bill ranks with the very best. His many TD passes to a fine receiver, Dave Schooley, electrified us all in 1974 and 1975.

1975 always will be remembered as the "Mud Bowl" year. UNI enjoyed a great 9-2 season and lowa enjoyed a great Fall — right up to the eve of the Division II playoff game against Western Kentucky at O.R. Latham. Then snow and rain took over and on that Saturday afternoon, conditions could not have been worse. I remember looking west from O.R. Latham at a rising UNI-Dome — a dome not ready to host its first football game, which was to happen in September of 1976.

In a very memorable game, it came down to two fourth-quarter field goal tries before Western Kentucky prevailed 14-12. I have nothing but admiration for all who played, especially Jim Frandsen. It was Jim who had to try the field goals, unable to plant his foot and the ball sinking into the mud as the holder placed it down. He got both kicks up, but just couldn't get enough leg into it.

In visiting with Western officials in later years, we all chuckled about one of those field goal attempts. Dave Schooley, the holder, placed a towel on the



Clare Rampton, from his familiar place in the broadcasting booth.

ground so the ball wouldn't sink into the mud. Western coach Jimmy Felix and the officials didn't think that was proper, so there went Dave's towel. Randy Buchwald, who played in the game, confirmed my memory of the towel incident.

The UNI-Dome was Stan Sheriff's dream and I never walk into that facility without saying a silent "thank you" for his dream, his perseverance, and his reality — and that goes equally for all those who stood with Stan to make the dream come true.

Two quick stories about Stan. When he was recruiting Kelly Ellis in the spring of 1977, I got a call at Rath from Stan saying he'd be at Rath in 30 minutes and he wanted to talk with Lucca. Lucca was Kelly's father and I hadn't the slightest idea of how to get Lucca and Stan together. But a friend of mine in plant personnel came to my rescue, pulled Lucca from his job, brought him to Stan and later, Kelly committed to the Panthers, having a fine two-sport career, football and track.

In 1979, Kelly ran for 382 yards at Western Illinois, an NCAA record that since has been broken — but even broken, it was a miraculous feat. I had a meeting at Rath that memorable day and good broadcasting friend, Kelly Neff, did the game for me. I have always regretted that I did not call the play-by-play on that historic day.


Stan coached his last game in 1982, forced to choose between coaching and being athletic director. The University felt the two jobs were too demanding to be handled by one man. When that last game at Youngstown State's new facility ended, I had tears in my eyes. The tears were still there as I left the press box, for I knew an era had ended, not as Stan would have liked, but a decision that was forced upon him. He had done so much for UNI athletics.

Besides thanking Stan for the Dome, I also thank him for recruiting Terry Allen. Terry came from Iowa City and although hampered by a shoulder injury his junior and senior years, he had a fine career at quarterback. He would stay on to coach for Stan, then for Darrell Mudra, who Stan hired in 1983, and then for the one year Earle Bruce coached at UNI. In my mind, Terry is one of the best young coaches in football and his six-year record as UNI's head man proves my thinking.

I'm sure Terry's coaching philosophy includes a page or two from every coach he worked for. Darrell Mudra was a very interesting personality. Besides being a



# PURPLE & GOLD



Terry Allen as a player.

fine coach, he also was philosopher and somewhat of a historian. He also was a great motivator. In 1987, we had a great year and advanced to the semifinals of the 1-AA playoffs, meeting Northeast Louisiana in Monroe. We played a terrible first half and were down 35-14. For the only time in his five years as head coach, Darrell resorted to threats. He reminded his players their scholarships were not secure if they continued to play the second half as they did the first.

I was not in the locker room at halftime. My source is Kevin Willard, backup quarterback, who played that year and later joined me as color analyst on Panther broadcasts. We played the second half as if there were no tomorrow, which there wasn't, outscoring NLU 27-6 and tying the game in the last minute with a two-point conversion. Although we lost in double overtime, it was one of the great comebacks in Panther history.

I remember that game for another reason — the courage of one Mark Hanssen, our offensive center. Suffering from a stress fracture in his foot for several weeks, he still played. Seeing him in the hotel lobby, and hobbling with his foot brace, I asked him how he could do it. His answer — "Clare, I'm not sure I know how I do it". One of the many Panthers over the years who played through pain.

Another motivational incident occurred earlier that year. We were at Western

Illinois. The Leathernecks had played almost all their conference games prior to our arrival. We had played but one. As our kids came out to warm up, they noticed a Gateway Conference official holding the conference trophy. Knowing that if Western beat us it would win the title, our kids felt it was a bit premature to be handing out trophies. The Panthers played inspired football, scoring early and often. When the clock at Rock Hansen stadium ticked off the final seconds, UNI had routed the Leathernecks 52-7. The Panthers went on to an undefeated conference season and the trophy they first saw in Macomb now rests securely in the Panther trophy case in Cedar Falls.

Earle Bruce was an enigma and although I feel his coaching philosophy did not fit the Panther program he took over in 1988, I respected him. He was used to leading his team onto the field at Ohio State before some 85,000 fans. In Cedar Falls, it was before 9,000-12,000 fans. I'm sure that affected his ego. Although he suffered a losing season here, he did bring us national publicity.

Field goals are a vital part of football and UNI always has had fine kickers. The one who will be best remembered is Brian Mitchell. "Footer", as he was affectionately known, led the entire nation in 1990 when he kicked 21-of-22. The one he missed was at Oklahoma State. Watching on that warm night in Stillwater, I can still see that kick sliding slowly to the right and missing by no more than half a foot.

Naturally, Northern lowa did not have a corner on the market for exceptional football players. I remember when Central Michigan came to town in 1953. It had a fine running back in Jim Padoley, who would go on to play for the Washington Redskins. I anticipated watching that young man play and was not disappointed, as he ran for four touchdowns and set up the fifth in a 34-20 Chippewa victory.

I remember seeing Johnny Bright on a rainy day in 1951 at Drake Stadium running wild in a Bulldog 39-6 victory. Then there's Tracy Ham of Georgia Southern and the 1-AA semifinals in the Dome. He's by far the best option quarterback I ever saw and that see-saw GSU 40-33 victory will long be remembered.

Another quarterback who sparkled was Stan Humphries of Northeast Louisiana. Just last year, he led the San Diego Chargers to the Super Bowl.

There was a time when almost all the players in professional football came from "name" schools. That's not true today, as every roster is sprinkled with players from all levels of college football. Our own school can point to several, and I was priviledged to work games in which they played. Each Sunday in front of the TV set, I hope for a glimpse of the Bryce Paups, the James Jones', the Kenny Shedds, or the Willie Beamons — young people who had a great bearing on Panther football success.

Coaching in the modern era has advantages Buck Starbeck and those who preceded him could only dream of. One of these advantages is staff. Where Buck was sort of a one-man gang, Terry Allen has surrounded himself with great assistant coaches who are fine teachers of the game, excellent motivators, and who love and respect the kids who cast their lot with Northern Iowa.

Looking back over all those years since 1939, it's not the wins and losses I remember. It is the people. This 100-year football milestone at Northern lowa is a tribute to the many fine coaches and the fine young men who at one time or another strapped on the pads and gave their best for the Purple and Gold.

# PANTHER FOOTBALL



# BY THE NUMBERS

During the past 100 years, many players and events have shaped Northern Iowa football. Each digit represents a number worn by a former Panther great or a unique moment in Panther football history. Uniform numbers prior to the '60s are unavailable.

- #1 Andre Allen. UNI's first no. 1 national ranking, held for five straight weeks during the 1992 season.
- #2 Mike Molstead, Tim Mosley, Steve Schonert.

  Number of "Bowl" appearances. Number of overtime 1-AA playoff games.
- #3 School-record pass interceptions made in a single game. Most ties in a season.
- #4 Unprecedented four straight Gateway Conference Coach of the Year honors for Terry Allen. Number of undefeated seasons.
- #5 Kenny Shedd. Most consecutive CURRENT wins over an opponent (Illinois State, Southwest Missouri State). Number of consecutive current league titles.
- #6 School-record number of TD passes thrown in a single game (Mike Smith vs. McNeese State, 1986). Number of wins against 1A teams as a 1AA team. UNI-Dome sellouts.
- #7 School-record number of TDs scored by punt returns in a career (Kenny Shedd, 1989-92).
- #8 Wes Anderson. School-record number of interceptions in a season (Bill Smith, 1967; Willie Beamon, 1990).
- #9 Ken Harvey, Chris Klieman.
- #10 School-record number of victories in a season (1985, 1991, 1992).
- #11 Terry Allen, Joe Fuller, Jay Johnson. NCAArecord fewest rushes allowed in a game (vs. Western Illinois, 1987).
- #12 Willie Beamon, Bill Salmon, Phil Schooley.
  School-record passes caught in a single game (Dick Beetsch vs. Drake, 1953).
- #13 Kurt Warner. School-record consecutive games with a TD pass (Steve Sandon, 1980-81).
- #14 Dave Cox.
- #15 Played first out-of-state opponent (1915).
  School-record TD passes caught in a single season (Ken Harvey, 1981).
- #16 **Brian Mitchell.** School-record consecutive wins in regular seasons (1991-92).
- #17 School-record TDs scored in a season (Jeff Stovall,
- #18 Bill Smith. School-record most points scored by a kicker in a game (Brian Mitchell vs. Idaho, 1991).
- #19 Most TDs scored in a season (Carl Boyd, 1985).
- #20 Mike Woodley. School-record number of interception returns in career (Mike Woodley, 1970-73).
- #21 Lynn King. Number of conference titles. NCAArecord number of consecutive field goals made in a season (Brian Mitchell, 1990).



#16, UNI placekicker Brian Mitchell (1989-91) set or tied 14 NCAA records — more than any Panther in history.

- #22 Jason McCleary, Jerry Morgan. School-record rushing first downs in game (vs. Augustana, 1951).
- #23 Mark Fullbright, Mike Schulte.
- #24 **Chris Miliner.** School-record number of points scored in a game (by several).
- #25 Mike Smith.
- #26 **Chris Miliner.** NCAA-record number of field goals made in a season (Brian Mitchell, 1990).
- #27 Carl Boyd, Paul DeVan. School-record number of TD passes thrown in a season (Mike Smith, 1986).
- #28 Steve Harris.

- #29 School-record regular-season home winning streak.
- #30 Sid Sickles. School-record number of passes completed in a game (vs. Southwest Missouri State, 1980).
- #31 Phil Minnick, Clay Netusil. School-record number of passes intercepted (1970).
- #32 Kelly Ellis. School-record number of career rushing TDs (Terry Allen, 1975-78).
- #33 Dan Boals, William Freeney, Randy Schultz.
- #34 Doug Friess, Ed Threatt.
- #35 School-record number of TD passes caught in a career (Dick Beetsch, 1952-55).

### PANTHER FOOTBALL



### BY THE NUMBERS

- #36 First full season of competition in the North Central Conference (1936).
- #37 Year of first all-American selection (Paul Jones).
- #38 Most punt returns in a season (Milo Popovic, 1989).
- #39 Loren Buser, Danny Todd. First game in new stadium.
- #40 Paul Wolf. School-record number of PATs scored in a season (Brian Mitchell 1991). First of seven consecutive North Central Conference championships.
- #41 School-record number of TDs scored in a career (Carl Boyd, 1983, 1985-87).
- #42 Thomas Pinkham.
- #43 Number of UNI career wins by Darrell Mudra.
- #44 Bob Storbeck.
- #45 Number of Homecoming wins.
- #46 Peter Burns, Mark Farley, Nick Maragos. School-record number of passes attempted in a game (Phil Schooley vs. Morningside, 1968).
- #47 School-record number of rushing attempts in a game (Steve Harris vs. Northwest Missouri State, 1984). Number of opening game victories.
- #48 Year of first night football game. Number of wins in league since joining the Gateway in 1985.
- #49 Most points scored in the second half (vs. Wisconsin-Whitewater, 1984).
- #50 Jason Loving.
- #51 Mark Hanssen, Warren Woepking.
- #52 Larry Clement.
- #54 John Williams. School-record number of total offensive attempts in a game (Steve Sandon vs. Eastern Illinois, 1980).
- #55 Bryce Paup.
- #56 Scott Durflinger.
- #57 School-record longest field goal (Brian Mitchell vs. Illinois State, 1991).
- #58 School-record number of career TD passes thrown (Mike Smith, 1984-87).
- #59 Steve Ingalls.
- #60 Jim Jackson, D.J. Mumma, Wendell Williams.
  Mineral Water Bowl.
- #61 Paul Jones.
- #62 Scott Hamilton.
- #63 Tom Barbatti, Dick Beetsch, Ted Minnick, Terry Orth.
- #64 Ray Pedersen, Kent Stephenson. Pecan Bowl.
- #65 Ralph Clark, Mike Fontana.
- #66 Dave Ehrig.
- #67 Louis Cox.
- #68 Jason Reading, James Rudd.
- #69 Mark Caballero, Reed Hunemuller.
- #70 George Asleson, Merle Masonholder.
- #71 Dennis Remmert.
- #72 Jim Lanning.
- #73 Tom Jones.
- #74 **Bill Bealles.** First CoSIDA Academic All-American (Paul James, 1974).

- #75 Owen Dockter. Division II playoffs vs. Western Kentucky
- #76 First season in UNI-Dome.
- #77 Joe O'Brien, Mike Timmermans. Most UNI points scored in the Dome (vs. Wayne State (NE), 1988)
- #78 **Dave Campbell.** First year in Mid-Continent Conference. School-record number of passes caught in a season (Ken Harvey, 1981).
- #79 John Herrin. School-record number of rushing attempts in a game (vs. North Dakota, 1951). Kelly Ellis sets national single-game rushing record (vs. Western Illinois, 382).
- #80 Sherrod Howard.
- #81 John Gregory. Move to 1-AA.
- #82 Widest margin of victory (vs. Wisconsin-Platteville, 82-0, 1915).
- #83 Pat Mitchell, Chris Nuss. Darrell Mudra named head coach (1983).
- #84 Scott Peterson.
- #85 Gateway forms football division. First 1AA playoff berth.
- #86 Number of overall wins since joining the Gateway in 1985.

- #87 Second 1AA playoff berth.
- #88 Earle Bruce coaches only one season.
- #89 Brian Baker. Terry Allen named head coach.
- #90 LeRoy Dunn. Third appearance in 1AA playoffs.
- #91 Fourth appearance in 1AA playoffs.
- #92 Fifth appearance in 1AA playoffs.
- #93 Sixth appearance in 1AA playoffs. School-record punt return (Joe Fuller vs. Wisconsin-Whitewater, 1984).
- #94 Seventh appearance in 1AA playoffs.
- #95 Number of UNI career wins by Clyde Starbeck. Year of first football game (1895).
- #96 James Jones.
- #97 **Todd Eagen.** School-record longest rushing TD (by Kelly Ellis vs. Akron, 1978).
- #98 Year of UNI's only win over lowa. School-record longest running play from scrimmage (Arnold Paulsen vs. Augustana, 1951).
- #99 Jeff Bealles. School-record longest TD pass (Jay Johnson to Kenny Shedd vs. Oklahoma State, 1990).

The 1964 Pecan Bowl team.



### 1995 PANTHER PREVIEW

Northern lowa is celebrating 100 years of organized intercollegiate football competition this fall. Beginning a 1995 campaign when replacements must be found for 20 seniors, and with only four returning starters on the defensive side of the ball, some might think now is the time to call upon the ghosts of Panther past.

Not so fast, says seventh-year head coach Terry Allen. A total of 14 starters return from last year's 11th-ranked team which won its fifth straight Gateway Football Conference title, earning its fifth straight 1-AA playoff appearance. Though most of the experience is on the offense, the defense has a lot of talent to build around. They just aren't household names.

"We have a chance to be a pretty good offensive team again with the return of a number of starters, including most of our offensive line, two tight ends, our receiving corp, a couple of quality quarterbacks and perhaps our best backfield ever," Allen said. "However, we have inexperience on the defensive side of the ball. Losing four defensive backs and three linebackers, we had a right to be leery heading into spring drills."

Consequently, the defense was looked at through a microscope in the spring. Hardest hit was the defensive secondary, where all-American Jason McCleary, Myron Glass, who signed a free agent contract with the Buffalo Bills; Todd Harrington, who played with the lowa Barnstormers of the Arena League; and Derrick Marbles are gone.

The next hardest hit area was at linebacker, where two-time all-American and Gateway Defensive Player of the Year Andre Allen, who signed a free agency with the Philadelphia Eagles; Scott Durflinger, Paul Wolf and Brad Remmert must be replaced. In all, UNI loses six of its top eight tacklers.

So who do you build a defense around? You begin with returning starters Brian Moretz at nose tackle (73 tackles), Kevin Hammond at linebacker (85 tackles) and ends Ryan Behr (48 tackles) and Cory Burkle (51 tackles).

On the flip side, the Panthers return five of their top six rushers and all five of their top receivers. Key returnees include rushers Jeff Stovall, Marvin Sims and Jason Hamrock, along with receivers Dedric Ward, Matt Harken, Anthony Taylor and Jake Kothe.

Missing is four-year starting center D.J. Mumma and quarterback Brett O'Donnell. Sophomore Eric Lyons was the frontrunner to replace Mumma heading into fall drills, while the Panthers will be replacing a starting signal caller for the third year in a row. Stanford transfer Chris Berg, who backed up O'Donnell last year, will lead the offense.

Lyons will be surrounded by experience with the return of Dan Bower, Andy Pattee, Jon Pilcher, Chris Clapp and Josh Toben in the offensive line. All saw extensive action last year.

There's some good news and some bad news in the kicking game. Placekicker Matt Waller, the nation's second-leading field goal kicker in 1994, returns while punter Ryan Elsbernd, who averaged 39.5 yards a year ago, is gone. Junior Eric Walter handled most of the punting in the spring.

All positions have not been solidified because of the influx of players in the fall who were not in spring camp. A few of those people expected to make some noise during preseason include offensive lineman Mark Culver, a transfer from

Chris Berg is the frontrunner to lead the offense.



# S E A S O N O U T L O C

North Iowa Area Community College; defensive back Ray Hornsby, a transfer from Mesa Community College; punter Kasey Kadolph of Springville (IA) High School; defensive back Otis Marchman of North Fort Myers (FL) High School; defensive back Earl Powell of Highland Community College; and linebacker Dannie Spann, also transferring from Highland.

The Panthers open the season September 2 at 1-AA power Stephen F. Austin, the only team that 1994 national champion Youngstown State did not defeat last year. Then it's on to 1-A intrastate rival lowa, a renewal of a series which has lain dormant since 1914. UNI's first home game is September 16 against Lock Haven. The Gateway slate begins September 30 at Western Illinois.

"We go on the road for the first two weeks, and with the caliber of those teams, that makes the schedule very difficult," Allen said. "Stephen F. Austin is a pretty solid team early in the year (the YSU game was the opener last season). How we look against lowa depends upon the development of our team. I'm confident our players will play hard — we'll see what happens.

"Our rotation in the league is back to where we have the most difficult games on the road. We open at Western Illinois, then we travel to the two other places that should be top contenders in Illinois State and Southwest Missouri State. Then you toss Idaho in there, and that makes for quite an interesting schedule."

# ALLEN'S ASSESSMENT BY POSITION

**Quarterback:** UNI loses senior quarterback Brett O'Donnell, who started last year for the first time after backing up Kurt Warner. O'Donnell finished the season ranked 41st in the nation in total offense, completing 177-of-325 passes with 12 interceptions for 2,417 yards and 12 TDs. Backup Chris Berg threw only 19 times with eight completions for 22 yards, but he had a good spring, completing 15-of-22 passes for 205 yards in the spring game. Junior Steve Beard still is listed as the backup, though once again he spent the spring pitching for the Panther baseball team. Listed third on the depth chart is redshirt freshman Jon Miller,

who completed nine-of-14 passes for 81 yards in the spring game.

"We feel good about the quarterback situation with the caliber of guys competing for the job," Allen said. "Berg has gotten a better handle on the offense and he has good quickness. Beard has an excellent arm and the strength to stay in the pocket. However, both are lacking in game experience."

**Running Backs:** As mentioned, the Panthers return five of their top six rushers in Jeff Stovall (176-823, 8 TDs in '94), Marvin Sims (102-408, 3 TDs), Jason Hamrock (31-116), James Porter (25-110, 1 TD) and Troy Dooley (5-24). They lose third-leading ground gainer Sylvester Brown (62-393, 3 TDs).

Stovall played the last two-thirds of the season with a cast on his arm after breaking it in the third game of the year against Southwest Missouri State. He missed the next game against McNeese State, then received clearance to play with the cast. Three games after returning to action, he gained over 100 yards in three successive contests, with a season-high 137 yards against Western Illinois.

Sims, a transfer from Nebraska, did not play in the first three games last season after breaking a finger during preseason drills. He rushed for a season-high 122 yards against WIU. He missed virtually all of spring drills in order to concentrate on his academics.

Dooley transferred from UCLA last year and seldom touched the ball. However, Coach Allen continually pointed to Dooley and Porter when speaking of players who stepped forward during spring drills. Dooley is expected to carry the ball more often this fall. Hamrock is listed at the A-back position heading into the fall.

"This is an area that we think is as strong as its been with the return to health of Stovall," Allen said. "We have other quality running backs in Sims, Hamrock, Dooley, Porter and Lance Hall. Redshirt freshman Travis Hemmen has moved into a backup role behind Dooley at halfback with the move of Hamrock to A-back."

Receivers/Tight Ends: UNI is in good shape here with the return of two-time all-conference tight end Matt Harken (33-373, 1 TD), the team's second-leading receiver; flanker Jake Kothe (20-252); leading receiver, split end Dedric Ward (60-1,083, 9 TDs); A-back Anthony Taylor (23-307) and tight end Lincoln Sharar (13-134, 1 TD). Stovall also caught 12 passes for 108 yards in '94.

Ward was ranked 29th in receptions per game

Nose tackle Brian Moretz (no. 94) will anchor an experienced defensive line.



and 18th in receiving yards in 1-AA. Kothe missed the last three games of the year with a knee injury.

"This is an area with quality frontline players, but depth is a concern," Allen said. "Ward is an exceptional athlete, Kothe has exceptional hands and Taylor has the ability to do things after he catches the ball that the others can't.

"Tight end is a good, strong position. Harken has developed into something special with his size and strength and catching ability. Sharar continues to improve. Our football team might be at its best when we have both these quys on the field."

Other players with potential include Greg Hawthorne at tight end, and Andy Lafollette is listed as Ward's backup heading into the fall.

Offensive Line: The Panthers return all starters in the offensive line except at center where four-year starter D.J. Mumma graduates. Returning are tackles Dan Bower and Andy Pattee, guards Jon Pilcher and Josh Toben, and Chris Clapp. College of DuPage transfer Andy Allen is listed behind Eric Lyons at center.

"This area has a chance to be very good," Allen said, "though we have a key position to fill with the loss of Mumma. We have five guys with a great deal of playing experience with Bower, Pattee, Clapp, Pilcher and Toben."

**Placekicker:** Junior Matt Waller returns after making 17-of-27 field goals and 24-of-26 extra points a year ago. He ranked second in the nation in field goals and was tied for 45th in scoring. He will be backed up by Waldorf Junior College transfer Sam Teetzen and sophomore Shane Held. Waller played baseball in the spring.

"We feel good with Matt returning," Allen said. "He's one that will only continue to get better. He has good leg strength and the committment and athletic ability to be good."

**Punter:** Senior Ryan Elsbernd has used up his eligibility. Ranked 24th in the nation, he averaged 39.5 yards on 59 punts, with a long of 60. Redshirt junior Eric Walter, a transfer from North Iowa Area Community College, is the frontrunner coming out of the spring, but incoming freshman Kasey Kadolph is expected to challenge for the job.

**Defensive Line:** "This is another good area for us with the return of (nose tackle) Brian Moretz and ends Cory Burkle, Ryan Behr and Jeremy Linsenmeyer, which gives us flexibility," Allen said. "Burkle and Linsenmeyer have developed from their young stages and are getting bigger and stronger each year. T.C. Barney, Matt Kelley and redshirt freshman Dempsey Miller are competent backups and could make an impact this fall."

Moretz is the team's second-leading returning tackler, eighth high overall, with 73 tackles, including 48 solos. He also had six sacks. Burkle finished with 51 tackles and was tied with Andre Allen with seven tackles for loss for team high.

Linebacker: UNI historically has been known for a strong linebacking corp, but this area was hit hard by graduation. Missing will be all-American and league defensive player of the year Andre Allen, the team's second-leading tackler (112) and high sack man with 10; leading tackler Scott Durflinger (120 stops), third-leading tackler Paul Wolf (108) and reserves Marc Delaere (58) and Brad Remmert (39). The only returnee is Kevin Hammond, the squad's top returning tackler with 85 stops, including 60 solos. He also contributed eight sacks, three tackles for loss and one fumble recovery. Overall, he was fifth high on the team last year in tackles.

"Obviously, this area was hit heavy by graduation," Allen said, "but we have quality players waiting in the wings. Hammond at times was as effective as Andre, and he'll be our marquee player. We have a host competing for the other three spots. We're confident in Dannie Spann's ability (will report in the fall), along with returnees Tim Miller, Jay Heimsoth, Brandon Williams, Travis Schipper and redshirt freshman Christian Olsen."

Heading into the fall, Miller is listed at no. 1 at one outside position, with Hammond at the other. Heimsoth and Williams are tapped for no. 1 on the inside.

**Defensive Back:** The hardest hit area in terms of graduation losses is the defensive secondary.

"This has been a very difficult area for us to get a handle on with all the losses and the illness of Steve Salinas." Allen said.

All four starters have used up their eligibility. Salinas was expected to be an important cog in the rebuilding of the segment but he succumbed to cancer in his native Texas.

Frontliners at safety heading into the fall are sophomores Marcus Easter and Maceo Strickland. Strickland was a dominant force on special teams a year ago. A talented group of young competitors are vying for the corner positions, led by redshirt freshmen Tyree Talton, who walked on with the basketball team last year, and John Harden. Redshirt freshman Steve St. Meyer, sophomore James Penelton, junior Mike Morrison and senior Jeff Helgeson are listed as backups.

Highland transfer Earl Powell and Mesa transfer Ray Hornsby join the Panthers in the fall.

Kicker Matt Waller and holder Jake Kothe against the lowa State Cyclones last year.



### PANTHERS



# BY POSITION

### **OFFENSE**

(Depth	Chart a	at end of	spring	drills)
--------	---------	-----------	--------	---------

		6
Ht.	Wt.	CI.
6-0	165	Sr.
5-9	172	Sr.
5-11	180	So.
6-1	180	So.
6-1	160	Fr.
5-10	185	Fr.
5-9	170	Fr.
	6-0 5-9 5-11 6-1 6-1 5-10	6-0 165 5-9 172 5-11 180 6-1 180 6-1 160 5-10 185

### LEFT TACKLE

Name	Ht.	Wt.	CI.
Dan Bower	6-4	248	Sr.
Thomas Henricksen	6-3	248	So

### LEFT GUARD

Name	Ht.	Wt.	CI.
Jon Pilcher	6-2-	257	Sr.
Nate Zehr	6-4	244	Fr.
Jason Curry	6-2	266	Jr.

### CENTER

Name	Ht.	Wt.	CI.
Eric Lyons	6-1	257	So.
Andrew Allen	6-3	245	Jr.
Aaron Strawn	6-1	226	Fr.

### RIGHT GUARD

Ht.	Wt.	CI.
6-2	260	Sr.
6-4	250	Jr.
6-5	272	Fr.
	6-2 6-4	6-2 260 6-4 250

### RIGHT TACKLE

Ht.	Wt.	CI.
6-3	232	So.
6-3	245	So.
	6-3	6-3 232

### TIGHT END

Name	Ht.	Wt.	CI.
Matt Harken	6-6	259	Sr.
Lincoln Sharar	6-4	232	Jr.
Greg Hawthorne	6-4	247	So.
Tom Hunter	6-3	222	Fr.
Tim Augustin	6-5	219	Fr.

### FLANKER

FLANKER			
Name	Ht.	Wt.	CI.
Dedric Ward	5-9	172	Jr.
Andy Lafollette	5-11	165	Jr.
Scott Herkelman	5-11	175	Fr.
Joshua Lohmeier	5-9	170	Fr.
A-BACK			
Name	Ht.	Wt.	CI.
Anthony Taylor	5-8	179	Sr.
Jason Hamrock	6-1	200	Sr.
HALFBACK			
Name	Ht.	Wt.	CI.
Troy Dooley	6-2	230	Sr.
Travis Hemmen	6-0	200	So.
QUARTERBA	ск		
Name	Ht.	Wt.	CI.
Chris Berg	6-2	193	Sr.
Steve Beard	6-1	193	Jr.
Jon Miller	6-2	194	Fr.
Mark Weaver	6-1	185	Fr.
Mack Jorth	5-9	170	So.
Scott Sernett	6-4	198	Fr.
FULLBACK			
Name	Ht.	Wt.	CI.
Jeff Stovall	5-10	206	Jr.
James Porter	5-8	174	So.
Marvin Sims	5-11	190	Jr.
Lance Hall	5-9	170	Fr.
KICKER			
Name	Ht.	Wt.	CI.
Matt Waller	5-11	183	Jr.

### **DEFENSE**

Sam Teetzen

Shane Held

### OUTSIDE LINEBACKER

Name	Ht.	Wt.	CI.
Tim Miller	6-4	208	So.
Derek Fulton	6-1	190	Sr.
Maurice Blue	6-0	198	Fr.

5-10

180

5-10 155

Jr.

So.

### **DEFENSIVE END**

Name	Ht.	Wt.	CI.
Cory Burkle	6-5	244	Jr.
Matt Kelley	6-3	249	Sr.
Scott Streets	6-4	214	So.

### NOSE TACKLE

Name	Ht.	Wt.	CI.
Brian Moretz	6-0	285	Sr.
T.C. Barney	6-2	262	Jr.
Dempsey Miller	6-1	248	Fr.
Heath Marsh	5-11	220	So

### DEFENSIVE END

Ht.	Wt.	CI.
6-4	274	Sr.
6-5	237	Jr.
6-3	228	So.
6-3	234	Fr.
	6-4 6-5 6-3	6-4 274 6-5 237 6-3 228

### **OUTSIDE LINEBACKER**

Name	Ht.	Wt.	CI
Kevin Hammond	6-2	215	Sr
Travis Schipper	6-2	198	So
Demetrius Warren	6-2	220	So
Danny Mitchell	6-4	200	Fr

### INSIDE LINEBACKER

Name	Ht.	Wt.	CI
Jay Heimsoth	6-4	229	So
Dannie Spann	6-1	240	Jr.
Scott Meredith	6-1	206	Fr
Brandon Williams	6-2	221	Fr
Christian Olsen	6-1	222	Fr
Lee Baker	6-2	197	Fr
Brian Ross	6-4	220	Fr
CORNERBAG	ск		

### Tyree Talton 6-0 176

Steve St. Meyer	5-11	180	Fr
John Harden	5-10	150	Fr
James Penelton	5-9	164	S

Fr.

### STRONG SAFETY

Name	Ht.	Wt.	CI
Maceo Strickland	6-0	202	So
Mike Morrison	6-1	180	Jr.
Marc Salmon	6-1	198	So
Ryan Pezzetti	5-10	175	Fr

### FREE SAFETY

Name	Ht.	Wt.	CI.
Marcus Easter	6-0	176	So.
Jeff Helgeson	5-11	175	Sr.
Terrance Malone	6-0	185	Fr.

# PERSONNEL



### PICTURE

### SQUAD BREAKDOWN

### LETTERMEN RETURNING (42)

### Offense (24):

Center	Eric Lyons
	Jeff Anderson, JON PILCHER, JOSH TOBEN
	DAN BOWER, Chris Clapp, ANDY PATTEE
	MATT HARKEN, Greg Hawthorne, Lincoln Sharar
그렇게 두 이번 살아가게 아름다면 아이들이 아름다면 하는데 아이들이 아니다. 그 모든데 없어지네요.	sh, Alonzo Clayton, JAKE KOTHE, Andy Lafollette,
	Anthony Taylor, DEDRIC WARD
Quarterback	Steven Beard, Chris Berg
Halfback	Troy Dooley, JASON HAMROCK
Fullback	James Porter, Marvin Sims, JEFF STOVALL
Kicker	MATT WALLER
Defense (18):	30
Defensive Tackles	T.C. Barney, BRIAN MORETZ
Defensive Ends	RYAN BEHR, CORY BURKLE, Matt Kelley,
	Jeremy Linsenmeyer, Scott Streets
Linebackers	. Derek Fulton, KEVIN HAMMOND, Jay Heimsoth,
	Tim Miller, Travis Schipper
Defensive Backs Ma	rcus Easter, Jeff Helgeson, Mike Morrison, James

Penelton, Marc Salmon, Maceo Strickland


### **LETTERMEN LOST (18)**

### Offense (4):

Center
Guards
Tackles
Tight End0
Receivers Matt Lippman
QuarterbackBRETT O'DONNELL
Halfback
FullbackSylvester Brown
Kicker0
Defense (14):
Defensive Line0
Defensive Ends0
Linebackers ANDRE ALLEN, Marc Delaere, SCOTT DURFLINGER, John Lee,
Brad Remmert, PAUL WOLF
Defensive Backs MYRON GLASS, TODD HARRINGTON, DERRICK MARBLES,
JASON MCCLEARY, Walter Nelson, Steve Salinas, Glenn Williams

Punter......RYAN ELSBERND

### 1994 STARTERS IN CAPS



### 1995 LETTER OF INTENT SIGNEES

Northern Iowa head coach Terry Allen and his staff signed a total of 21 football players to national letters of intent. Players signed include:

Andy Allen, 6-2, 255, C, Oswego High School/College of DuPage, Oswego, IL...Attended classes at UNI during the spring...High school team was 4A state champion... Second team all-state as a prep...Second team all-conference at DuPage...Majoring in education...Born Jan. 23, 1975.

Brian Andersen, 6-2, 195, QB, Regis High School (Cedar Rapids), Marion, IA...Lettered two years in football and baseball and three years in basketball...First team all-conference quarterback, all-Metro, INA honorable mention all-state...Shrine Bowl invitee...Honorable mention all-state in basketball...Received Regis' Coaches Award in football...1994 Wendy's National Heisman nominee... Football and basketball co-captain...Also punted...Son of Steve and Karen Andersen...Born Dec. 12, 1976.

Matt Beals, 6-6, 250, OL, Saydel High School, Des Moines, IA...Earned three letters each in football and track... Second team all-state, first team all-district, senior year MVP, Shrine Bowl invitee...3.3 GPA pre-med major...Son of Bill and Anne Beals...Born Dec. 6, 1976.

John Blom, 6-5, 225, DE, MOC-Floyd Valley High School, Hospers, IA...Earned four letters each in football, baseball and track and three in basketball...Placed second in state shot put and ran in the 4x100 in state track meet...Shrine Bowl invitee...First-team Des Moines Register all-state offensive line and linebacker, Class 2-A Player of the Year, first team all-conference, all-district, all-Northwest Iowa, academic all-stater...Second team all-state, all-district and first team all-conference as a junior...Son of John and Deb Blom...Born July 30, 1976.

Neville Brown, 5-10, 222, LB, Evanston Township, Evanston, IL...Played on state semifinalist team, finishing 11-2...Two-time first-team all-conference, team captain and MVP, all-state playoff team...Team's leading tackler for loss and also led in fumble recoveries...Runs a 4.6 40 and bench presses 350 pounds, winning a summer benchpress contest at Northwestern University ...Son of Linnett Brown...Born June 23, 1976.

Mark Culver, 6-4, 275, OL, Valley High School/North Iowa Area Community College, West Des Moines, IA...Played for the state champion team in 1992...Second team all-conference...First-team all-American and two-time all-region selection at NIACC...Majoring in secondary education...Son of Pam Culver.

Rodney "Ray" Hornsby, 5-11, 176, DB, Santa Cruz Valley Union, Mesa Community College, Eloy, AZ...Also played baseball in high school...Played for state champion prep team...All-conference as a prep...Member of the winning team in the Valley of the Sun Junior College Bowl...Majoring in leisure/recreation.

Kasey Kadolph, 6-3, 195, P, Springville High School, Springville, IA...Earned four letters each in football, basketball and baseball...All-state first-team INA punter, Des Moines Register Elite all-state punter, all-Metro, all-district, two-time second-team all-district quarterback...Member of the lowa Select basketball team which toured Australia...Majoring in elementary education...Son of Russ Kadolph...Born March 18, 1976.

Otis "Monkey" Marchman, 5-10, 175, DB, North Fort Myers High School, Fort Myers, FL...Two-time MVP, honorable mention District 12, News Press first-team all-county...Played quarterback and outside linebacker in high school...Son of Otis and Mae Marchman...Born May 3, 1976.

Willie "Mac" McDonald, 6-3, 185, LB, Chicago Vocational High School, Chicago, IL...Earned four letters in football and three in basketball...Also played AAU basketball...First-team all-city linebacker, all-Public League quarterback as a junior, two-time all-conference in basketball...Son of Elaine Woodson...Born Sept. 6, 1977.

**Brad "Meat" Meester**, 6-4, 225, OL, Aplington-Parkersburg High School, Parkersburg, IA...Participated in football, basketball, track and baseball...Played on the 1993 state championship football team...Two-time alldistrict linebacker, first team all-state lineman in 1994...Majoring in business management...Son of Kennth and Rhonda Meester...Born March 23, 1977.

Matt "Bob" Pedersen, 6-2, 190, LB, Hudson Community High School, Hudson, IA...Earned four letters in baseball, three each in football and track and one in wrestling... Played on a state championship football team, scoring state-record five TDs in title game...First-team all-state linebacker, Des Moines Register Elite selection, first team all-district, District 4 defensive back MVP, Iowa Prep Illustrated Defensive Player of Year...Holds school records for single-game tackles (31), season tackles (198), career tackles (431) and single-season scoring (176 points)...State qualifier in the 4x100 relay and a second team all-conference pick in 1993 in baseball...Majoring in marketing or management...Son of Sven and Kay Pedersen...Born Apr. 26, 1977.

Matt Peterson, 6-4, 225, DE, Cedar Falls High School, Cedar Falls, IA...Also participated in basketball and track...All-Metro offensive line and linebacker, allconference, honorable mention all-state, defensive MVP his junior year...Son of Chuck and Ann Peterson...born Feb. 26, 1977.

Michael "Mike" Poppen, 6-4, 222 TE/LB, J.D. Darnall Senior High School, Geneseo, IL...Earned four letters each in football and track and three in basketball...All-conference tight end, all-Metro linebacker, all-Metro tight end, 1994 Gridiron Great, team captain...Runnerup Class 4-A junior year...Majoring in business management...Son of David and Janice Poppen...Born Apr. 26, 1977.

**Earl Powell**, 6-0, 190, DB, Tampa Catholic High School/Highland Community College, Tampa, FL...Earned three letters in football and track and two in basketball...Played on district championship basketball team and member of conference championship track team...All-conference at Highland...Majoring in communications...Born June 24, 1974.

Justin Roberson, 5-9, 188, RB, North High School, Davenport, IA...Two-time all-conference and all-Metro (Quad Cities), all-metro MVP senior year, two-time team MVP...Majoring in business management...Son of Helen and Larry Roberson...Born Jan. 3, 1977.

Dannie Spann, 6-1, 240, LB, Sumner High School/Highland Community College, St. Louis, MO...Participated in two high school championships...First team all-conference, all-state, all-district...All-conference at Highland...Majoring in criminology...Son of Doris Spann...Born Jan. 17, 1975.

Joe Trewin, 6-5, 240, OL, North Fayette High School, Waucoma, IA...Earned letters in football, baseball and wrestling...Played in the state championship football playoffs in 1992 and '94...First-team Elite All-State, all-district, academic all-state...Son of Richard and MaryAnn Trewin...Born Jan. 23, 1977.

Justin Urbanek, 6-1, 200, QB, Hudson High School, Hudson, IA...Earned four letters each in football, basketball and golf and five in baseball...Team was state basketball champ his sophomore year and state football champ his senior year...Played in three state golf tournaments heading into his final year...Four-year starter in football...First team all-state, all-district, Most Valuable Back in the district, all-district punter and all-district kicker as a senior... Established two state championship single-game records for passes completed (13) and yards (235)...Started 40 games at quarterback in his career, threw for 6,474 yards and 74 TDs...Four-year starter in basketball and made the state all-tournament team as a junior when team was consolation champ...Majoring in elementary education...Son of Mark and Janet Urbanek...Born Nov. 26, 1976.

Taras Walker, 6-2, 195, RB/WR, Columbus High School/Waldorf Junior College, Waterloo, IA...Earned three letters each in football, track and basketball and two in football...Captain of the state 3A all-tournament team in basketball, first team all-state in football, basketball and track, KBBG Radio Athlete of the Year...All-region XI running back at Waldorf...Don Perkins of the Dallas Cowboys is his uncle and Bruce Perkins of the Cleveland Browns is his cousin...Son of Bennie and Jennifer Walker...Born Aug. 2, 1974.

Lucas "Luke" Wilson, 6-2, 205, LB, Mason City High School, Mason City, IA...Earned two letters each in football and track...First team all-conference, third team all-state, academic all-conference...1994 Drake Relays and state track meet participant...Majoring in pre-med...Son of Bruce and Pat Wilson...Born Jan. 25, 1977.

### PANTHER



### ROSTERS

### ALPHABETICAL

AI	ALPHABETICAL								
NO	NAME	POS	нт	WT	CL	HOMETOWN			
60	Allen, Andrew	OC	6-3	245	Jr.	Oswego, IL			
	Anderson, Brian	QB	6-2	190	Fr.	Marion, IA			
68	Anderson, Jeff	OG	6-4	226	So.	Urbandale, IA			
85	Augustin, Tim	TE	6-5	219	Fr.	Charles City, IA			
58	Baker, Lee	ILB	6-2	197	Fr.	Cedar Falls, IA			
97	Barney, T.C.	NT	6-2	262	Jr.	Cedar Falls, IA			
45	Barnhouse, lan	DB	5-10	170	So.	Iowa City, IA			
	Beals, Matt	OL	6-6	245	Fr.	Des Moines, IA			
14	Beard, Steven	QB	6-1	193	Jr.	Woodstock, IL			
76	Beck, Brian	OT	6-4	235	Fr.	LeClaire, IA			
96	Behr, Ryan	DE	6-4	274	Sr.	Mason City, IA			
11	Berg, Chris	QB	6-2	193	Sr.	Fargo, ND			
71	Billick, Brian	DE	6-3	234	Fr.	Paullina, IA			
	Blom, John	DE	6-5	230	Fr.	Hospers, IA			
1	Blue, Maurice	OLB	6-0	198	Fr.	Cedar Rapids, IA			
72	Bower, Dan	OT	6-4	248	Sr.	Sigourney, IA			
	Brown, Neville	LB	5-11	225	Fr.	Evanston, IL			
93	Burkle, Cory	DE	6-5	244	Jr.	Dyersville, IA			
80	Bush, Delond	SE	5-9	172	Sr.	Chicago, IL			
70	Clapp, Chris	OT	6-3	232	So.	Cedar Falls, IA			
2	Clayton, Alonzo	WR	6-2	163	So.	Fort Dodge, IA			
37	Conrad, Sean	DB	6-1	180	Jr.	Chanhassen, MN			
20	Crabb, Alex	SE	5-11	180	So.	Des Moines, IA			
	Culver, Mark	OL	6-4	278	Jr.	West Des Moines, IA			
66	Curry, Jason	OG	6-2	266	Jr.	Spencer, IA			
73	Davison, Brian	DE	6-3	228	So.	Braddyville, IA			
33	Dooley, Troy	HB	6-2	230	Sr.	Half Moon Bay, CA			
30	Duden, Josh	SE	5-9	170	Fr.	McCallsburg, IA			
8	Easter, Marcus	FS	6-0	176	So.	Davenport, IA			
26	Fulton, Derek	OLB	6-1	190	Sr.	Cedar Rapids, IA			
34	Hall, Lance	FB	5-9	170	Fr.	Algona, IA			
3	Hammond, Kevin	OLB	6-2	215	Sr.	Eagan, MN			
32	Hamrock, Jason	AB	6-1	200	Sr.	Cedar Falls, IA			
6	Harden, John	CB	5-10	150	Fr.	Detroit, MI			
81	Harken, Matt	TE	6-6	259	Sr.	Shell Rock, IA			
43	Hawthorne, Greg	TE	6-4	247	So.	Marion, IA			
90	Heimsoth, Jay	ILB	6-4	229	So.	LeMars, IA			
28	Held, Shane	PK	5-10	155	So.	Moline, IL			
49	Helgeson, Jeff	FS	5-11	175	Sr.	Lake Mills, IA			
38	Hemmen, Travis	HB	6-0	200	So.	Guthrie Center, IA			
51	Henricksen, Thomas	OT	6-3	248	So.	DeWitt, IA			
87	Herkelman, Scott	FL	5-11	175	Fr.	Hudson, IA			
10101	Hornsby, Ray	DB	5-11	175	Jr.	Eloy, AZ			
89	Hunter, Tom	TE	6-3	222	Fr.	Eagan, MN			
17	Jorth, Mack	QB	5-9	170	So.	Davenport, IA			
	Kadolph, Kasey	P	6-3	190	Fr.	Springville, IA			
92	Kelley, James Matt	DE	6-3	249	Sr.	Mesa, AZ			
82	Kothe, Jacob	SE	6-0	165	Sr.	Burnsville, MN			
27	Lafollette, Andy	FL	5-11	165	Jr.	Winterset, IA			
98	Linsenmeyer, Jeremy		6-5	237	Jr.	Marshalltown, IA			
83	Lohmeier, Joshua	FL	5-9	170	Fr.	Altoona, IA			
84	Luense, Kirk	SE	6-1	180	So.	St. Ansgar, IA			
62	Lyons, Eric	OC	6-1	257	So.	Bettendorf, IA			

Malone, Terrance	rown
75         Marsh, Heath McCalley, Ryan         NT         5-11         220         So.         Pomeroy, Paveron, Parkersb, McConald, Willien LB         6-3         190         Fr.         Waterloo, Chicago, Chicago	
88         McCalley, Ryan McDonald, Willie LB         6-3         190         Fr. Chicago, Chicago, Chicago, Parkersbu Meester, Brad           50         Meredith, Scott         ILB         6-1         206         Fr. Davenpo           46         Miller, Dempsey         NT         6-1         248         Fr. Davenpo           46         Miller, Dempsey         NT         6-1         248         Fr. Davenpo           54         Miller, Donn         QB         6-2         194         Fr. Cambrido           54         Miller, Danny         OLB         6-4         200         Fr. Waterloo,           94         Moretz, Brian         NT         6-0         285         Sr. Northwoo           13         Morrison, Mike         SS         6-1         180         Jr. Cedar Ra           90         Olsen, Christian         ILB         6-1         222         Fr.         Warrenvil           65         Pattee, Andy         OT         6-3         245         So.         Humbold           9         Olsen, Christian         ILB         6-1         222         Fr.         Warrenvil           65         Pattee, Andy         OT         6-3         210         Fr.         H	ers, FL
McDonald, Willie         LB         6-3         190         Fr.         Chicago, Parkersbu           50         Meredith, Scott         ILB         6-1         206         Fr.         Davenpo           46         Miller, Dempsey         NT         6-1         248         Fr.         Davenpo           10         Miller, Jon         QB         6-2         194         Fr.         Cambride           54         Miller, Jon         QB         6-4         208         So.         Carol Stre           7         Mitchell, Danny         OLB         6-4         200         Fr.         Waterloo           94         Moretz, Brian         NT         6-0         285         Sr.         Northwor           94         Morrison, Mike         SS         6-1         180         Jr.         Cedar Ral           95         Olsen, Christian         ILB         6-1         222         Fr.         Warrenvii           65         Pattee, Andy         OT         6-3         245         So.         Humbold           9         Pedersen, Matt         LB         6-3         210         Fr.         Hudson,           42         Pezzettii, Ryan         S	y, IA
Meester, Brad   OL   6-4   225   Fr.   Parkers by	o, IA
50         Meredith, Scott         ILB         6-1         206         Fr.         Davenpool           46         Miller, Dempsey         NT         6-1         248         Fr.         Davenpool           54         Miller, Donny         OLB         6-2         194         Fr.         Cambridg           54         Miller, Tim         OLB         6-4         208         So.         Carol Stre           7         Mitchell, Danny         OLB         6-4         208         So.         Carol Stre           7         Mitchell, Danny         OLB         6-4         208         So.         Carol Stre           94         Morrison, Mike         SS         6-1         180         Jr.         Cedar Ray           94         Morrison, Mike         SS         6-1         180         Jr.         Cedar Ray           95         Olsen, Christian         ILB         6-1         222         Fr.         Warrenvil           19         Pedersen, Matt         LB         6-3         210         Fr.         Hudson, I           23         Peeterson, Matt         LB         6-3         225         Fr.         Cedar Ray           42         Pez	o, IL
50         Meredith, Scott         ILB         6-1         206         Fr.         Davenpoo           46         Miller, Dempsey         NT         6-1         248         Fr.         Davenpoo           54         Miller, Jon         QB         6-2         194         Fr.         Cambridg           54         Miller, Jon         QB         6-2         194         Fr.         Cambridg           54         Miller, Jon         QB         6-2         194         Fr.         Cambridg           74         Mitchell, Danny         OLB         6-4         200         Fr.         Waterloo,           75         Mitchell, Danny         OLB         6-4         200         Fr.         Waterloo,           94         Morrison, Mike         SS         6-1         180         Jr.         Cedar Ray           96         Olsen, Christian         ILB         6-1         222         Fr.         Warrenvil           12         Pedersen, Matt         LB         6-3         225         Fr.         Cedar Ray           23         Penelton, James         CB         5-9         164         50.         Washingt           42         Pezzetti, Ryan </td <td>burg, IA</td>	burg, IA
46         Miller, Dempsey         NT         6-1         248         Fr.         Davenpord Cambridge           54         Miller, Jon         QB         6-2         194         Fr.         Cambridge           74         Mitchell, Danny         OLB         6-4         200         Fr.         Waterloop           94         Moretz, Brian         NT         6-0         285         Sr.         Northword           13         Morrison, Mike         SS         6-1         180         Jr.         Cedar Ral           9         Olsen, Christian         ILB         6-1         222         Fr.         Warrenvil           65         Pattee, Andy         OT         6-3         245         So.         Humbold           67         Pattee, Andy         OT         6-3         210         Fr.         Hudson,           23         Penelton, James         CB         5-9         164         So.         Washingt           24         Pezzetti, Ryan         SS         5-10         175         Fr.         Cedar Fal           42         Pezzetti, Ryan         SS         5-10         175         Fr.         Ankeny, 1           67         Pilcher	
Miller, Jon	
54         Miller, Tim         OLB         6-4         208         So.         Carol Stree           7         Mitchell, Danny         OLB         6-4         200         Fr.         Waterloo           94         Morrison, Mike         SS         6-1         180         Jr.         Cedar Raj           94         Morrison, Mike         SS         6-1         180         Jr.         Cedar Raj           95         Olsen, Christian         ILB         6-1         222         Fr.         Warrenvi           65         Pattee, Andy         OT         6-3         245         So.         Humbold           65         Pattee, Andy         OT         6-3         245         So.         Washingt           20         Pedersen, Matt         LB         6-3         210         Fr.         Hudson, I           21         Perterson, Matt         DE         6-4         225         Fr.         Cedar Faj           42         Pezzetti, Ryan         SS         5-10         175         Fr.         Cedar Faj           42         Pezzetti, Ryan         SS         5-10         175         Fr.         Cedar Faj           42         Poppen, Mike </td <td></td>	
74         Mitchell, Danny         OLB         6-4         200         Fr.         Waterloo, Northwood           94         Moretz, Brian         NT         6-0         285         Sr.         Northwood           13         Morrison, Mike         SS         6-1         180         Jr.         Cedar Rat           9         Olsen, Christian         ILB         6-1         222         Fr.         Warrenvil           65         Pattee, Andy         OT         6-3         245         So.         Hudson, I           23         Penelton, James         CB         5-9         164         So.         Washingt           24         Pezeston, Matt         DE         6-4         225         Fr.         Cedar Fal           42         Pezzetti, Ryan         SS         5-10         175         Fr.         Ankeny, I           67         Pilcher, Jon         OG         6-2         257         Sr.         Fort Dod           67         Pilcher, Jon         OG         6-2         257         Sr.         Fort Dod           80         Porter, James         FB         5-8         174         So.         East Molin           80         Porter	
94         Moretz, Brian         NT         6-0         285         Sr.         Northwood           13         Morrison, Mike         SS         6-1         180         Jr.         Cedar Raj           9         Olsen, Christian         ILB         6-1         1222         Fr.         Warrenvil           65         Pattee, Andy         OT         6-3         245         So.         Humbold           65         Pattee, Andy         OT         6-3         245         So.         Humbold           65         Pattee, Andy         DT         6-3         225         Fr.         Washingt           60         Pedersen, Matt         DE         6-4         225         Fr.         Cedar Fal           42         Pezzetti, Ryan         SS         5-10         175         Fr.         Ankeny, I           67         Pilcher, Jon         OG         6-2         257         Sr.         For. Ocean Fal           40         Poppen, Mike         TE/LB         6-3         225         Fr.         Genesco,           25         Porter, James         FB         5-8         174         So.         East Moli           40         Powell, Earl	
13	
9         Olsen, Christian         ILB         6-1         222         Fr.         Warrenvil           65         Pattee, Andy         OT         6-3         245         So.         Humbold           23         Penelton, James         CB         5-9         164         So.         Washingt           23         Penelton, James         CB         5-9         164         So.         Washingt           67         Pilcher, Jon         OG         6-2         257         Fr.         Cedar Fal           67         Pilcher, Jon         OG         6-2         257         Sr.         Fort Dodg           69         Poppen, Mike         TE/LB         6-3         225         Fr.         Geneseo,           25         Porter, James         FB         5-8         174         So.         East Molin           86         Randall, Jimmy         RB         5-8         174         So.         East Molin           69         Reed, Ryan         OG         6-5         272         Fr.         Wedron,           47         Ross, Brian         ILB         6-4         220         Fr.         Waterloo,           41         Salmon, Marc	
65         Pattee, Andy Pedersen, Matt LB         6-3         245         So.         Humbold Fr. Hudson, I available           23         Penelton, James Peterson, Matt DE         6-4         225         Fr. Cedar Fal           42         Pezzetti, Ryan SS         5-10         175         Fr. Ankeny, I           67         Pilcher, Jon OG         6-2         257         Sr. Ankeny, I           67         Pilcher, Jon OG         6-2         257         Sr. Ankeny, I           67         Porter, James FB         5-8         174         So.         East Molin Fort Dodg           7         Porter, James FB         5-8         174         So.         East Molin Fort Dodg           86         Randall, Jimmy RB         5-8         165         Jr. Davenpo           89         Reed, Ryan OG         6-5         272         Fr. Hedrick, I           40         Roberson, Justin RB         5-9         187         Fr. Davenpo           47         Ross, Brian ILB         6-4         220         Fr. Waterloo           41         Salmon, Marc         SS         6-1         198         So.         Aplingtor           40         Seaward, Nathaniel DB         5-10         170         Fr. Winterset </td <td></td>	
Pedersen, Matt	
Penelton, James	
Peterson, Matt   DE   6-4   225   Fr.   Cedar Fal	
42         Pezzetti, Ryan         SS         5-10         175         Fr.         Ankeny, I.           67         Pilcher, Jon         OG         6-2         257         Sr.         Fort Dodd           Poppen, Mike         TE/LB         6-3         225         Fr.         Geneseo,           25         Porter, James         FB         5-8         174         So.         East Molin           Powell, Earl         DB         6-0         190         Jr.         Tampa, Fl           86         Randall, Jimmy         RB         5-8         165         Jr.         Davenpo           69         Reed, Ryan         OG         6-5         272         Fr.         Hedrick, I           7         Ross, Brian         ILB         6-4         220         Fr.         Waterloo,           41         Salmon, Marc         SS         6-1         198         So.         Urbandal           40         Seaward, Nathaniel         DB         6-2         198         So.         Aplingtor           40         Seaward, Nathaniel         DB         6-4         198         Fr.         Laurens, I           40         Sharar, Lincoln         TE         6-4	
67         Pilcher, Jon Poppen, Mike Poppen, Mike         TE/LB         6-2         257         Sr.         Fort Dodg Fer.           25         Porter, James Powell, Earl         FB         5-8         174         So.         East Molin Lange Powell, Earl           86         Randall, Jimmy Read, Ryan         DB         6-0         190         Jr.         Tampa, FI Tampa, FI Davenpo           69         Reed, Ryan         OG         6-5         272         Fr.         Davenpo           47         Ross, Brian         ILB         6-4         220         Fr.         Waterloo,           47         Ross, Brian         ILB         6-4         220         Fr.         Waterloo,           41         Salmon, Marc         SS         6-1         198         So.         Urbandal           35         Schipper, Travis         OLB         6-2         198         So.         Aplingtor           40         Seaward, Nathaniel         DB         5-10         170         Fr.         Waterloo,           44         Sharar, Lincoln         TE         6-4         232         Jr.         Dows, IA           44         Sims, Marvin         FB         5-11         190         Jr.	
Poppen, Mike	
25         Porter, James Powell, Earl         FB         5-8         174         So.         East Molin Powell, Earl           86         Randall, Jimmy         RB         6-0         190         Jr.         Tampa, F F           69         Reed, Ryan         OG         6-5         272         Fr.         Hedrick, I Davenpo           69         Reed, Ryan         OG         6-5         272         Fr.         Hedrick, I Davenpo           69         Reed, Ryan         OG         6-5         272         Fr.         Hedrick, I Davenpo           69         Reed, Ryan         OG         6-5         272         Fr.         Hedrick, I Davenpo           60         Ross, Brian         ILB         6-4         220         Fr.         Waterloo, Waterlook           41         Salmon, Marc         SS         6-1         198         So.         Urbandal           41         Salmon, Marc         SS         6-1         198         So.         Urbandal           40         Seaward, Nathaniel         DB         6-2         198         So.         Urbandal           40         Searett, Scott         CB         6-4         198         Fr.         Laurens, I	
Powell, Earl   DB   6-0   190   Jr.   Tampa, Fl.	
86         Randall, Jimmy         RB         5-8         165         Jr.         Davenpo           69         Reed, Ryan         OG         6-5         272         Fr.         Hedrick, I           Roberson, Justin         RB         5-9         187         Fr.         Davenpo           47         Ross, Brian         ILB         6-4         220         Fr.         Waterloo           41         Salmon, Marc         SS         6-1         198         So.         Urbandal           35         Schipper, Travis         OLB         6-2         198         So.         Aplingtor           40         Seaward, Nathaniel         DB         5-10         170         Fr.         Winterset           15         Sernett, Scott         QB         6-4         198         Fr.         Laurens,           44         Sharar, Lincoln         TE         6-4         232         Jr.         Dows, IA           45         Sims, Marvin         FB         5-11         190         Jr.         Apple Val           52         Spann, Dannie         LB         6-1         240         Jr.         St. Lousit           51         Stroull, Jeff         FB <td></td>	
69         Reed, Ryan         OG         6-5         272         Fr.         Hedrick, I           Roberson, Justin         RB         5-9         187         Fr.         Davenpo           12         St. Meyer, Steve         CB         5-11         180         Fr.         Wheaton           41         Salmon, Marc         SS         6-1         198         So.         Urbandal           35         Schipper, Travis         OLB         6-2         198         So.         Aplingtor           40         Seaward, Nathaniel         DB         5-10         170         Fr.         Winterset           44         Sharar, Lincoln         TE         6-4         198         Fr.         Laurens, I           44         Sharar, Lincoln         TE         6-4         232         Jr.         Dows, IA           44         Sims, Marvin         FB         5-11         190         Jr.         Apple Val           45         Stovall, Jeff         FB         5-10         200         Jr.         St. Louis,           61         Strawn, Aaron         OC         6-1         226         Fr.         Mitchellv           91         Streets, Scott	FL
Roberson, Justin   RB   S-9   187   Fr.   Davenpool	
47         Ross, Brian         ILB         6-4         220         Fr.         Waterloo,           12         St. Meyer, Steve         CB         5-11         180         Fr.         Wheaton,           41         Salmon, Marc         SS         6-1         198         So.         Aplingtor           35         Schipper, Travis         OLB         6-2         198         So.         Aplingtor           40         Seaward, Nathaniel         DB         5-10         170         Fr.         Winterset           15         Sernett, Scott         QB         6-4         198         Fr.         Laurens,           44         Sharar, Lincoln         TE         6-4         232         Jr.         Dows, IA           4         Sims, Marvin         FB         5-11         190         Jr.         Apple Val           52         Spann, Dannie         LB         6-1         240         Jr.         St. Louis           21         Stovall, Jeff         FB         5-10         206         Jr.         St. Louis           91         Streets, Scott         DE         6-4         214         So.         Maleoit, WI           16         Strickla	, IA
12         St. Meyer, Steve         CB         5-11         180         Fr.         Wheaton, Urbandal           41         Salmon, Marc         SS         6-1         198         So.         Urbandal           35         Schipper, Travis         OLB         6-2         198         So.         Aplingtor           40         Seaward, Nathaniel         DB         5-10         170         Fr.         Winterset           15         Sernett, Scott         QB         6-4         198         Fr.         Laurens, I           44         Sharar, Lincoln         TE         6-4         232         Jr.         Ows, IA           45         Sims, Marvin         FB         5-11         190         Jr.         Apple Val           5pann, Dannie         LB         6-1         240         Jr.         Apple Val           21         Stovall, Jeff         FB         5-10         206         Jr.         Beloit, WI           61         Strawn, Aaron         OC         6-1         226         Fr.         Mitchellv           91         Streets, Scott         DE         6-4         214         So.         Beloit, WI           16         Strickland, Maceo	ort, IA
41         Salmon, Marc         SS         6-1         198         So.         Urbandal           35         Schipper, Travis         OLB         6-2         198         So.         Aplingtor           40         Seaward, Nathaniel         DB         5-10         170         Fr.         Winterset           15         Sernett, Scott         QB         6-4         198         Fr.         Laurens, I           44         Sharar, Lincoln         TE         6-4         232         Jr.         Dows, IA           4         Sims, Marvin         FB         5-11         190         Jr.         St. Louis,           5pann, Dannie         LB         6-1         240         Jr.         St. Louis,           21         Stovall, Jeff         FB         5-10         206         Jr.         Beloit, WI           61         Strawn, Aaron         OC         6-1         226         Fr.         Mitchellv           91         Streets, Scott         DE         6-4         214         So.         Maquoke           5         Talton, Tyree         CB         6-0         176         Fr.         Beloit, WI           31         Taylor, Anthony         <	oo, IA
35         Schipper, Travis         OLB         6-2         198         So.         Aplingtor           40         Seaward, Nathaniel         DB         5-10         170         Fr.         Winterset           15         Sernett, Scott         QB         6-4         198         Fr.         Laurens, Laurens           44         Sharar, Lincoln         TE         6-4         232         Jr.         Dows, IA           4         Sims, Marvin         FB         5-11         190         Jr.         Apple Val           5         Spann, Dannie         LB         6-1         240         Jr.         St. Louis,           21         Stovall, Jeff         FB         5-10         206         Jr.         Beloit, WI           61         Strawn, Aaron         OC         6-1         226         Fr.         Mitchuelk           91         Streets, Scott         DE         6-4         214         So.         Maquoke           16         Strickland, Maceo         SS         6-0         202         So.         East Molin           16         Strickland, Maceo         SS         6-0         176         Fr.         Beloit, WI           31	on, IL
35         Schipper, Travis         OLB         6-2         198         So.         Aplingtor           40         Seaward, Nathaniel         DB         5-10         170         Fr.         Winterset           15         Sernett, Scott         QB         6-4         198         Fr.         Laurens, 1           44         Sharar, Lincoln         TE         6-4         232         Jr.         Dows, IA           4         Sims, Marvin         FB         5-11         190         Jr.         Apple Val           21         Stovall, Jeff         FB         5-10         206         Jr.         Beloit, WI           61         Strawn, Aaron         OC         6-1         226         Fr.         Milcol, WI           91         Streets, Scott         DE         6-4         214         So.         Maquoke           16         Strickland, Maceo         SS         6-0         202         So.         East Molin           16         Strickland, Maceo         SS         6-0         176         Fr.         Beloit, WI           31         Taylor, Anthony         AB         5-8         179         Sr.         Milwauke           36 <t< td=""><td>ale, IA</td></t<>	ale, IA
40         Seaward, Nathaniel         DB         5-10         170         Fr.         Winterset           15         Sernett, Scott         QB         6-4         198         Fr.         Laurens, I           44         Sharar, Lincoln         TE         6-4         232         Jr.         Dows, IA           4         Sims, Marvin         FB         5-11         190         Jr.         Apple Val           5pann, Dannie         LB         6-1         240         Jr.         Apple Val           61         Strawn, Aaron         OC         6-1         226         Fr.         Mitchellv           91         Streets, Scott         DE         6-4         214         So.         Maquoke           5         Talton, Tyree         CB         6-0         202         So.         East Moli           31         Taylor, Anthony         AB         5-8         179         Sr.         Milwauke           36         Teetzen, Sam         PK         5-10         180         Jr.         Denver, Ia           64         Toben, Josh         OG         6-2         260         Sr.         Milwauke           78         Vice, Jason         OG	
15         Sernett, Scott         QB         6-4         198         Fr.         Laurens, I           44         Sharar, Lincoln         TE         6-4         232         Jr.         Dows, IA           4         Sims, Marvin         FB         5-11         190         Jr.         Apple Val           5pann, Dannie         LB         6-1         240         Jr.         St. Louis,           21         Stovall, Jeff         FB         5-10         206         Jr.         Beloit, WI           61         Strawn, Aaron         OC         6-1         226         Fr.         Mitchellv           91         Streets, Scott         DE         6-4         214         So.         Maquoke           16         Strickland, Maceo         SS         6-0         202         So.         East Moli           16         Strickland, Maceo         SS         6-0         176         Fr.         Beloit, WI           31         Taylor, Anthony         AB         5-8         179         Sr.         Milwauke           36         Teetzen, Sam         PK         5-10         180         Jr.         Denver, I/M           44         Toben, Josh <t< td=""><td></td></t<>	
44         Sharar, Lincoln         TE         6-4         232         Jr.         Dows, IA           4         Sims, Marvin         FB         5-11         190         Jr.         Apple Val           21         Stovall, Jeff         FB         5-10         206         Jr.         Beloit, WI           61         Strawn, Aaron         OC         6-1         226         Fr.         Mickol, WI           91         Streets, Scott         DE         6-4         214         So.         Maquoke           16         Strickland, Maceo         SS         6-0         202         So.         East Molin           5         Talton, Tyree         CB         6-0         176         Fr.         Beloit, WI           31         Taylor, Anthony         AB         5-8         179         Sr.         Milwauke           36         Teetzen, Sam         PK         5-10         180         Jr.         Denver, Ir           44         Toben, Josh         OG         6-2         260         Sr.         Mt. Pleas           78         Vice, Jason         OG         6-4         250         Jr.         Hudson, I           48         Vogel, James	s. IA
4         Sims, Marvin Spann, Dannie LB         5-11         190         Jr.         Apple Val St. Louis, St	
Spann, Dannie         LB         6-1         240         Jr.         St. Louis, 21           21         Stovall, Jeff         FB         5-10         206         Jr.         Beloit, WI           61         Strawn, Aaron         OC         6-1         226         Fr.         Mitchellv           91         Streets, Scott         DE         6-4         214         So.         Maquoke           16         Strickland, Maceo         SS         6-0         202         So.         East Moli           5         Talton, Tyree         CB         6-0         176         Fr.         Beloit, WI           31         Taylor, Anthony         AB         5-8         179         Sr.         Milwauke           36         Teetzen, Sam         PK         5-10         180         Jr.         Denver, Jr           64         Toben, Josh         OG         6-2         260         Sr.         Mr. Pleass           Trewin, Joe         OL         6-5         240         Fr.         Wudscom           48         Voce, Jason         OG         6-4         250         Jr.         Ft. Madis           48         Vogel, James         SE         5-10	
21         Stovall, Jeff         FB         5-10         206         Jr.         Beloit, WI           61         Strawn, Aaron         OC         6-1         226         Fr.         Mickley, WI           91         Streets, Scott         DE         6-4         214         So.         Maquoke           16         Strickland, Maceo         SS         6-0         202         So.         East Molin           5         Talton, Tyree         CB         6-0         176         Fr.         Beloit, WI           31         Taylor, Anthony         AB         5-8         179         Sr.         Milwauke           36         Teetzen, Sam         PK         5-10         180         Jr.         Denver, Ir           64         Toben, Josh         OG         6-2         260         Sr.         Mt. Pleas           7         Trewin, Joe         OL         6-5         240         Fr.         Waucoma           7         Vice, Jason         OG         6-4         250         Jr.         Ft. Madis           48         Vogel, James         SE         5-10         185         Fr.         Mckwell           48         Vogel, James	
61         Strawn, Aaron         OC         6-1         226         Fr.         Mitchellv           91         Streets, Scott         DE         6-4         214         So.         Maquoke           16         Strickland, Maceo         SS         6-0         202         So.         East Moli           15         Talton, Tyree         CB         6-0         176         Fr.         Beloit, Wl           31         Taylor, Anthony         AB         5-8         179         Sr.         Milwauke           36         Teetzen, Sam         PK         5-10         180         Jr.         Denver, Iss           64         Toben, Josh         OG         6-2         260         Sr.         Mt. Please           Trewin, Joe         OL         6-5         240         Fr.         Waucoma           Vice, Jason         OG         6-4         250         Jr.         Hudson, I           48         Vogel, James         SE         5-10         185         Fr.         Rockwell           48         Vogel, James         SE         5-10         185         Fr.         Rockwell           48         Vogel, James         SE         5-10	
91 Streets, Scott DE 6-4 214 So. Maquoke Strickland, Maceo SS 6-0 202 So. East Molit Strickland, Maceo SS 6-0 1202 So. East Molit Strickland	
16         Strickland, Maceo         SS         6-0         202         So.         East Molin           5         Talton, Tyree         CB         6-0         176         Fr.         Beloit, Mark           31         Taylor, Anthony         AB         5-8         179         Sr.         Milwauke           36         Teetzen, Sam         PK         5-10         180         Jr.         Denver, Ir           64         Toben, Josh         OG         6-2         260         Sr.         Mt. Pleas           Trewin, Joe         OL         6-5         240         Fr.         Wusen           Urbanek, Justin         QB         6-0         190         Fr.         Hudson, I           78         Vice, Jason         OG         6-4         250         Jr.         Ft. Madis           48         Vogel, James         SE         5-10         185         Fr.         Rockwell           39         Waller, Matt         PK         5-11         183         Jr.         Waverly,           19         Walter, Eric         P         6-1         200         Jr.         Cedar Ra           29         Ward, Dedric         FL         5-9	
5         Talton, Tyree         CB         6-0         176         Fr.         Beloit, WI           31         Taylor, Anthony         AB         5-8         179         Sr.         Milwauke           36         Teetzen, Sam         PK         5-10         180         Jr.         Denver, Jr.           64         Toben, Josh         OG         6-2         260         Sr.         Mt. Pleast           78         Vice, Jason         OG         6-6         190         Fr.         Hudson, I           78         Vice, Jason         OG         6-4         250         Jr.         Ft. Madker           48         Vogel, James         SE         5-10         185         Fr.         Rockwell           48         Vogel, James         SE         5-10         185         Fr.         Rockwell           48         Walker, Taras         RB/WR         6-1         195         Jr.         Waterloo           39         Waller, Matt         PK         5-11         183         Jr.         Waverly, I           19         Ward, Dedric         FL         5-9         172         Jr.         Cedar Raj           29         Ward, Dedric	
Taylor, Anthony   AB   S-8   179   Sr.   Milwauke	
36         Teétzen, Sam         PK         5-10         180         Jr.         Denver, Ir.           64         Toben, Josh         OG         6-2         260         Sr.         Mt. Pleasis           Trewin, Joe         OL         6-5         240         Fr.         Waucom           Vice, Jason         OG         6-0         190         Fr.         Hudson, I           48         Vogel, James         SE         5-10         185         Fr.         Rockwell           Walker, Taras         RB/WR         6-1         195         Jr.         Waterloo,           39         Waller, Matt         PK         5-11         183         Jr.         Waverly, I           29         Ward, Dedric         P         6-1         200         Jr.         Cedar Raj           22         Warren, Demetrius         OLB         6-2         220         So.         Davenpo           18         Weaver, Mark         QB         6-1         185         Fr.         Keokuk, Ir.           55         Williams, Brandon         ILB         6-2         221         Fr.         Keokuk, Ir.	
64         Toben, Josh Trewin, Joe         OG         6-2 0L         260 6-5         Sr. 240         Mt. Pleast Fr.         Waucom Waucom Waucom, Waucom, Fr.         Mt. Pleast Waucom, Fr.         Waucom, Waucom, Fr.         Waucom, Fr.         Watom, Fr.         Rockwell         Waterloo, Waverly, Fr.         Waterloo, Waverly, Fr.         Waverly, Fr.         Waverly, Fr.         Waverly, Fr.         Waverly, Fr.         Cedar Raj Varen, Demetrius Du Waren, Mark         QB         6-1         185         Fr.         Fr.         Manchest           55         Williams, Brandon         ILB         6-2         221         Fr.         Keokuk, Ix	
Trewin, Joe OL 6-5 240 Fr. Waucoma Urbanek, Justin QB 6-0 190 Fr. Hudson, I Waucoma Vogel, James SE 5-10 185 Fr. Rockwell Walker, Taras RB/WR 6-1 195 Jr. Waterloo Walker, Matt PK 5-11 183 Jr. Waverly, I Walter, Eric P 6-1 200 Jr. Guttenberg Ward, Dedric FL 5-9 172 Jr. Cedar Raj Walter, Mark QB 6-1 185 Fr. Manchest Waller, Mark QB 6-1 185 Fr. Keokuk, I/S Williams, Brandon ILB 6-2 221 Fr. Keokuk, I/S Waverly, I Walter, Mark Walter, Mark Raj Waver, Mark QB 6-1 185 Fr. Keokuk, I/S Williams, Brandon ILB 6-2 221 Fr. Keokuk, I/S Waver, Walter Raj Walter, Mark Walter, Mark Raj Walter,	
Urbanek, Justin QB 6-0 190 Fr. Hudson, I 78 Vice, Jason OG 6-4 250 Jr. Ft. Madisc 48 Vogel, James SE 5-10 185 Fr. Rockwell Walker, Taras RB/WR 6-1 195 Jr. Waterloo, 39 Waller, Matt PK 5-11 183 Jr. Waverly, I 19 Walter, Eric P 6-1 200 Jr. Guttenbe 29 Ward, Dedric FL 5-9 172 Jr. Cedar Ray 22 Warren, Demetrius OLB 6-2 220 So. Davenpo 18 Weaver, Mark QB 6-1 185 Fr. Manchest 55 Williams, Brandon ILB 6-2 221 Fr. Keokuk, Iv.	
78         Vice, Jason         OG         6-4         250         Jr.         Ft. Madis           48         Vogel, James         SE         5-10         185         Fr.         Rockwell           Walker, Taras         RB/WR         6-1         195         Jr.         Waterloo,           39         Waller, Matt         PK         5-11         183         Jr.         Waverly,           19         Walter, Eric         P         6-1         200         Jr.         Guttenbe           29         Ward, Dedric         FL         5-9         172         Jr.         Cedar Raj           22         Warren, Demetrius         OLB         6-2         220         So.         Davenpo           18         Weaver, Mark         QB         6-1         185         Fr.         Manchest           55         Williams, Brandon         ILB         6-2         221         Fr.         Keokuk, Ix	
48         Vogel, James Walker, Taras         SE         5-10         185         Fr.         Rockwell Waterloo, Waterloo, Jr.           39         Waller, Matt         PK         5-11         183         Jr.         Waverly, Image: Waverly, Jr.           19         Walter, Eric         P         6-1         200         Jr.         Guttenbe           29         Ward, Dedric         FL         5-9         172         Jr.         Cedar Raj           22         Warren, Demetrius         OLB         6-2         220         So.         Davenpo           18         Weaver, Mark         QB         6-1         185         Fr.         Keokuk, Ir           55         Williams, Brandon         ILB         6-2         221         Fr.         Keokuk, Ir	
Walker, Taras         RB/WR         6-1         195         Jr.         Waterloo           39         Waller, Matt         PK         5-11         183         Jr.         Waverly, I           19         Walter, Eric         P         6-1         200         Jr.         Gattenberg           29         Ward, Dedric         FL         5-9         172         Jr.         Cedar Ray           22         Warren, Demetrius         OLB         6-2         220         So.         Davenpo           18         Weaver, Mark         QB         6-1         185         Fr.         Keokuk, Ix           55         Williams, Brandon         ILB         6-2         221         Fr.         Keokuk, Ix	
39         Waller, Matt         PK         5-11         183         Jr.         Waverly, 1           19         Walter, Eric         P         6-1         200         Jr.         Guttenbe           29         Ward, Dedric         FL         5-9         172         Jr.         Cedar Raj           22         Warren, Demetrius         OLB         6-2         220         So.         Davenpoi           18         Weaver, Mark         QB         6-1         185         Fr.         Manchest           55         Williams, Brandon         ILB         6-2         221         Fr.         Keokuk, Ix	
19         Walter, Eric         P         6-1         200         Jr.         Guttenbe           29         Ward, Dedric         FL         5-9         172         Jr.         Cedar Raj           22         Warren, Demetrius         OLB         6-2         220         So.         Davenpo           18         Weaver, Mark         QB         6-1         185         Fr.         Manchest           55         Williams, Brandon         ILB         6-2         221         Fr.         Keokuk, Iz	
29         Ward, Dedric         FL         5-9         172         Jr.         Cedar Raj           22         Warren, Demetrius         OLB         6-2         220         So.         Davenpo           18         Weaver, Mark         QB         6-1         185         Fr.         Manchest           55         Williams, Brandon         ILB         6-2         221         Fr.         Keokuk, Iz	
18 Weaver, Mark QB 6-1 185 Fr. Manchest 55 Williams, Brandon ILB 6-2 221 Fr. Keokuk, I.	
18 Weaver, Mark QB 6-1 185 Fr. Manchest 55 Williams, Brandon ILB 6-2 221 Fr. Keokuk, I.	
55 Williams, Brandon ILB 6-2 221 Fr. Keokuk, I	
	ester, IA
	, IA
Wilson, Luke LB 6-2 210 Fr. Mason Ci	City, IA
74 Zehr, Nathan OG 6-4 244 Fr. Fort Dodg	

### NUMERICAL

### NO NAME

NO	NAME	
1	Blue, Maurice	OLE
2	Clayton, Alonzo	WR
3	Hammond, Kevin	OLE
4	Sims, Marvin	FB
5	Talton, Tyree	CB
6	Harden, John	CB
7	Mitchell, Danny	OLE
8	Easter, Marcus	FS
9	Olsen, Christian	ILB
10	Miller, Jon	QB
11	Berg, Chris	QB
12	St. Meyer, Steve	CB
13	Morrison, Mike	SS
14	Beard, Steven	QB
15	Sernett, Scott	QB
16	Strickland, Maceo	SS
17	Jorth, Mack	QB
18	Weaver, Mark	QB
19	Walter, Eric	P

20	Crabb, Alex	SE
21	Stovall, Jeff	FB
22	Warren Demetrius	OLB
23	Penelton, James	CB
24	Malone, Terrance	FS
25	Porter, James	FB
26	Fulton, Derek	OLB
27	Lafollette, Andy	FL
28	Held, Shane	K
29	Ward, Dedric	FL
30	Duden, Josh	SE
31	Taylor, Anthony	AB
32	Hamrock, Jason	AB
33	Dooley, Troy	HB
34	Hall, Lance	FB
35	Schipper, Travis	OLB
36	Teetzen, Sam	K
37	Conrad, Sean	DB
38	Hemmen, Travis	HB
39	Waller, Matt	K
40	Seaward, Mathaniel	DB
41	Salmon, Marc	SS
42	Pezzetti, Ryan	SS
43	Hawthorne, Greg	TE

4.4	Ch	-
44	Sharar, Lincoln	TE
45	Barnhouse, lan	DB
46	Miller, Dempsey	NT
47	Ross, Brian	ILB
48	Vogel, James	SE
49	Helgeson, Jeff	FS
50	Meredith, Scott	ILB
51	Henricksen, Thomas	OT
54	Miller, Tim	OLB
55	Williams, Brandon	ILB
56	Baker, Lee	ILB
60	Allen, Andrew	OC
61	Strawn, Aaron	OC
62	Lyons, Eric	OC
64	Toben, Josh	OG
65	Pattee, Andy	OT
66	Curry, Jason	OG
67	Pilcher, Jon	OG
68	Anderson, Jeff	OG
69	Reed, Ryan	OG
70	Clapp, Chris	OT
71	Billick, Brian	DE
72	Bower, Dan	OT
73	Davison, Brian	DE

74	Zehr, Nate	OG
75	Marsh, Heath	NT
76	Beck, Brian	OT
78	Vice, Jason	OG
80	Bush, Delond	SE
81	Harken, Matt	TE
82	Kothe, Jacob	SE
83	Lohmeier, Joshua	FL
84	Luense, Kirk	SE
85	Augustin, Tim	TE
86	Randall, Jimmy	RB
87	Herkelman, Scott	FL
88	McCalley, Ryan	SE
89	Hunter, Tom	TE
90	Heimsoth, Jay	ILB
91	Streets, Scott	DE
92	Kelley, Matt	DE
93	Burkle, Cory	DE
94	Moretz, Brian	NT
96	Behr, Ryan	DE
97	Barney, Willie T.C.	NT
98	Linsenmeyer, Jerem	y DE

# How Ya Say 'Em Tim Augustin — Uh-GUS-tin Ryan Behr — Bear Chris Berg — Burg Delond Bush — De-LOND Josh Duden — DOO-dun Jay Heimsoth — HIME-soth Jeff Helgeson — HEL-ga-sun Travis Hemmen — HE-mun Jacob Kothe — COAT-ee Andy Lafollette — La-fo-LET Joshua Lohmeier — LO-myer Kirk Luense — Loo-ENZ Brian Moretz — MORE-etz Andy Pattee — Pat-TEE Ryan Pezzetti — Pa-ZET-ee Jon Pilcher — PILCH-er Marc Salmon — SALL-mun Nathaniel Seaward — SOO-ward Scott Sernett — Ser-NET Lincoln Sharar — SHY-er Jeff Stovall — STO-vall Maceo Strickland — MA-cee-o Sam Teetzen — TEET-zen Dedric Ward — DEE-drick Nate Zehr — Zeer



Terry and Lynn Allen

### **ALLEN'S TEAMS**

- · Won 55 games with only 19 losses overall, the highest win total in the Gateway Conference. Since 1985, the first year of competition for the Gateway football division, UNI has won 48 league games and lost 11, also the highest win total in the league.
- Appeared in eight playoff games. In Allen's total tenure with the Panthers, either as an assistant or head coach, UNI has appeared in 15 post-season games, all at the 1-AA level. The Panthers have appeared in more 1-AA post-season games than any other team in the Gateway.
- Under Allen, shared the Gateway title in 1990 and won the crown outright in 1991, 1992, 1993 and 1994. During his entire coaching tenure, UNI has won seven outright league titles.

- Produced 84 all-conference selections, including 40 first-teamers, four Defensive Players of the Year and one Offensive Player of the Year in the last six years.
- Produced 28 all-Americans as a head coach and has coached three others as an assistant. He also has been involved with coaching three players currently active in the NFL.
- Played before all six of the UNI-Dome's sellout crowds, including the Dome's first sellout in 1990, two sellouts in 1992, one in 1993 and two in 1994.
- · Finished in the nation's top 20 all six years, and in the top 20 eight times since the formation of the Gateway in 1985.
- Tied a school record with 10 wins in 1990 and 1992 (records include regular-season games only).

Northern Iowa head coach Terry Allen, the Gateway Conference's Bruce Craddock Coach of the Year for the fourth consecutive year in 1994, is one of the nation's brightest minds in college football today.

During his 21-year relationship with the Panther football program, Allen has worn just about every hat imaginable on the way to being named head coach.

Allen as a player, an assistant and now as head coach has played a key role in the establishment of UNI's nationally-recognized football program and the overall excellence associated with it.

Despite being one of the youngest individuals in the nation to be named head coach at the time of his appointment, Allen's experience in the coaching ranks was far from limited. He has served under three different UNI coaches — Stan Sheriff, Darrell Mudra and Earle Bruce — and also has experience professionally with the Saskatchewan Roughriders of the Canadian Football League.

He continues to believe he can relate in special ways to his players because of his personal ties to Northern lowa, and he's never been selfish in the running of the Panther program. And he has helped mold a staff comprised of other former UNI standouts and seasoned veterans from the professional ranks.

"I feel very strongly about the staff I have been fortunate to work with here at UNI," he says. "I still try to focus on the fact that this is the players' team and I'm really just there to accommodate that."

Having come to UNI in 1975 as a recruited athlete out of Iowa City (IA) West High School, where he was an allstate quarterback, Allen began an association with the University during a period that easily can be described as the most productive in Panther football history. He took just a few snaps that first year, which was best known for UNI's playoff game (known as the "Mud Bowl") against Western Kentucky in old O.R. Latham Stadium. The UNI-

Dome was rising from the earth across the street.

Allen started the next three years, marred in 1977 by a broken collarbone which kept him off the field for three games. He still holds school records - he's tied for rushing touchdowns in a game (4) and holds the record with 32, he holds the record for total offensive attempts in a season (397), four touchdowns scored in a game (4) and 24 points scored in a game, also shared. Four team

1989

1990

1991

1992

1993

1994

8-3

8-4

11-2

12-2

8-4

8-4

records also were set while Allen was over center.

He's in possession of yet one other record. Allen is the only person who has been involved in every UNI football game ever to be played in the UNI-Dome.

Over the past 16 seasons, he has gone from being a graduate assistant in 1979 under Sheriff, to a fulltime aide under Sheriff, Mudra and Bruce. He was

recruited as a player because of his technical expertise in following the Houston veer offense. As an assistant coach, he aided the receivers, running backs and quarterbacks, and he called the offensive plays under Mudra.

Along with Mudra and current assistants Walt Klinker and Bill Salmon, the Panthers advanced to two 1-AA national semifinal games and five more berths in the last 11 years, including advancing to the semifinals in 1992 when they were ranked third. Also during 1992, the Panthers received their first no. 1 national ranking, a position they held for five straight weeks.

In 1991, UNI was ranked fourth and advanced to the quarterfinal round, and in 1990, UNI was ranked 11th and advanced to the first round of the playoffs. It was ranked 20th in 1989, barely missing another post-season call. In

1993, the Panthers finished 13th in the Sports Network poll and lost a double-overtime decision to sixth-ranked Boston University. This past season, UNI was ranked 12th heading into the playoffs and finished 11th in the poll, losing a 23-20 squeaker to Montana in the first round of the playoffs.

Allen makes no bones about where his heart lies, despite his hometown of Iowa City and his father's

ALLEN AS A HEAD COACH

T2nd Gateway Conference

T1st Gateway Conference

Gateway Conference Champ

Gateway Conference Champ

Gateway Conference Champ

Gateway Conference Champ

0-1 1AA Playoffs

1-1 1AA Playoffs

2-1 1AA Playoffs

0-1 1AA Playoffs

0-1 1AA Playoffs

association with the University of Iowa Hawkeyes, where Bob Allen was the lowa swimming coach.

"I'm a UNI guy," he always has said. "It's a goal of every college coach to be able to coach his alma mater. I'm proud to be an alum of this institution, to have been an assistant coach here and to carry on in its tradition."

Allen brought his own style to the Panthers when he

took the helm, but, obviously, the three previous mentors have had some effect.

"Sure, I listened to them all," Allen said. "I took in what they each had to say, but I do not rely on one particular philosophy. It's obvious that Darrell Mudra turned over a particular style of offense to us, and the members of the staff who remain here are comfortable with that."

Allen said he feels his teams should be based around lowa talent.

"I feel strongly about the caliber of athlete in this state," he says. "I realize that we have to do some recruiting out of state, but the bulk will be made up of lowa talent."

Allen was born June 27, 1957.



ver the past four years, I have gained a considerable amount of respect for the UNI football program, Coach Allen, and his coaching staff. I have been a part of four straight Gateway Conference titles and two victories at lowa State. Although these have been the highlights, there is much more to the success of this program. Coach Allen and his staff have taught their players about loyalty, camaraderie, leadership, respect, and how to overcome adversity. These attributes help players acquire success on the field, but more importantly, in life. With this foundation, Coach Allen and his staff have built this program into a national power in 1-AA football."

Jake Kothe Senior Wide Receiver


# GATEWAY COACHES — PAST AND PRESENT

The Gateway Conference's and each member school's success has helped keep coaching staffs intact, as just 17 head coaches have been at the helm of Gateway teams during the league's first 10 seasons. In fact, the six coaches who return from last season have averaged about seven years at their schools. Dennis Raetz of Indiana State leads all conference coaches as he enters his 16th year with the Sycamores. Northern lowa head coach Terry Allen has been awarded the Gateway Coach of the Year honor four straight years. The award is named in honor of the late Bruce Craddock, who died of liver cancer at the age of 46 in February of 1990. Craddock coached seven seasons at Western Illinois, compiling a 41-35-1 record. He earned league coaching honors in 1987 and 1988.

### **CURRENT GATEWAY COACHING RECORDS**

Coach, School	Yrs.	GFC	Pct.	All*
Terry Allen, UNI	1989-94	30-6-0	.833	55-19-0
Randy Ball, WIU	1990-94	19-11-0	.633	29-26-1
Bob Spoo, EIU	1987-94	22-25-1	.469	42-47-1
Jim Heacock, ILS	1988-94	15-26-1	.369	32-43-2
Dennis Raetz, INS	1980-94	18-36-0	.333	77-89-1
Shawn Watson, SIU	1994	0-6-0	.000	1-10-0
Del Miller, SMS	1995	0-0-0	.000	0-0-0

\*Overall records include mark with current school only



# ALLEN AGAINST HIS OPPONENTS

Opponent	Overall	Home	Away
Augustana (SD)	1-0	1-0	0-0
+Boise State	0-1	0-0	0-1
&Boston University	0-1	0-0	0-1
Clarion University	1-0	1-0	0-0
Eastern Illinois	5-1	3-0	2-1
*Eastern Washington	3-0	3-0	0-0
Ferris State	1-0	1-0	0-0
Fort Hays State	1-0	1-0	0-0
!ldaho	2-1	1-0	1-1
Idaho State	2-0	1-0	1-0
Illinois State	5-1	3-0	2-1
Indiana State	5-1	3-0	2-1
Iowa State	2-1	0-0	2-1
Jacksonville State	1-0	1-0	0-0
Kansas State	1-0	0-0	1-0
Mankato State	0-1	0-1	0-0
!&*McNeese State	3-2	2-1	1-1
**Marshall	0-1	0-0	0-1
!Montana	0-1	0-0	0-1
Moorhead State	1-0	1-0	0-0
Morgan State	1-0	1-0	0-0
Northern Arizona	1-0	1-0	0-0
Oklahoma State	0-1	0-0	0-1
Southern Illinois	5-1	3-0	2-1
Southwest Missouri State	4-1	3-0	1-1
Southwest Texas State	1-1	1-0	0-1
**Weber State	1-0	1-0	0-0
Western Illinois	5-1	3-0	2-1
Western Kentucky	2-0	1-0	1-0
&Wyoming	0-1	0-0	0-1
*Youngstown State	0-1	0-1	0-0

- +Indicates 1990 playoff team
- \*\*Indicates 1991 playoff team
- \*Indicates 1992 playoff team

&Indicates 1993 playoff or bowl team !Indicates 1994 playoff team

### THE ASSISTANTS



WALT KLINKER
Offensive Line

A former Big Eight center at Colorado, Klinker has been a member of the Panther staff 12 years. He was hired by Darrell Mudra, was retained by Earle Bruce and now,

Terry Allen. He played at Colorado from 1959-61 and was voted the best two-way center in the history of Colorado football. Klinker began his coaching career at the high school level. He was on the Colorado staff one year before coaching at Claremont Men's College in California two years. He spent the next nine years in the college ranks — five years at New Mexico, one year at Fresno State and one more year back at U.M. Prior to taking the UNI job, he was an administrative assistant in the Wyoming athletic department. Klinker's bark is widely known to be more dangerous than his bite. During his UNI tenure, he has coached 28 all-conference selections and five all-Americans.

### ARDELL WIEGANDT

Defensive Line

Wiegandt rejoined the Panther staff six years ago after serving as a volunteer assistant under Darrell Mudra during the 1987 campaign. Prior to returning to UNI, he was defensive coordinator for the Ottawa Roughriders and before that, he held the same position with the Montreal Allouettes. From 1985-86, Wiegandt handled the defensive line one



Marcia & Ardell Wiegandt

year and the linebackers one other for the Buffalo Bills, where he met current UNI assistant Dick Moseley. Other coaching assignments included stints with Wyoming (1983-84), the Calgary Stampeders (1972-

82), the Birmingham Vulcans (1974-75) and at North Dakota State (1969-73) — everything from defensive coordinator and offensive coordinator positions, to the offensive and defensive lines and linebackers. Wiegandt played under Mudra at North Dakota State from where he graduated in 1966. He was instrumental in convincing Moseley to join the Panther staff. He has coached 11 UNI all-conference selections, including James Jones, currently active with the Denver Broncos, and two all-Americans.

### BILL SALMON

**Running Backs** 

One of four Panther assistants with extensive UNI backgrounds, Salmon is without a doubt one of the all-time greatest quarterbacks in the school's history. He joined the Panther staff 12 years ago. Salmon led the Panthers as a player to the 1975 NCAA Division II playoffs. Known for his excellent throwing arm and football knowledge (he called about 75 percent of his own plays), he was superb at



Bill & Kim Salmon

attack. A threeyear starter, he was named to AP's all-American third team. He was drafted in the 10th round by the Minnesota Vikings, but an off-season knee injury eventually spelled

running the

Panther veer

the end of his playing career. In his 12-year tenure as an assistant with the Panthers, he has coached nine all-conference selections and two all-Americans. Pronounced "Salmun", not like the fish.



Lori, Mark, Jake & Jamie Farley

### MARK FARLEY

Linebackers

Farley is one of four UNI assistants who played his collegiate ball for the Panthers. Originally a walk on, he earned a full scholarship and was named co-Defensive Player of the Year in the Gateway Conference in 1985. He received his bachelor's degree in 1987. He's a certified strength and conditioning specialist and has handled those responsibilities for both the football and men's basketball programs. Farley moved directly into a graduate assistant's position with the Panthers before being named a fulltime aide. As an undergraduate, he twice was named honorable mention all-American and CoSIDA (College Sports Information Directors of America) Academic All-American. He also received the UNI Purple and Old Gold Award for the most visible senior athlete. He's a native of Waukon, IA. Farley has coached 17 allconference selections, including the last four years'



A native of Waterloo, IA, **Robert Kincaid** joined the athletic staff in 1983, serving as academic advisor on a part-time basis. A graduate of East Waterloo High School, he received his undergraduate degree from Adams State in 1966 in physical education and a minor in business administration. He spent four years at Northern Colorado as an assistant basketball coach and assistant dean of students while working on his masters in student personnel and administration. He currently is a member of the Student-Athlete Substance Abuse program at UNI and has served the last few years as chairman of the Tri-County Headstart Program.

"At UNI, (student-athletes) receive a truly distinctive education. There are more than 120 majors...At UNI, everyone, including administrators, professors and coaches, are more than willing to help the student-athlete achieve the goals of a sound education and a positive college experience."

### THE ASSISTANTS

conference Defensive Player of the Year, William Freeney and Andre Allen; and all-Americans, Freeney and Bryce Paup, currently active with the Buffalo Bills; and Allen.



Wes, Rochelle, Wes Jr. & Torrey

# WES ANDERSON Wide Receivers

Wes Anderson also received his degree from UNI, in 1990, after serving as a volunteer assistant. Anderson played for the Panthers as a receiver and return specialist from 1986-88 after transferring from Wichita State. He was a two-time all-conference selection. A native of Wichita, he also played basketball and ran track in high school. He's a graduate of Wichita's East High School. In his short coaching career, Anderson has coached 10 all-conference selections and three all-Americans.



Val & Todd Eagen

TODD EAGEN
Defensive End

Todd played defensive end for the Panthers from 1986-90. He was a second-team all-conference pick his senior year. He is in his fifth year as an assistant, helping with the tight ends.

He also has assisted in the past with the defensive line. Tight end Matt Harken received first team all-conference honors and was named honorable mention all-American by the Sports Network and Football Gazette last year under Eagen's direction.



RICHARD
"DICK"
MOSELEY
Defensive Secondary

Former Green Bay Packer outside linebacker coach Dick Moseley was hired three years ago. Moseley had been on

staff with the Packers since 1988, after previously coaching the Buffalo Bills' defensive backs from 1985-87. He also coached two years in the USFL — 1983 with the New Jersey Generals and 1984 with the Pittsburgh Maulers. Prior to joining the pro ranks, he spent 13 years at the collegiate level and nine years in the high school ranks. He coached the secondary at Colorado from 1979-81, was the secondary coach and defensive coordinator at Minnesota from 1972-78, coached at Wichita State in 1971, and his first collegiate job was with his alma mater, Eastern Michigan, from 1968-70. Moseley originally pursued a professional baseball career after graduating from Eastern Michigan in 1956. He spent two years in the Dodger organization, which saw him reach the Class A level at Elmira, NY. While coaching at EMU, his secondary led the nation in pass interceptions with 29 his first year. At Minnesota, his Gopher defense set a record for takeaways in 1973 with 38 and later established a Big Ten mark by not permitting any touchdown passes during the 1975 season. A native of Detroit, Moseley, 59, received his master's degree from Michigan in 1962. Ten of his UNI players have received all-conference honors, and he has coached three all-Americans.



The person charged with making sure the Northern lowa football and men's basketball office runs smoothly is secretary **Caroline Thomsen**.



TERRY NOONAN Head Trainer

Noonan was named athletic trainer 10 years ago after serving as interim head trainer for one year. Prior to that, he had served as assistant trainer since

1983. From 1979-81, he was a graduate assistant at UNI and then spent the next two years as a physical fitness instructor at Hawkeye Community College in Waterloo. From 1981-83, he also served as head trainer for Columbus High School in Waterloo. He is a nationally certified athletic trainer and has served as an examiner for the NATA Certification test.




STEVE NURSE Equipment Manager

Steve, brother of former UNI basketball guard Nick Nurse, was named Equipment Manager in August of 1993, replacing Dick Timmerman who took a

similar post at the University of Iowa. At the time of his UNI appointment, Nurse had been an assistant manager at Menards Hardware Store in Omaha, NE, since February of 1993. Prior to that, he had been an assistant manager for Eby's Athletic Co. in Council Bluffs, IA, and was a store manager for Pro Sports in Fairfield. No stranger to UNI, he was a Panther assistant equipment manager from 1984-88. He received his bachelor's degree in community recreation from UNI in 1988. He is a member of the Athletic Equipment Managers Assoc., received the Iowa Bar Association's Citizenship Award and has been a counselor at UNI's boys' basketball camps.



# THE 1995 PLAYERS



# 1 0 100° ANNIVERSARY

### HAMMOND

### BY DARIN LEACH

After competing in the shadows of some of the best linebackers to ever play at Northern Iowa, like Andre Allen, William Freeney, Bryce Paup and Mark Farley, senior outside linebacker Kevin Hammond is ready to establish himself as a leader on the 1995 team.

Hammond moved with his family to Burnsville, MN, from Seattle, WA, when he was 10 years old. Football didn't really interest him as a kid growing up.

"When I was younger, around 10 and 11, I wanted to play the running back-type position, but because of my size, they wanted to put me on the line," Hammond said. "I told my friends that they could keep football. Also, a lot of my friends at that time weren't playing football, so it just wasn't a big thing in my life."

In fact, football didn't become a part of Hammond's life until his junior year in high school, when his father urged him to go out for the team.

"If it wasn't for my dad, I wouldn't be playing football," Hammond said. "It turned out for the better, because I was able to get a scholarship and come to college."

In high school, Hammond's favorite sport was wrestling.

"A lot of high school coaches thought I would be a better wrestler than football player in college. UNI even talked to me briefly about wrestling," Hammond said. "To be honest, football isn't my favorite sport because you have the injuries, fatigue and your bones are hurting. But there isn't anyting like winning. Nothing like being out there and helping the team win."

So what attracted Hammond to the UNI football program as a high school senior?

"I love the Dome. I think my ideal place would probably be an outdoor stadium, but because of the area we are in, the Dome is perfect," he said. "So that's the main reason I came here. Besides, we win."

Win the Panthers have. Hammond has been part of three conference championships in each of his three seasons and he's looking for a fourth this year, which would be UNI's sixth straight league title.


"I believe we have the best coaches in the conference," Hammond said. "All of our coaches at some point have had some interactions at the professional level. They know what they are doing and that's the reason for our success. In years past, we have often had small teams and have competed well against bigger teams such as lowa State and Wyoming."

Hammond, who was not redshirted as a freshman,

found the transition from high school football to the college game both physically and mentally challenging. Not only was he adjusting to the college level, he also was learning a new position. In high school, he played defensive end and was moved to outside linebacker as a freshman at UNI.

"It was weird for me at first. I only had three calls in high school — 40 rush, 40 base and eagle," Hammond said. "When I got here, I was having to drop back into pass

coverage and give my defensive end different stunts to run. I also had to adjust to the different formations and offenses. One of the reasons I couldn't play more my freshman year was because I didn't understand the system. I believe I had just as much athletic talent as



yanne up

"The first couple of games will be shaky, but with game experience, they (younger players) should get better and better each game," Hammond said.

Hammond doesn't have to lead the team in tackles or grab all the headlines, however.

"I just want to have a respectable defense," he said.

Hammond, a strong outside linebacker, doesn't see himself changing to the open side for his final season.

"I think I'm going to stay on the tight end side, because if you can't hold down the tight end side, then your defense is nothing," Hammond said. "When I play up against the tight end, I can often keep the line at the line of scrimmage and allow other people to make the tackles."

Hammond doesn't feel it is necessary to be in on every stop. He will concentrate on helping other players get involved in the defense.

"I want to set myself up to make tackles, but I also want to help other guys get confidence and help them make tackles," Hammond said. "Most of the time you will see me on the strong side, but every now and then as a changeup, I'll go to the open side. It's going to be hard, but I believe we will work through it. The coaching staff will put different schemes together to put me in position to make plays."

With a strong senior season, Hammond's future could include football, but if it doesn't, he knows the decision to attend college was the best move he ever made.

"My academics are on schedule, but I still don't know what I want to actually pursue yet," he said. "I figure if I leave here with a degree, I'll be in better shape than most of the other guys who didn't go to college at all."

### TOP RETURNING TACKLER

anyone who was starting."

It was his athletic ability and aggressive play on the field which has earned Hammond the playing time the past three seasons.

"I'm more of a physical person — I like hitting," Hammond said. "I'm so used to bumping up with guys. I was real aggressive as a freshman and I have been able to put that towards football."

Hammond sports an unusual number on his jersey.

"I originally wanted to be number 22. That was my high school number, but (Jason) McCleary had it," he said. "When I got here as a freshman, they gave me number 45, which wasn't a bad number. I just noticed a lot of guys who were linebackers at Texas A&M and Miami had single-digit numbers and that influenced me to get number three."

This season will be a challenge for not only Hammond, but also the defensive coaches and the players. With the loss of many key players, talented but younger players will be filling in along side Hammond.

"I'm going to have to step up and make a lot more plays," Hammond said. "Our offense is going to have to take control, where in years past it was the defense that always helped the offense. Now it is going to be the other way around. I'm going to have to step my game up and help the other guys around me pick their

### BY MIKE MICHAELSON,

**UNI Sports Information Student Assistant** 

Imagine yourself in this situation. You're in the opposing defensive backfield and you need a stop on the next play. The ball is snapped — it's a pass. You rush to tackle the receiver and realize you've got a 6-6, 260-pound tight end coming straight at you. You have only seconds to run the other way, or pray that someone else gets to him first.

Now you know how it feels to play against Matt Harken.

As an all-conference and all-state performer just down the road from Cedar Falls at Waverly-Shell Rock High School in both football and basketball, and now a college football standout, Harken may be considered by some to be a "hometown hero".

"I wouldn't go that far," Harken responded. "I played down here in high school, so people know who I am. The biggest thing I noticed when I go home is that people who never cared about UNI football are big fans now."

Considering his past successes at the high school level, it's easy to understand why Harken found it difficult to come into a program like UNI's and sit on the bench his first year. "It was hard to be a scrub for the first time in my life," he said. "In high school, you're the best, the team stud. Here, everyone is the best. You have to do the little things."

Every player's college career has to start somewhere, however. Harken's road to success began in the hot, humid climate of Louisiana, against I-AA power McNeese State.

"The game started at 7 p.m. and it was still 95 degees," he recalled. "My parents drove all the way down to watch me. I was very excited, but I've never been one to get real jittery. When they snapped the ball, and I was able to handle the guy across from me, I knew I'd be all right. Football is a team game — you can't worry about your own emotions at the time."

A senior now, Harken has made quite an impact in the two years since he broke into the starting line up. His sophomore year, he started all 12 games, filling in for Mike Anderson who was slowed by injuries. He went on to become the team's fourth-leading receiver with 24 catches for 308 yards and one touchdown.

"Matt came into an ideal situation," stated tight ends coach Todd Eagen. "He's a great possession receiver. He's got a good concept of defensive coverages, and he gets open. He's a huge target, which helps the quarterbacks. He's also one of our best blockers. Matt's the whole package at his position."

The fact that he's a huge target is pretty obvious, but he didn't always have the mass to match the height. His freshman year, Harken weighed in at 215 pounds, a far cry from his current bulk of 260. I was so surprised by this myself, I asked him if it was an error in his file.

"Nope, it's not a typo," he assured me. "I've really put on 50 pounds since I've been here. I never lifted a weight in high school. I relied on pure athleticism to get the job done. My redshirt year, I realized athleticism wouldn't be enough."

"Matt's size increase came about because of his work ethic and Coach (Mark) Farley's weight program," stated Eagen. "He's one of the people who's done a super job in the weight room. He had the natural growth potential, and just added to it."

Harken's added size hasn't hurt his speed and



# HONORABLE MENTION ALL-AMERICAN

quickness, however, as Eagen is quick to point out.

"For a guy 260-270, he's not bad when it comes to quickness. He runs a 4.9 40-yard dash, which is pretty decent. He's not slow by any means."

A huge target with good speed, what more could you ask for. Good hands? Well, he has those, too.

"I've played tight end since I was in seventh grade.

That's where I was meant to be. My ability to catch the ball is what's kept me from having to play offensive tackle,"

Harken explained.

Aside from helping the Panthers on the field, he also helped make Eagen's transition from the defensive side of the ball to the offensive side easier.

"When Matt first came in, I was coaching the defensive line. When I moved over, I guess he inherited me. Matt's a very coachable kid, and I kind of grew with him. As a former defensive lineman, I was unfamiliar with the tight end position. He helped me as much as I've helped him. He's the kind of kid you love working with," Eagen said.

"Matt's a quiet leader, not the rah-rah type," Eagen added. "He leads by example, through his work ethic and constant improvement."

Despite his football prowess, Harken almost ended up somewhere else — playing basketball.

"I loved basketball in high school. Morningside offered me a scholarship to play basketball there, and I took a visit to Colorado State. In the end, I decided to stick around home. Coach (Terry) Allen was really up front with me. He said he wanted me to play for him, offered me a full ride, and asked if I had any questions. I liked his up-front attitude.

"Besides," he added, "the opportunities for a six-foot, seven-inch center in college aren't that good. I thought I'd have a better chance in football. I just love to compete, it doesn't matter what sport."

Harken not only competes on the playing field, he does so in the classroom, as well. It's a trait he attributes to his participation in football.

"Football really teaches you how to structure your time. It's also added competitiveness to my life, especially in academics. I get upset if I get a bad test grade or something like that, so I bear down harder on my studies. I think I've gained a competitive edge."

What does Matt Harken do when he's not snagging passes or cramming for exams? He plays sports, what else?

"I don't have a hobby like woodworking or something like that. I'm a physical education major, so I like to do things associated with sports. I like to bike, golf, play basketball and softball, anything that involves physical activity."

It's no secret that the Panthers have lost some key players on defense — all-American linebacker Andre Allen, for example. Harken doesn't think this will have any adverse effects, though, provided the younger guys step up.

"I expect good things from this team. We've had great athletes on defense since I've been here. The defensive guys are really playing hard now. They all come from winning programs, and a great winner is a great winner, no matter what. There are lots of starters back on offense, too. We've got a great staff, and they give us the opportunity to win every game. It may take some time for people to step up, but once they do, we'll be alright."

Eagen agreed that it may take some time for the defense to get past its inexperience.

"There could be more pressure on the offense," he stated. "It's kind of a reverse role this year. Before, the defense had to carry us the first three or four games. This year, we may have to put all kinds of points on the board, especially in the first two games or so."

In a career full of highlights, it should have been tough for Harken to pick just one. With no hesitation, though, Harken thought back to the moments right after the Panthers' 28-14 victory at lowa State's Cyclone Stadium.

"My most memorable moment in my football career was after the lowa State game last fall. I had my dad in one arm and my mom in the other, both telling me how proud they were of me. It was a very touching moment for me."

In addition, Harken named his father as the person he most readily looks up to.

"My dad is my hero. Growing up, you don't realize what you've got at home. Without him, I wouldn't be here today. He worked his butt off to give me the opportunities I've had. I respect him for that."

After graduation, Harken said he'd like to stay in the UNI football program as a graduate assistant, and maybe coach some day.

"I'd like to stay in the program, the way Coach Allen and Eagen did. I've coached high school basketball for the past couple of years, so high school coaching is an option. I'm really not sure yet, but I know I'd like to stick around here. UNI has an excellent program."

Eagen doesn't think Harken should shut the door on the possibility of playing professional football, though.

"Matt can take this thing as far as he wants. I think he could make a career out of this. He's gifted with size, great hands, and a blue collar work ethic. But, if he decides to come back, he'd make an excellent coach. He's a top quality kid."

### BY DARIN LEACH

Last year was a season to forget for Northern Iowa's Jeff Stovall. After bursting onto the scene as a freshman and gaining 1,191 yards, a broken arm slowed him down in 1994. His injury, which he suffered in the third game of the season, caused him to miss only one game, but it limited him to only 823 yards.

"It was the first time I had to miss games because of an injury," Stovall said. "It didn't feel too good to see everybody else having fun. I was standing on the sidelines with a broken arm. It wasn't any fun at all. It kind of messed up my whole year."

Stovall's football career began in the fifth grade, but lasted only a year until he picked up the game again as a sophomore in high school.

"The first time I started playing football was in the fifth grade," he said. "I was playing on the offensive line and I didn't like that, so the following year I didn't play. I didn't play again until I was a sophomore in high school.

"I was put on the offensive line because I was a bigger kid. There was a certain weight for each position and I didn't want to play on the offensive line. That isn't the fun part of the game to me."

Stovall didn't see much action in that sophomore year.

"As a sophomore, I played fullback and strong safety," he said. "I didn't get a lot of playing time because I was on the varsity team in Gary, IN, and the competition was pretty tough. I moved to Beloit (WI) my junior year. I played fullback there and everything started to click right away."

During his junior year, Stovall blossomed into a highly recruited football player. UNI, however, didn't show an interest in him until late in his senior year.

"UNI started recruiting me in the beginning of January of my senior season, when other schools were sending me letters when I was a junior," he said. "UNI was basically waiting to see what was going to happen, because I was one of those students having trouble with the ACT. They knew Division I schools would start falling off me because my grades weren't up to par. UNI got me because I passed the test the last time I took it."

Stovall came to UNI with the intentions of playing cornerback.

"When I came in (as a freshman), I weighed 180 pounds and was 5-10. I was pretty fast," he said. "I told the coaches I wanted to play cornerback or I didn't want to come here. So they agreed to let me play that position."

After a redshirt season, it became apparent Stovall would be better suited for a running back in the Panther system.

"When I got redshirted, I gained 20 pounds and went up to 200 pounds. They (coaches) like their cornerbacks to be around 170 or 180. The decision was for me to play where I could play soon and that was the running back position."



### TOP RETURNING RUSHER

Not going to a Division I-A school did not upset Stovall.

"Competition here is a lot harder than high school, but I wouldn't say it is much different than a Division I-A school," he said. "The only thing different is size, and size is not a big factor on turf. On turf, the big factor is speed. We played Wyoming my redshirt freshman year and they only beat us by three points, so basically they couldn't stop us from scoring, either."

This year, Stovall and the rest of the Panthers will get a chance at another Division I-A school with Iowa the second game on the schedule.

"It could be just another game (lowa), but I would consider it a big game because I don't want to go into there unprepared and get blown out," Stovall said. "That would be kind of embarrasing. The key to a good year is to win that first game at Stephen F. Austin. Then we go to lowa. We would hate to take two 'Ls' in a row."

In this, his junior season, Stovall will be looked upon as a leader.

"It's kind of hard making the adjustment from being a player to being a leader," he said. "Last year, I was looking up to people like Brett O'Donnell and Andre Allen—they were leaders. But now it's my turn to be a leader and I'm going to take up that role and do it the best that I can. I don't have any goals for the season. I'm just going to try to lead by example on the field, just take what comes to me and hope it's a lot."

Stovall and the rest of the Panther offense will be guided by their third quarterback in three years. Even

though Stovall's main duties are to run with the ball, making the adjustment to another quarterback will be challenging.

"It bothers me a little bit because once you get used to taking the ball from one quarterback, now you have to adjust your steps and take it from another person," he said. "The quarterback can't adjust his steps, you have to play around his because he is the leader."

The open communication with the players and coaches has made Stovall's experience at UNI an enjoyable one.

"The coaches are good guys to be around," he said. "They communicate with you well, especially the running back coach (Bill Salmon). I really admire him. I look to him as being my leader. I like the way he communicates with me.

"It's like a family atmosphere here at UNI. We all stick together and it's all a lot of fun."

Stovall enjoys the game of football but has a good perspective on where football stands in his life.

"Football is something I call entertainment," he said.
"It's real fun and it's just a game. My life right now is
being a college student. I'm getting ready to get out of
here and face the real world. I don't want to be
dependent, I want to be independent. Right now, I'm kind
of dependent."

This season looks to be an exciting one for Stovall and the rest of the Panther running backs. When Stovall was injuried last year, Marvin Sims stepped up and filled in admirably. Also look for James Porter to challenge for carries and playing time.

"It's coming to my junior year and it's the main year to explode," Stovall said.

### BY MIKE MICHAELSON,

**UNI Sports Information Student Assistant** 

A few years ago, Northern lowa receivers Coach Wes Anderson was skimming through the Des Moines Register (the sports page, of course) when something caught his eye.

"I saw this article about a kid from Cedar Rapids (IA) Washington (High School)," Anderson recalls. "He was the conference MVP, had great stats and all, so I got hold of one of his game films. This guy made plays that the normal high school athlete couldn't."

The inspiration for Anderson's excitement was none other than current UNI flanker Dedric Ward. In his first two seasons, the 5-10 junior has posted numbers that already have earned him comparisons with another Panther great, all-American flanker/return specialist Kenny Shedd.

Comparisons like these can be a double edged sword, however. Luckily, Ward has managed to keep things in perspective.

"It's great when someone can compare you to a player like Kenny," he said. "I really look up to him and the things he did. But I try to do my own things — do them better than he did."

Anderson also feels that Ward must be his own player.

"I hope they'll quit doing that (comparing). He came in right after Kenny left. Right away, he was labeled the kid who would fill Kenny's shoes," Anderson explained.

Anderson is quick to point out that both players have distinct styles, each effective in their own way.

"You have to realize that they're two different players. Kenny had the great speed, quickness and leaping ability, but his routes weren't as polished as Dedric's. Dedric has the great hands and precise routes that Kenny lacked. He's also got great speed and the ability to make big plays. He's the most 'complete' receiver I've ever had here," Anderson said.

All this attention may have overwhelmed other young stars, causing them to develop egos the size of the UNI-

Dome. Ward, however, realizes that there are good and bad aspects of football stardom.

"It's both positive and negative," he said of his notoriety. "It's negative in that people stereotype you as a jock, but it's good that we're doing something positive for the school. We're not on the street doing drugs or something like that."

Contrary to what people might expect, football isn't Ward's first love. Coming out of high school, he had his sights set on the court, not the field.

"My senior year, I wanted to play college basketball," he said. "It's my favorite sport, but Coach Anderson told me I'd have a better chance to play football, that I'd have more opportunities."

When he finally decided on a collegiate football career, Ward found out that the skills learned for the high school game wouldn't do at this level.

"The biggest difference between college football and high school football is that everyone's a lot faster here. Their techniques are a lot better, too. You learn the fundamentals in high school, and perfect them in college. I had to adjust on the run because I played a lot as a

# HONORABLE MENTION ALL-AMERICAN

freshman. The veteran players helped me out, and Coach Anderson taught me how to read defenses better," he stated.

In the beginning, Ward's future potential is what got him recruited. He wasn't expected to be an impact player so soon, but then again, how many freshmen are?

"You never expect a freshman to have the impact Dedric had, especially at our level," stated Anderson. "As a smaller school, we don't always get the blue chip players. When he reported to spring camp, I knew right away he'd have an impact. After the first few drills, I

could tell he had that talent and ability."

For the third straight season, Ward will have to work with a different quarterback. This may present a problem for some receivers, but he is optimistic.

"I had a great time with (Kurt) Warner. It was different adjusting to (Brett) O'Donnell last year, and now Chris Berg. We'll work out a lot over the summer. Once we get our timing down, we'll be alright," he said.

Anderson doesn't foresee any problems, either.

"There should be no affect. His job is to make the quarterback better. You always have to adjust to the signal caller," Anderson said. "He's been able to make adjustments in the past, and should continue to in the future."

Along with a different quarterback comes a young defense, as many key players have been lost to graduation. For the first time in several years, the Panthers on the other side of the ball will be relatively inexperienced. This shouldn't have any adverse effects on the team, according to Ward, provided the guys are able to step up.

"Our defense carried us in most of our victories the last couple of years. These guys are very inexperienced, but they're also very talented. The offense might feel pressure to produce, but I think the defense will be alright after the first couple of games," Ward said.

When he's not on the field running deep posts and 10-yard curls, Ward makes time for his hobbies and the important people in his life.

"I like to collect hats and sports cards and hang out with my friends and family whenever I can," he said. "My parents are a big influence on me. They support me and attend almost every game I play."

Ward feels football has helped him develop as a person as much as it has helped him as an athlete.

"It's allowed me to meet lots of people," he said.
"The guys on the team really stick together — the
veterans are leaders in the community. I'd like to follow
in their footsteps.."

A psychology major, Ward plans on attending graduate school in pursuit of a doctorate degree — if the pros don't come calling first, of course.

"Pro football is an option that I'm not closing the door on," he stated. "But it takes lots of hard work to reach that level. I need an education first, so I have something to fall back on."


Anderson also is realistic about Ward's future, pointing out that he shouldn't count on a pro career.

"Size could be a factor," he said. "He's got great speed, etc.., but at that level, size becomes much more important. Remember, he's still got a lot of time left here. If I were a pro scout, though, I'd draft him.

"Dedric deserves lots of credit," Anderson added.

"He's worked on some of his weaknesses, he's bulked up, and has improved his intelligence and attitude towards the game. Lots of players don't do that. Dedric is still improving his natural ability."

Still improving, huh? That's a scary thought.





### **60 ANDREW ALLEN**

Center

6-3, 245, Jr.

Oswego, IL (Oswego/College of DuPage)

Junior College: Transfer from College of DuPage. Participated in spring drills. Listed no. 2 at center heading into the fall. Second team all-conference at DuPage. High School: Graduate of Oswego High School. All-state in 1992, the year his team was 4A state champion. Personal: Born Jan. 23, 1975. Son of Ken and Jan Allen. Majoring in



education.


### 97 T.C. BARNEY

Nose Tackle 2L

6-2, 262, Jr.

Cedar Falls, IA (Northern University)

Barney at UNI: Listed as no. 2 behind Brian Moretz at nose tackle heading into the fall. Team's 14th-leading tackler last year with 35 total, 19 solos. Three sacks for 28 yards. Season-high five tackles in three games. Played in all 12 games. Played in 11 games in 1993, recording 22 tackles, including 13 solos. Also had two tackles for loss.



Defense	Solos	Assts	Int	Sacks	FF	PD
1993	13	9	0	0	0	0
1994	19	16	0	3	0	0

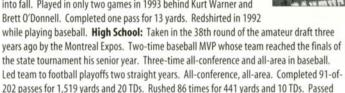
### 14 STEVEN BEARD

Quarterback 2L

6-1, 193, Jr.

Woodstock, IL (Woodstock)

Beard at UNI: Pitched for UNI's baseball team the past three springs. Played against only Southern Illinois last year, completing two passes for 22 yards. Listed no. 2 at guarterback behind Chris Berg heading into fall. Played in only two games in 1993 behind Kurt Warner and



for 1,405 yards and 14 TDs his junior year. Personal: Born Jan. 26, 1974. Son of Charles and Pat Beard. Majoring in physical education.

Passing	Att	Comp	Pct.	Yds.	Int	TD	LG
1993	1	1	1.000	13	0	0	13
1994	2	2	1.000	22	0	0	16

### **96 RYAN BEHR**

Defensive End 3L

6-4, 274, Sr.

Mason City, IA (Newman)

Behr at UNI: Expected to start at right end this fall. Started all 12 games last year, compiling 48 total tackles, including 28 solos. Had two sacks for nine yards, one tackle for loss and one fumble recovery.



American nominee. Wrestling captain. Personal: Born Oct. 5, 1972. Majoring in

state defensive lineman at Newman High School. Two-time all-conference and Parade All-

communications/marketing.

Defense	Solos	Assts	Int	Sacks	FR	BK
1992	3	1	0	1	0	0
1993	16	20	0	3	0	0
1994	28	20	0	2	1	0

### 11 CHRIS BERG

Quarterback 1L

6-2, 193, Sr.

Fargo, ND (South/Stanford)

Berg at UNI: Played behind Brett O'Donnell after transferring from Stanford in January. Expected to start this fall. Played in five games last year, completing eight-of-19 passes with two interceptions for 86 yards. Stanford: Third on the depth chart in 1993 and team's holder on field goals and PATs. Received some playing time in 1992 against

Washington State and Washington. Redshirted in 1991. High School: Named 1990 Gatorade Player of the Year in North Dakota. USA Today's State Player of the Year following his senior year. All-Midlands pick by Tom Lemming's Report. Completed 106-of-180 passes for 1,875 yards and 19 TDs in 1990 while leading team to second straight state championship. Two-time first-team all-stater. First-team all-conference in 1989 and '90. As junior, completed 111-of-170 passes for 1,618 yards and 15 TDs. Also participated in baseball, playing shortstop, in 1988 and '89, hockey in 1989 and '90 and ran track all four years, Personal: Born March 27, 1973. Son of Mike and Karen Berg, Majoring in psychology. Enjoys collecting cards.

Passing			Pct.	Yds	Int	TD	LG	HG
1994	19	8	.421	86	2	0	15	40


### 71 BRIAN BILLICK

**Defensive End** 

6-3, 234, Fr.

Paullina, IA (South O'Brien)

Billick at UNI: Redshirted in 1994. High School: Graduate of South O'Brien High School. Earned two letters in football, three in basketball and four in track. First-team all-conference tackle, team co-captain and defensive MVP. Iowa Shrine Bowl invitee. Personal: Born Oct. 21, 1975. Son of Bruce and Sheila Billick. Majoring in environmental



### 1 MAURICE BLUE

**Outside Linebacker** 

6-0, 198, Fr.

Cedar Rapids, IA (Washington)

Blue at UNI: Redshirted in 1994. High School: Graduate of Washington High School. Earned two letters in football and three in track. Played in the state football playoffs his senior year, ran in the state track meet and played in the Iowa Shrine Bowl in 1994. First-

team all-Missouri Valley Conference, all-state and all-Metro. Personal: Born May 20, 1975. Son of Dennis and Christine Curtis.

### **72 DAN BOWER**

Offensive Tackle 3L

6-4, 248, Sr.

Sigourney, IA (Sigourney)

Bower at UNI: Bob Griese's preseason all-Gateway pick. Listed as the no. 1 left tackle heading into the 1995 preseason. 1994 first-team allconference. Two-year starter. In 1992, started the last couple of games at left guard due to the injury to Jason Reading. Redshirted in '91. Moved from the defensive line. High School: Three-time all-

conference, all-stater. Earned letters in football, basketball, wrestling and track. Selected for '91 Shrine Game. Personal: Born Aug. 16, 1972. Majoring in business.





### 93 CORY BURKLE

**Defensive End 2L** 

6-5, 244, Jr.

Dyersville, IA (Beckman)

Burkle at UNI: Started 10-of-12 games last year. Team's 11th leading tackler with 51 total, including 39 solos. Tied for the team lead with seven tackles for loss. Also had three forced fumbles, one fumble recovery, one blocked kick and three deflections. Season-high nine tackles versus Southwest Missouri State. Started one game in



1993 but backed up Tony Monroe most of the year at left end. Recorded nine total tackles, including three solos. Also had one deflection. Redshirted in 1992. High School: Earned two letters each in baseball, basketball and football. All-area, all-state and all-conference in basketball, all-conference and all-state in football. Personal: Born Sept. 17, 1973. Son of Shirley Piro and Ron Burkle. Majoring in marketing management.

Defense	Solos	Assts	Int	Sacks	FF	BK
1993	3	6	0	0	0	0
1994	39	12	0	0	3	1

### **80 DELOND BUSH**

Split End 2L

5-9, 172, Sr.

Chicago, IL (Lane Tech)

Bush at UNI: Listed as a backup to Jake Kothe heading into the fall. Saw more action last year with the injury to Kothe in the ninth game of the year. Caught five passes for 58 yards. Season-high three catches for 41 yards against Eastern Washington. Played primarily on special teams the previous two years. Caught three passes for 32



yards in 1993. Redshirted in '91. High School: All-conference, all-Public League. Set single-season school record for most interceptions and total punt return yards. Earned two letters in football and track. **Personal:** Born May 26, 1973. Son of Christopher and Carolyn Bush. Majoring in industrial technology.

Receiving	No.	Yds.	Avg.	TD	LG
1992	0	0	0	0	0
1993	3	32	10.7	0	13
1994	5	58	11.6	0	16

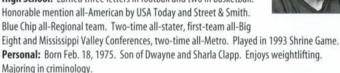
### 70 CHRIS CLAPP

Offensive Tackle 1L

6-3, 232, So.

Cedar Falls, IA (Cedar Falls)

Clapp at UNI: Played primarily behind Andy Pattee last year. Listed as the starter at right tackle heading into the fall. Redshirted in 1993. High School: Earned three letters in football and two in basketball. Honorable mention all-American by USA Today and Street & Smith. Blue Chip all-Regional team. Two-time all-stater, first-team all-Big



### 73 BRIAN DAVISON

**Defensive End** 

6-3, 228, So.

Braddyville, IA (South Page Community)

Davison at UNI: Saw limited action last year with no tackles. High School: Graduate of South Page Community High School. Earned four letters in basketball, three in football and two in track. 1992 firstteam all-state, 2nd team INA, Nonpareil All-Southwest Iowa first team as a senior. Shrine Bowl participant. Personal: Born July 2, 1974. Son of Gary and Phyllis Davison. Majoring in criminal justice.



### 33 TROY DOOLEY

Halfback 1L

6-2, 230, Sr.

Half Moon Bay, CA (Serra High School/UCLA)

Dooley at UNI: Transferred from UCLA just before the season began last year. Played primarily as a blocking back while learning the system, carrying the ball only five times for 24 yards, all against Southern Illinois. Listed as the starting halfback heading into the fall. Also attended the College of San Mateo, where he caught 30 passes.



High School: Graduate of Serra High School. All-league, all-county, team MVP, captain, all-star game MVP, all-time leading rusher with 2,556 career vards, second-team all-state. Personal: Born Feb. 28, 1972. Son of John and Lorraine Dooley. Majoring in General Studies.

Rushing	Att	Yds	Avg	TD	LG	HG
1994	5	24	4.8	0	9	24

### **8 MARCUS EASTER**

Free Safety 1L

6-0, 176, Jr.

Davenport, IA (North)

Easter at UNI: Listed as the no. 1 free safety heading into the fall. Played in all 12 games last year, recording nine tackles, including seven solos. Redshirted in 1992. Has played primarily on special teams the last two years. Moved from offense. High School: Earned letters in both football and basketball. Two-time honorable mention

all-conference receiver, first team all-state defense his senior year. Personal: Born March 4, 1974. Son of Sandra Easter. Majoring in business finance.

Defense	Solos	Assts	Int	Sacks	FF	PD
1994	7	2	0	0	0	0

### 26 DEREK FULTON

Outside Linebacker 1L

6-1, 190, Sr.

Cedar Rapids, IA (Washington/Iowa)

Fulton at UNI: Listed as a backup to Tim Miller at left outside linebacker heading into the fall. Saw limited action last year after transferring from lowa, recording four total tackles and one forced fumble. Season-high two tackles against Southern Illinois. High

School: Graduate of Washington. Lettered twice in football and once each in football, track and basketball. Second-team all-conference quarterback, first-team all-conference punter. Passed for over 2,000 yards combined in his junior and senior years. Personal: Born Dec. 31, 1972. Son of Dennis and Connie Fulton. Majoring in General

Defense	Solos	Assts	Int	Sacks	FF	PD
1994	4	0	0	0	1	0

### 34 LANCE HALL

**Fullback** 

5-9, 170, Fr.

Algona, IA (Bishop Garrigan)

Hall at UNI: Redshirted in 1994. High School: Graduate of Bishop Garrigan High School. Earned four letters each in football and track. First team all-area, all-district, two-year all-stater, 1993 Blue Chip Illustrated All-America nominee, offensive player of year, 1993 High

School Bench Press champion with a state-record 310 pounds. School-record 2,900 career rushing yards, single-game rushing record of 315 yards, career TD record of 42, single-game TD record of five. Rushed for over 200 yards in four games his senior year. Set the school record of 10.8 in the 100-meter dash. Longest punt in a game of 78 yards. Shrine Game participant. Personal: Born Jan. 10, 1976. Son of Bill and Sandy Hall. Brother Chad is a professional fisherman, a two-time national walleye champion. Nicknamed "runner".






### **3 KEVIN HAMMOND**

Outside Linebacker 3L

6-2, 215, Sr.

Eagan, MN (Burnsville)

Hammond at UNI: Bob Griese's preseason all-Gateway pick, 1995 cocaptain. Listed as the starter at right outside linebacker. Started all 12 games in 1994. Honorable mention all-conference. Team's top returning tackler, fifth overall last year, after recording 60 solo and 25 assisted tackles. Second-high on the team with eight sacks for 55 yards



and had three tackles for loss of 21 yards. Also contributed one fumble recovery. Season-high 12 tackles versus lowa State. Team's fifth-leading tackler after starting all 12 games in 1993. Credited with 92 total tackles, including 47 solos. Had a season-high 15 tackles against Indiana State. Had four sacks, two fumble recoveries and two deflections. Played in all 14 games as a freshman. Credited with 11 solo tackles, 14 total. Had a season-high seven tackles versus Western Kentucky. High School: All-conference, all-metro and all-state in football, all-conference in wrestling. Earned three letters each in football and wrestling. Football team won state title in 1991. Personal: Born March 19, 1974. Son of Willie Hammond. Majoring in business.

Defense	Solos	Assts	Int	Sacks	FR	BK
1992	11	3	0	0	0	0
1993	47	45	0	4	2	2
1994	60	25	0	8	1	0


### 32 JASON HAMROCK

A-Back 3L

6-1, 200, Sr.

Cedar Falls, IA (Cedar Falls)

Hamrock at UNI: Moved to the A-back position in the spring. Started five games at halfback last year, missing two games to injury. Team's fourth-leading rusher with 31 carries for 116 yards. Also caught two passes for 17 yards. Season-high 40 yards on eight carries against Iowa State. Played behind Javier Pena in 1993. Rushed for



177 yards, third-high on the team, and one TD on 41 carries. Had a season-high 79 yards against Moorhead State. Also caught three passes for 51 yards. Returned three kickoffs for a 27.0 average. Played a reserve role as a freshman, carrying the ball 17 times for 17 yards. but scoring three TDs. Also caught three passes for 55 yards. Returned two kickoffs for 15 yards. Rushed for 32 yards on five carries in the spring game. Redshirted in '91. High School: 1990 first-team all-stater, 1989 all-stater, 1988 MVP, two-year all-Metro, two-year all-conference, 1990 Drake Relays and state track participant. Rushed for 1,482 yards on 227 carries, scoring 23 times. Caught 25 passes for 290 yards, scoring four times. Returned 15 punts for 332 yards and 10 kickoffs for 290 yards. Cedar Falls' first back to rush for over 1,000 yards two years straight. Scored five TDs in state playoff game. Fifth-place finisher in state 100-meter dash. Broke or tied 20 school records. Personal: Born Oct. 13, 1972. Son of James and Carolyn Hamrock.

Rushing	Att	Yds	Avg	TD	LG	HG
1992	17	17	1.0	3	13	9
1993	41	177	4.3	1	12	79
1994	31	116	3.7	0	12	40
Receiving	No	Yds	Avg	TDs	LG	
1992	3	55	18.3	0	28	
1993	3	51	17.0	0	24	
1994	2	17	8.5	0	10	
Kickoff Returns	No	Yds	Avg	TDs	LG	
1992	2	15	7.5	0	11	
1993	3	81	27.0	0	40	


### **6 JOHN HARDEN**

Cornerback

5-10, 150, Fr.

Detroit, MI (Chadsev)

Harden at UNI: Redshirted in 1994. Listed as the starting right corner heading into the fall. High School: Graduate of Chadsey High School. All-city honorable mention and all-city in track. Personal: Born July 11, 1976. Son of Mayyadah Ali. Majoring in Industrial Technology.




### **81 MATT HARKEN**

Tight End 3L

6-6, 259, Sr.

Shell Rock, IA (Waverly-Shell Rock)

Harken at UNI: 1995 co-captain. Bob Griese's preseason all-Gat4eway pick. Starting tight end. Started all 12 games last year. Team's second-leading receiver with 33 catches for 373 yards and one TD. Season-high 62 yards on four catches versus Eastern Washington.



Honorable mention all-American by the Sports Network and Hansen's Football Gazette. First-team all-conference. Started all 12 games in 1993, filling in for projected starter Mike Anderson who was slowed by injuries. Team's fourth-leading receiver with 24 catches for 308 yards and one TD. Caught one pass for 11 yards as a freshman playing in a reserve role behind Chris Nuss and Mike Anderson. Redshirted in '91. High School: First-team allstater, all-conference. Also punted. Basketball all-stater. Also participated in baseball and track. **Personal:** Born Dec. 17, 1972. Son of Bill and Barb Harken. Majoring in accounting.

Receiving	No	Yds	Avg	TDs	LG
1992	1	11	11.0	0	11
1993	24	308	12.8	1	26
1994	33	373	11.3	1	34


# **43 GREG HAWTHORNE**

Tight End 1L

6-4, 247, So.

Marion, IA (Cedar Rapids Regis)

Hawthorne at UNI: Saw limited action last year, catching one pass for 16 yards versus Southern Illinois. High School: Graduate of Cedar Rapids Regis. Earned two letters each in basketball and football and one in baseball. First team all-Metro and all-state in football, first team all-Metro and second team all-state in basketball, first team academic all-



state in football. Caught 20 passes for 280 yards his senior year. Participated on two football state playoff teams and in two state basketball championships. Personal: Born Jan. 2, 1974. Son of Dan and Gail Hawthorne. Pre-med major.

Receiving	No	Yds	Avg	TDs	LG
1994	1	16	16.0	0	16

### 90 JAY HEIMSOTH

Inside Linebacker 1L

6-4, 229, So.

LeMars, IA (LeMars Community)



Heimsoth at UNI: Played primarily on special teams last year with no tackles recorded. Listed as the no. 1 left inside linebacker heading into the fall. High School: Graduate of LeMars Community High School. Earned three letters in football and one each in wrestling and track. Team was a 1992 state 3A qualifier. 1992 first team all-district

on offense and defense. Honorable mention all-state linebacker, team captain. Had singlegame high of 38 tackles, 229 in a season and 366 in a career, including 13 sacks. Personal: Born Apr. 4, 1974. Son of James and Rita Heimsoth.

### THE 1995



### PANTHERS

### **49 JEFF HELGESON**

### Free Safety 2L

5-11, 175, Sr.

Lake Mills, IA (Lake Mills)

Helgeson at UNI: Played backup to Jason McCleary last year, recording three tackles. Listed as a backup to Marcus Easter heading into the fall. Played in all 12 games as a sophomore, primarily on special teams. Had seven tackles, including one-for-loss. Played a reserve role in 1992. High School: Earned four letters each in



baseball, golf and wrestling and three in football. Football team participated in the state playoffs, and he played in the all-star baseball game and participated in the state wrestling tournament. All-conference and all-state in football and wrestling, all-conference in baseball. **Personal:** Born Aug. 14, 1972. Son of Bruce and Connie Helgeson. Nicknamed "Helgy". Majoring in management information systems.

Defense	Solos	Assts	Int	Sacks	FR	BK
1992	0	0	0	0	0	0
1993	4	3	0	0	0	0
1994	1	2	0	0	0	0


### 51 THOMAS HENRICKSEN

### Offensive Tackle

6-3, 248, Jr.

DeWitt, IA (Central)

Henricksen at UNI: Played sparingly behind Dan Bower at left tackle last year, where he is expected to play this year heading into the fall. Played behind John Herrin at left tackle in 1993. Redshirted in 1992. High School: Des Moines Register third-team all-state defensive line, Coaches Association honorable mention all-state. Earned three letters in football. Personal: Son of Pat Henricksen. Majoring in marketing.



### **89 TOM HUNTER**

### **Tight End**

6-3, 222, Fr.

Eagan, MN (Eagan)

**Hunter at UNI:** Redshirted in 1994. **High School:** Graduate of Eagan High School. Earned three letters each in football and baseball. All-conference, team MVP, academic all-stater. **Personal:** Born May 21, 1976. Son of Dennis and Jan Hunter. Majoring in chemistry.



### 92 MATT KELLEY

Defensive End 1L

6-3, 249, Jr.

Mesa, AZ (Westwood/Mesa CC)

**Kelley at UNI:** Played in all 12 games last year, recording five tackles. Saw most of his action behind Cory Burkle, where he is listed heading into the fall. **Junior College:** Second team all-conference. Still has two years of eligibility remaining because he played baseball and not football his freshman year. Runs a 4.8. **High School:** Earned three



letters each in football and baseball and four in wrestling. State wrestling champion at 189 pounds in 1991. All-stater in football. **Personal:** Born April 15, 1974. Son of Jim and Gaye Kelley. Majoring in general ed.

Defense	Solos	Assts	Int	Sacks	FF	PD
1994	1	4	0	0	0	0


### **82 JACOB KOTHE**

Split End 3L

6-01, 165, Sr.

Burnsville, MN (Burnsville)

**Kothe at UNI:** Started the first nine games at split end last year until injuring a knee and missing the rest of the season. Even at that, was named honorable mention all-conference. Expected to start at split end in '95. Caught 20 passes for 252 yard and one TD to finish as the team's fourth-leading receiver. Season-high seven catches for 72



yards against McNeese State. Also returned seven punts for 43 yards. Started all 12 games at flanker in 1993. Caught 21 passes for 260 yards. Also returned four punts for a 20.3 average. Played in all 14 games as a freshman, backing up Tim Mosley at split end. Caught seven passes for 155 yards and one TD. Redshirted in 1991. **High School:** Two-time all-conference and all-state honorable mention. Team won the state title his junior year.

Personal: Born Feb. 15, 1973. Son of Ken and Katie Kothe. Majoring in accounting.

No	Yds	Avg	TDs	LG
7	155	22.1	1	39
21	260	12.4	0	27
20	252	12.6	1	33
No	Yds	Avg	TDs	LG
0	0	0.0	0	0
4	81	20.3	0	51
7	43	6.1	0	11
	7 21 20 <b>No</b> 0	7 155 21 260 20 252 <b>No Yds</b> 0 0 4 81	7 155 22.1 21 260 12.4 20 252 12.6 <b>No Yds Avg</b> 0 0 0.0 4 81 20.3	7 155 22.1 1 21 260 12.4 0 20 252 12.6 1 No Yds Avg TDs 0 0 0.0 0 4 81 20.3 0

### **27 ANDY LAFOLLETTE**

### Flanker 1L

5-11, 165, Jr.

Winterset, IA (Winterset)

**LaFollette at UNI:** Caught one pass for 12 yards last year, seeing action primarily on special teams. Listed no. 2 behind Dedric Ward at flanker heading into the fall. Has seen limited action his first two years. **High School:** Graduate of Winterset High School. Earned four letters in track, three in baseball, two in football and one in basketball.



Participated in three state baseball playoffs, one football playoff and two state track meets. Two-time all-conference in football. **Personal:** Born Aug. 26, 1973. Son of Robert and Lynn LaFollette. Majoring in chemistry and hopes to attend graduate school in physical therapy.

Receiving	No	Yds	Avg	TD	LG
1994	1	12	12.0	0	12

# 98 JEREMY LINSENMEYER Defensive End 21.

6-5, 237, Jr.

Marshalltown, IA (Senior)

**Linsenmeyer at UNI:** Listed as the no. 2 end behind Ryan Behr heading into the fall. Played in all 12 games last year as a reserve. Recorded 12 tackles, including one sack. Started one game in 1993. Credited with 26 tackles, including nine solos. Had a season-high five



tackles against Western Illinois and Moorhead State. Redshirted in 1992. **High School:** Participated in both track and football. Track and football co-captain. Participated in the Drake Relays 4 x 800 and at the state meet. Two-time all-conference. **Personal:** Born Aug. 27, 1973. Son of Stan and Sandra Linsenmeyer. Majoring in corporate wellness.

Defense	Solos	Assts	Int	Sacks	FR	PD
1993	9	17	0	0	0	1
1994	8	4	0	1	0	0

### THE 1995



### PANTHERS

### 62 ERIC LYONS

Center 1L

6-1, 257, So.

Bettendorf, IA (Bettendorf)

Lyons at UNI: Played behind D.J. Mumma at center last year and is listed no. 1 heading into the fall. Redshirted in 1993. High School: Earned two letters each in football, basketball and track. Team was 1991 state football champion. All-conference, all-state, all-metro, academic all-conference and all-state. Received the Marine Corps Sports Leadership Award. Personal: Born June 2, 1973. Son of Russel and Anne Lyons. Majoring in biology. Enjoys golf and coaching soccer.



### 24 TERRANCE MALONE

Free Safety

6-0, 185, Fr.

Milwaukee, WI (John Marshall)

Malone at UNI: Redshirted in 1994. High School: Graduate of John Marshall High School. Also participated in basketball and track, earning 10 letters overall. Three-time all-conference, all-area as a senior. Participated in the state track meet, placing fifth in the 4x100 relay. As a senior, recorded 48 total tackles, including 26 solos, and had four interceptions. Also rushed for 898 yards and 16 TDs on 101 carries, returned five kickoffs for a 40-yard average and one TD and six punts for a 25-yard average. Personal: Born June 11, 1976. Son of Dennis and Yvonne Malone. Nicknamed "T-Bone".



Inside Linebacker

6-1, 206, Fr.

Davenport, IA (Central)

Meredith at UNI: Redshirted in 1994. High School: Graduate of Central High School. First team all-state Des Moines Register, all-conference, all-Metro. Personal: Born Dec. 27, 1975. Son of Rick and Pat Meredith. Majoring in business administration.



### **46 DEMPSEY MILLER**

Nose Tackle

6-1, 248, Fr.

Davenport, IA (Central)

Miller at UNI: Redshirted in 1994. High School: Graduate of Central High School. Earned letters in football, wrestling and track. Football team played in the 1992 and '93 state playoffs. State placewinner in wrestling. All-state, all-conference, all-Metro. Personal: Born Sept. 22, 1975. Son of Dempsey and Annie Miller. Majoring in public relations. Nicknamed "Pookie".



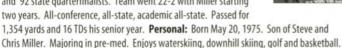
### 10 JON MILLER

Quarterback

6-2, 194, So.

Cambridge, MN (Cambridge)

Miller at UNI: Listed no. 3 behind Chris Berg and Steven Beard heading into the fall. Redshirted in 1993. High School: Earned two letters each in football and basketball and four in golf. Team was 1991 and '92 state quarterfinalists. Team went 22-2 with Miller starting two years. All-conference, all-state, academic all-state. Passed for



### **54 TIM MILLER**

Outside Linebacker 2L

6-4, 208, Jr.

Carol Stream, IL (Glenbard North)

Miller at UNI: Expected to start at one outside linebacker position this fall. Played behind Andre Allen last year. Recorded 11 tackles with one sack. Saw action in all 12 games in 1993, recording 22 tackles. Redshirted in 1992. Switched from defensive back. High

School: Earned three letters in football, two in basketball and one in

baseball. Played in the Illinois state championship game, Shriners' all-star game and Sun-Times Suburban all-star game. All-conference quarterback, captain of Daily Herald all-area team, Daily Journal all-area QB, Sun-Times all-area, Sun-Times and Tribune all-state defensive back, Champaign News-Gazette all-state DB. 1,225 career passing yards, 1,700 career rushing yards, 35 career TDs, 11 career interceptions, 175 career tackles. **Personal:** Born Jan. 12, 1974. Son of James and Darlene Miller. Majoring in business.

Defense	Solos	Assts	Int	Sacks	FF	BK
1993	10	12	0	0	0	0
1994	11	0	0	1	0	0

### **94 BRIAN MORETZ**

**Defensive Tackle 3L** 

6-0, 285, Sr.

Northwood, IA (Northwood-Kensett)

Moretz at UNI: 1995 co-captain. Bob Griese's preseason all-Gateway pick and College Sports Magazine preseason all-American. Started all 12 games last year. Team's eighth leading tackler with 73 stops, including 48 solos. Six sacks, two deflections. Season-high 11 tackles yersus Eastern Illinois. Football Gazette Honorable Mention All-

American, first team all-conference. Started the first four games in 1993 before suffering a severe knee injury. In four games, recorded 23 tackles, one fumble recovered and two pass deflections. Had seven tackles against Jacksonville State. Played in all 14 games in 1992. Credited with 41 tackles, including 20 solos. Redshirted in 1991. **High School:** Earned 16 letters in football, wrestling, track and baseball. Two-time wrestling state champion, state shot put champion and placed fourth in the shot at the Drake Relays. All-conference football twice and baseball once. **Personal:** Born March 12, 1973. Son of Don and Jo Moretz. Majoring in sports medicine.

Defense	Solos	Assts	Int	Sacks	FF	BK
1992	20	21	0	1	0	0
1993	4	19	0	0	0	0
1994	48	25	0	6	0	0

### 13 MIKE MORRISON

Strong Safety 1L


6-1, 180, Jr.


Cedar Rapids, IA (Kennedy/Air Force)

Morrison at UNI: Saw limited action last year, primarily on special teams, after transferring from The Air Force Academy. Recorded two tackles. Listed no. 2 behind Maceo Strickland at strong safety heading into the fall. High School: Graduate of Kennedy High School. Earned two letters in football and four in track. All-Missouri Valley, all-state

Iowa Newspaper Assoc. runningback, all-state Des Moines Register defensive back, all-conference in track. **Personal:** Born May 14, 1974. Son of Richard and June Morrison. Nicknamed "Mo". Majoring in finance.

Defense	Solos	Assts	Int	Sacks	FR	BK
1994	1	1	0	0	0	0







#### PANTHERS

#### 9 CHRISTIAN OLSEN

Inside Linebacker

6-1, 222, Fr.

Warrenville, IL (Wheaton-Warrenville South)

**Olsen at UNI:** Redshirted in 1994. Listed no. 2 at right inside linebacker behind Brandon Williams heading into the fall. **High School:** Graduate of Wheaton-Warrenville South. Earned two letters in football and one in track. 1990 and '91 state runnerup Class 5A, 1992 state champions, Sun-Times North-South Suburban all-star



game and East-West Shrine Game participant. First team all-DuPage Valley Conference, Daily Herald All-Area, Chicago Tribune All-Area and all-state, second team Chicago Sun-Times All-Area and Top 100 Seniors, Champaign Gazette all-stater, team captain, MVP. Recorded 124 tackles, six forced fumbles, four fumble recoveries, six deflections, three blocked punts, one interception, caught eight passes for 187 yards his senior year. **Personal:** Born Aug. 13, 1975. Son of Christian and Audrey Olsen. Majoring in business.

#### **65 ANDY PATTEE**

Offensive Tackle 1L

6-3, 245, So.

Humboldt, IA (Humboldt)

Pattee at UNI: Shared starting duties with Chris Clapp in 1994. Named to the Gateway All-Newcomer team. Listed behind Clapp at right tackle heading into the fall. Redshirted in 1993. **High School:** Earned three letters in football and four each in basketball and track.



Team was North Central Conference champs in 1990. Drake Relays shot put participant and state place finisher in 1992. 1991-92 all-conference and all-stater in football. Two-way starter as an offensive and nose tackle. Also punted, averaging 36.0 yards his senior year. Shrine Game participant. 1992 all-conference in basketball. **Personal:** Born June 18, 1974. Son of Bob and Lynn Pattee. Majoring in business.

#### 23 JAMES PENELTON

Cornerback 1L

5-9, 164, So.

Washington, IA (Chicago Whitney Young)

**Penelton at UNI:** Played a limited role on special teams last year, recording one tackle. Listed no. 2 at right corner behind John Harden heading into the fall. Redshirted in 1993. **High School:** Earned letters in baseball, basketball and football. All-state in basketball.



Personal: Born June 3, 1974. Majoring in criminology.

Defense	Solos	Asst	Int	Sacks	FR	BK
1994	1	0	0	0	0	0

#### **67 JON PILCHER**

Offensive Guard 3L

6-2, 257, Sr.

Fort Dodge, IA (Senior)

**Pilcher at UNI:** Two-year starter. Played backup to Jason Reading at left guard in 1992. **High School:** Earned two letters each in football, track and baseball. Shrine Game participant and played in state playoffs in 1989 and '90. **Personal:** Born June 22, 1973. Son of Dennis and Danna Pilcher. Majoring in physical therapy.



#### **25 JAMES PORTER**

Fullback 1L

5-8, 174, So.

East Moline, IL (United Township)

**Porter at UNI:** Listed no. 2 behind Jeff Stovall at fullback heading into the fall. Team's fifth leading rusher last year with 110 yards and one TD on 25 carries. Played in 10 games. Season-high 76 yards on 12 carries versus Southern Illinois. Redshirted in 1993. **High School:** 



Two-time all-conference, all-Metro. Rushed for 1,187 yards and 15 TDs on 146 carries his

senior year. **Personal:** Born March 31, 1975. Son of Mary Porter. Majoring in business management.

Rushing	Att	Yds	Avg	TD	LG	HG
1994	25	110	4.4	1	50	76

#### **69 RYAN REED**

Offensive Guard

6-5, 272, Fr.

Hedrick, IA (Pekin Community)

**Reed at UNI:** Redshirted in 1994. **High School:** Graduate of Pekin Community. Earned letters in football, wrestling and track. Advanced to the state quarterfinals in football his sophomore year, competing in the playoffs all four years. Conference champion. All-conference first



team, All-Golden Triangle, second-team all-state, Des Moines Register, Shrine Bowl participant. **Personal:** Born Oct. 27, 1975. Son of Richard Reed and Karen Gooden. Majoring in business.

#### 12 STEVE ST. MEYER

Cornerback

5-11, 180, Fr.

Wheaton, IL (Wheaton-Warrenville South)

**St. Meyer at UNI:** Redshirted in 1994. Listed no. 2 behind Tyree Talton at left corner heading into the fall. **High School:** Graduate of Wheaton-Warrenville South. Also participated in track. 1993 Class 5A state champs. East-West Shrine Game participant. All-conference, all-area Daily Herald and Chicago Tribune, second-team all-state



Chicago Tribune. Personal: Born Dec. 25, 1975. Son of Bob and Mary St. Meyer.


#### 41 MARC SALMON

Strong Safety 2L

6-1, 198, Jr.

Urbandale, IA (Urbandale)

**Salmon at UNI:** Played behind Derrick Marbles at strong safety last year, seeing action primarily on special teams his first two years. Recorded 14 tackles, including six solos, as a freshman. **High School:** Earned two letters each in football and basketball and one in baseball. Team was a state qualifier twice. All-conference in football, team's



defensive MVP in basketball both his junior and senior years. Had five interceptions his senior year and averaged 40 yards punting. **Personal:** Born March 10, 1974. Son of Orv and Betty Salmon. Majoring in accounting.

Defense	Solos	Assts	Int	Sacks	FF	PD
1993	6	8	0	0	0	0
1994	0	0	0	0	0	0

#### 35 TRAVIS SCHIPPER

Outside Linebacker 1L

6-2, 198, So.

Aplington, IA (Aplington-Parkersburg)

Schipper at UNI: Played as a reserve in only five games last year before suffering a severe knee injury. Was kept out of contact work this spring. Even so, set to back up Kevin Hammond on the right side this fall. Season-high three tackles versus Southwest Texas Stae.



Redshirted in 1993. **High School:** Earned three letters each in football, basketball and baseball and two each in tennis and track. Team was basketball state champion in 1991 and '92. All-state in basketball. Football state semifinalist in 1991 and '92. All-district, Des Moines Register Elite all-stater, Shrine Game participant. 1992 state tennis qualifier. Rushed for 1,289 yards, had 68 tackles, six interceptions and three punts returned for TDs.

Personal:	Born Sept. 17	, 1974. So	n of Irwin	and LaVonne	Schippe	r. Majoring in busi	ness.
Defense	Solos	Assts	Int	Sacks	FF	ВК	
1994	4	1	0	0	0	0	



#### PANTHERS


#### **44 LINCOLN SHARAR**

**Tight End 2L** 

6-4, 232, Jr.

Dows, IA (Dows Community)

**Sharar at UNI:** Expected to back up Matt Harken this fall. Played in all 12 games last year. Team's fifth leading receiver with 13 catches for 134 yards and one TD versus lowa State. Season high three catches for 37 yards against McNeese State. Caught one pass for two yards in 1993. Also played on special teams. Switched from linebacker.



Redshirted in 1992. **High School:** Received four letters each in football, basketball and baseball, two in track and one in golf. In football, co-captain, team MVP, first team all-state, all-conference. In basketball, co-captain. Also played quarterback and tight end. 391 career tackles. **Personal:** Born Jan. 20, 1974. Son of Larry and Leona Sharar. Majoring in business. Nicknamed Linc.

Receiving	No.	Yds	Avg.	TD	LG
1993	1	2	2.0	1	2
1994	13	134	19,3	1	20

#### 21 JEFF STOVALL

Fullback 2L

5-10, 206, Jr.

Beloit, WI (Memorial)

**Stovall at UNI:** Team's leading rusher for the second year in a row, despite playing in only 11 games (actually carrying the ball in only 10 games) last year after breaking his arm against Southwest Missouri State. Played the rest of the year with a cast on his arm. All-Gateway second team. Rushed for 823 yards and eight TDs on 176 carries.



Season-high 137 yards on 23 carries against Western Illinois despite the cast. Also caught 12 passes for 108 yards. As a redshirt freshman in 1993, carried the ball 266 times for 1,191 yards and a school-record 16 TDs. Ranked 35th in the nation and third in the league in rushing. Season-high 192 yards rushing against Southwest Missouri State. Rushed for over 100 yards six times. Also caught 19 passes for 236 yards and one TD, setting a school record for a total of 17 TDs. One catch against Boston University was up for an ESPN Espy Award and also was ranked the seventh top play in the nation by CoSIDA (College Sports Information Directors of America) and NuSkin International. Second-team all-conference. League player of week once and regional Football Gazette Player of Week once. Redshirted in '92. **High School:** Earned nine letters in football, basketball, baseball and track. Played in the state all-star Shrine game. Big Eight Player of Year, first-team all-state running back. Two-time all-conference basketball guard. Tallied 1,421 all-purpose yards, rushed for 1,086 yards, scored 104 points, leading the league. **Personal:** Born Dec. 22, 1972. Son of Dorinda Darden.

Rushing	Att	Yds	Avg	TD	LG	HG
1993	266	1191	4.5	16	43	192
1994	176	823	4.7	8	41	137
Receiving	No.	Yds.	Avg.	TD	LG	
1993	19	236	12.4	1	43	
1994	12	108	9.0	0	16	

#### 91 SCOTT STREETS

**Defensive End 1L** 

6-4, 214, 50.

Maquoketa, IA (Maquoketa)

Streets at UNI: Played in eight games last year. High School:

Graduate of Maquoketa High School. Earned four letters in track, three in basketball and two in football. First-team all-conference, Quad-City Times all-Eastern Iowa, all-state INA, second-team all-state Des Moines

Register. Recorded 82 tackles and 12 sacks as a senior. Big Bend

champions in football and basketball, Drake Relays and state track meet participant. **Personal:** Born March 23, 1975. Son of Dennis and Julie Streets. Majoring in biology.

Defense	Solos	Assts	Int	Sacks	FF	BK
1994	0	2	0	0	0	0



Strong Safety 1L

6-0, 202, So.

East Moline, IL (United Township)

**Strickland at UNI:** Listed no. 1 at strong safety heading into the fall. A mainstay on the Panther special team last year. Played in all 12 games. Gateway Conference all-Newcomer team. Recorded 19 tackles, one forced fumble, one fumble recovery. Season-high five tackles against Southern Illinois. Redshirted in 1993. **High School:** 

Earned two letters in football and four in track. Three-year track MVP, all-conference and six-time state qualifier. **Personal:** Born April 3, 1975. Son of Joyce Ann Strickland. Majoring in either communications, business or criminology. Nicknamed Punchy.

Defense	Solos	Assts	Int	Sacks	FF	BK
1994	16	3	0	0	1	0

#### **5 TYREE TALTON**

Cornerback

6-0, 176, Fr.

Beloit, WI (Turner)

**Talton at UNI:** Listed no. 1 at left corner heading into the fall. Redshirted in 1994. Walked on with the basketball team. **High School:** Graduate of Turner High School. Earned letters in football, basketball and track. All-conference and all-state in basketball and all-conference fullback. Three-time placer in state 100-meter dash.

Personal: Born May 10, 1976. Son of Butler and Onia Talton.



#### 31 ANTHONY TAYLOR

A-Back 3L

5-8, 179, Sr.

Milwaukee, WI (Washington)

**Taylor at UNI:** Team's third-leading receiver second year in a row. Caught 23 passes for 307 yards. Season-high two catches for 56 yards versus Western Illinois. Rushed for 19 yards and one TD on nine carries. Also returned 11 kickoffs for a 24.6 average. Caught 26 passes for 438 yards in 1993. Also returned 11 kickoffs for a 28.1 average.

Team's third-leading rusher in 1992 with 205 yards and one TD on 52 carries. Season-high 85 yards rushing versus Idaho State. Caught 19 passes for 186 yards and one TD. Redshirted in 1991. **High School:** Three-time all-city, all-area, all-district, first-team all-state AP, UPI. Shrine All-Star game participant. Recorded 51 tackles, five interceptions and three knock downs. **Personal:** Born May 24, 1973. Son of Fred and Loretta Taylor. Majoring in business administration.

Rushing	No	Yds	Avg	TD	LG	HG
1992	52	205	3.9	1	22	85
1993	1	-1	-1.0	0	0	-1
1994	9	19	2.1	1	14	11
Receiving	No	Yds	Avg	TD	LG	
1992	19	186	9.8	1	30	
1993	26	438	16.9	0	57	
1994	23	307	13.4	0	40	
Kickoff Returns	No	Yds	Avg	TD	LG	
1993	11	309	28.1	0	65	
1994	11	271	24.6	0	42	

#### **64 JOSH TOBEN**

Offensive Guard 3L

6-2, 260, Sr.

Mt. Pleasant, IA (Mt. Pleasant)

**Toben at UNI:** Started at right guard last year, where he is expected to retain his position this fall. Played backup at right guard in 1993. Played a reserve role in 1992. Redshirted in 1991. **High School:** All-conference, all-state, Shrine Game participant. **Personal:** Born Sept. 28, 1972. Son of Desiree and Steve Hover.





#### PANTHERS

#### **78 JASON VICE**

Offensive Guard 1L

6-4, 250, Jr.

Ft. Madison, IA (Ft. Madison)

Vice at UNI: Expected to backup Josh Toben at right guard this fall. Saw limited action last year. Played behind John Lee at right tackle in 1993 after suffering a knee injury in the spring. Redshirted in 1992. High School: Honorable mention all-state, first team all-conference, team's Most Outstanding Player, all-Heartland, all-Hawkeyeland. Personal: Born Dec. 16, 1973. Son of Dan and Joan Vice. Majoring in business.




#### **39 MATT WALLER**

Placekicker 2L

5-11, 183, Jr.

Waverly, IA (Waverly-Shell Rock)

Waller at UNI: Bob Griese's preseason all-Gateway pick. Football Gazette Honorable Mention All-American in 1994. First-team all-conference. Made 17-of-27 field goals, longest of 50. Made 24-of-26 extra points. Ranked second in the nation in field goals and was tied for 45th in scoring. Handled primarily kickoffs in 1993, not attempting a field goal. Redshirted in 1992.



Has perhaps one of the strongest legs on the team. Also plays baseball for the Panthers. **High School:** Two-time all-conference, first-team all-state in football. Two-time all-conference in baseball and 1989 AAU state tournament MVP. Earned two letters each in football, basketball and track and three in baseball. **Personal:** Born Feb. 25, 1974. Son of Ken and Kathy Waller. Majoring in elementary education and business.

Field Goals	Made	Att	BK	LG
1994	17	27	1	50
PATs	Made	Att	Consec.	BK
1993	2	2	2	0
1994	24	26	0	0

#### 19 ERIC WALTER

**Punter** 

6-1, 200, Jr.

Guttenberg, IA (Guttenberg/NIACC)

Walter at UNI: Redshirted in 1994. Junior College: Transfer from North lowa Area Community College. Honorable mention Region XI. 1993 RC Cola Bowl participant. Averaged 40.6 yards punting and made eight-of-12 PATs. High School: Graduate of Guttenberg High School. Also played basketball



and baseball and ran track. First-team all-conference, all-area, all-state, all-district punter. First-team all-conference kicker and second-team all-conference defense. Averaged 42.1 yards punting and made 12-of-13 PATs his senior year. **Personal:** Born Dec. 13, 1973. Son of Martin and Barb Walter. Majoring in general studies. Nicknamed "Crazy Legs" by the UNI receivers.


#### 29 DEDRIC WARD

Flanker 2L

5-9, 172, Jr.

Cedar Rapids, IA (Washington)

**Ward at UNI:** Bob Griese's preseason all-Gateway pick. Team's leading receiver last year with 60 catches for 1,083 yards and nine TDs. Season-high 185 yards on seven catches versus Southwest Texas State. Returned eight punts for a 9.4 average. Honorable mention all-American by the Sports



Network and the Football Gazette. First-team all-conference. Ranked 18th in the nation in receiving yards per game and was tied for 29th in receptions per game. Played behind Jake Kothe at flanker in 1993. Team's second-leading receiver with 28 catches for 617 yards and nine TDs. Also returned six kickoffs for a 19.5 average. High game of 176 yards on five catches versus Eastern Illinois. **High School:** Earned three letters in football and two in basketball. Two-time all-conference, all-metro, '93 Conference Player of Year, first, team all-state. **Personal:** Born Sept. 29, 1974. Son of Brenda Ward. Majoring in pre-engineering.

Receiving	No	Yds	Avg	TD	LG
1993	28	617	22.0	9	90
1994	60	1083	18.1	9	63
<b>Punt Returns</b>	No.	Yds.	Avg.	TDs	LG
1993	1	-5	-5.0	0	0
1994	8	75	9.4	0	35
<b>Kickoff Returns</b>	No.	Yds.	Avg.	TDs	LG
1993	6	117	19.5	0	22

#### 22 DEMETRIUS WARREN

Outside Linebacker

6-2, 220, So.

Davenport, IA (North)

Warren at UNI: Saw limited action last year. Redshirted in 1993. High School: Earned two letters in football, three each in baseball and track and one in basketball. In football, first-team all-conference, second-team all-metro, honorable mention all-state, Elite 11 Top Quad-City Recruits. In track, placed second in the 110 high hurdles in the state as a junior and third place at

Drake Relays. Holds the school record in that event. **Personal:** Born June 10, 1975. Son of Lillian and Alfred Warren.



Inside Linebacker

6-2, 221, 50

Keokuk, IA (Senior)

**Williams at UNI:** Saw limited action last year. Expected to start at right inside linebacker this fall. Redshirted in 1993. **High School:** Earned three letters in football and two each in basketball and track. All-conference two years, all-district twice and second-team all-stater. Team reached the state quarterfinals

in football. Rushed for 1,038 yards his senior year. **Personal:** Born July 23, 1975. Son of Gordon Williams.

#### 74 NATHAN ZEHR

Offensive Guard

6-4, 244, Fr.

Fort Dodge, IA (Senior)

**Zehr at UNI:** Redshirted in 1994. Listed no. 2 behind Jon Pilcher at left guard heading into the fall. **High School:** Graduate of Senior High School. Earned two letters each in football and basketball. Participated in the 1993 football playoffs and played in 1994 Shrine Game. First-team all-conference, all-state,

second-team Des Moines Register, team captain. **Personal:** Born July 2, 1975. Son of Richard and Linda Zehr.









# CONFERENCE SCHEDULE

	Eastern Illinois	Illinois State	Indiana State	Northern Iowa	Southern Illinois	Southwest Missouri	Western Illinois
Aug. 31/ Sept. 2	(Thurs., Aug. 31) at Austin Peay 6:30 p.m.	(Thurs., Aug. 31) St. Francis 6:30 p.m.	(Thurs., Aug. 31) Mars Hill 6:30 p.m.	at S.F. Austin 7:00 p.m.	(Thurs., Aug. 31) at SE Missouri 6:00 p.m.	McNeese State 7:00 p.m.	(Thurs., Aug. 31) lowa Wesleyan 6:30 p.m.
Sept. 9	SE Missouri 7:00 p.m.	at Ohio Univ. 12:00 p.m.	at Mississippi 6:00 p.m.	at Iowa 1:05 p.m.	Murray State 1:30 p.m.	NE Missouri 7:00 p.m.	at Ball State 1:00 p.m.
Sept. 16	TennMartin 7:00 p.m.	Buffalo 6:30 p.m.	Glenville St. 6:00 p.m.	Lock Haven 6:30 p.m.	at Arkansas State 6:00 p.m.	at Oklahoma State 6:00 p.m.	Delaware State 12:00 p.m.
Sept. 23	*SW Missouri 7:00 p.m.	Hofstra 4:30 p.m.	*Western Illinois 6:00 p.m.		Nicholls State 1:30 p.m.	*at Eastern Illinois 7:00 p.m.	*at Indiana State 6:00 p.m.
Sept. 30	Central (0) State 7:00 p.m.	*at SW Missouri 7:00 p.m.	*Southern Illinois 6:00 p.m.	*at Western Illinois 1:30 p.m.	*at Indiana State 6:00 p.m.	*Illinois State 7:00 p.m.	*Northern lowa 1:30 p.m.
0ct. 7	*at Northern Iowa 1:30 p.m.	*at Southern Illinois 1:30 p.m.	*at SW Missouri St. 1:30 p.m.	*Eastern Illinois 1:30 p.m.	*Illinois State 1:30 p.m.	*Indiana State 1:30 p.m.	
Oct. 14	at W. Kentucky 5:00 p.m.	*Western Illinois 1:30 p.m.	*at Northern Iowa 6:30 p.m.	*Indiana State 6:30 p.m.	*SW Missouri 1:30 p.m.	*at Southern Illinois 1:30 p.m.	*at Illinois State 1:30 p.m.
Oct. 21			W. Kentucky 2:00 p.m.	*Southern Illinois 6:30 p.m.	*at Northern Iowa 6:30 p.m.	*at Western Illinois 1:30 p.m.	*SW Misssouri 1:30 p.m.
Oct. 28	*Illinois State 2:00 p.m.	*at Eastern Illinois 2:00 p.m.	at Youngstown St. 1:00 p.m.	*at SW Missouri 2:00 p.m.	*at Western Illinois 1:30 p.m.	*Northern Iowa 2:00 p.m.	*Southern Illino 1:30 p.m.
Nov. 4	*Western Illinois 1:30 p.m.	*Northern Iowa 1:30 p.m.	j.	*at Illinois State 1:30 p.m.	W. Kentucky 12:30 p.m.		*at Eastern Illinois 1:30 p.m.
Nov. 11	*at Southern Illinois 12:30 p.m.	*Indiana State 1:30 p.m.	*at Illinois St. 1:30 p.m.	Idaho 6:30 p.m.	*Eastern Illinois 12:30 p.m.	at SE Missouri 2:00 p.m.	at Jacksonville St 2:00 p.m.
Nov. 18	*at Indiana State 12:30 p.m.	at Youngstown St. 12:00 p.m.	*Eastern Illinois 12:30 p.m.	Winona State 6:30 p.m.		Jacksonvile St. 1:30 p.m.	at Murray State 1:30 p.m.





#### STEPHEN F. AUSTIN AT NACOGDOCHES, TX 7:00, SEPT. 2



Location: Nacogdoches, TX Enrollment: 12,300 Nickname: Lumberjacks

Stadium: Homer Bryce Stadium (14,575)

Surface: All-Pro Turf Affiliation: Southland (NCAA 1-AA)

Athletic Director: Steve McCarty Sports Info. Director: Gregg Fort

Office: 409-468-3501 Home: 409-564-6022 Fax: 409-468-4593

1994	Results	(6-3-2)
------	---------	---------

1994 K	esuits (0-3-2)	1
10	10	at Youngstown State
18	21	Montana State
40	15	Cal State-Sacramento
26	58	at Idaho
42	6	Sam Houston State
24	10	at Nicholls State
51	0	Henderson State
9	13	at McNeese State
33	33	North Texas
24	19	at Southwest Texas State
34	13	Northwestern State

Head Coach: John Pearce (East Texas State, 1970) SFA Record: 17-15-2, 3 years Overall Record: 17-15-2, 3 years

Office: 409-468-3502
Assistants: Eddie Brister, quarterbacks, running backs; Robert McFarland, offensive line; David Hughes, defensive coordinator; Rick Rhoads, linebackers; Denzil Cox, defensive line; Gene Chizik. secondary.

Press Box: 409-468-3910 Radio: KYKS 105 FM

#### 1995 Schodulo

Sept. 2	Northern Iowa 7 p.m.
Sept. 9	at Youngstown State 6 p.m.
Sept. 16	Angelo State 7 p.m.
Sept. 23	Henderson State 7 p.m.
0ct. 7	at Sam Houston State 2 p.m.
Oct. 14	Nicholls State 2 p.m.
Oct. 21	at Samford
Oct. 28	McNeese State 2 p.m.
Nov. 11	Southwest Texas State 2 p.m.
Nov. 18	at Northwestern State 2 p.m.

#### 4-1-1, 3rd in Southland Conference

**Top Returning Rusher:** Leonard Harris, 206 carries for 1,047 yards, 10 TDs **Top Passer:** James Ritchey, 105-of-193, 1,601 yards, 11 TDs, 7 interceptions **Top Receiver:** Chris Jefferson, 40 catches for 806 yards, 7 TDs

Top Scorer: RB Leonard Harris, 66 points Top Tackler: Damiyon Bell, 36 UT, 48 TT



#### LOCK HAVEN AT CEDAR FALLS, IA 6:30, SEPT. 16



Head Coach: Dennis Therrell (Tennessee Tech, 1978)

Assistants: Tim George, offensive coord.; Mark Schmidt, offensive line; Dwayne Tooles, running

backs; Bruce Scott, linebackers; Doug Smith,

at Maine 12:00

Kean College 6:30 at Northern Iowa 6:30

at Mansfield 12:00

at Shippensburg 12:00

California (PA) 6:30 at Slippery Rock 12:00

Indiana (PA) 12:00

at Edinboro 1:00

Clarion 6:30 Bloomsburg 1:00

LHU Record: 11-43-1, 5 years Overall Record: 11-43-1, 5 years

defensive line.
Press Box: 717-893-2350

Radio: WBPZ

1995 Schedule

Location: Lock Haven, PA Enrollment: 3,500 Nickname: Bald Eagles

Stadium: Hubert Jack Stadium (3,000)
Affiliation: Pennsylvania State Athletic (NCAA II)

Athletic Director: Sharon Taylor Sports Info. Director: Patrick Donghia

Office: 717-893-2350 Home: 717-748-6365 Fax: 717-893-2774

#### 1994 Results (2-9)

			Sept. 2
0	27	at Tennessee Tech	Sept. 9
14	41	at Indiana State	Sept. 16
10	45	at Eastern Illinois	Sept. 23
21	26	Mansfield	Sept. 30
16	33	Edinboro	Oct. 7
20	41	at Clarion	Oct. 14
23	27	at Bloomsburg	Oct. 21
35	21	Shippensburg	Oct. 28
53	44	at California (PA)	Nov. 4
30	56	Slippery Rock	Nov. 11
0	52	at Indiana (PA)	

#### 2-4, T4th in Pennsylvania State Athletic Conference

**Top Returning Rusher:** Kevin Brown, 119 carries for 729 yards, 9 TDs **Top Passer:** Bobby McLaughlin, 236 of 431, 2,927 yards, 16 TDs, 24 interceptions

Top Receiver: Jon Spinosa, 73-800, 1 TD Top Scorer: RB Kevin Brown, 60 points Top Tackler: LB Brad Payne, 80 UT, 143 TT



#### IOWA AT IOWA CITY, IA 1:05, SEPT. 9



Head Coach: Hayden Fry (Baylor, 1951) UI Record: 116-69-6, 16 years

Overall Record: 205-158-10, 33 years

Vooletich, defensive ends.

1995 Schedule Sept. 9

Sept. 16 Sept. 30

Oct 7

Oct. 14

Oct. 21

Oct. 28

Nov. 4 Nov. 11

Nov. 18

Nov. 25

Press Box: 319-335-9466 Radio: Palmer Radio Network

Office: 319-335-8945
Assistants: Bill Brashier, assistant head coach,

defensive coordinator; John Austin, defensive line; Don Patterson, offensive coordinator, quarterbacks, receivers; Mark Hendrickson, tight ends; Larry Holton, running backs; Frank Verducci, offensive line; Milan

> Northern Iowa 1:05 at Iowa State 1:05

New Mexico State 1:05

at Michigan State 12:05

Indiana 1:05

Penn State 1:05

at Ohio State 12:30 Illinois 1:05

at Northwestern 1:05

at Wisconsin 1:05

Minnesota 1:05

Location: Iowa City, IA Enrollment: 28,000 Nickname: Hawkeyes

Stadium: Kinnick Stadium (70,397) Surface: Artificial

Affiliation: Big Ten (NCAA 1-A) Athletic Director: Bob Bowlsby Sports Info. Director: Phil Haddy Office: 319-335-9411

Home: 319-351-3012 Fax: 319-335-9417

#### 1994 Results (5-5-1)

1224 W	esuits (3-3-1)	I)	
52	21	Central Michigan	
37	9	Iowa State	
21	61	at Penn State	
18	40	at Oregon	
14	29	Michigan	
20	27	Indiana	
7	47	at Illinois	
19	14	Michigan State	
21	21	at Purdue	
19	13	Northwestern	
19	42	at Minnesota	

3-4-1, 7th in Big Ten

**Top Returning Rusher:** Sedrick Shaw, 170 carries for 1,002 yards, 7 TDs **Top Passer:** Ryan Driscoll, 78-of-154, 1,018 yards, 3 TDs, 8 interceptions

Top Receiver: Scott Slutzker, 27 for 379 yards, 2 TDs Top Scorer: RB Sedrick Shaw, 50 points Top Tackler: LB Bobby Diaco, 67 UT, 116 TT



#### WESTERN ILLINOIS AT

MACOMB, IL 1:30, SEPT. 30

Location: Macomb, IL Enrollment: 12.500 Nickname: Leathernecks Stadium: Hanson Field (15,000)

Surface: Natural Affiliation: Gateway (NCAA 1-AA) Athletic Director: Dr. Helen Smile Sports Info. Director: Michael McFarland Office: 309-298-3366

Home: 309-836-3900 FAX: 309-298-3366

#### 1994 Results (8-3)

42	0	Iowa Wesleyan
7	43	at Western Michigan
0	17	Illinois State
31	24	at Southwest Missouri
24	21	at Southern Illinois
38	17	Indiana State
23	13	Eastern Illinois
27	36	at Northern Iowa
42	27	Jacksonville State
49	7	Buffalo
73	17	Murray State

Head Coach: Randy Ball (Northeast Missouri, 1973)

WIU Record: 29-26-1, 5 years Career Record: 29-26-1, 5 years Office: 309-298-1515

Assistants: Bill Wilt, asst. head coach, defensive coordinator; Dan Dodd, offensive coordinator, running backs; Doug Downing, running backs; Chris Klieman, defensive backs; Deion Melvin, linebackers;

Brian Anderson, receivers. Press Box: 309-298-1604 Radio: WKAI FM

1995 Sched	lule
Aug. 31	Iowa Wesleyan 6:30
Sept. 9	at Ball State 1:00
Sept. 16	Delaware State 12 noon
Sept. 23	at Indiana State 6:00
Sept. 30	Northern Iowa 1:30
Oct. 14	at Illinois State 1:30
Oct. 21	Southwest Missouri 1:30
Oct. 28	Southern Illinois 1:30
Nov. 4	at Eastern Illinois 1:30
Nov. 11	at Jacksonville State 2:00
Nov 18	at Murray State 1-30

#### 4-2, T2nd in Gateway Conference

Top Returning Rusher: Greg Scott, 50 carries for 226 yards, 1 TD **Top Passer:** Deondre Singleton, 4 of 6, 56 yards, 1 TD, 0 interceptions **Top Receiver:** Gunnard Twyner, 48 catches for 852 yards, 9 TDs

Top Scorer: K Keith Jones, 63 points
Top Tackler: FS Frank Spraggins, 55 UT, 91 TT





### **EASTERN ILLINOIS** CEDAR FALLS, IA 1:30, OCT. 7



Location: Charleston, IL Enrollment: 10 500 Nickname: Panthers Stadium: 0'Brien (10,000) Surface: Natural

Affiliation: Gateway (NCAA 1-AA) Athletic Director: Dr. Bob McBee Sports Info. Director: David Kidwell Office: 217-581-6408

Home: 217-345-4166 FAX: 217-581-6434

1994	Results	(6-5
		-

Suits (O S)	
31	Murray State
22	at Texas-El Paso
10	Lock Haven State
49	at Northern Illinois
21	at Southwest Missouri
19	Northern Iowa
23	at Western Illinois
21	Indiana State
13	at Illinois State
20	Western Kentucky
3	Southern Illinois
	10 49 21 19 23 21 13

Head Coach: Bob Spoo (Purdue, 1960) EIU Record: 42-47-1, 8 years Overall Record: 42-47-1, 8 years

Office: 217-581-5031

Assistants: John Smith, defensive coordinator. secondary; Roy Wittke, offensive coordinator, quarterbacks; Michael Garrison, running backs; Clancy Barone, offensive line; Bob Krieger, linebackers.

Press Box: 217-581-5032

#### 1005 Cebadula

1777 Jule	uuie
Aug. 31	at Austin Peay 6:30
Sept. 9	Southeast Missouri 7:00
Sept. 16	Tennessee-Martin 7:00
Sept. 23	Southwest Missouri 7:00
Sept. 30	Central State (OH) 7:00
Oct. 7	at Northern Iowa 1:30
Oct. 14	at Western Kentucky 5:00
Oct. 28	Illinois State 2:00
Nov. 4	Western Illinois 1:30
Nov. 11	at Southern Illinois 1:30
Nov. 18	at Indiana State 12:30

#### 4-2, T2nd in Gateway Conference

**Top Returning Rusher:** Willie High, 297 carries for 1,154 yards, 11 TDs **Top Passer:** Pete Mauch, 98 of 182, 1,610 yards, 8 TDs, 7 interceptions Top Receiver: Chris Hicks, 18 catches for 169 yards, 0 TDs

Top Scorer: RB Willie High, 66 points Top Tackler: LB Tim Carver, 77 UT, 179 TT



#### SOUTHERN ILLINOIS AT CEDAR FALLS, IA 6:30, OCT. 21



Location: Carbondale, IL Enrollment: 23,500 Nickname: Salukis

Stadium: McAndrew (17,324) Surface: Artificial Affiliation: Gateway Football (NCAA 1-AA)

Athletic Director: Jim Hart Sports Info. Director: Fred Huff Office: 618-453-7235

Home: 618-542-2780 Fax: 618-453-2648

1994 R	esults (1-10)	
26	35	Tennessee-Martin
3	59	at Mississippi
14	41	at Arkansas State
21	24	Western Illinois
14	27	Indiana State
14	24	Southeast Missouri State
10	7	at Western Kentucky
17	38	at Illinois State
27	33	at Southwest Missouri State
7	39	Northern Iowa
3	24	at Eastern Illinois

Head Coach: Shawn Watson (Southern Illinois,

SIU Record: 1-10-1, 1 year Overall Record: 1-10-1, 1 year Office: 618-453-5311

Assistants: Linwood Ferguson, defensive coordinator.; Jackie Shipp, defensive line; Scott Whittier, linebackers; Don Horton, offensive line; T.J.

Weist, receivers.
Press Box: 618-453-3049

Radio: WCIL

#### 1995 Schedule

at Southeast Missouri State 6:00
Murray State 1:30
at Arkansas State 6:00
Nicholls State 1:30
at Indiana State 6:00
Illinois State 1:30
Southwest Missouri State 1:30
at Northern Iowa 6:30
at Western Illinois 1:30
Western Kentucky 12:30
Eastern Illinois 12:30

#### 0-5, 6th in Gateway Football Conference

Top Returning Rusher: William Tolen, 130 carries for 514 yards, 3 TDs

Top Passer: None

Top Receiver: Reggie Fowler, 33 catches for 330 yards, 1 TD

Top Scorer: K Ryan Given, 42 points

Top Tackler: LB Tony Seman, 81 UT, 142 TT



#### INDIANA STATE AT CEDAR FALLS, IA 6:30, OCT. 14



Location: Terre Haute, IN 47809 Enrollment: 11.641 Nickname: Sycamores

Stadium: Memorial Stadium (20,500) Surface: Artificial

Affiliation: Gateway Football (NCAA 1-AA) Athletic Director: Larry Gallo, Jr. Sports Info. Director: Eric Ruden Office: 812-237-4160

Home: 812-299-0233 Fax: 812-237-4157

1994 R	esults (4-7)	
17	20	at Toledo
41	14	Lock Haven
63	0	West Virginia Tech
12	7	Illinois State
10	11	Northern Iowa
27	14	at Southern Illinois
17	38	at Western Illinois
7	10	Southwest Missouri
21	30	at Eastern Illinois
28	16	at Western Kentuck
3	14	Youngstown State

Head Coach: Dennis Raetz (Nebraska, 1968) ISU Record: 77-89-1, 15 years Overall Record: 77-89-1, 15 years

Assistants: Marty Fine, offensive coordinator; Tim McGuire, defensive coordinator; Mark Smith, defensive line/special teams; Bill Dudley, quarterbacks/wide receivers; Chris Wilson, inside linebackers; Doug Dutton, outside linebackers; Tim Giebels, tight ends.

Press Box: 812-237-7666/7657

Radio: WTHI

1995 Sche	dule
Aug. 31	Mars Hill 6:30
Sept. 9	at Mississippi 6:00
Sept. 16	Glenville State 6:00
Sept. 23	Western Illinois 6:00
Sept. 30	Southern Illinois 6:00
Oct. 7	at Southwest Missouri 1:30
Oct. 14	at Northern Iowa 6:30
Oct. 21	Western Kentucky 2:00
Oct. 28	at Youngstown State 1:00
Nov. 11	at Illinois State 1:30
Nov. 18	Eastern Illinois 12:30

#### 2-4, T5th in Gateway Conference

**Top Returning Rusher:** David Wright, 152 carries for 677 yards, 3 TDs **Top Passer:** Kevin Cox, 1 of 1, 15 yards, 0 TDs, 0 interceptions Top Receiver: Larry Brown, 42 catches for 401 yards, 2 TDs

Top Scorer: K Tom Allison, 62 points Top Tackler: FS Robert High, 37 UT, 99 TT



### SOUTHWEST MISSOURI

#### AT SPRINGFIELD, MO 2:00, OCT. 28



Location: Springfield, MO Enrollment: 18,333 Nickname: Bears Stadium: Plaster Field (16,300)

Surface: Artificial Affiliation: Gateway (NCAA 1-AA)

Athletic Director: Bill Rowe Sports Info. Director: Mark Stillwell

Office: 417-836-5402 Home: 417-862-7962 Fax: 417-836-4868

#### 1994 Results (4.7)

774 M	25uit5 (4-7)	
0	26	North Texas
	12	at Northern Iowa
4	31	Western Illinois
1	38	Eastern Illinois
4	28	at Illinois State
9	27	Liberty
0	7	at Indiana State
2	14	Central State
3	27	Southern Illinois
8	38	at Tulsa
9	15	at Jacksonville State

Head Coach: Del Miller (Central College, 1972)

SMSU Record: 0-0 Overall Record: 0-0 Office: 417-836-5343

Assistants: Mitch Ware, running backs; Mike Kolling, defensive coordinator; Ozzie Riley, inside linebackers; Rick Nelson, offensive line; Charley Wade, offensive coordinator; J.C. Harper, defensive line; Bob Boyce, outside linebackers; Shannon Bills, linebackers; Ron

Totarsky, tight ends.

Press Box: 417-836-5976 Radio: KTXR

#### 1005 Schodulo

1990 Stre	dule
Sept. 2	McNeese State 7:00
Sept. 9	Northeast Missouri 7:00
Sept. 16	at Oklahoma State 6:00
Sept. 23	at Eastern Illinois 7:00
Sept. 30	Illinois State 7:00
Oct. 7	Indiana State 1:30
Oct. 14	at Southern Illinois 1:30
Oct. 21	at Western Illinois 1:30
Oct. 28	Northern Iowa 2:00
Nov. 11	at Southeast Missouri 2:00
Nov. 18	Jacksonville State 1:30

2-4, T5th in Gateway Conference

**Top Returning Rusher:** Dee Debro, 126 carries for 600 yards, 5 TDs **Top Passer:** Jeremy Hoog, 135 of 227, 1,391 yards, 9 TDs, 13 interceptions **Top Receiver:** Robbie Fresquez, 26 catches for 326 yards, 2 TDs

Top Scorer: QB Kyle Geller, 36 points

Top Tackler: LB DeLaun Fowler, 62 UT, 140 TT





#### ILLINOIS STATE AT NORMAL, IL 1:30, Nov. 4



Location: Normal, II Enrollment: 20,000 Nickname: Redbirds Stadium: Hancock (15,000) Surface: Artificial Affiliation: Gateway (NCAA 1-AA) Athletic Director: Rick Greenspan Sports Info. Director: Kenny Mossman

Office: 309-438-3825 Home: 309-888-4023 FAX: 309-438-5634

1994 R	esults (5-5-1)	Y
17	31	at McNeese State
47	16	Washburn
17	0	at Western Illinois
7	12	at Indiana State
26	27	Central Florida
28	14	Southwest Missouri State
17	7	at Buffalo
17	24	at Northern Iowa
38	17	Southern Illinois
13	16	Eastern Illinois
27	27	at Middle Tennessee State

Head Coach: Jim Heacock (Muskingum, 1970) ISU Record: 32-43-2, 7 years Overall Record: 32-43-2, 7 years

Assistants: Rick Byas, secondary; Harold Etheridge, offensive line; Paul Chryst, offensive coordinator, quarterbacks; Jim Hilles, defensive coordinator, linebackers; Dave Mohapp, defensive line; Maurice Tyler, receivers,

Press Box: 309-438-2280/2272 Radio: WJBC

#### 1995 Schedule

Sept. 2	Washburn 6:30
Sept. 9	at Ohio University 12 noon
Sept. 16	Buffalo 6:30
Sept. 23	Hofstra 4:30
Sept. 30	at Southwest Missouri 7:00
0ct. 7	at Southern Illinois 1:30
Oct. 14	Western Illinois 1:30
Oct. 28	at Eastern Illinois 2:00
Nov. 4	Northern Iowa 1:30
Nov. 11	Indiana State 1:30
Nov. 18	at Youngstown State 12 noon

Head Coach: Tom Hosier (DePauw, 1966)

Wayne Beisel, Randy Williams, Mike Loechler. **Press Box:** 507-457-5222

Overall Record: 84-112-3, 20 years Assistants: Myron Smith, Chris Sepich, Ron Williams,

WSU Record: 19-32-1, 5 years

Radio: KOAL

#### 3-3, 4th in Gateway Conference

Top Returning Rusher: Will Hill, 113 carries for 552 yard, 5 TDs Top Passer: Lester Anderson, 2 of 4, 11 yards, 0 TDs, 0 interceptions Top Receiver: Kyle Robinson, 39-585, 5 TDs

Top Scorer: K Todd Kurz, 64 points Top Tackler: FS Duane Butler, 73 UT, 108 TT



#### WINONA STATE AT CEDAR FALLS, IA 6:30, Nov. 18



Location: Winona, MN Enrollment: 7,300 Nickname: Warriors Stadium: Maxwell Field (3,000)

Surface: Natural

Affiliation: Northern Sun Intercollegiate (NCAA II)

Athletic Director: Dr. Stephen Juaire

Sports Info. Director: Michael Herzberg

Office: 507-457-5576 Home: 507-452-6954 Fax: 507-457-5606

1994 R	esults (7-3-1)	)	1995 Sched	ule
6	31	Augustana (SD)	Sept. 9	Wisconsin-LaCrosse 6:00
14	49	at Wisconsin-LaCrosse	Sept. 16	Wisconsin-Eau Claire 7:00
24	12	at Wisconsin-Eau Claire	Sept. 23	at Wayne State (NE) 1:30
12	33	Wayne State (NE)	Sept. 30	at Minnesota-Morris 1:30
49	6	Minnesota-Morris	Oct. 7	Northern State 1:30
38	27	at Northern State	Oct. 14	at Bemidji State 1:30
63	14	Bemidji State	Oct. 21	Minnesota-Duluth 1:30
40	20	at Minnesota-Duluth	Oct. 28	at Southwest State 1:30
23	18	Southwest State	Nov. 4	Moorhead State 1:30
29	29	at Moorhead State	Nov. 10/12	(n)Bemidji State TBA
50	34	(n)Nehraska-Kearney	Nov. 18	at Northern Iowa 6:30

#### 5-0-1, 1st in Northern Sun Intercollegiate

Top Returning Rusher: Matt Brandt, 78 carries for 489 yards, 5 TDs Top Passer: Lance Brown, 16 of 38, 243 yards, 4 TDs, 1 interception Top Receiver: Scott Schmaltz, 22-45, 8 TDs Top Scorer: WR Scott Schmaltz, 52 points

Top Tackler: DE Sean Jensen, 40 UT, 59 TT



#### IDAHO AT CEDAR FALLS, IA 6:30, Nov. 11



Location: Moscow, ID Enrollment: 11,730 Nickname: Vandals

Stadium: Kibbie ASUI Dome (16,000) Surface: Artificial Affiliation: Big Sky (NCAA 1-AA) Athletic Director: Pete Liske Sports Info. Director: Sean Johnson

Office: 208-885-0211 Home: 509-751-8869 Fax: 208-885-0255

1994 R	esults (9-3)	
43	10	at Southern Utah
48	38	at Nevada-Las Vegas
58	26	Stephen F. Austin
70	21	Idaho State
10	15	at Eastern Washington
27	13	Montana State
41	14	Northern Arizona
21	45	at Montana
21	12	Northern Iowa
79	30	Weber State
24	27	at Boise State
21	38	at McNeese State

Head Coach: Chris Tormey (Idaho, 1978) UI Record: 0-0 Overall Record: 0-0 Office: 208-885-0208

Assistants: George Yarno, offensive coordinator; Nick Holt, defensive coordinator; Jim Senter, defensive line; Greg Olson, quarterbacks; Jeff Mills, secondary; Paul Skansi, receivers; Kasey Dunn, secondary; Todd Hoiness, running backs.

Press Box: 208-885-0211

Radio: KRPL

#### 1995 Schedule

Sept. 2	at Oregon State 3:00
Sept. 16	Sonoma State 5:05
Sept. 30	at Idaho State 7:35
Oct. 7	at Montana State 1:05
Oct. 14	Eastern Washington 5:05
Oct. 21	Montana 5:05
Oct. 28	at Weber State 1:05
Nov. 4	at Northern Arizona 7:05
Nov. 11	at Northern Iowa 6:30
Nov. 18	Boise State 5:05

5-2, 2nd in Big Sky Conference

Top Returning Rusher: Joel Thomas, 141 carries for 653 yards, 11 TDs Top Passer: Brian Brennan, 116 of 200, 1,765 yards, 18 TDs, 4 interceptions Top Receiver: Dwight McKinzie, 41 catches for 724 yards, 5 TDs

Top Scorer: K Ryan Woolverton, 96 points Top Tackler: DL Ryan Phillips, 53 UT, 82 TT

#### GATEWAY (1985-94) TEAMS VS. 1995 NON-LEAGUE OPPONENTS

-				
Team	Rec	First	Last	
Arkansas State	4-9	1986	1994	
Austin Peay	11-0	1986	1992	
Ball State	1-6	1987	1993	
Buffalo	2-0	1994	1994	
Central State (OH)	3-0	1987	1994	
Glenville State	1-0	1992	1992	
Hofstra	1-0	1993	1993	
Idaho	3-2	1989	1994	
lowa	0-0	1995	1995	
Iowa Wesleyan	1-0	1994	1994	
Jacksonville State	4-0	1993	1994	
Lock Haven	5-0	1990	1994	
Mars Hill	0-0	1995	1995	
McNeese State	7-6	1986	1994	
Mississippi	0-1	1994	1994	
Murray State	9-5	1985	1994	
Nicholls State	0-4	1985	1989	
Northeast Missouri	4-1	1985	1987	
Ohio University	0-0	1995	1995	
Oklahoma State	0-4	1986	1993	
Southeast Missouri	6-1	1985	1994	
Stephen F. Austin	0-1	1989	1989	
Tennessee-Martin	0-1	1994	1994	
Washburn	5-0	1990	1994	
Western Kentucky	18-13	1985	1994	
Winona State	2-0	1985	1986	
Youngstown State	4-10	1985	1994	



### **ALL-TIME PANTHER RECORDS** AGAINST 1995 O

Stephen F. Austin (0-0-0)
lowa
(1-10-0, .091)
1898W11-5
1899L0-22
1900L0-68
1901L0-16
1902L5-63
1903L0-29
1904 5-11
1905L5-41
1912 7-35
1913L3-45
1914L0-95
Lock Haven (0-0-0)
Southern Illinois
(7-6-0, .538)
1965L16-23
1966L 7-30
1983L9-52
1984L10-40
1986L24-27
1987W20-3
1988W24-21
1989W38-14
1990W30-9
1991L20-21
1992W30-25
1993W49-17
1994W39-7
Illinois State
(9-2-0, .818)
1972L14-24
1985W15-3 1986W22-13
1987W48-17
1988W46-17
1989L13-32
1990W31-0
1991W17-14
1992W41-14
1993W20-19
1994W24-17

OPPONENT	S
Western Illinois	Eastern Illinois
(16-7-0, .696)	(12-6-1, .658)
1967 W 12-0	1975W14-8
1968W33-6	1977W31-21
1969L14-23	1978L22-38
1970L 7-29	1979W10-7
1973W20-14	1980L 9-14
1974L14-40	1981W38-17
1978L7-21	1982T10-10
1979W38-25	1983L 0-13
1980W35-28	1984L17-27
1981L14-21	1985W21-20
1982W21-9	1986L30-31
1983W32-26	1987W19-17
1984W30-17	1988W17-15
1985W48-14	1989W31-28
1986W32-30	1990W16-10
1987W52-7	1991W18-17
1988L27-28	1992L15-21
1989W21-10	1993W31-27
1990W50-14	1994W19-7
1991W24-17	
1992W37-6	Southwest Missouri
1993L23-25	State
1994W36-27	(12-3-0, .800)
	1980W41-0
Indiana State	1981W21-17
(8-3-0, .727)	1982W10-0
1983L 0-26	1983L13-35
1985W24-7	1984W24-10
1986W45-10	1985W38-17
1987W38-14	1986W45-3
1988L 6-24	1987W17-13
1989W24-21	1988L 9-26
1990L23-33	1989L22-37

### ri 15 0 7 3 1991 ...... W ...... 49-21 1990 ......W ......20-17 1992 ......W ......34-13 1991 .....W.....22-0 1993 ......W ......17-10 1992 ......W ......37-12 1994 ...... W ...... 11-10 1993 .....W.....20-14 1994 ...... W ...... 12-7

Idaho

(2-3-0, .400)	)
1981L	14-59
1982L	13-38
1991W	36-14
1992W	27-26
1994L	12-21

Winona State (1-0-0, 1.000) 1984 ..... W ..... 37-0

### HOMECOMING RESULTS SINCE 1920 (45-21-7)

1920	UNI 14, Parsons 0
1921	UNI 7, Simpson 6
1922	UNI 0, Upper Iowa 0
1923	Western Union 6, UNI 2
1924	UNI 13, Simpson 0
1925	UNI 20, Luther 9
1926	UNI 34, Buena Vista 0
1927	UNI 14, Upper Iowa 6
1928	UNI 0, Grinnell 0
1929	UNI 7, Simpson 0
1930	Coe 13, UNI 2
1931	Western Michigan 14, UNI 0
1932	UNI 13, Morningside 0
1933	UNI 0, Simpson 0
1934	Grinnell 19, UNI 12
1935	UNI 21, Western Michigan 14
1936	UNI 6, Morningside 0
1937	Western Michigan 7, UNI 0
1938	Morningside 13, UNI 7
1939	UNI 13, Western Michigan 13
1940	UNI 13, Pittsburg St. 6
1941	Western Michigan 28, UNI 7
1942	UNI 26, Morningside 7
1945	UNI 58, South Dakota St. 7
1946	UNI 0, Western Michigan 0
1947	UNI 31, Morningside 13
1948	UNI 33, South Dakota St. 7
1949	UNI 49, Augustana (SD) 0
1950	Drake 34, UNI 18
1951	UNI 27, Morningside 7
1952	South Dakota 34, UNI 20
1953	UNI 34, Morningside 20
1954	South Dakota 34, UNI 33
1955	UNI 13, Morningside 12
1956	UNI 20, Morningside 20
1957	UNI 27, North Dakota 20
1958	Morningside 26, UNI 18

1959	UNI 14, North Dakota 9
1960	UNI 26, Mornigside 0
1961	UNI 34, Augustana 6
1962	UNI 21, Morningside 18
1963	UNI 9, North Dakota 0
1964	UNI 24, Morningside 14
1965	UNI 27, Augustana 21
1966	UNI 2, Morningside 0
1967	UNI 23, Augustana 10
1968	Morningside 14, UNI 13
1969	UNI 14, South Dakota 2
1970	Morningside 19, UNI 7
1971	North Dakota 23, UNI 10
1972	UNI 27, Morningside 13
1973	South Dakota 19, UNI 7
1974	UNI 41, Drake 17
1975	UNI 20, Augustana 14
1976	UNI 37, Morningside 7
1977	Augustana 35, UNI 27
1978	Western Illinois 21, UNI 7
1979	UNI 20, Akron 17
1980	UNI 41, Southwest Missouri St. 0
1981	Northern Michigan 17, UNI 13
1982	Idaho 38, UNI 13
1983	UNI 41, Wisconsin-LaCrosse 0
1984	UNI 24, Southwest Missouri St. 10
1985	UNI 24, Indiana St. 7
1986	UNI 45, Southwest Missouri St. 3
1987	Montana 33, UNI 16
1988	Western Illinois 28, UNI 27
1989	UNI 39, Ferris St. 3
1990	UNI 31, Illinois St. 0
1991	UNI 56, Morgan St. 6
1992	UNI 41, Illinois St. 14
1993	UNI 17, Indiana St. 10
1994	McNeese St. 34, UNI 24



#### OPPONENTS

#### PANTHERS Vs. INDIVIDUAL OPPONENTS

						First	Last	Last	Score
OPPONENT	G	W	L	T	PCT.	Game	Game	UNI	OPP
Akron	2	1	1	0	.500	1978	1979	20	17
AR-Pine Bluff	1	1	0	0	1.000	1986	1986	36	7
Arkansas State	1	1	0	0	1.000	1987	1987	49	28
Arkansas Tech	1	1	0	0	1.000	1980	1980	49	10
Augustana	32	23	9	0	.719	1947	1991	45	22
Boise State	1	0	1	0	.000	1990	1990	3	20
Boston University	1	0	1	0	.000	1993	1993	21	27
Bowling Green	1	0	1	0	.000	1947	1947	7	19
Bradley	4	4	0	0	1.000	1958	1962	27	6
Buena Vista	6	4	2	0	.667	1916	1927	6	0
Camp Dodge	1	1	0	0	1.000	1918	1918	19	0
Camp Funston	1	0	1	0	.000	1917	1917	0	32
Cedar Falls HS	1	1	0	0	1.000	1896	1896	6	2
Cedar Valley Sem.	1	1	0	0	1.000	1896	1896	12	0
Central (IA)	1	1	0	0	1.000	1945	1945	38	14
Central Michigan	4	0	4	0	.000	1953	1970	9	27
Central Missouri	2	2	0	0	1.000	1983	1984	34	0
Charles City	3	3	0	0	1.000	1905	1909	28	0
Coe	31	13	16	2	.452	1895	1953	21	7
Clarion Univ.	1	1	0	0	1.000	1990	1990	52	12
Colorado State	2	0	> 1	1	.250	1925	1926	0	12
Cornell (IA)	16	9	5	2	.625	1899	1935	0	0
Creighton (NE)	3	1	2	0	.333	1904	1940	0	20
Dayton	1	0	1	0	.000	1948	1948	7	33
Delaware State	1	1	0	0	1.000	1985	1985	37	17
Des Moines	7	4	3	0	.571	1901	1928	12	7
Drake	43	17	25	1	.407	1900	1985	9	24
Dubuque	7	2	4	1	.357	1914	1924	19	6
Eastern Illinois	19	12	6	1	.658	1975	1994	19	7
E. Kentucky	1	0	1	0	.000	1971	1971	7	21
E. Michigan	8	3	5	0	.375	1930	1968	7	34
E. Washington	4	4	0	0	1.000	1985	1994	27	17
Ellsworth	17	13	4	0	.765	1897	1925	30	0
Emporia State	4	2	2	0	.500	1938	1948	0	26
Evansville	1	1	0	0	1.000	1980	1980	63	33
Fairbank HS	1	1	0	0	1.000	1908	1908	54	0
Fort Hays	1	1	0	0	1.000	1989	1989	43	15
Ferris State	1	1	0	0	1.000	1989	1989	39	3
Georgia Southern	1	0	1	0	.000	1985	1985	33	40
Grand Valley	1	1	0	0	1.000	1981	1981	21	20
Grinnell	15	5	7	3	.433	1899	1938	10	0
Hamline	2	1	1	0	.500	1945	1946	46	6
Haskell	1	1	0	0	1.000	1936	1936	21	0
Hastings	1	1	0	0	1.000	1955	1955	26	7
Hillsdale	1	0	1	0	.000	1960	1960	6	17
Idaho	5	2	3	0	.400	1981	1994	12	21
Idaho State	2	2	0	0	1.000	1990	1992	49	11
Illinois State	11	9	2	0	.818	1972	1994	24	17
Indiana State	11	8	3	0	.727	1983	1994	11	10
lowa	11	1	10	0	.091	1898	1914	0	95
Iowa State	19	3	13	3	.237	1899	1994	28	14
Iowa Training	3	2	0	1	.833	1903	1905	12	6
lowa Wesleyan	7	7	0	0	1.000	1914	1928	34	0
Jacksonville St.	1	1	0	0	1.000	1993	1993	35	14
Kansas State	3	3	0	0	1.000	1985	1989	10	8
Kansas StPitt.	4	3	1	0	.750	1940	1974	31	22
Lamar Tech	1	1	0	0	1.000	1964	1964	19	17
Leander Clark	6	2	1	3	.583	1897	1913	0	0
Lennox	6	4	2	0	.667	1895	1910	63	0
Letinox	0	4	2	U	.007	1073	1710	03	U

OPPONENT	G	w	L	т	PCT.	First Game	Last Game	Last	Score OPP
Light Guards	1	,0	1	0	.000	1902	1902	8	16
Loras	11	7	2	2	.727	1902	1902	19	14
Luther	10	6	3	1	.650	1925	1934	0	0
Mankato State	14	9	2	3	.750	1955	1989	14	22
Marshall	1	0	1	0	.000	1991	1991	13	41
McNeese State	6	4	2	0	.667	1986	1994	24	34
Minnesota	1	0	1	0	.000	1987	1987	7	24
Minnesota-Morris	1	0	1	0	.000	1979	1979	0	13
Montana	3	0	3	0	.000	1981	1994	20	23
-Montana State	2	1	1	0	.500	1986	1987	53	7
Moorhead State	1	1	0	0	1.000	1993	1993	48	0
Morgan State	2	2	0	0	1.000	1988	1991	56	6
Morningside	49	35	11	3	.745	1903	1977	30	13
Nebraska-Omaha	12	6	5	1	.542	1936	1981	42	13
Nevada-Las Vegas	1	0	1	0	.000	1975	1975	30	48
Nevada-Reno	1	0	1	0	.000	1982	1982	0	37
NE Louisiana	1	0	1	0	.000	1987	1987	41	44
NE Missouri St.	8	5	3	0	.625	1925	1985	41	34
Northern Arizona	2	1	1	0	.500	1988	1990	36	16
Northern Illinois	3	2	1	0	.667	1927	1964	9	14
Northern Michigan	17	5	12	0	.294	1963	1984	44	24
North Dakota	37	25	12	0	.676	1936	1978	35	17
North Dakota St.	40	22	18	0	.550	1938	1982	7	12
NW Missouri St.	3	3	0	0	1.000	1983	1985	49	0
Oklahoma State	1	0	1	0	.000	1990	1990	23	33
Parsons	8	4	3	1	.563	1920	1929	19	6
Pittsburgh	1	0	1	0	.000	1988	1988	10	59
Reinbeck HS	1	1	0	0	1.000	1896	1896	28	10
Simpson	18	6	9	3	.417	1900	1940	52	7
South Dakota	39	21	17	1	.551	1899	1982	41	24
South Dakota St.	40	22	16	2	.575	1935	1979	7	14
SE Missouri St.	2	1	1	0	.500	1980	1982	17	20
Southern Illinois	13	7	6	0	.538	1965	1994	39	7
SW Missouri St.	15	12	3	0	.800	1980	1994	12	7
SW Texas State	2	1	1	0	.500	1993	1994	19	20
St. Ambrose	2	0	1	1	.250	1923	1924	0	3
St. Cloud State	2	2	0	0	1.000	1976	1977	27	14
St. Thomas	2	1	0	1	.750	1926	1927	6	6
Still	1	1	0	0	1.000	1921	1921	66	0
Upper Iowa	20	10	7	3	.575	1895	1928	13	13
Waterloo HS	7	7	0	0	1.000	1896	1912	39	0
Waterloo YMCA	1	1	0	0	1.000	1898	1898	23	0
Wayne State (NE)	2	2	0	0	1.000	1976	1988	77	0
Weber State	3	2	1	0	.667	1978	1991	38	21
Western Illinois	23	16	7	0	.696	1967	1994	36	27
Western Kentucky	4	2	2	0	.500	1975	1992	34	6
Western Michigan	17	4	11	2	.294	1930	1949	6	20
Western Union	2	1	1	0	.500	1923	1926	23	0
Wheaton	1	1	0	0	1.000	1960	1960	21	18
William Penn	20	10	5	5	.750	1901	1932	13	0
Winona State	1	1	0	0	1.000	1984	1984	37	0
WI-LaCrosse	1	1	0	0	1.000	1983	1983	41	0
WI-Platteville	1	1	0	0	1.000	1915	1915	82	0
WI-Stevens Point	1	1	0	0	1.000	1972	1972	40	6
WI-Whitewater	4	4	0	0	1.000	1975	1984	73	7
Woodbine	1	1	0	0	1.000	1901	1901	12	6
Wyoming	1	0	1	0	.000	1993	1993	42	45
Youngstown State	9	5	4	0	.600	1978	1992	7	19

# 1994 REVIEW



# GAME-BY-GAME

### UNI VS.

#### Sept. 3, 1994, at Ames, IA

Northern Iowa	7	7	14	0	28
Iowa State	0	0	6	8	14

HIGHLIGHTS: The Panthers completely dominated their 1-A intrastate rivals, defeating the Cyclones for the second consecutive time. UNI jumped out to a 7-0 lead on its first possession when senior quarterback Brett O'Donnell in his first collegiate start found tight end Lincoln Sharar in the corner of the endzone. After going up 21-0, ISU scored six quick points on two field goals, the second coming following Jeff Stovall's second fumble of the day. ISU was successful on its first of two onside kicks immediately thereafter, but Jason McCleary intercepted a pass and returned it 15 yards to UNI's 39. Stovall scored two minutes later to put the Panthers up 28-6.

#### SCORING SUMMARY:

UNI —	Lincoln Sharar 7 pass from Brett
	O'Donnell (Matt Waller Kick) (9:36
	1st)

UNI — Jake Kothe 21 pass from O'Donnell (Waller Kick) (:27 2nd)

UNI — Jeff Stovall 1 run (Waller Kick) (12:00 3rd)

ISU — Ty Stewart 43 field goal (8:16 3rd)
ISU — Stewart 40 field goal (6:36 3rd)

UNI — Stovall 5 run (Waller Kick) (2:43 3rd) ISU — Todd Doxzon 4 run (Graston Norris Run) (3:30 4th)

TEAM STATS:	UNI	ISU
First Downs	21	18
Rushes/Yards	44/176	61/179
Passing Yards	194	70
Att/Com/Int	21/15/0	15/7/1
Punts/Avg	5/42.2	7/38.6
Fumbles/Lost	2/2	3/1
Penalties/Yards	3/25	2/27

#### **RUSHING LEADERS:**

UNI — Jeff Stovall 23-99, 2 TDs; Jason Hamrock 8-40, 0 TDs.

ISU — Jim Knott 15/66, 0 TDs; Jahi Arnold 9-39, 0 TDs

#### PASSING LEADERS:

UNI — Brett O'Donnell 18-14-0, 185 yards, 2 TDs; Chris Berg 3-1-0, 9 yards, 0

ISU - Todd Doxzon 15-7-1, 70 yards, 0 TDs.

#### RECEIVING LEADERS:

UNI — Dedric Ward 3-67, 0 TDs; Anthony Taylor 4-50, 0 TDs.

ISU — Mike Horacek 4-45, 0 TDs; Jim Knott 1-10, 0 TDs.

#### TACKLE LEADERS:

UNI — Paul Wolf 10-6, Andre Allen 7-6, Marc Delaere 10-3.

ISU — Matt Nitchie 2-8, Tim Sanders 0-8.

#### UNI VS. SOUTHWEST TEXAS STATE

#### Sept. 8, 1994, at San Marcos, TX

Northern Iowa	0	0	13	6	19
Southwest					
Texas State	0	3	14	3	20

HIGHLIGHTS: The Panthers were unable to generate any first-half offense and held the Bobcats to only a field goal with the help of a goalline stand with 2:06 left in the first period. The field goal was set up by a Brett O'Donnell interception. UNI's special teams, usually a strong suit, had problems with a blocked punt recovered for a TD and a blocked field goal with one second left in the game that if successful, would have given the Panthers the win. STS ended up with a possession time of 37:22 to UNI's 22:38. Dedric Ward had a career-high 185 yards receiving on seven catches.

#### SCORING SUMMARY:

STS — Whitehead 39 field goal (13:23 2nd)

UNI — Dedric Ward 53 pass from Brett O'Donnell (Matt Waller Kick Failed) (11:23 3rd)

STS — Miller 22 punt return (Whitehead Kick) (8:53 3rd)

UNI — Ward 55 pass from O'Donnell (Waller Kick) (5:57 3rd)

STS — Rogers 2 rush (Whitehead Kick) (1:59 3rd)

UNI — Waller 46 field goal (14:43 4th)
UNI — Waller 34 field goal (5:53 4th)

UNI — Waller 34 field goal (5:53 4th)
STS — Whitehead 47 field goal (1:17 4th)

TEAM STATS:	UNI	STS
First Downs	17	19
Rushes/Yards	30/133	49/182
Passing Yards	219	101
Att/Com/Int	32/12/1	16/7/0
Punts/Avg	3/31.3	5/44.4
Fumbles/Lost	0/0	1/0
Penalties/Yards	10/82	10/90

#### **RUSHING LEADERS:**

UNI — Jeff Stovall 17-99, 0 TDs; Brett 0'Donnell 4-18, 0 TDs.

STS — Wilkerson 34-184, 0 TDs; Mathis 3-7, 0 TDs.

#### PASSING LEADERS:

UNI — Brett O'Donnell 32-12-1, 219 yards, 2 TDs.

STS — Rogers 11-4-0, 67 yards, 0 TDs; Dyson 5-3-0, 34 yards, 0 TDs.

#### RECEIVING LEADERS:

UNI — Dedric Ward 7-185, 2 TDs; Anthony Taylor 2-18, 0 TDs.

STS — McGarrahan 2-38, 0 TDs; Hygh 2-31, 0 TDs.

#### TACKLE LEADERS:

UNI — Andre Allen 6-4, Kevin Hammond 9-1, Scott Durflinger 7-1, Myron Glass 6-2.

STS — Collins 1-10, Reid, 4-7.

## UNI VS. SOUTHWEST

#### Sept. 17, 1994, at Cedar Falls, IA

Southwest
Missouri State 7 0 0 0 7
Northern Iowa 0 3 3 6 12

HIGHLIGHTS: UNI placekicker Matt Waller was named the Gateway Conference's Special Teams Player of the Week after accounting for all of UNI's points on four field goals. Leading rusher Jeff Stovall fractured his arm late in the second quarter. It was the Panthers' first time since the 1990 playoff loss to Boise State that they hadn't scored a TD and was the first time they won a game without a TD since the 2-0 win against Morningside in 1966.

#### SCORING SUMMARY:

SMSU — Matt Hosey 31 run (Wayne Boyer Kick) (2:36 1st)

UNI — Matt Waller 31 field goal (:06 2nd)
UNI — Waller 43 field goal (12:39 3rd)
UNI — Waller 44 field goal (14:11 4th)

UNI — Waller 47 field goal (7:33 4th)

TEAM STATS:	SMSU	UNI
First Downs	14	15
Rushes/Yards	46/204	32/77
Passing Yards	51	190
Att/Com/Int	17/9/0	32/18/1
Punts/Avg	7/36.2	7/36.1
Fumbles/Lost	3/2	0/0
Penalties/Yards	4/42	6/56

#### RUSHING LEADERS:

SMSU — Matt Hosey 26-156, 1 TD; Dee DeBro 13-49, 0 TDs.

UNI — Jeff Stovall 9-42, 0 TDs; Jason Hamrock 10-32, 0 TDs.

#### PASSING LEADERS:

SMSU— Jeremy Hoog 17-9-0, 51 yards, 0 TDs.

UNI — Brett O'Donnell 30-18-0, 190 yards, 0 TDs; Chris Berg 2-0-1, 0 yards, 0 TDs.

#### RECEIVING LEADERS:

SMSU — Joel Heman 2-16, 0 TDs; Brad Duke 4-15, 0 TDs; Deshane Reed 1-15, 0 TDs.

UNI — Dedric Ward 7-79, 0 TDs; Matt Harken 3-37, 0 TDs; Jake Kothe 3-31, 0 TDs, Sylvester Brown 3-27, 0 TDs.

#### TACKLE LEADERS:

SMSU— Shumone Burnett 8-1, Jamie Hoskins 7-2.

UNI — Scott Durflinger 11-2, Paul Wolf 7-4; Kevin Hammond 5-5.

#### UNI VS. MCNEESE STATE

#### Sept. 24, 1994, at Cedar Falls, IA

McNeese State 0 24 7 3 32 Northern Iowa 10 7 0 7 24

HIGHLIGHTS: UNI's loss snapped its 29-game regular-season home winning streak and a five-game Homecoming victory streak. It was the fifth sellout in Dome history. UNI went up 17-10 on a TD run by Nebraska transfer Marvin Sims, his first action of the year after returning from preseason finger surgery, but he played little in the second half after separating his shoulder. Brett O'Donnell's second interception of the afternoon thwarted any last-minute UNI heroics. UNI had a 33:16 to 26:44 edge in time of possession.

#### SCORING SUMMARY:

UNI — Matt Waller 45 field goal (9:11 1st)
UNI — Anthony Taylor 8 run (Waller Kick)
(3:05 1st)

MSU — Jose Larios 41 field goal (14:18 2nd)

MSU — Kerry Joseph 10 run (Larios Kick) (12:02 2nd)

UNI — Marvin Sims 4 run (Waller Kick) (8:31 2nd)

MSU — Patrick Hunter 83 fumble return (Larios Kick) (6:31 2nd)

MSU — Chad Reeves 85 interception return (Larios Kick) (:00 2nd)

MSU — Chris Fontenette 11 run (Larios Kick) (6:23 3rd)

UNI — Brett O'Donnell 1 run (Waller Kick) (11:43 4th)

MSU — Larios 20 field goal (3:02 4th)

**TEAM STATS:** MSU UNI First Downs 17 25 Rushes/Yards 43/186 34/72 Passing Yards 87 296 Att/Com/Int 18/10/2 40/26/3 Punts/Avg 4/44.5 3/383 Fumbles/Lost 1/0 3/2 Penalties/Yards 7/48 6/56

#### RUSHING LEADERS:

MSU — Kerry Joseph 15-78, 1 TD; Henry Fields 15-56, 0 TDs; Chris Fontenette 7 37. 0 TDs.

UNI — Marvin Sims 17-55, 1 TD; James Porter 3-13, 0 TDs.

#### **PASSING LEADERS:**

MSU — Kerry Joseph 18-10-2, 87 yards, 0 TDs.

JNI — Brett O'Donnell 33-23-2, 256 yards, 0 TDs; Chris Berg 7-3-1, 40 yards, 0 TDs.

#### RECEIVING LEADERS:

MSU — Simon 2-21, 0 TDs; Terence Davis 2-18, 0 TDs

UNI — Dedric Ward 5-94, 0 TDs; Jake Kothe 7-72, 0 TDs; Matt Harken 5-53, 0 TDs; Lincoln Sharar 3-37, 0 TDs.

#### TACKLE LEADERS:

MSU — Vincent Landrum 8-1, Chad Reeves 7-1, Clyde Williams 8-0.

UNI — Paul Wolf 9-3, Andre Allen 8-5, Brad Remmert 5-3, Jason McCleary 5-3.

# 1994 REVIEW



### GAME-BY-GAME

#### UNI VS. INDIANA STATE

Oct. 1, 1994, at Terre Haute, IN

Northern Iowa 0 8 3 0 11 Indiana State 0 0 8 2 10

HIGHLIGHTS: ISU's Tom Allison missed a 43yard field goal and UNI gained a minus-nine yards in total offense in the first quarter. Allison missed a 48-yard field goal with 11:01 left in the game. With 5:54 remaining, UNI's Marvin Sims fumbled and ISU recovered on the Panther 30. However, Allison's 26-yard attempt with 3:23 left was wide right. With UNI regular snapper John Lee sidelined with a knee injury, punter Ryan Elsbernd threw the ball into the endzone on a low snap preventing his second block of the day and the Panthers took the safety with 2:29 left in the game. UNI's defense held. The Panthers outgained the fifth-best defensive team in the country and held the league's leading rusher to only 68 yards. ISU, ranked eighth in rushing offense, gained only 93 total on the ground. Sims gained a career high 112 yards only one week after separating his shoulder. Jeff Stovall saw action only as a blocking back. Both teams' kickers missed three field goals each.

#### SCORING SUMMARY:

UNI — Dedric Ward 3 pass from Brett O'Donnell (Jake Kothe Run) (11:04 2nd)

ISU — David Wright 42 pass from Tom Cerasani (Jason Potter Run) (10:57 3rd)

UNI — Matt Waller 33 field goal (6:50 3rd)
UNI — Safety (Ryan Elsbernd runs out of endzone) (2:29 4th)

UNI	ISU
15	13
38/105	36/93
221	178
25/12/0	32/14/0
6/39.2	7/40.3
2/1	0/0
9/83	6/40
	15 38/105 221 25/12/0 6/39.2 2/1

#### **RUSHING LEADERS:**

UNI — Marvin Sims 20-112, 0 TDs; Sylvester Brown 12-17, 0 TDs.

ISU — David Wright 20-68, 0 TDs; Jason Potter 9-31, 0 TDs.

#### **PASSING LEADERS:**

UNI — Brett O'Donnell 25-12-0, 221 yards, 1 TD.

ISU — Tom Cerasani 32-14-0, 178 yards, 1 TD.

#### RECEIVING LEADERS:

UNI — Dedric Ward 5-105, 1 TD; Jake Kothe 2-64, 0 TDs.

ISU — Micah Reid 4-81, 0 TDs; David Wright 1-41, 1 TD.

#### **TACKLE LEADERS:**

UNI — Marc Delaere 7-4, Myron Glass 5-4, Paul Wolf 5-3, Scott Durflinger 4-4.

ISU — Mike Likens 8-4, Dan Brandenburg 9-0, Richard Moss 2-5, Mike Nelson 2-5.

#### UNI VS. EASTERN ILLINOIS

Oct. 8, 1994, at Charleston, IL

Northern Iowa 3 16 0 0 19 Eastern Illinois 0 0 7 0 7

HIGHLIGHTS: Matt Waller kicked a careerlong 50 yard field goal with 6:25 left in the first period and UNI never looked back. Cory Burkle blocked a 32-yard field goal attempt by Steve Largent with seven seconds left in the quarter. Steve Salinas blocked an EIU punt and Paul Wolf recovered the ball in the endzone for the TD. UNI's margin of victory was the widest margin for either team since EIU's 13-0 win in 1983. UNI's last big margin was 38-17 in 1981. Sylvester Brown finished the day with a career-high 84 yards rushing.

#### SCORING SUMMARY:

UNI — Matt Waller 50 field goal (6:25 1st)
UNI — Paul Wolf blocked punt in endzone
(Waller Kick) (11:30 2nd)

UNI — Sylvester Brown 39 run (Jake Kothe Run Failed) (9:06 2nd)

UNI — Waller 28 field goal (:04 2nd)
EIU — Willie High 2 run (Steve Largent
Kick) (4:45 3rd)

TEAM STATS:	UNI	EIU
First Downs	12	11
Rushes/Yards	33/92	49/158
Passing Yards	116	129
Att/Com/Int	22/9/1	22/10/1
Punts/Avg	5/32.8	4/34.3
Fumbles/Lost	3/2	2/1
Penalties/Yards	4/45	8/57

#### **RUSHING LEADERS:**

UNI — Sylvester Brown 7-84, 1 TD; Jeff Stovall 10-21, 0 TDs.

EIU — Willie High 32-139, 1 TD; Bill Korosec 7-51, 0 TDs.

#### PASSING LEADERS:

UNI — Brett O'Donnell 22-9-1, 116 yards, 0 TDs.

EIU — Pete Mauch 22-10-1, 129 yards, 0 TDs.

#### RECEIVING LEADERS:

UNI — Dedric Ward 4-63, 0 TDs; Anthony Taylor 3-32, 0 TDs.

EIU — Bill Korosec 4-50, 0 TDs; Chris Hicks 3-38, 0 TDs.

#### TACKLE LEADERS:

UNI — Scott Durflinger 10-9, Brian Moretz 6.5-4, Andre Allen 8.5-2, Paul Wolf 6-4.

EIU — Curt Ringhofer 4-3, James Dorsey 3-4, Matt Sweeney 3-3.

### UNI VS. ILLINOIS STATE

Oct. 22, 1994, at Cedar Falls, IA

Illinois State 0 3 6 8 17 Northern Iowa 7 14 0 3 24

**HIGHLIGHTS:** The Redbirds had one more chance at the end of the game to score a possible tie, but failed to move the ball on their last drive.

#### SCORING SUMMARY:

UNI — Brett O'Donnell 1 run (Matt Waller Kick) (2:02 1st)

ISU — Todd Kurz 37 field goal (12:40 2nd)
UNI — Jeff Stovall 20 run (Waller Kick) (7:09

UNI — Stovall 8 run (Waller Kick) (1:16 2nd)

ISU — Jack Schweiger 1 pass from Joel Bosman (Bosman Pass Fails) (3:06 3rd)

UNI — Waller 32 field goal (14:08 4th)

ISU — Kyle Robinson 34 pass from Bosman (Maceo Rainey Run) (3:23 4th)

TEAM STATS:	ISU	UNI
First Downs	21	14
Rushes/Yards	31/66	41/184
Passing Yards	384	136
Att/Com/Int	47/29/2	23/12/0
Punts/Avg	6/40.5	8/40.8
Fumbles/Lost	1/0	1/1
Penalties/Yards	3-21	8-66

#### **RUSHING LEADERS:**

ISU — Hickey Thompson 7-21, 0 TDs; Will Hill 7-18, 0 TDs.

UNI — Jeff Stovall 21-117, 2 TDs; Marvin Sims 12-47, 0 TDs.

#### PASSING LEADERS:

ISU — Joel Bosman 41-26-2, 361 yards, 2 TDs; Danny Barnett 5-3-0, 23 yards, 0 TDs.

UNI — Brett O'Donnell 23-12-0, 136 yards, 0 TDs.

#### **RECEIVING LEADERS:**

ISU — Kyle Robinson 5-135, 1 TD; Kevin Dixson 9-115, 0 TDs.

JNI — Dedric Ward 3-55, 0 TDs; Matt Harken 3-25, 0 TDs.

#### **TACKLE LEADERS:**

ISU — Duane Butler 8-1, Bill Randles 7-1.

UNI — Andre Allen 9-2, Derrick Marbles 9-2.

#### UNI VS. WESTERN ILLINOIS

Oct. 29, 1994, at Cedar Falls, IA

Western Illinois 0 19 0 8 27 Northern Iowa 14 0 9 13 36

HIGHLIGHTS: UNI claimed its fifth straight Gateway Conference title and trip to the 1-AA playoffs. Western was in second place in the league heading into the game. The Leathernecks led 19-14 at the half, capitalizing on three UNI turnovers to garner 16 of the 19 points. Matt Martin scored on a six-yard pass following a Brett O'Donnell interception; Charles Bodady blocked a punt and returned it 28 yards for a TD and Keith Jones kicked a 29-yard field goal following a Sylvester Brown strip of the ball. UNI's Matt Waller kicked a 23-yard field goal in the third period after Myron Glass blocked a Jones' 43-yard field goal attempt. Marvin Sims rushed for a career-high 122 yards, while Jeff Stovall had his second straight game over 100 yards. It was the first time since 1985 that UNI had a pair of running backs rush for over 100 yards in the same game.

#### SCORING SUMMARY:

UNI — Jeff Stovall 5 run (Matt Waller Kick) (10:27 1st)

UNI — Brett O'Donnell 1 run (Waller Kick) (7:57 1st)

WIU — Matt Martin 6 pass from Rob St. Sauver (Keith Jones Kick) (12:18 2nd)

WIU — Chuck Bodady 28 blocked punt return (Jones Kick Fails) (10:42 2nd)

WIU — Jones 29 field goal (8:26 2nd) WIU — Jones 32 field goal (1:54 2nd)

UNI — Waller 23 field goal (8:41 3rd)
UNI — Marvin Sims 48 run (Stovall Run Fails)

(5:12 3rd)
UNI — Sims 18 run (Waller Kick) (10:53 4th)

WIU — Tim Ardis 19 pass from St. Sauver (Kendall McDonald Run) (7:09 4th)

UNI — Stovall 2 run (Waller Kick Fails) (2:11 4th)

TEAM STATS:	WIU	UNI
First Downs	18	25
Rushes/Yards	27/41	47/295
Passing Yards	268	170
Att/Com/Int	37/24/1	19/12/2
Punts/Avg	2/54.0	3/20.7
Fumbles/Lost	2/1	1/1
Penalties/Yards	13/137	10/101

#### RUSHING LEADERS:

WIU — Tim Ardis 10-28, 0 TDs; Kendall McDonald 7-21, 0 TDs; Greg Scott 5-21, 0 TDs.

UNI — Jeff Stovall 23-137, 2 TDs; Marvin Sims 13-122, 2 TDs.

#### PASSING LEADERS:

WIU — Rob St. Sauver 36-24-1, 268 yards, 2 TDs.

UNI — Brett O'Donnell 19-12-2, 170 yards, 0 TDs.

#### RECEIVING LEADERS:

WIU — Gunnard Twyner 5-105, 0 TDs; Dennis Riccio 5-61, 0 TDs.

UNI — Anthony Taylor 2-56, 0 TDs; Matt Harken 4-52, 0 TDs.

#### TACKLE LEADERS:

WIU — Frank Spraggins 8-6, Hiawatha Phifer 4-9; Jason Vasconez 3-8.

UNI — Brian Moretz 6-3, Paul Wolf 7-2, Scott Durflinger 7-2.

# 1994 REVIEW



# GAME-BY-GAME

### UNI VS.

May 5	, 1994	at Me	ne cow	In
MOAYO	, 1774	, at mi	JSCOW,	ıv

Northern Iowa	0	0	6	6	12
Idaho	0	0	14	7	21

HIGHLIGHTS: UNI's eighth-ranked Panthers fell to sixth-ranked Idaho. The Vandals had been averaging 43.5 points but were held scoreless in the first half. UNI's Matt Waller missed a 37-yard field goal and Idaho's Ryan Woolverton missed attempts from 44 and 48 yards. Ul's Sherriden May tied a 1-AA career record with 60 TD runs. UNI had a TD nullified on a holding penalty with 1:40 left in the third quarter and Waller's ensuing 40-yard attempt was wide left. Jeff Stovall had his third consecutive 100-yard game, while Dedric Ward had a career-high 11 catches. Ryan Elsbernd was named the Gateway Special Teams Player of the Week after punting nine times for a 44.1 average, along with a careerhigh 60-yarder. The loss broke a two-game winning streak against Idaho and was the first loss to a Big Sky team since the 20-3 loss to Boise State in the first round of the 1990 1-AA playoffs.

#### SCORING SUMMARY:

UNI -	Matt Waller 46 field goal (11:18 3rd)
UI —	Joel Thomas 18 run (Ryan

Woolverton Kick) (7:03 3rd)
UNI — Waller 29 field goal (5:34 3rd)

UI — Waller 29 field goal (5:34 3rd)

Sherriden May 70 run (Woolverton Kick) (4:35 3rd)

UI — Andy Gilroy 2 pass from Brian Brennan (Woolverton Kick) (1:42 4th)

UNI — Dedric Ward 13 pass from Brett O'Donnell (Pass Fails) (:38 4th)

TEAM STATS:	UNI	UI
First Downs	17	19
Rushes/Yards	38/79	35/200
Passing Yards	274	205
Att/Com/Int	40-19-1	32-19-1
Punts/Avg	9/44.1	8/45.6
Fumbles/Lost	1/0	1/1
Penalties/Yards	7/48	8/64

#### **RUSHING LEADERS:**

UNI — Jeff Stovall 19-101, 0 TDs; Sylvester Brown 1-7, 0 TDs; Jason Hamrock 1-7, 0 TDs.

UI — Sherriden May 20-168, 1 TD; Joel Thomas 7-64, 1 TD.

#### PASSING LEADERS:

UNI — Brett O'Donnell 40-19-1, 274 yards, 1 TD.

UI — Brian Brennan 32-19-1, 205 yards, 1 TD.

#### RECEIVING LEADERS:

UNI — Dedric Ward 11-168, 1 TD; Anthony Taylor 2-38, 0 TDs; Jake Kothe 4-37, 0 TDs.

UI — Dwight McKinzie 3-69, 0 TDs; Andy Gilroy 4-39, 1 TD.

#### **TACKLE LEADERS:**

UNI — Andre Allen 9-3, Scott Durflinger 7-5, Jason McCleary 8-4.

UI — Hill 11-3, D. Smith 7-3, R. Smith 8-1.

#### UNI VS. SOUTHERN ILLINOIS

#### Nov. 12, 1994, at Carbondale, IL

Northern Iowa 10 22 7 0 3 Southern Illinois 0 0 7 0

HIGHLIGHTS: The Panthers, ranked 14th, wrapped up league play with its first undefeated mark since the 1987 season. Reserve signal caller Chris Berg directed the attack most of the second half. Every player saw action, including third-string quarterback Steve Beard, his first action of the year. Reserve tight end Greg Hawthorne caught his first collegiate pass, as did reserve split end Andy Lafollette. Troy Dooley carried the ball for the first time after seeing action as a blocking back. James Porter had a career-high 76 yards on 12 carries.

#### SCORING SUMMARY:

UNI — Matt Waller 42 field goal (7:24 1st)
UNI — Dedric Ward 16 pass from Brett

UNI — O'Donnell (Waller Kick) (1:17 1st)

Matt Harken 4 pass from O'Donnell
(Waller Kick) (14:18 2nd)

UNI — Sylvester Brown 7 run (Waller Kick) (4:37 2nd)

UNI — Ward 24 pass from 0'Donnell (0'Donnell Run) (1:11 2nd)

UNI — James Porter 1 run (Waller Kick) (12:47 3rd)

SIU — Melvin Dukes 2 run (Ryan Given Kick) (6:37 3rd)

TEAM STATS:	UNI	SIU
First Downs	24	9
Rushes/Yards	54/207	30/69
Passing Yards	250	84
Att/Com/Int	30/20/1	24/11/2
Punts/Avg	4/32.0	8/40.6
Fumbles/Lost	1/1	2/1
Penalties/Yards	5/45	10/64

#### **RUSHING LEADERS:**

UNI — James Porter 12-76, 1 TD; Jeff Stovall 13-52, 0 TDs.

SIU — William Tolen 12-44, 0 TDs; Melvin Dukes 9-19, 1 TD.

#### PASSING LEADERS:

UNI — Brett O'Donnell 21-14-1, 191 yards, 3 TDs; Chris Berg 7-4-0, 37 yards, 0 TDs; Steve Beard 2-2-0, 22 yards, 0 TDs.

SIU — David Pierson 20-10-2, 72 yards, 0 TDs; Jones 4-1-0, 12 yards, 0 TDs.

#### RECEIVING LEADERS:

UNI — Dedric Ward 6-115, 2 TDs; Matt Harken 3-24, 1 TD.

SIU — Damon Jones 3-33, 0 TDs; Reggie Fowler 3-13, 0 TDs; William Tolen 2-13, 0 TDs.

#### TACKLE LEADERS:

UNI — Kevin Hammond 8-2, Myron Glass 7-2.

SIU — Seman 8-6, Anderson 9-3.

# UNI VS. EASTERN WASHINGTON

#### Nov. 19, 1994, at Cedar Falls, IA

E. Washington 0 10 0 7 17 Northern Iowa 10 0 10 7 27

HIGHLIGHTS: The Eagles tied the game in the second quarter on a 57-yard fumble return after UNI's offense went to sleep. The Panthers intercepted five EWU passes — one each by Myron Glass, Derrick Marbles and Andre Allen and two by Todd Harrington.

#### SCORING SUMMARY:

UNI — Matt Waller 25 field goal (10:04 1st)
UNI — Jeff Stovall 12 run (Waller Kick) (8:14
1st)

EWU — Tom Zurfluh 43 field goal (2:37 2nd) EWU — Timm Scott 57 fumble return

(Zurfluh Kick) (1:04 2nd)
UNI — Dedric Ward 10 pass from Brett

O'Donnell (Waller Kick) (9:34 3rd)
UNI — Waller 39 field goal (:53 3rd)

EWU — Steve Mattson 30 pass from Torresy Smith (Zurfluh Kick) (5:57 4th)

UNI — Stovall 34 run (Waller Kick) (3:46

EWU	UNI
18	22
35/130	43/130
219	246
42-19-5	40-20-3
7/31.4	4/43.3
0/0	2/1
8/64	6/48
	18 35/130 219 42-19-5 7/31.4 0/0

#### **RUSHING LEADERS:**

EWU — Rex Prescott 11-79, 0 TDs; David Lewis 16-70, 0 TDs.

UNI — Jeff Stovall 20-88, 2 TDs; Sylvester Brown 5-23, 0 TDs; Marvin Sims 11-21, 0 TDs.

#### PASSING LEADERS:

EWU — Todd Bernett 28-11-4, 100 yards, 0 TDs; Torresy Smith 14-8-1, 119 yards, 1 TD.

UNI — Brett O'Donnell 40-20-3, 246 yards, I TD.

#### RECEIVING LEADERS:

EWU — Jason Anderson 8-81, 0 TDs; Phelps 2-42, 0 TDs; Steve Mattson 2-41, 1 TD.

UNI — Dedric Ward 6-69, I TD; Matt Harken 4-62, 0 TDs; Anthony Taylor 4-46, 0 TDs.

#### TACKLE LEADERS:

EWU — Dion Alexander 7-5, Lee Brown 7-4, Evan Brady 7-5.

UNI — Andre Allen 5-4, Paul Wolf 9-0, Scott Durflinger 6-4, Myron Glass 7-2.

#### UNI VS. MONTANA

#### Nov. 26, 1994, at Missoula, MT

Northern Iowa 7 6 0 7 20 Montana 7 10 0 6 23

HIGHLIGHTS: UNI's fifth straight playoff appearance ended for the second year in a row in a first-round loss. UNI had chances to tie the game or go for the win on its last series, but Jeff Stovall was stopped for a loss of three yards on the Montana 16 on a third-and-one play, and Matt Waller's 36-yard field goal attempt was no good with 1:34 left in the game.

#### SCORING SUMMARY:

UM — Damon Boddie 1 run (Andy Larson Kick) (8:53 1st)

UNI — Sylvester Brown 78 run (Matt Waller Kick) (7:33 1st)

UNI — Dedric Ward 15 pass from Brett O'Donnell (14:55 2nd)

UM — Larson 33 field goal (9:42 2nd)

UM — Shalon Baker 18 pass from Dave Dickenson (Larson Kick) (3:30 2nd)

UM — Mike Erhardt 3 pass from Dickenson (Larson Kick Fails) (13:34 4th)

UNI — Ward 62 pass from O'Donnell (Waller Kick) (6:21 4th)

TEAM STATS:	UNI	UM
First Downs	21	21
Rushes/Yards	45/254	31/18
Passing Yards	213	436
Att/Com/Int	22-12-1	51-38-0
Punts/Avg	4/43.3	5/35.8
Fumbles/Lost	4/4	1/1
Penalties/Yards	10/78	12/98

#### **RUSHING LEADERS:**

UNI — Sylvester Brown 13-147, 1 TD; Jeff Stovall 21-67, 0 TDs.

UM — Damon Boddie 15-47, 1 TD; Kelly Stensrud 3-4, 0 TDs; Nathan Dolan 1-4, 0 TDs.

#### PASSING LEADERS:

JNI — Brett O'Donnell 22-12-1, 213 yards, 2 TDs.

UM — Dave Dickenson 50-38-0, 436 yards, 2 TDs.

#### RECEIVING LEADERS:

UNI — Dedric Ward 2-77, 2 TDs; Matt Harken 5-61, 0 TDs.

UM — Shalon Baker 8-145, 1 TD; Mike Erhardt 10-110, 1 TD; Scott Gurnsey 9-104, 0 TDs.

#### **TACKLE LEADERS:**

UNI — Scott Durflinger 9-3, Derrick Marbles 7-4, Jason McCleary 5-4, Myron Glass 8-2, Marc Delaere 7-2.

UM — Mike Goicoechea 2-10, Blaine McElmurry 5-6, Scates 2-8, Dan Downs 2-7.

# 1994 PANTHER



# STATISTICS

#### RUSHING

Player	G/S	Att	Yards	Avg	TDs	LG
Jeff Stovall	11/9	176	823	4.7	8	41
Marvin Sims	9/2	102	408	4.0	3	48
Sylvester Brown	12/3	62	393	6.3	3	68
Jason Hamrock	10/5	31	116	3.7	0	12
James Porter	10/0	25	110	4.4	1	50
Troy Dooley	11/0	5	24	4.8	0	9
<b>Anthony Taylor</b>	12/3	9	19	2.1	1	14
Dedric Ward	12/11	1	0	0.0	0	0
Chris Berg	5/0	5	-1	-0.2	0	12
Steven Beard	1/0	2	-9	-4.5	0	0
Ryan Elsbernd	12/7	1	-11	-11.0	0	0
Brett O'Donnell	12/12	60	-68	-1.1	3	0
UNI	12	479	1804	3.8	19	
Орр	12	473	1526	3.2	9	

#### PASSING

Player	G/S	Com-Att	Pct	Yards	Int/TDs
Brett O'Donnell	12/12	177-325	.545	2317	12/12
Chris Berg	5/0	8-19	.421	86	2/0
Steven Beard	1/0	2-2	1.000	22	0/0
UNI	12	187-346	.541	2525	14/12
Орр	12	197-352	.560	2212	15/9

#### RECEIVING

Player	G/S	No	Yards	Avg	TDs	LG
Dedric Ward	12/11	60	1083	18.1	9	63
Matt Harken	12/12	33	373	11.3	1	34
Anthony Taylor	12/3	23	307	13.4	0	40
Jake Kothe	9/9	20	252	12.6	1	33
Lincoln Sharar	12/0	13	134	10.3	1	20
Jeff Stovall	11/9	12	108	9.0	0	16
Sylvester Brown	12/3	8	79	9.9	0	14
Delond Bush	11/1	5	58	11.6	0	16
Alonzo Clayton	11/1	5	60	12.0	0	26
Jason Hamrock	10/5	2	17	8.5	0	10
Matt Lippman	11/0	2	26	13.0	0	20
Greg Hawthorne	2/0	1	16	16.0	0	16
Andy Lafollette	2/0	1	12	12.0	0	12
Brett O'Donnell	12/12	1	-5	-5.0	0	0
Marvin Sims	9/2	1	5	5.0	0	5
UNI	12	187	2525	13.5	12	63
Орр	12	197	2212	11.2	8	48

#### PUNTING

Player	G	No	Yards	Avg	Blk	LG	
Ryan Elsbernd	12	59	2331	39.5	0	60	
Team	12	3	0	0.0	3	0	
UNI	12	62	2331	37.6	3	60	
Орр	12	71	2783	39.2	1	68	

### FIELD GOALS

Player	G	0-19	20-29	30-39	40-49	50+	Total	LG
<b>Matt Waller</b>	12	0-0	4-5	5-8	7-11	1-3	17-27	50
UNI	12 ,	0-0	4-5	5-8	7-11	1-3	17-27	50
Орр	12	0-0	2-3	4-5	5-11	0-0	11-19	47

#### SCORING

Player	G	TDs	PATs	FGs	Pts
Matt Waller	12	0	24	17	75
<b>Dedric Ward</b>	9	0	0	0	54
Jeff Stovall	11	8	0	0	48
Brett O'Donnell	12	3	1	0	20
Sylvester Brown	12	3	0	0	18
Marvin Sims	9	3	0	0	18
Jake Kothe	9	1	1	0	8
Matt Harken	12	1	0	0	6
<b>James Porter</b>	10	1	0	0	6
Lincoln Sharar	12	1	0	0	6
<b>Anthony Taylor</b>	12	1	0	0	6
UNI	12	31	26	17	271
Орр	12	21	21	11	204

#### **PUNT RETURNS**

Player	G	No	Yards	Avg	TDs	LG	
Jason McCleary	12	15	129	8.6	0	33	
Dedric Ward	12	8	75	9.4	0	35	
Jake Kothe	9	7	43	6.1	0	11	
Steve Salinas	12	1	0	0.0	0	0	
UNI	12	31	247	8.0	0	35	
Opp	12	26	224	8.6	1	28	

### KICKOFF RETURNS

Player	G	No	Yards	Avg	TDs	LG	
Jason McCleary	12	12	246	20.5	0	33	
<b>Anthony Taylor</b>	12	11	271	24.6	0	42	
Myron Glass	12	6	134	22.3	0	29	
Steve Salinas	12	2	22	11.0	0	12	
UNI	12	31	673	21.7	0	42	
Opp	12	42	709	16.9	0	51	

#### INTERCEPTION RETURNS

Player	G	No	Yards	Avg	TDs	LG	
<b>Todd Harrington</b>	12	4	95	23.8	0	45	
Jason McCleary	12	4	53	13.3	0	35	
Myron Glass	12	3	40	13.3	0	20	
Cory Burkle	12	1	21	21.0	0	21	
Scott Durflinger	12	1	0	0.0	0	0	
Andre Allen	12	1	17	17.0	0	17	
Derrick Marbles	12	1	7	7.0	0	7	
UNI	12	15	233	15.5	0	45	
Орр	12	14	117	8.4	0	85	

# 1994 PANTHER



### STATISTICS

#### 1994 DEFENSIVE STATISTICS

Player	G/S	Solo-Asst	Tot	T/Loss	Sks	Fum Rec	PBU
Scott Durflinger	12/12	80-40	120	2/2	2/16	1	3
Andre Allen	12/12	73-39	112	7/33	10/71	0	1
Paul Wolf	12/12	79-30	108	3/7	5/36	1	3
Myron Glass	12.12	64-23	87	1/1	0/0	0	5
Kevin Hammond	12/12	60-25	85	3/21	8/55	1	0
Derrick Marbles	12/12	52-25	77	3/5	0/0	0	2
Jason McCleary	12/12	52-23	75	0/0	1/12	0	5
Brian Moretz	12/12	48-25	73	0/0	6/43	0	2
Todd Harrington	12/12	43-18	61	0/0	0/0	0	8
Marc Delaere	12/3	40-18	58	4/7	3/33	2	3
Cory Burkle	12/10	39-23	51	7/11	0/1	1	3
Ryan Behr	12/12	28-20	48	1/1	2/9	1	0
Brad Remmert	12/0	26-13	39	0/0	0/0	0	0
T.C. Barney	12/0	19-16	35	0.0	3/28	0	0
Maceo Strickland	12/0	. 16-3	19	0/0	0/0	0	2
Glenn Williams	12/0	18-1	19	0/0	0/0	0	2
Jeremy Linsenmeyer	12/0	8-4	12	0/0	1/9	0	0
Tim Miller	10/0	11-0	11	0/0	1/9	0	0
Steve Salinas	12/0	7-4	11	0/0	0/0	1	0
Marcus Easter	12/0	7-2	9	0/0	0/0	0	0
Matt Kelley	12/0	1-4	5	0/0	0/0	0	0
Travis Schipper	5/0	4-1	5	0/0	0/0	0	0
Derek Fulton	6/0	4-0	4	0/0	0/0	0	0
Jeff Helgeson	5/0	1-2	3	0/0	0/0	0	0
Mike Morrison	5/0	1-1	2	0/0	0/0	0	0
Lincoln Sharar	12/0	2-2	2	0/0	0/0	0	0
Scott Streets	8/0	0-2	2	0/0	0/0	0	0
Andy Lafollette	3/0	1-1	1	0/0	0/0	0	0
John Lee	4/0	0-1	1	0/0	0/0	0	0
Walter Nelson	8/0	0-1	1	0/0	0/0	0	0
Brett O'Donnell	12/12	1-1	1	0/0	0/0	lad 0	0
James Penelton	8/0	1-1	1	0/0	0/0	0	0
Matt Waller	12/12	1-1	1	0-0	0-0	0	0
UNI	12	786-353	1139	31/88	42/322	9	37
Орр	12	425-452	877	68/226	18/131	16	37

### HOW UNI FINISHED IN THE GATEWAY

(regular season games on	
Rushing Offense	6th, 141.2 avg
Passing Offense	2nd, 210.2 avg
Total Offense	3rd, 351.36
Scoring Offense	4th, 22.8
Rushing Defense	1st, 137.
Pass Efficiency Defense	
Total Defense	2nd, 298.5
Scoring Defense	2nd, 16.5
Net Punting	
Punt Returns	7th, 8.3
Kickoff Returns	
Turnover Margin	5th, -0.18
Individual Rushing	leff Stovall, 3rd, 75.60 avg
Passing Efficiency	Brett O'Donnell, 4th, 119.

Total Offense	Brett O'Donnell, 2nd, 194.0
	Jeff Stovall, 10th, 75.6
Receptions Per Game	Dedric Ward, 1st, 5.27
Receiving Yards Per Game .	Dedric Ward, 1st, 91.45
All-Purpose Running	Dedric Ward, 4th, 98.27
Interceptions	Todd Harrington, T2nd, .36
	Jason McCleary, T2nd, .36
Punting	Ryan Elsbernd, 5th, 39.24
	None in top 5
Kickoff Returns	None in top 4
Field Goals	
Scoring	
	Jeff Stovall, 10th, 4.8

Returnees in bold

### 1994 TEAM STATISTICS

	UNI	OPF
First Downs		
By Rush		
By Pass		
By Penalty		
Total	228	198
Rushing		
Attempts	47	473
Gained	2194	1910
Lost	390	384
Avg/Game		
TDs	19	9
Passing		
Com/Att	187/346	197/352
Percentage		
Gained	2525	2212
Avg/Game	210.4	184.3
Interceptions	14	15
TDs	12	9
Total Offense		
Plays/Yards	825/4329	825/3738
Avg/Game		
Punting No/Yards	(2/221	71/2702
Avg	37.0	39.2
Net Punting		
Opp. Returns		
Opp. Yards		
Opp. Avg		
Net Avg	34.0	35.7
Returns		
Punt	31/247/8.0	26/224/8.6
Kickoff3		
Interception1	5/233/15.5	14/117/8.4
Fumbles		
No/Lost	19/15	17/8
Penalties		
No/Yards	84/733	01/757
	04//33	
Scoring		
Touchdowns	32	24
PATs (1-Pt)		
PATs (2-Pt)		
Field Goals		
Safeties Points/Avg		
Management of the Control of the Con		204/17.0
Third-Down Conversion		
Made/Att/Pct6	2/167/.371	59/178/.332
Score by Quarters		
UNI68	.8365	55271
Opp14		

#### 1994 GAME-BY-GAME STATISTICS

Game	Pts	1st Downs	Rush-Yds	Pass-Yds	Tot Off	Punts-Avg	Fum-Lost	Pen
UNI	28	21	44-176	15-194	65-370	5-42.2	2-2	3-25
ISU	14	18	61-179	15-70	76-249	7-38.6	3-1	2-27
UNI	19	17	30-133	12-219	62-352	4-23.5	0-0	10-82
STS	20	19	49-182	7-101	65-283	5-44.4	1-0	10-90
SMSU	7	14	46-204	9-51	63-255	7-36.2	3-2	4-42
UNI	12	15	32-77	18-190	64-267	7-36.1	0-0	6-56
MSU	34	17	43-186	10-87	61-273	4-44.5	1-0	7-48
UNI	24	25	34-72	26-296	74-368	3-38.3	3-2	6-56
UNI	11	15	38-105	12-221	63-326	6-39.2	1-1	9-83
INSU	10	13	36-93	14-178	68-271	7-40.3	0-0	6-40
UNI	19	12	33-92	9-116	55-208	5-32.8	3-2	4-45
EIU	7	11	49-158	10-129	71-287	5-27.4	2-1	8-57
ILSU	17	21	31-66	29-384	78-450	6-40.5	1-0	3-21
UNI	24	14	41-184	12-136	58-320	8-40.8	1-1	8-66
WIU	27	18	27-41	24-268	64-309	2-54.0	2-1	13-137
UNI	36	25	47-295	12-170	66-465	3-20.7	1-1	10-101
UNI	12	17	38-79	19-274	78-353	9-44.1	1-0	7-48
UI	21	19	35-200	19-205	67-405	8-45.6	1-1	8-64
UNI	39	24	54-207	20-250	84-457	4-32.0	1-1	5-45
SIU	7	9	30-69	11-84	54-153	8-40.6	2-1	10-64
EWU	17	18	35-130	19-219	77-349	7-31.4	0-0	8-64
UNI	27	22	43-130	20-246	83-376	4-43.3	2-1	6-48
UNI	20	21	45-254	12-213	67-467	4-43.3	4-4	10-78
UM	23	21	31-18	38-436	82-454	5-35.8	1-1	12-98

### 1994 GAME-BY-GAME OFFENSIVE STATISTICS

		,											
Rushing (A-Yd:		STS	SMS	MSU	INSU	EIU	ILSU	WIU	UI	SIU	EWU	UM	
Beard	DNP	DNP	DNP	DNP	DNP	DNP	DNP	DNP	DNP	2-9	DNP	DNP	
Berg	0-0	0-0	1-12	0-0	DNP	DNP	DNP	DNP	DNP	413	DNP	DNP	
Brown	4-4	2-13	4-2	2-11	12-17	7-84	3-26	5-29	1-7	4-28	5-23	13-149	
Dooley	0-0	0-0	0-0	0-0	0-0	0-0	0-0	0-0	0-0	5-24	0-0	0-0	
Hamrock	8-40	3-1	10-32	1-6	DNP	DNP	DNP	0-0	1-7	7-29	0-0	1-1	
O'Donnell	5-15	4-18	414	715	513	417	56	57	734	29	72	5-2	
Porter	4-18	4-2	2-1	3-13	0-0	0-0	0-0	0-0	0-0	12-76	0-0	DNP	
Sims	DNP	DNP	DNP	17-55	20-112	12-4	12-47	13-122	102	3-18	11-21	4-31	
Stovall	23-99	17-99	9-42	DNP	0-0	10-21	21-117	23-137	19-101	13-52	20-88	21-67	
Taylor	0-0	0-0	2-2	4-2	0-0	0-0	0-0	0-0	0-0	2-11	0-0	1-4	
Ward	0-0	0-0	0-0	0-0	0-0	0-0	0-0	1-0	0-0	0-0	0-0	0-0	
UNI	44-176	30-133	32-77	34-72	38-105	33-92	41-184	47-285	38-79	54-207	43-130	45-254	
Орр	61-179	49-182	46-204	43-186	36-93	49-158	31-66	27-41	35-200	30-69	35-130	31-18	
Passing (A-C-Y	ds) ISU	STS	SMS	MSU	INSU	EIU	ILSU	WIU	UI	SIU	EWU	UM	
Beard	DNP	DNP	DNP	DNP	DNP	DNP	DNP	DNP	DNP	2-2-22	DNP	DNP	
Berg	3-1-9	0-0-0	2-0-0	7-3-40	DNP	DNP	DNP	DNP	DNP	7-4-37	DNP	DNP	
	8-14-185	32-12-219	30-18-190	33-23-256	25-12-221	22-9-116	23-12-136	19-12-170	40-19-274	21-14-191	40-20-246	22-12-213	
UNI 2	1-15-194	32-12-219	32-18-190	40-26-296	25-12-221	22-9-116	23-12-136	19-12-170	40-19-274	30-20-250	40-20-246	22-12-213	
Орр	15-7-70	16-7-101	17-9-51	18-10-87	32-14-178	22-10-129	47-29-384	36-24-268	32-19-205	24-11-84	42-19-219	51-38-436	
Receiving (No-	Yds) ISU	STS	SMS	MSU	INSU	EIU	ILSU	WIU	UI	SIU	EWU	UM	
Brown	0-0	0-0	3-27	2-22	0-0	1-14	0-0	0-0	1-5	1-11	0-0	0-0	
Bush	0-0	0-0	0-0	0-0	0-0	0-0	0-0	0-0	0-0	2-17	3-41	0-0	
Clayton	DNP	0-0	0-0	1-7	1-4	0-0	0-0	1-9	1-26	DNP	0-0	1-14	
Dooley	0-0	0-0	0-0	0-0	0-0	0-0	0-0	0-0	0-0	0-0	0-0	0-0	
Hamrock	0-0	0-0	1-10	0-0	DNP	DNP	0-0	0-0	0-0	1-7	0-0	0-0	
Harken	3-24	0-0	3-37	5-53	3-35	0-0	3-25	4-52	0-0	3-24	4-62	5-61	
Hawthorne	0-0	0-0	0-0	0-0	0-0	0-0	0-0	0-0	0-0	1-16	0-0	0-0	
Kothe	1-21	0-0	3-31	7-72	2-64	1-7	2-20	0-0	4-37	DNP	DNP	DNP	
Lafollette	0-0	0-0	0-0	0-0	0-0	0-0	0-0	0-0	0-0	1-12	0-0	0-0	
Lippman	DNP	0-0	0-0	0-0	0-0	0-0	0-0	0-0	0-0	2-26	0-0	0-0	
O'Donnell	0-0	0-0	0-0	15	0-0	0-0	0-0	0-0	0-0	0-0	0-0	0-0	
Porter	0-0	0-0	0-0	0-0	0-0	0-0	0-0	0-0	0-0	0-0	0-0	0-0	
Sharar	2-25	1-2	1-7	3-37	1-13	0-0	1-0	2-29	0-0	1-10	0-0	1-11	
Sims	DNP	DNP	DNP	0-0	0-0	0-0	1-5	0-0	0-0	0-0	0-0	0-0	
Stovall	2-7	2-14	0-0	DNP	0-0	0-0	1-8	2-17	0-0	0-0	3-28	2-34	
Taylor	4-50	2-18	0-0	2-16	0-0	3-32	1-23	2-56	2-38	2-12	4-46	1-16	
Ward	3-67	7-185	7-78	5-94	5-105	4-63	3-55	1-7	11-168	6-115	6-69	2-77	
UNI	15-194	12-219	18-190	26-296	12-221	9-116	12-136	12-170	19-274	20-25	20-246	12-213	
	7-70	7-101	9-51										

#### 1994 GAME-BY-GAME DEFENSIVE STATS

(UT-AT)	ISU	STS	SMS	MSU	INSU	EIU	ILSU	WIU	UI	SIU	EWU	UM
Allen	7-6	6-4	3-3	8-5	4-2	9-2	9-2	5-2	9-3	3-4	5-4	5-2
Barney	1-1	1-3	2-1	1-4	1-0	3-1	1-1	3-2	3-2	2-1	1-0	0-0
Behr	3-2	1-3	2-2	1-1	1-2	6-2	4-1	4-0	1-2	1-1	1-3	3-1
Brinson	0-0	0-0	0-0	0-0	DNP	DNP	0-0	0-0	DNP	DNP	0-0	DNP
Burkle	0-1	2-1	8-1	2-0	4-1	2-3	6-1	3-1	6-0	2-1	2-1	2-1
Davison	DNP	0-0	0-0	0-0	DNP	DNP	0-0	0-0	DNP	DNP	0-0	DNP
Delaere	10-3	5-2	1-0	0-0	7-4	3-2	0-2	1-1	2-0	1-1	3-1	7-2
Durflinger	8-3	7-1	11-2	3-2	4-4	10-9	6-3	7-2	7-5	2-2	6-4	9-3
Easter	0-0	0-0	0-0	1-0	1-0	0-0	0-0	2-0	0-0	1-1	2-0	0-1
Elsbernd	0-0	0-0	0-0	0-0	0-0	0-0	0-0	0-0	0-0	0-0	0-0	0-0
Fulton	DNP	DNP	DNP	DNP	DNP	0-0	1-0	1-0	0-0	2-0	0-0	0-0
Glass	7-4	6-2	3-0	5-1	5-4	3-0	9-1	1-4	3-1	7-2	7-2	8-2
Hammond	6-6	9-1	5-5	3-2	5-0	0-0	4-3	3-2	6-1	8-2	7-1	4-2
Harrington	8-0	3-2	2-1	2-1	2-2	1-3	3-2	6-2	4-1	0-2	6-2	6-0
Heimsoth	0-0	0-0	0-0	0-0	DNP	DNP	0-0	0-0	DNP	DNP	0-0	DNP
Helgeson	0-0	0-0	0-0	0-0	0-0	0-0	0-0	1-0	0-0	0-1	0-0	0-1
Kelley	0-1	0-1	0-0	0-0	0-0	0-0	0-0	0-0	0-0	1-2	0-0	0-0
Lafollette	0-0	0-0	0-0	0-0	0-0	0-0	0-0	0-0	0-0	0-0	0-0	1-0
Lee	0-0	0-0	0-0	0-0	DNP	0-0	0-0	0-0	0-1	0-0	0-0	0-0
Linsenmeyer	1-1	1-1	1-1	0-0	3-1	0-0	0-0	0-0	0-0	2-0	0-0	0-0
Marbles	1-4	3-3-	5-0	3-4	2-3	7-2	9-2	5-2	5-0	2-1	3-0	7-4
McCleary	5-3	5-1	5-1	5-3	2-2	6-1	4-0	4-2	8-4	1-1	2-1	5-4
Miller	0-0	1-0	1-0	0-0	0-0	1-0	0-0	0-0	0-0	4-0	1-0	3-0
Moretz	7-2	2-3	3-1	2-0	5-2	7-4	5-1	6-3	1-3	2-2	4-3	4-1
Morrison	0-0	0-0	0-0	0-0	0-0	0-0	1-0	0-0	0-0	DNP	0-0	0-1
Nelson	0-0	0-1	0-0	0-0	0-0	DNP	0-0	0-0	DNP	DNP	0-0	DNP
O'Donnell	0-0	0-0	0-0	0-0	0-0	0-0	0-0	0-0	1-0	0-0	0-0	0-0
Penelton	0-0	0-0	0-0	0-0	DNP	DNP	0-0	0-0	DNP	DNP	0-0	DNP
Remmert	0-2	4-1	3-1	5-3	2-1	4-1	4-2	0-0	0-0	2-2	2-0	0-0
Salinas	1-0	1-0	0-1	0-0	1-1	0-1	1-0	0-0	0-0	1-1	2-0	0-0
Salmon	0-0	0-0	0-0	0-0	DNP	DNP	0-0	0-0	DNP	DNP	0-0	DNP
Schipper	0-0	3-0	1-1	0-0	0-0	DNP	DNP	DNP	DNP	DNP	DNP	DNP
Sharar	2-0	0-0	0-0	0-0	0-0	0-0	0-0	0-0	0-0	0-0	0-0	0-0
Streets	0-0	0-0	0-0	0-0	0-1	0-0	0-0	0-0	0-0	0-1	0-0	0-0
Strickland	2-2	0-0	3-0	1-0	2-0	0-0	2-0	1-0	1-0	4-1	0-0	0-0
G. Williams	0-0	1-0	0-0	1-0	2-0	0-0	3-0	2-1	1-0	1-0	2-0	5-0

1994	SINGLE	GAME
SUPE	RLATIVE	s

**Rush Attempts:** UNI-23, Jeff Stovall vs. Iowa State, Western Illinois

Opp-34, Donald Wilkerson (Southwest Texas

State)

UNI—149, Sylvester Brown vs. Montana Opp—184, Donald Wilkerson (Southwest Texas **Rush Yards:** 

State)

UNI-2, Jeff Stovall vs. Iowa State, Illinois State, **Rush TDs:** 

Western Illinois, Eastern

Washington; Marvin Sims vs. Western Illinois

Opp-1, Several

UNI-40, Brett O'Donnell vs. Idaho, Eastern **Pass Attempts:** 

Washington

Opp-50, Dave Dickenson (Montana) **Pass Completions:** UNI-23, Brett O'Donnell vs. McNeese State

Opp—38, Dave Dickenson (Montana) UNI—8, Brett O'Donnell vs. McNeese State

**Consecutive Completions:** Opp—8, Dave Dickenson (Montana)

Pass Interceptions: UNI—3, Brett O'Donnell vs. Eastern Washington Opp—4, Todd Bernett (Eastern Washington)

Pass Yards: UNI-274, Brett O'Donnell vs. Idaho

Opp-436, Dave Dickenson (Montana) UNI-3, Brett O'Donnell vs. Southern Illinois Pass TDs:

Opp-2, Several

UNI-11, Dedric Ward vs. Idaho Receptions: Opp-10, Mike Erhardt (Montana)

UNI—185, Dedric Ward vs. Southwest Texas State Opp—145, Shalon Baker (Montana) **Reception Yards:** 

**Reception TDs:** UNI-2, Dedric Ward vs. Southwest Texas State,

Southern Illinois, Montana

Opp-1, Several

**Punts:** UNI-9, Ryan Elsbernd vs. Idaho Opp—8, Eddie Howard (Idaho)

UNI-47.0, Ryan Elsbernd vs. Indiana State Punt Avg.: Opp—54.0, Ross Schulte (Western Illinois)

**Punt Returns:** UNI-6, Jason McCleary vs. Illinois State; Jake Kothe

vs. Idaho

Opp-4, Robbie Fresquez (Southwest Missouri

State)

**Punt Return Yds:** UNI-68, Jason McCleary vs. Illinois State Opp-43, Deon McDaniel (Illinois State)

**PATs Kicked:** UNI-4, Matt Waller vs. Iowa State, Southern Illinois

Opp-4, Jose Larios (McNeese State)

**PATs Attempted:** UNI-4, Matt Waller vs. Iowa State, Western Illinois,

Southern Illinois

Opp—4, Jose Larios (McNeese State)

Field Goals Kicked: UNI—4, Matt Waller vs. Southwest Missouri State

Opp-2, Several

Field Goals Attempted: UNI-4, Matt Waller vs. Several

Opp-3, Several

**Kickoff Returns:** UNI-4, Jason McCleary vs. Southwest Texas State Opp—5, Jason Anderson (Eastern Washington)

UNI-70, Myron Glass vs. Idaho **Kickoff Return Yds:** 

Opp—93, Jason Anderson (Eastern Washington) UNI—47, Brett O'Donnell vs. Idaho, Eastern

**Total Offense Attempts:** 

Washington

Opp-60, Dave Dickenson (Montana) Total Offense Yds:

UNI-244, Brett O'Donnell vs. Eastern Washington

Opp-401, Dave Dickenson (Montana)

Touchdowns: UNI—2, Several Opp-1, Several

All-Purpose Yds: UNI—154, Jeff Stovall vs. Western Illinois

Opp-207, Donald Wilkerson (Southwest Texas

State)

Points: UNI-12, Several

Opp-10, Jose Larios (McNeese State)

### PANTHERMRECORDS



#### U



(Regular Season Only)

#### RUSHING

Game: 47, Steve Harris vs. NW Missouri St. (1984)

Season: 275, Steve Harris (1984) Career: 655, Carl Boyd (1983, '85-87)

Yards Gained Rushing— Game: 382, Kelly Ellis vs. Western Illinois (1979)\*\*

Season: 1,131, Steve Harris (1984) Career: 2,886, Kelly Ellis (1977-81)

#### Rushing TDs-

Game: 4, Art Landau vs. Morningside (1953); Randy Schultz vs. South Dakota (1965); Terry Allen vs. Nebraska-Omaha (1976); Kelly Ellis vs. South Dakota (1977); Terry Allen vs. North Dakota

Season: 16, Jeff Stovall (1993) Career: 32, Terry Allen (1975-78)

#### Longest TD Run-

97, Kelly Ellis (vs. Akron, 1978)

#### Longest Running Play from Scrimmage-

98, Arnold Paulsen vs. Augustana (1951

#### PASSING

Game: 46, Phil Schooley vs. Morningside (1968) Season: 367, Steve Sandon (1981) Career: 943, Mike Smith (1984-87)

#### Consecutive Games with TD Pass-

Team: 16, 1980-82 (Steve Sandon, Larry Miller) Individual: 13, Steve Sandon (1980-81)

#### Longest TD Pass-

99, Jay Johnson to Kenny Shedd (vs. Oklahoma State, 1990)

#### TD Passes Thrown-

Game: 6. Mike Smith vs. McNeese St. (1986) Season: 27. Mike Smith (1986) Career: 58, Mike Smith (1984-87)

#### Passes Had Intercepted—

Game: 6, Al Wichtendahl vs. Augustana (1970) Season: 26, Steve Sandon (1981) Career: 60, Steve Sandon (1978-81)

#### Yards Gained Passing—

Game: 413, Mike Smith vs. McNeese St. (1986) Season: 3,125, Mike Smith (1986) Career: 8,219, Mike Smith (1984-87)

#### Most Yards Passing as-

Freshman: 726, Mike Smith (1984) Sophomore: 2,894, Mike Smith (1985) Junior: 3,125, Mike Smith (1986) Senior: 2,700, Steve Sandon (1981)

#### **TOTAL OFFENSE**

#### Total Attempts—

Game: 54, Steve Sandon vs. Eastern Illinois (1980) Season: 397, Terry Allen (1976)

Career: 1,163, Mike Smith (1984-87)

#### Yards Gained -

Game: 448, Mike Smith vs. McNeese St. (1986) Season: 3,114, Mike Smith (1986) Career: 8,145, Mike Smith (1984-87)

#### RECEPTIONS

#### Passes Caught—

Game: 12, Dick Beetsch vs. Drake (1953) Season: 78, Ken Harvey (1981) Career: 153, Dick Beetsch (1952-55)

#### Yards Gained Passes Caught—

Game: 214, Dick Beetsch vs. South Dakota (1953) Season: 1,161, Ken Harvey (1981) Career: 2,288, Dick Beetsch (1952-55)

#### Longest Reception-

99, Jay Johnson to Kenny Shedd (1990, vs. Oklahoma State)

#### TD Passes Caught-

Game: 4, Dick Beetsch vs. South Dakota (1954) Season: 15, Ken Harvey (1981) Career: 35, Dick Beetsch (1952-55)

#### Consecutive Games Reception TDs-

6. Brian Baker (1986)

#### SCORING

#### TDs Scored—

Game: 4, Randy Schultz vs. South Dakota (1965); Dick Beetsch vs. South Dakota (1954); Art Landau vs. Morninside (1953); Terry Allen vs. Nebraska-Omaha (1976); Kelly Ellis vs. South Dakota (1977); Terry Allen vs. North Dakota (1978)

Season: 17, Jeff Stovall (1993) Career: 41, Carl Boyd (1983, '85-87)

#### PATs Scored—

Game: 11, Doug Jackson vs. Wayne St. (1988) Season: 40, Brian Mitchell (1991) Career: 101, Brian Mitchell (1989-91)

#### Consecutive PATs Scored—

101, Brian Mitchell (1989-91)

#### Points Scored-

Game: 24, Randy Schultz vs. South Dakota (1965); Dick Beetsch vs. South Dakota (1954); Art Landau vs. Morningside (1953); Terry Allen vs. Nebraska-Omaha (1976), vs. North Dakota (1978); Kelly Ellis vs. South Dakota St. (1977)

Season: 109, Brian Mitchell (1990) Career: 278, Brian Mitchell (1989-91)

#### Consecutive Games Scoring Points-

33, Brian Mitchell (1989-91)

#### Most Points Scored by a Kicker-

Game: 18, Brian Mitchell (vs. Idaho, 1991) Season: 109. Brian Mitchell (1990) Career: 278, Brian Mitchell (1989-91)

#### Most Points Scored by Kicking Per Game, Season-

9.9, Brian Mitchell (1990)\*1

#### FIELD GOALS

#### Longest Field Goal-

57, Brian Mitchell (Illinois State, 1991)

#### Field Goals Attempted—

Game: 5, Gene Dietrich vs. South Dakota (1971); Brian Mitchell vs. Idaho (1991)

Season: 30, Mike Molstead (1984)

#### Field Goals Made-

Game: 5, Brian Mitchell vs. Idaho (1991) Season: 26, Brian Mitchell (1990)\* Career: 60, Brian Mitchell (1989-91)

#### Consecutive Field Goals Made-

Season: 21, Brian Mitchell (1990)\*\* Career: 26, Brian Mitchell (1990-91)

#### Highest Percentage Field Goals Made, Season-

96.29, Brian Mitchell (1990)\*\*

### Highest Percentage Field Goals Made Under 40 Yards,

100, Brian Mitchell (1990)\*\*; Scott Obermeier (1992)

#### Most Times Kicking Three Field Goals in a Game, Season-

7, Brian Mitchell (1990)\*\*

### Most Times Kicking Two or More Field Goals in a Game,

10, Brian Mitchell (1990)\*\*

#### PUNTING

#### Punting Average—

Game: 51.0, Clay Netusil vs. Central Missouri St. (1984) Season: 43.1, Mike Johnson (1983); Clay Netusil (1986)

#### Most Punts-

Game: 13, Clay Netusil vs. Youngstown St. Season: 79, Mike Johnson (1982) Career: 207, Mike Johnson (1980-83)

#### Most Punt Yardage-

Season: 3,000, Mike Johnson (1982) Career: 8,169, Mike Johnson (1980-83)

76, Tim Mosley vs. Indiana State (1992)

#### RETURNS

#### Pass Interceptions—

Game: 3, Nelson Converse vs. Morningside (1972); Randy Junkman vs. Augustana (1971); Lynn King vs. Augustana (1966); Bruce Montgomery vs. North Dakota (1964); Dave Cox vs. South Dakota (1960); Leo Kagan vs. NE Missouri St. (1939); Nick Maragos vs. Morningside (1975); Mike Smiley vs. Eastern Illinois

Season: 8, Bill Smith (1967); Willie Beamon (1990)

Career: 20, Mike Woodley (1970-73)

#### Yards, Intercepted Passes—

Game: 110, Willie Beamon (vs. Eastern Illinois, 1989)

Season: 158, Willie Beamon (1989) Career: 257, Joe Fuller (1982-85)

#### Longest Interception Return-

100, Moses Aimable (vs. Western Illinois, 1985)

#### Longest Kickoff Return-

100, Ben McCabe vs. Coe (1939-TD); Craig Nordlie vs. Drake (1981-TD)

#### Most Kickoff Return Yards-

Game: 158, Mario Sanders (vs. Northern Michigan, 1983)

Season: 835, Wes Anderson (1988) Career: 1,259, Kenny Shedd (1989-92)

#### Longest Punt Return—

93, Joe Fuller vs. Wisconsin-Whitewater (1984)

#### Most Punt Return Yards—

Game: 131, Milo Popovic (vs. Wayne State, 1988)

Season: 525, Milo Popovic (1989) Career: 1,072, Kenny Shedd (1989-92)

\*\*Led nation in category



#### **TEAM RECORDS**

Rushing Attempts-

Game: 79 vs. North Dakota (1951)

Season: 624 (1976)

Fewest Rushes Allowed-

11 vs. Western Illinois (1987)

Net Yards Rushing-

Game: 636 vs. Augustana (1951) Season: 2,760 (1976)

TDs Scored Rushing-

Game: 10 vs. Augustana (1951)

Season: 29 (1964)

First Downs Rushing-

Game: 22 vs. Morgan St. (1988); vs. Southern Illinois

Season: 142 (1964) Passes Attempted

Game: 58 vs. Montana St. (1986)

Season: 373 (1981)

**Passes Completed-**

Game: 30 vs. SW Missouri St. (1980) Season: 221 (1981)

Passes Intercepted-

Game: 7 vs. North Dakota (1970); vs. Montana St.

(1986)

Season: 31 (1970)

**Net Yards Passing-**

Game: 429 vs. Montana St. (1986) Season: 3,426 (1986)

TDs Scored Passing-

Game: 6 vs. McNeese State (1986)

Season: 29 (1986)

First Downs Passing-

Game: 20 vs. Montana St. (1986) Season: 139 (1986)

Total Offense Attempts—

Game: 103 vs. Western Illinois (1987)

Season: 872 (1985)

**Net Yards Total Offense-**

Game: 726 vs. Evansville (1980)

Season: 5,213 (1986)

**Total First Downs-**Game: 33 vs. Augustana (1977); vs. Western Illinois

(1987)

Season: 254 (1986)

Most Victories, Season-

10 (1985, 1991, 1992)

Most Consecutive Wins (reg. season)— 17 (1991-92)

Most All-Time Consecutive Wins Over an

**Opponent in a Series**— 9, vs. Augustana (SD) (1947-55, 1960-68); vs.

Morningside (1959-67); vs. North Dakota (1947-55); vs. South Dakota State (1964-72)

Most Consecutive CURRENT Wins Over an

Opponent in a Series

5, vs. Illinois State, Southwest Missouri State
All-Time Home Winning Streak In Regular-

Season Games-29, Sept. 23, 1989-Sept. 17, 1994

Most Losses, Season-

Most Consecutive Losses—

7 (1916, 1968-69) Most Ties, Season-

3 (1928, 1937)

**Points Scored-**

Game: 82 vs. Wisconsin-Platteville (1915, 82-0)

Season: 366 (1984, 1991 11 games)

Points Scored Against-

Game: 95 vs. lowa State (1914, 95-0) Season: 322 (1981, 11 games) Most Points Scored, Second Half—

49 vs. Wisconsin-Whitewater (1984)

Most Field Goals Made Per Game-

2.4 (1990, 26 made)

Fumbles in a Game

9 vs. Southern Illinois (1983)

Fumbles Lost in a Game— 6 vs. Southern Illinois (1983)

Interceptions Made-

Game: 7 vs. South Dakota (1960)

Season: 27 (1975)

Most Punt Returns, Game-

12 vs. Youngstown State (1984)

#### HIGHEST SCORING GAMES

(Both T	eams)			
Pts.	Opponent	Yr.	W/L	Score
137	Coe	1899	L	57-80
96	Evansville	1980	W	63-33
95	Iowa	1914	L	0-95
93	McNeese St.	1986	W	55-38
88	Youngstown St.	1981	W	45-43
87	Wyoming	1993	L	42-45
82	UW-Platteville	1915	W	82-0
81	Iowa Training	1904	W	76-5
81	South Dakota St.	1952	W	47-34
80	Upper Iowa	1900	L	12-68
80	UW-Whitewater	1984	W	73-7
78	Nevada-Las Vegas	1975	L	30-48
77	Wayne St. (NE)	1988	W	77-0
77	Iowa St.	1987	L	38-39
76	Youngstown St.	1985	W	50-26
75	Coe	1904	W	75-0
74	Augustana	1951	W	67-7
73	Morgan St.	1988	W	59-14
73	Idaho	1981	L	14-59
71	Dubuque	1919	W	71-0
71	South Dakota St.	1953	L	19-52
71	Montana St.	1986	L	25-46
70	NE Missouri St.	1956	W	44-26
70	Western Kentucky	1991	W	49-21
70	Indiana State	1991	W	49-21

#### WIDEST MARGIN OF DEFEAT

Mar.	Opponent	Yr.	Score
95	lowa	1914	0-95
68	Iowa	1900	0-68
58	North Dakota St.	1977	0-58
58	Iowa	1902	5-63
56	Upper Iowa	1900	12-68
52	Iowa St.	1902	0-52
50	Drake	1900	0-50
49	Coe	1918	3-52
49	Pitt	1988	10-59
47	Drake	1945	6-53
45	Idaho	1981	14-59
42	Lennox	1896	0-42
42	Iowa	1913	3-45
42	North Dakota St.	1972	0-42

### ALL-TIME RUSHING LEADERS

#### Game

1.	Kelly Ellis vs. Western Illinois, 1979	382
2.	Steve Harris vs. NW Missouri St., 1984	275
3.	Tank Corner vs. Southern Illinois, 1992	254
4.	Randy Schultz vs. South Dakota St., 1963	253
5.	Chris Miliner vs. Evansville, 1980	221
6.	Wes Anderson vs. Wayne State, 1988	219
7.	Dan Boals vs. North Dakota, 1961	208
8.	Chris Miliner vs. Arkansas Tech, 1980	205
9.	Carl Boyd vs. Delaware State, 1985	203
10.	Carl Boyd vs. Eastern Illinois, 1987	195

### 1,000-YARD RUSHERS (SINCE 1949)

#### (Includes playoff games)

- 1,258, Carl Boyd (1985) 1,223, Carl Boyd (1987)
- 1,191, Jeff Stovall (1993) 4. 1,131, Steve Harris (1984)
- 1,104, Tom Scalissi (1975) 1,093, Kelly Ellis (1979)

- 1,072, Randy Schultz (1964) 1,039, Dan Boals (1962)
- 1,013, Pat Batten (1974)
- 10. 1,003, Dan Boals (1961)

#### WIDEST MARGIN OF VICTORY

Mar.	Opponent	Yr.	Score
82	UW-Platteville	1915	82-0
77	Wayne St. (NE)	1988	77-0
75	Coé	1904	75-0
71	Iowa Training	1904	76-5
71	Dubuque	1919	71-0
66	UW-Whitewater	1984	73-7
63	Lennox	1910	63-0
56	Waterloo HS	1897	56-0
56	Ellsworth JC	1921	56-0
55	Lennox	1903	55-0
54	Fairbank HS	1908	54-0
51	Ellsworth JC	1919	51-0
50	Augustana	1954	50-0
50	Morgan St.	1991	56-6
49	Augustana	1949	49-0
49	Augustana	1964	49-0
48	Moorhead State	1993	48-0
48	Nebraska-Omaha	1942	48-0
48	Iowa Wesleyan	1924	54-6
47	Augustana	1952	47-0
46	Drake	1946	46-0
46	Montana St.	1987	53-7
45	Western Illinois	1987	52-7
45	Simpson	1940	52-7
45	North Dakota St.	1941	51-6
45	Morgan St.	1988	59-14

### TOP ATTENDANCE FIGURES (SINCE 1976)

#### In the UNI-Dome

- 16,324 vs. Southwest Missouri St. (1990); vs. Idaho, vs. Southwest Missouri St., (1992); vs. McNeese
- State, vs. Illinois State (1994) 15,429 vs. Indiana State (1991)
- 15,383 vs. Western Illinois (1994)
- 15,100 vs. North Dakota St. (1976) 15,086 vs. Illinois St. (1992)
- 14,920 vs. Indiana St. (1988)
- 11. 14,689 vs. Illinois St. (1990) 12. 14,552 vs. Western Illinois (1992)
- 13. 14,431 vs. Indiana State (1993)

#### On the Road

- 50,120 at Minnesota (1987) 46,515 at Iowa St. (1987) 46,219 at Iowa St. (1988)
- 4. 45,647 at Iowa St. (1990)
- 40,646 at Iowa St. (1992)
- 40,294 at Iowa St. (1994)
- 36,300 at Oklahoma St. (1990) 35,755 at Pittsburgh (1988)
- 28,820 at Kansas St. (1986)
- 10. 28,275 at Kansas St. (1989)
- 11. 19,572 at McNeese St. (1993)

#### **Overall**

- 50,120 at Minnesota (1987)
- 46,515 at Iowa St. (1987) 46,219 at Iowa St. (1988)
- 45,647 at Iowa St. (1990)
- 40,646 at Iowa St. (1992) 40,295 at Iowa St. (1994)
- 36,300 at Oklahoma St. (1990)
- 35,755 at Pittsburgh (1988)
- 9. 28,820 at Kansas St. (1986) 10. 28,275 at Kansas St. (1989)
- 11. 19,572 at McNeese St. (1993)





RUSHING (1949-1994)

0	
	1

PASSING (1949-1994)

YEAR	PLAYER	ATT.	YDS.	AVG.	TD	YEAR	PLAYER	ATT.	сом.	YDS.	INT	TD
1994	Jeff Stovall	176	823	4.7	8	1994	Brett O'Donnell	325	177	2417	12	12
1993	Jeff Stovall	266	1191	4.5	16	1993	Kurt Warner	296	173	2747	14	17
1992	Tank Corner	240	903	3.8	6	1992	Jay Johnson	336	175	2937	14	23
1991	Tank Corner	172	873	5.1	5	1991	Jay Johnson	290	159	2399	7	20
1990	Mike Schulte	151	642	4.3	0	1990	Jay Johnson	320	163	2929	13	15
1989	Steve Hougom	152	618	4.1	4	1989	Ken Macklin	255	139	2046	15	15
1988	Woody Wright	159	599	3.8	4	1988	Ken Macklin	217	116	1415	11	5
1987	Carl Boyd	253	1223	4.8	12	1987	Mike Smith	386	228	2859	15	23
1986	Errol Peebles	147	747	5.1	6	1986	Mike Smith	303	190	3125	16	27
1985	Carl Boyd	288	1258	4.4	17	1985	Mike Smith	358	205	2894	15	18
1984	Steve Harris	275	1131	4.1	9	1984	Larry Miller	276	147	1988	12	18
1983	Chris Miliner	134	530	4.0	7	1983	Larry Miller	287	145	1862	15	10
1982	Chris Miliner	115	455	4.0	3	1982	Larry Miller	257	142	1767	9	12
1981	Davey Lewis	176	654	3.7	5	1981	Steve Sandon	367	219	2700	26	24
1980	Chris Miliner	163	899	5.5	5	1980	Steve Sandon	334	186	2761	19	22
1979	Kelly Ellis	228	1093	4.8	3	1979	Steve Sandon	168	79	797	13	2
1978	Kelly Ellis	189	742	3.9	4	1978	Terry Allen	211	79	1113	18	12
1977	Kelly Ellis	157	853	5.4	10	1977	Terry Allen	115	50	970	7	5
1976	Neal Moses	167	1010	6.0	6	1976	Terry Allen	188	83	1119	12	8
1975	Tom Scalissi	241	1104	4.6	6	1975	Bill Salmon	236	111	1773	12	18
1974	Pat Batten	184	1013	5.5	12	1974	Bill Salmon	180	80	1699	9	11
1973	Pat Batten	133	645	4.9	0	1973	Bill Salmon	140	50	963	14	5
1972	Scott Swartzendruber	144	547	3.8	7	1972	Jim O'Donnell	84	32	460	10	4
1971	Jerry Roling	160	388	2.2	5	1971	Al Wichtendahl	175	66	774	8	5
1970	Roger Jones	127	404	3.2	5	1970	Gary Weber	113	41	578	11	3
1969	Roger Jones	160	676	4.2	5	1969	Bill Raun	290	128	1818	23	10
1968	Dennis Kettner	186	826	4.4	8	1968	Phil Schooley	301	148	1745	12	12
1967	Ralph Thomsen	186	776	4.1	8	1967	Phil Schooley	261	112	1193	11	5
1966	Terry Fox	140	620	4.4	X	1966	Ed Mulholland	115	47	537	6	1
1965	Randy Schultz	210	909	4.3	X	1965	Dick Olin	108	45	705	8	6
1964	Randy Schultz	236	1072	4.5	X	1964	Rich Oliphant	91	59	893	5	6
1963	Randy Schultz	142	827	5.8	X	1963	Rich Oliphant	60	28	302	1	3
1962	Dan Boals	182	1039	5.7	X		Dick Lange	66	25	315	7	0
1961	Dan Boals	162	1003	6.2	X	1962	Dave Cox	83	43	464	7	4
1960	Warren Hansen	124	602	4.9	X	1961	Dave Cox	99	47	738	7	14
1959	Max Huffman	93	489	5.3	X	1960	Jerry Morgan	160	72	1130	5	10
1958	Max Huffman	66	400	6.1	X	1959	Jerry Morgan	41	15	273	6	2
1957	Lew Roberts	96	514	5.4	X		Jim Damron	50	16	240	7	1
1956	Ron Brinkley	129	626	4.8	X	1958	Jim Damron	116	45	663	5	5
1955	Larry Bitcon	138	639	4.6	X	1957	Tom Murphy	30	14	232	2	2
1954	Larry Bitcon	65	301	4.6	X	1956	Ron Brinkley	70	30	400	5	6
1953	Arthur Landau	157	676	4.3	X	1955	Ollie Isaak	86	39	632	2	7
1952	X	X	X	X		1954	Ralph Capitani	173	81	1358	12	10
1951	Leland Crew	71	418	5.9	X	1953	Ralph Capitani	208	97	1444	15	13
1950	Bud Fisher	132	873	6.6	X	1952	X	X	X	X	X	
1949	<b>Bud Rainbow</b>	99	361	3.7	X	1951	<b>Bud Rainbow</b>	35	13	316	9	1
						1950	<b>Bud Rainbow</b>	75	34	507	10	2
X-Statisti	c Unavailable					1949	<b>Bud Rainbow</b>	39	18	352	2	3

### A N N U A LENE CHAMPIONS



# RECEIVING (BY RECEPTIONS) (1949-1994)

Dave Schooley

YEAR	PLAYER	NO.	YDS.	AVG.	TD
1994	Dedric Ward	60	1083	18.1	9
1993	Tim Mosley	47	956	20.3	9
1992	Chris Nuss	44	547	12.4	5
1991	Mike Schulte	35	333	9.5	3
1990	Chris Nuss	31	502	16.2	2
1989	Milo Popovic	36	526	14.6	9
1988	Woody Wright	40	447	11.2	3
1987	Wes Anderson	71	791	11.1	5
1986	Carl Boyd	52	893	17.2	- 5
1985	Scott Francke	50	810	16.2	5
1984	Martin Bruder	41	662	16.1	6
1983	James Hutchings	43	580	13.5	1
1982	Darryl Goree	25	478	19.1	4
1981	Ken Harvey	78	1161	14.9	15
1980	Ken Harvey	51	935	18.3	6
1979	Kenny McNeail	29	330	11.4	1
1978	Ron Hadley	25	358	14.3	0
1977	Mark Hendrickson	22	334	15.2	1
1976	Rick Ver Huel	34	459	13.5	4
1975	Dave Schooley	43	814	18.9	11
1974	<b>Dave Schooley</b>	35	892	15.5	9
1973	Dave Schooley	22	483	22.0	4
1972	<b>Bruce Dinnebier</b>	12	186	15.5	0
1971	Larry Skartvedt	35	469	13.4	3
1970	Larry Skartvedt	30	488	16.3	2
1969	Randy Ruisch	39	455	11.4	2
1968	Mary Johnson	48	586	12.2	7
1967	Mary Johnson	32	403	12.5	1
1966	Terry Fox	30	439	14.6	3
1965	Ted McPherson	16	228	14.2	1
1964	Del Hammond	17	242	14.2	2
1963	Larry Thompson	22	221	10.0	1
1962	Larry Thompson	13	142	10.9	1
1961	Howard Becker	16	299	18.6	4
1960	John Raffensperger	23	378	16.4	2
1959	Greg Bice	7	135	19.2	X
	Dean Hartman	7	122	17.4	X
1958	Bobby Hahn	18	202	11.2	2
1957	Lew Roberts	5	132	26.4	1
1956	Larry Sabus	7	80	11.4	2
1955	Dick Beetsch	15	342	22.8	6
1954	Dick Beetsch	40	741	18.5	11
1953	Dick Beetsch	54	837	15.5	9
1952	X	X	X	X	
1951	Leland Crew	6	198	33.0	1
1950	Don Prior	13	189	14.5	0
1949	Stan Brown	9	261	29.0	3



### SCORING (1949-1994)

Dai			
Dui	"	$\nu$	rui.

			PAT	FG	PTS.
1994	Matt Waller	0	24	17	75
1993	Jeff Stovall	17	0	0	102
1992	Scott Obermeier	0	43	18	97
1991	Brian Mitchell	0	46	22	112
1990	Brian Mitchell	0	31	27	112
1989	Brian Mitchell	0	30	14	72
1988	Doug Jackson	0	31	9	58
1987	Carl Boyd	18	0	0	108
1986	Brian Baker	10	2	0	62
1985	Carl Boyd	19	2	0	116
1984	Mike Molstead	0	36	17	87
1983	Mike Molstead	0	17	15	62
1982	Steve Schonert	0	39	13	78
1981	Ken Harvey	15	2	0	92
1980	Steve Schonert	0	39	13	78
1979	Mark Fullbright	8	2	0	50
1978	Terry Allen	10	0	0	60
1977	Kelly Ellis	10	0	0	60
1976	Terry Allen	14	0	0	84
1975	Dave Schooley	11	2	0	68
1974	Pat Batten	12	0	0	72
1973	Dave Hodam	6	0	0	36
1972	Scott Swartzendruber	7	2	0	44
1971	Jerry Roling	5	0	0	30
1970	Gene Dietrich	0	10	7	31
1969	Gene Dietrich	0	22	6	40
1968	Dennis Kettner	8	2	0	50
1967	Ralph Thomsen	8	0	0	48
1966	Terry Fox	5	0	0	30
1965	Randy Schultz	10	0	0	60
1964	Bruce Montgomery	13	0	0	78
1963	Larry Thompson	7	12	2	60
1962	Dan Boals	12	18	0	90
1961	Dan Boals	10	19	0	79
1960	Warren Hansen	8	0	0	48
1959	Allee Nowden	5	2	0	32
1958	Max Huffman	5	10	0	40
1957	Lew Roberts	8	0	0	48
1956	Pat Halligan	7	0	0	42
1955	Larry Bitcon	12	0	0	72
1954	Dick Beetsch	11	0	0	66
1953	Arthur Landau	14	0	0	84
1952	X	X	X	X	
1951	Pat Halligan	6	0	0	36
1950	Bud Rainbow	9	0	0	54
1949	Paul DeVan	7	0	0	42

### A N N U A LANGE CHAMPIONS



### KICK-SCORING (1949-1994)

Gene Dietrich

YEAR	PLAYER	PAT	FG	PTS.
1994	Matt Waller	24-26	17-27	75
1993	Scott Obermeier	35-39	12-21	71
1992	Scott Obermeier	43-44	18-23	97
1991	Brian Mitchell	46-46	22-28	112
1990	Brian Mitchell	31-31	27-28	112
1989	Brian Mitchell	30-30	14-19	72
1988	Doug Jackson	31-32	9-13	58
1987	Kevin Mote	30-31	6-8	48
1986	Kevin Mote	22-25	7-12	43
1985	Mike Angell	29-33	15-22	74
1984	Mike Molstead	36-38	17-30	87
1983	Mike Molstead	17-22	15-21	62
1982	Steve Schonert	19-20	7-14	40
1981	Steve Schonert	29-32	6-13	47
1980	Steve Schonert	39-40	13-20	78
1979	Terry Lang	17-18	7-8	38
1978	Terry Lang	17-18	7-8	38
1977	Mark Whitver	21-24	3-4	30
1976	Mark Whitver	26-31	6-8	44
1975	Jim Fransen	33-35	3-6	42
1974	Kriss Smith	30-34	2-8	36
1973	Kriss Smith	15-16	5-11	30
1972	Herb McNeil	9-10	0-2	9
1971	Gene Dietrich	10-10	4-15	22
1970	Gene Dietrich	10-12	7-10	31
1969	Gene Dietrich	22-X	6-12	40
1968	Dick Klaudt	22-X	1-X	25
1967	Bill Kovacevich	12-X	6-X	30
1966	Jerry Malloy	5-X	4-X	17
1965	Doug Korver	20-23	0-0	20
1964	Sid Sickles	15-X	1-X	18
1963	Larry Thompson	10-X	2-X	16
1962	Dan Boals	18-X	0-0	18
1961	Dan Boals	19-X	0	19
1960	Jerry Morgan	17-X	0	17
1955	Frank Sovich	18-33	0	18
1954	Larry Bitcon	12-21	0	12
1953	James Wachenheim	22-X	0	22
1951	James Wachenheim		0	18
1950	Don Prior	11-X	0	11
1949	Dick Skain	20-X	0	20




### Total Offense (1949-1994)

Jim O'Donnell

YEAR	PLAYER	PLAYS	RUSH	PASS	TOTAL
1994	Brett O'Donnell	385	-68	2417	2349
1993	Kurt Warner	354	-144	2747	2603
1992	Jay Johnson	406	-155	2937	2782
1991	Jay Johnson	367	-16	2399	2383
1990	Jay Johnson	390	-192	2929	2737
1989	Ken Macklin	327	-218	2046	1828
1988	Ken Macklin	286	33	1415	1448
1987	Mike Smith	465	-104	2859	2755
1986	Mike Smith	372	-11	3125	3114
1985	Mike Smith	435	79	2894	2973
1984	Larry Miller	337	-91	1988	1897
1983	Larry Miller	361	-7	1862	1855
1982	Larry Miller	324	-119	1767	1648
1981	Steve Sandon	426	-119	2700	2581
1980	Steve Sandon	388	-121	2761	2640
1979	Kelly Ellis	230	1093	23	1116
1978	Terry Allen	351	226	1113	1339
1977	Terry Allen	217	348	970	1318
1976	Terry Allen	387	656	1119	1775
1975	Bill Salmon	401	335	1773	2108
1974	Bill Salmon	314	458	1699	2157
1973	Bill Salmon	312	224	963	1187
1972	Jim O'Donnell	187	265	460	725
1971	Al Wichtendahl	252	-5	774	669
1970	Gary Weber	180	-25	578	553
1969	Bill Raun	327	-79	1818	1739
1968	Phil Schooley	331	-123	1745	1622
1967	Phil Schooley	306	-95	1193	1148
1966	Terry Fox	151	620	92	712
1965	Randy Schultz	210	909	0	909
1964	Randy Schultz	236	1072	0	1072
1963	Randy Schultz	142	827	0	827
1962	Dan Boals	182	1039	0	1039
1961	Dan Boals	162	1003	0	1003
1960	Jerry Morgan	221	76	1130	1206
1959	Max Huffman	96	489	30	519
1958	Jim Damron	171	61	663	724
1957	Tom Murphy	149	422	232	654
1956	Ron Brinkley	199	626	400	1026
1955	Larry Bitcon	138	639	0	639
1954	Ralph Capitani	252	210	1358	1568
1953	Ralph Capitani	317	311	1444	1755
1952	X	X	X	X	
1951	John Beach	104	387	148	535
1950	Bud Fisher	133	873	21	894
1949	<b>Bud Rainbow</b>	138	361	352	713

### A N N U A LENCHAMPIONS



1951

1950

1949

**Bud Rowray** 

Jim Miller

Bob Lee

39

38

38

1263

1395

1201

32.4

36.7

31.6

### **PUNTING (1949-1994)**

### Mike Butler



### KICKOFF RETURNS (BY YARDS) (1950-1994)

Dave Hodam

YEAR	PLAYER	NO.	YDS.	AVG.	YEAR	PLAYER	NO.	YDS.	AVG.	TD
1994	Ryan Elsbernd	59	2331	39.5	1994	<b>Anthony Taylor</b>	11	271	24.6	0
1993	Tim Mosley	35	1489	42.5	-1993	Jason McCleary	22	568	25.8	0
1992	Tim Mosley	78	3322	42.6	1992	Kenny Shedd	16	389	24.3	0
1991	Tim Mosley	63	2474	39.3	1991	Kenny Shedd	20	481	24.1	0
1990	Dan Rush	67	2673	39.9	1990	Kenny Shedd	25	652	26.1	0
1989	Dan Rush	69	2615	37.9	1989	Milo Popovic	28	604	21.6	0
1988	Doug Jackson	35	1442	41.2	1988	Wes Anderson	35	835	23.9	1
1987	Doug Jackson	30	1171	. 39.0	1987	Eric White	16	333	20.8	0
1986	Clay Netusil	47	2026	43.1	1986	<b>Kevin Anderson</b>	24	605	25.2	1
1985	Clay Netusil	67	2752	41.1	1985	Scott Owens	15	324	21.6	0
1984	Clay Netusil	54	2264	41.9	1984	Scott Owens	12	244	20.3	0
1983	Mike Johnson	54	2328	43.1	1983	<b>Mario Sanders</b>	8	193	24.1	0
1982	Mike Johnson	79	3000	38.0	1982	Steve Harris	17	312	18.4	0
1981	Mike Johnson	65	2475	38.1	1981	Craig Nordlie	26	569	21.9	1
1980	<b>Brad Zumbach</b>	43	1730	40.2	1980	Craig Nordlie	13	280	21.5	0
1979	<b>Kevin Thorp</b>	65	2346	36.1	1979	Kenny McNeail	16	311	17.9	0
1978	Mark Whitver	70	2759	39.4	1978	Kelly Ellis	21	427	20.3	0
1977	Mark Whitver	41	1539	37.5	1977	Kelly Ellis	31	505	16.3	0
1976	Mark Whitver	59	2383	40.4	1976	Marty Burroughs	11	228	20.7	0
1975	Jim Fransen	62	2394	38.6	1975	Joe Manigault	12	278	23.1	0
1974	Jim Fransen	45	1682	37.4	1974	<b>Dave Schooley</b>	20	422	21.1	0
1973	Jim Fransen	64	2517	39.3	1973	Dave Hodam	10	184	18.4	0
1972	Mike Butler	69	2810	40.7	1972	Mike Woodley	13	256	19.7	0
1971	Mike Butler	72	2556	35.5	1971	Mike Woodley	11	205	18.6	0
1970	Mike Butler	65	2562	39.4	1970	Dave Hodam	16	375	23.4	0
1969	Mike Butler	58	2290	39.5	1969	Clarence Rivers	22	395	17.9	0
1968	<b>Bob Livingston</b>	66	2345	35.5	1968	Tom Pinkham	14	216	15.4	X
1967	Dick Miller	60	2265	37.7	1967	Bill Smith	16	357	22.3	0
1966	Dick Miller	49	1916	39.0	1966	Lon Scriven	24	408	17.0	X
1965	Steve Wedgbury	50	1609	32.1	1965	Terry Fox	12	250	20.8	X
1964	Chuck Nolting	23	677	29.4	1964	Ron Franz	7	176	25.1	X
1963	X	X	X		1963	<b>Bruce Montgomery</b>	8	250	31.2	X
1962	Dave Cox	41	1353	33.0	1962	Larry Thompson	10	170	17.0	X
1961	Dave Cox	36	1384	38.4	1961	Larry Thompson	14	210	15.0	X
1960	Dave Cox	28	1069	38.2	1960	Dan Boals	13	198	15.2	X
1959	Jim Damron	23	767	33.4	1959	Max Huffman	11	162	14.7	X
1958	Jim Damron	34	1172	34.5	1958	Bobby Hahn	13	360	27.7	0
1957	Ron Sturch	20	773	38.6	1957	Lew Roberts	11	265	24.0	1
1956	Frank Sovich	19	582	30.6	1956	Ron Brinkley	10	264	26.4	0
1955	Larry Bitcon	34	1183	34.8	1954	Larry Bitcon	11	249	22.6	X
1954	Ralph Capitani	24	711	29.6	1953	Larry Bitcon	12	246	20.5	X
1953	Ralph Capitani	28	862	30.8	1950	Bud Fisher	17	308	18.1	X
1952	X	X	X							
1051	0 10	20	1262	22.4						

### N U A LAMPIONS






# PUNT RETURNS (BY YARDS) (1950-1994)

Jim Thoma

YEAR	PLAYER	NO.	YDS.	AVG.	TD
1994	Jason McCleary	15	129	8.6	0
1993	Jason McCleary	20	234	11.7	1
1992	Kenny Shedd	36	508	14.1	4
1991	Kenny Shedd	30	310	10.3	2
1990	Kenny Shedd	26	300	11.5	1
1989	Milo Popovic	38	525	13.8	2
1988	Milo Popovic	22	265	12.1	0
1987	Wes Anderson	30	264	8.8	0
1986	Chris Klieman	20	128	6.4	0
1985	Joe Fuller	22	211	9.6	0
1984	Joe Fuller	27	346	12.8	1
1983	Joe Fuller	22	344	15.6	1
1982	Craig Nordlie	17	119	7.0	0
1981	Craig Nordlie	22	130	5.9	0
1980	Kenny McNeail	32	146	4.6	0
1979	Kenny McNeail	22	237	10.8	1
1978	Mark Hendrickson	23	106	4.6	0
1977	Mark Hendrickson	14	78	5.5	0
1976	Mark Hendrickson	14	87	6.2	0
	Marty Burroughs	11	87	7.8	0
1975	Joe Manigault	10	66	6.6	0
1974	Jim Thomas	8	48	6.0	0
1973	Mike Woodley	17	96	5.6	0
1972	Mike Woodley	10	172	17.2	0
1971	Mike Woodley	14	142	10.1	0
1970	Larry Skartvedt	8	75	9.4	0
1969	Clarence Rivers	23	177	7.6	0
1968	Tom Pinkham	29	152	5.2	X
1967	Bill Smith	22	240	10.9	1
1966	Lon Scriven	17	114	6.7	X
1965	Randy Schultz	10	87	8.7	X
1964	Rod Franz	18	205	11.3	X
1963	<b>Bruce Montgomery</b>	9	49	5.4	X
	Larry Thompson	14	49	3.4	X
1958	Bobby Hahn	4	157	39.3	1
1957	Max Huffman	5	82	16.4	1
1956	Ron Brinkley	6	60	10.0	0
1954	Larry Bitcon	17	115	6.7	X
1953	Larry Bitcon	17	175	10.3	X
1950	Dick Eisenlauer	6	83	13.8	X



# INTERCEPTION RETURNS (BY NO.) (1950-1994)

Nelson Converse

1994	YEAR	PLAYER	NO.	YDS.	AVG.	TD
Jason McCleary	1994	Todd Harrington	4	95	23.8	0
1992   Willie Beamon   3   34   11.3   0   1991   Simon Nelson   3   23   7.7   0   0   Duane Peterson   3   5   1.7   0   1990   Willie Beamon   8   72   9.0   1   1988   Duane Petersen   5   71   14.2   1   1987   Kevin Anderson   4   44   11.0   0   1986   Mark Hein   3   5   1.7   0   1985   Moses Aimable   5   130   26.0   1   1984   Mark Farley   5   55   11.0   0   1984   Mark Farley   5   55   11.0   0   1983   Charles Jenkins   3   29   9.7   0   1982   Mark Wilson   3   31   10.3   0   1982   Mark Wilson   3   31   10.3   0   1982   Mark Wilson   3   31   10.3   0   1981   Don Stewart   7   58   8.3   0   1980   John Root   7   66   9.4   1   1979   Mike Smiley   5   104   34.7   1   1978   Kevin Coughlin   3   26   8.7   0   1976   Nick Maragos   7   59   8.4   1   1976   Nick Maragos   7   59   8.4   1   1974   Jim Thomas   2   87   43.5   1   1972   Jerry Ward   5   73   14.6   1   1972   Jerry Ward   5   73   14.6   1   1972   Jerry Ward   5   73   14.6   1   1976   Mike Woodley   4   81   20.3   0   1976   Mike Woodley   5   60   12.0   0   1976   Mike Woodley   4   81   20.3   0   1977   Mike Woodley   4   81   20.3   0   1978   Mike Woodley   4   81   20.3   0   1978   Mike Woodley   4   81   20.3   0   1978   Mike Woodley   4   81   20.3   0   1978			4	53	13.3	0
1991	1993	<b>Todd Harrington</b>	4	2	0.5	0
Duane Peterson	1992	Willie Beamon		34	11.3	0
Jason McCleary   3   43   14.3   0     1980   Willie Beamon   8   72   9.0   1     1988   Duane Petersen   5   71   14.2   1     1987   Kevin Anderson   4   44   11.0   0     1986   Mark Hein   3   5   1.7   0     1985   Moses Aimable   5   130   26.0   1     1986   Mark Farley   5   55   11.0   0     Joe Fuller   5   115   23.0   1     1983   Charles Jenkins   3   29   9.7   0     1982   Mark Wilson   3   31   10.3   0     Markel Oden   3   40   13.3   0     1981   Don Stewart   7   58   8.3   0     1980   John Root   7   66   9.4   1     1979   Mike Smiley   5   104   34.7   1     1977   Kevin Coughlin   3   26   8.7   0     1977   Kevin Coughlin   3   38   12.6   0     Randy Hoffa   3   30   10.0   0     1976   Nick Maragos   7   35   5.0   0     4975   Nick Maragos   7   59   8.4   1     1974   Jim Thomas   2   87   43.5   1     Nick Maragos   2   82   41.0   1     1972   Jerry Ward   5   73   14.6   1     Mike Woodley   4   81   20.3   0     1973   Mike Woodley   5   60   12.0   0     Nelson Converse   5   43   8.6   0     1970   Mike Woodley   4   81   20.3   0     1971   Mike Woodley   4   87   0   0     1972   Jerry Ward   5   73   14.6   0     1973   Mike Woodley   4   87   0   0     1974   Mike Woodley   4   81   20.3   0     1975   Mike Woodley   4   87   0   0     1970   Mike Woodley   4   28   7.0   0     1966   Bill Smith   7   98   14.0   X     1967   Bill Smith   7   98   14.0   X     1968   Bob Livingston   4   57   14.2   0     1969   Jim Luhring   2   19   9.5   0     1960   Jerry Morgan   6   81   13.5   0     1960   Jerry Morgan   6   81   13.5   0     1951   Mahlon Kaylor   1   71   71.0   X	1991	Simon Nelson	3	23	7.7	0
1990         Willie Beamon         8         72         9.0         1           1988         Duane Petersen         5         71         14.2         1           1987         Kevin Anderson         4         44         11.0         0           1986         Mark Hein         3         5         1.7         0           1985         Moses Aimable         5         130         26.0         1           1984         Mark Hein         3         5         1.7         0           1984         Mark Farley         5         55         11.0         0           Joe Fuller         5         115         23.0         1           1983         Charles Jenkins         3         29         9.7         0           1982         Mark Wilson         3         31         10.3         0           1981         Don Stewart         7         58         8.3         0           1981         Don Stewart         7         58         8.3         0           1979         Mike Smiley         5         104         34.7         1           1978         Kevin Coughlin         3         32 <t< td=""><td></td><td><b>Duane Peterson</b></td><td>3</td><td>5</td><td>1.7</td><td>0</td></t<>		<b>Duane Peterson</b>	3	5	1.7	0
1989		Jason McCleary		43	14.3	0
1988         Duane Petersen         5         71         14.2         1           1987         Kevin Anderson         4         44         11.0         0           1986         Mark Hein         3         5         1.7         0           1985         Moses Aimable         5         130         26.0         1           1984         Mark Farley         5         55         11.0         0           Joe Fuller         5         115         23.0         1           1983         Charles Jenkins         3         29         9.7         0           1982         Mark Wilson         3         31         10.3         0           1981         Don Stewart         7         66         9.4         1           1981         Don Stewart         7         66         9.4         1           1980         John Root         7         66         9.4         1           1973         Mike Smiley         5         104         34.7         1           1978         Kevin Coughlin         3         38         12.6         0           1977         Kevin Coughlin         3         38	1990	Willie Beamon	8	72	9.0	1
1987         Kevin Anderson         4         44         11.0         0           1986         Mark Hein         3         5         1.7         0           1985         Moses Aimable         5         130         26.0         1           1984         Mark Farley         5         55         11.0         0           1983         Charles Jenkins         3         29         9.7         0           1982         Mark Wilson         3         31         10.3         0           1981         Don Stewart         7         58         8.3         0           1980         John Root         7         66         9.4         1           1979         Mike Smiley         5         104         34.7         1           1978         Kevin Coughlin         3         38         12.6         0           1977         Kevin Coughlin         3         38         12.6         0           1977         Kevin Coughlin         3         38         12.6         0           1977         Kevin Aragos         7         35         5.0         0           1975         Nick Maragos         7	1989	Chris Klieman	6	98	16.3	1
1986         Mark Hein         3         5         1.7         0           1985         Moses Aimable         5         130         26.0         1           1984         Mark Farley         5         55         11.0         0           Joe Fuller         5         115         23.0         1           1983         Charles Jenkins         3         29         9.7         0           1982         Mark Wilson         3         31         10.3         0           Markel Oden         3         40         13.3         0           1981         Don Stewart         7         58         8.3         0           1980         John Root         7         66         9.4         1           1979         Mike Smiley         5         104         34.7         1           1978         Kevin Coughlin         3         36         12.6         8.7         0           1977         Kevin Coughlin         3         38         12.6         0           1977         Kevin Coughlin         3         30         10.0         0           1975         Nick Maragos         7         59         <	1988	Duane Petersen	5	71	14.2	1
1985         Moses Aimable         5         130         26.0         1           1984         Mark Farley         5         55         11.0         0           1983         Charles Jenkins         3         29         9.7         0           1982         Mark Wilson         3         31         10.3         0           1981         Don Stewart         7         58         8.3         0           1980         John Root         7         66         9.4         1           1979         Mike Smiley         5         104         34.7         1           1979         Mike Modelfida         3         30         10.0         0           1976         Nick Maragos         7	1987	<b>Kevin Anderson</b>	4	44	11.0	0
1984   Mark Farley   5   55   11.0   0     Joe Fuller   5   115   23.0   1     1983   Charles Jenkins   3   29   9.7   0     1982   Mark Wilson   3   31   10.3   0     Markel Oden   3   40   13.3   0     1981   Don Stewart   7   58   8.3   0     1980   John Root   7   66   9.4   1     1979   Mike Smiley   5   104   34.7   1     1978   Kevin Coughlin   3   26   8.7   0     1977   Kevin Coughlin   3   38   12.6   0     Randy Hoffa   3   30   10.0   0     1976   Nick Maragos   7   35   5.0   0     1975   Nick Maragos   7   59   8.4   1     1974   Jim Thomas   2   87   43.5   1     Nick Maragos   2   82   41.0   1     Doug Jones   2   20   10.0   0     1973   Mike Woodley   7   74   10.6   0     1972   Jerry Ward   5   73   14.6   1     Mike Woodley   4   81   20.3   0     Randy Junkman   4   0   0   0     1970   Mike Woodley   4   81   20.3   0     Randy Junkman   4   0   0   0     1968   Bob Livingston   4   57   14.2   0     1966   Bill Smith   8   101   12.6   0     1967   Bill Smith   8   101   12.6   0     1968   Bob Livingston   4   57   14.2   0     1969   Jim Luhring   2   45   22.5   1     Lynn King   2   19   9.5   0     Rick Price   2   9   4.5   0     1960   Jerry Morgan   6   81   13.5   0     1951   Mahlon Kaylor   1   71   71.0   X	1986	Mark Hein		5	1.7	0
Joe Fuller	1985	Moses Aimable	5	130	26.0	1
1983         Charles Jenkins         3         29         9.7         0           1982         Mark Wilson         3         31         10.3         0           1981         Don Stewart         7         58         8.3         0           1980         John Root         7         66         9.4         1           1979         Mike Smiley         5         104         34.7         1           1978         Kevin Coughlin         3         26         8.7         0           1977         Kevin Coughlin         3         38         12.6         0           1977         Kevin Coughlin         3         38         12.6         0           1977         Kevin Coughlin         3         30         10.0         0           1977         Kevin Coughlin         3         38         12.6         0           1977         Kevin Coughlin         3         38         12.6         0           1977         Kevin Coughlin         3         38         12.6         0           1977         Mick Maragos         2         82         41.0         0           1974         Jim Thomas         2<	1984	Mark Farley	5	55	11.0	0
1982   Mark Wilson   3   31   10.3   0		Joe Fuller	5	115	23.0	1
Markel Oden   3   40   13.3   0	1983	Charles Jenkins	3	29	9.7	0
1981         Don Stewart         7         58         8.3         0           1980         John Root         7         66         9.4         1           1979         Mike Smiley         5         104         34.7         1           1978         Kevin Coughlin         3         36         12.6         0           1977         Kevin Coughlin         3         38         12.6         0           1977         Kevin Coughlin         3         38         12.6         0           1976         Nick Maragos         7         35         5.0         0           1975         Nick Maragos         7         59         8.4         1           1974         Jim Thomas         2         87         43.5         1           1974         Jim Thomas         2         82         41.0         1           1974         Jim Thomas         2         82         41.0         1           1974         Jim Thomas         2         82         41.0         1           1973         Mike Woodley         7         74         10.6         0           1973         Mike Woodley         4 <td< td=""><td>1982</td><td>Mark Wilson</td><td>3</td><td>31</td><td>10.3</td><td>0</td></td<>	1982	Mark Wilson	3	31	10.3	0
1980         John Root         7         66         9.4         1           1979         Mike Smiley         5         104         34.7         1           1978         Kevin Coughlin         3         26         8.7         0           1977         Kevin Coughlin         3         38         12.6         0           1976         Nick Maragos         7         35         5.0         0           1976         Nick Maragos         7         59         8.4         1           1974         Jim Thomas         2         87         43.5         1           Nick Maragos         2         82         41.0         1           Doug Jones         2         20         10.0         0           1973         Mike Woodley         7         74         10.6         0           1972         Jerry Ward         5         73         14.6         1           Mike Woodley         5         60         12.0         0           Nelson Converse         5         43         8.6         0           1971         Mike Woodley         4         81         20.3         0           Rand		Markel Oden	3	40	13.3	0
1979         Mike Smiley         5         104         34.7         1           1978         Kevin Coughlin         3         26         8.7         0           1977         Kevin Coughlin         3         38         12.6         0           Randy Hoffa         3         30         10.0         0           1976         Nick Maragos         7         35         5.0         0           4975         Nick Maragos         7         59         8.4         1           1974         Jim Thomas         2         87         43.5         1           Nick Maragos         2         82         41.0         1           Doug Jones         2         20         10.0         0           1973         Mike Woodley         7         74         10.6         0           1972         Jerry Ward         5         73         14.6         1           Mike Woodley         5         60         12.0         0           Nelson Converse         5         43         8.6         0           1971         Mike Woodley         4         81         20.3         0           Randy Junkman	1981	Don Stewart	7	58	8.3	0
1978         Kevin Coughlin         3         26         8.7         0           1977         Kevin Coughlin         3         38         12.6         0           1976         Nick Maragos         7         35         5.0         0           1975         Nick Maragos         7         59         8.4         1           1974         Jim Thomas         2         87         43.5         1           1974         Jim Thomas         2         82         41.0         1           Doug Jones         2         20         10.0         0           1973         Mike Woodley         7         74         10.6         0           1972         Jerry Ward         5         73         14.6         1           1972         Jerry Ward         5         73         14.6         1           1971         Mike Woodley         5         60         12.0         0           Nelson Converse         5         43         8.6         0           1971         Mike Woodley         4         81         20.3         0           Randy Junkman         4         28         7.0         0	1980	John Root		66	9.4	1
1978         Kevin Coughlin         3         26         8.7         0           1977         Kevin Coughlin         3         38         12.6         0           1976         Nick Maragos         7         35         5.0         0           1975         Nick Maragos         7         59         8.4         1           1974         Jim Thomas         2         87         43.5         1           1974         Jim Thomas         2         82         41.0         1           Doug Jones         2         20         10.0         0           1973         Mike Woodley         7         74         10.6         0           1972         Jerry Ward         5         73         14.6         1           1972         Jerry Ward         5         73         14.6         1           1971         Mike Woodley         5         60         12.0         0           Nelson Converse         5         43         8.6         0           1971         Mike Woodley         4         81         20.3         0           Randy Junkman         4         28         7.0         0	1979	Mike Smiley	5	104	34.7	1
Randy Hoffa   3   30   10.0   0	1978	Kevin Coughlin	3	26	8.7	0
Randy Hoffa   3   30   10.0   0	1977	Kevin Coughlin	3	38	12.6	0
1976         Nick Maragos         7         35         5.0         0           1975         Nick Maragos         7         59         8.4         1           1974         Jim Thomas         2         87         43.5         1           Nick Maragos         2         82         41.0         1           Doug Jones         2         20         10.0         0           1973         Mike Woodley         7         74         10.6         0           1972         Jerry Ward         5         73         14.6         1           Mike Woodley         5         60         12.0         0           Nelson Converse         5         43         8.6         0           1971         Mike Woodley         4         81         20.3         0           Randy Junkman         4         0         0         0         0           1970         Mike Woodley         4         28         7.0         0         0         0           1970         Mike Woodley         4         28         7.0         0         0         0         0         0         0         0         0         0		Randy Hoffa		30	10.0	0
1974         Jim Thomas         2         87         43.5         1           Nick Maragos         2         82         41.0         1           1973         Mike Woodley         7         74         10.6         0           1972         Jerry Ward         5         73         14.6         1           Mike Woodley         5         60         12.0         0           Nelson Converse         5         43         8.6         0           1971         Mike Woodley         4         81         20.3         0           Randy Junkman         4         0         0         0         0           1970         Mike Woodley         4         28         7.0         0         0           1970         Mike Woodley         4         28         7.0         0         0         0           1970         Mike Woodley         4         28         7.0         0<	1976		7	35	5.0	0
Nick Maragos   2   82   41.0   1	1975	Nick Maragos	7	59	8.4	1
Nick Maragos   2   82   41.0   1	1974	Jim Thomas	2	87	43.5	1
Doug Jones   2   20   10.0   0		Nick Maragos	2	82	41.0	1
1973         Mike Woodley         7         74         10.6         0           1972         Jerry Ward         5         73         14.6         1           Mike Woodley         5         60         12.0         0           Nelson Converse         5         43         8.6         0           1971         Mike Woodley         4         81         20.3         0           Randy Junkman         4         0         0         0         0           1970         Mike Woodley         4         28         7.0         0         0         0           1970         Mike Woodley         4         28         7.0         0		Doug Jones	2	20	10.0	0
Mike Woodley         5         60         12.0         0           Nelson Converse         5         43         8.6         0           1971         Mike Woodley         4         81         20.3         0           Randy Junkman         4         0         0         0           1970         Mike Woodley         4         28         7.0         0           Randy Junkman         4         28         7.0         0           1969         Jim Luhring         4         26         6.5         0           1968         Bob Livingston         4         57         14.2         0           1967         Bill Smith         8         101         12.6         0           1966         Bill Smith         7         98         14.0         X           1965         Bill Strottman         2         45         22.5         1           Lynn King         2         19         9.5         0           Rick Price         2         9         4.5         0           1964         Bruce Montgomery         4         0         0         0           1963         Bruce Montgomery	1973	Mike Woodley	7	74	10.6	0
Nelson Converse   5		Jerry Ward	5	73	14.6	1
1971         Mike Woodley Randy Junkman         4         0         0         0           1970         Mike Woodley Randy Junkman         4         28         7.0         0           1969         Jim Luhring Jim Luhring         4         26         6.5         0           1968         Bob Livingston         4         57         14.2         0           1967         Bill Smith         8         101         12.6         0           1966         Bill Smith         7         98         14.0         X           1965         Bill Strottman         2         45         22.5         1           Lynn King         2         19         9.5         0           Rick Price         2         9         4.5         0           1964         Bruce Montgomery         4         0         0         0           1963         Bruce Montgomery         4         45         11.3         X           1962         Dan Boals         4         63         15.7         X           1960         Jerry Morgan         6         81         13.5         0           1959         Jerry Morgan         4         31 <td></td> <td>Mike Woodley</td> <td>5</td> <td>60</td> <td>12.0</td> <td>0</td>		Mike Woodley	5	60	12.0	0
Randy Junkman		<b>Nelson Converse</b>	5	43	8.6	0
1970         Mike Woodley         4         28         7.0         0           1969         Jim Luhring         4         26         6.5         0           1968         Bob Livingston         4         57         14.2         0           1967         Bill Smith         8         101         12.6         0           1966         Bill Smith         7         98         14.0         X           1965         Bill Strottman         2         45         22.5         1           Lynn King         2         19         9.5         0           Rick Price         2         9         4.5         0           1964         Bruce Montgomery         4         0         0         0           1963         Bruce Montgomery         4         45         11.3         X           1962         Dan Boals         4         63         15.7         X           1961         John Raffensperger         4         26         6.5         X           1960         Jerry Morgan         6         81         13.5         0           1959         Jerry Morgan         4         31         7.8	1971	Mike Woodley	4	81	20.3	0
Randy Junkman         4         28         7.0         0           1969         Jim Luhring         4         26         6.5         0           1968         Bob Livingston         4         57         14.2         0           1967         Bill Smith         8         101         12.6         0           1966         Bill Smith         7         98         14.0         X           1965         Bill Strottman         2         45         22.5         1           Lynn King         2         19         9.5         0           Rick Price         2         9         4.5         0           1964         Bruce Montgomery         4         0         0         0           1963         Bruce Montgomery         4         45         11.3         X           1962         Dan Boals         4         63         15.7         X           1961         John Raffensperger         4         26         6.5         X           1960         Jerry Morgan         6         81         13.5         0           1959         Jerry Morgan         4         31         7.8         X		Randy Junkman	4	0	0	0
1969         Jim Luhring         4         26         6.5         0           1968         Bob Livingston         4         57         14.2         0           1967         Bill Smith         8         101         12.6         0           1966         Bill Smith         7         98         14.0         X           1965         Bill Strottman         2         45         22.5         1           Lynn King         2         19         9.5         0           Rick Price         2         9         4.5         0           1964         Bruce Montgomery         4         0         0         0           1963         Bruce Montgomery         4         45         11.3         X           1962         Dan Boals         4         63         15.7         X           1961         John Raffensperger         4         26         6.5         X           1960         Jerry Morgan         6         81         13.5         0           1959         Jerry Morgan         4         31         7.8         X           1958         Max Huffman         3         42         14.0	1970	Mike Woodley	4	28	7.0	0
1968         Bob Livingston         4         57         14.2         0           1967         Bill Smith         8         101         12.6         0           1966         Bill Smith         7         98         14.0         X           1965         Bill Strottman         2         45         22.5         1           Lynn King         2         19         9.5         0           Rick Price         2         9         4.5         0           1964         Bruce Montgomery         4         0         0         0           1963         Bruce Montgomery         4         45         11.3         X           1962         Dan Boals         4         63         15.7         X           1961         John Raffensperger         4         26         6.5         X           1960         Jerry Morgan         6         81         13.5         0           1959         Jerry Morgan         4         31         7.8         X           1958         Max Huffman         3         42         14.0         X           1957         Tom Murphy         2         58         29.0		Randy Junkman	4	28	7.0	0
1967         Bill Smith         8         101         12.6         0           1966         Bill Smith         7         98         14.0         X           1965         Bill Strottman         2         45         22.5         1           Lynn King         2         19         9.5         0           Rick Price         2         9         4.5         0           1964         Bruce Montgomery         4         0         0         0           1963         Bruce Montgomery         4         45         11.3         X           1962         Dan Boals         4         63         15.7         X           1961         John Raffensperger         4         26         6.5         X           1960         Jerry Morgan         6         81         13.5         0           1959         Jerry Morgan         4         31         7.8         X           1958         Max Huffman         3         42         14.0         X           1957         Tom Murphy         2         58         29.0         0           1954         Ollie Isaak         1         40         40.0 <td< td=""><td>1969</td><td>Jim Luhring</td><td>4</td><td>26</td><td>6.5</td><td>0</td></td<>	1969	Jim Luhring	4	26	6.5	0
1966         Bill Smith         7         98         14.0         X           1965         Bill Strottman         2         45         22.5         1           Lynn King         2         19         9.5         0           Rick Price         2         9         4.5         0           1964         Bruce Montgomery         4         0         0         0           1963         Bruce Montgomery         4         45         11.3         X           1962         Dan Boals         4         63         15.7         X           1961         John Raffensperger         4         26         6.5         X           1959         Jerry Morgan         6         81         13.5         0           1959         Jerry Morgan         4         31         7.8         X           1958         Max Huffman         3         42         14.0         X           1957         Tom Murphy         2         58         29.0         0           1954         Ollie Isaak         1         40         40.0         X           1953         Bud Bitcon         3         60         20         1<	1968	<b>Bob Livingston</b>		57	14.2	0
1965         Bill Strottman         2         45         22.5         1           Lynn King         2         19         9.5         0           Rick Price         2         9         4.5         0           1964         Bruce Montgomery         4         0         0         0           1963         Bruce Montgomery         4         45         11.3         X           1962         Dan Boals         4         63         15.7         X           1961         John Raffensperger         4         26         6.5         X           1950         Jerry Morgan         6         81         13.5         0           1959         Jerry Morgan         4         31         7.8         X           1958         Max Huffman         3         42         14.0         X           1957         Tom Murphy         2         58         29.0         0           1954         Ollie Isaak         1         40         40.0         X           1953         Bud Bitcon         3         60         20         1           1951         Mahlon Kaylor         1         71         71.0 <td< td=""><td>1967</td><td>Bill Smith</td><td></td><td>101</td><td>12.6</td><td>0</td></td<>	1967	Bill Smith		101	12.6	0
Lynn King         2         19         9.5         0           Rick Price         2         9         4.5         0           1964         Bruce Montgomery         4         0         0         0           1963         Bruce Montgomery         4         45         11.3         X           1962         Dan Boals         4         63         15.7         X           1961         John Raffensperger         4         26         6.5         X           1950         Jerry Morgan         6         81         13.5         0           1959         Jerry Morgan         4         31         7.8         X           1958         Max Huffman         3         42         14.0         X           1957         Tom Murphy         2         58         29.0         0           1954         Ollie Isaak         1         40         40.0         X           1953         Bud Bitcon         3         60         20         1           1951         Mahlon Kaylor         1         71         71.0         X	1966	Bill Smith		98	14.0	X
Rick Price         2         9         4.5         0           1964         Bruce Montgomery         4         0         0         0           1963         Bruce Montgomery         4         45         11.3         X           1962         Dan Boals         4         63         15.7         X           1961         John Raffensperger         4         26         6.5         X           1960         Jerry Morgan         6         81         13.5         0           1959         Jerry Morgan         4         31         7.8         X           1958         Max Huffman         3         42         14.0         X           1957         Tom Murphy         2         58         29.0         0           1954         Ollie Isaak         1         40         40.0         X           1953         Bud Bitcon         3         60         20         1           1951         Mahlon Kaylor         1         71         71.0         X	1965	Bill Strottman		45	22.5	1
1964         Bruce Montgomery         4         0         0         0           1963         Bruce Montgomery         4         45         11.3         X           1962         Dan Boals         4         63         15.7         X           1961         John Raffensperger         4         26         6.5         X           1960         Jerry Morgan         6         81         13.5         0           1959         Jerry Morgan         4         31         7.8         X           1958         Max Huffman         3         42         14.0         X           1957         Tom Murphy         2         58         29.0         0           1954         Ollie Isaak         1         40         40.0         X           1953         Bud Bitcon         3         60         20         1           1951         Mahlon Kaylor         1         71         71.0         X		Lynn King	2	19	9.5	0
1963         Bruce Montgomery         4         45         11.3         X           1962         Dan Boals         4         63         15.7         X           1961         John Raffensperger         4         26         6.5         X           1960         Jerry Morgan         6         81         13.5         0           1959         Jerry Morgan         4         31         7.8         X           1958         Max Huffman         3         42         14.0         X           1957         Tom Murphy         2         58         29.0         0           1954         Ollie Isaak         1         40         40.0         X           1953         Bud Bitcon         3         60         20         1           1951         Mahlon Kaylor         1         71         71.0         X		Rick Price	2	9	4.5	0
1962         Dan Boals         4         63         15.7         X           1961         John Raffensperger         4         26         6.5         X           1960         Jerry Morgan         6         81         13.5         0           1959         Jerry Morgan         4         31         7.8         X           1958         Max Huffman         3         42         14.0         X           1957         Tom Murphy         2         58         29.0         0           1954         Ollie Isaak         1         40         40.0         X           1953         Bud Bitcon         3         60         20         1           1951         Mahlon Kaylor         1         71         71.0         X	1964			0	0	0
1961         John Raffensperger         4         26         6.5         X           1960         Jerry Morgan         6         81         13.5         0           1959         Jerry Morgan         4         31         7.8         X           1958         Max Huffman         3         42         14.0         X           1957         Tom Murphy         2         58         29.0         0           1954         Ollie Isaak         1         40         40.0         X           1953         Bud Bitcon         3         60         20         1           1951         Mahlon Kaylor         1         71         71.0         X	1963	Bruce Montgomery	4	45	11.3	X
1960         Jerry Morgan         6         81         13.5         0           1959         Jerry Morgan         4         31         7.8         X           1958         Max Huffman         3         42         14.0         X           1957         Tom Murphy         2         58         29.0         0           1954         Ollie Isaak         1         40         40.0         X           1953         Bud Bitcon         3         60         20         1           1951         Mahlon Kaylor         1         71         71.0         X		Dan Boals		63	15.7	
1959         Jerry Morgan         4         31         7.8         X           1958         Max Huffman         3         42         14.0         X           1957         Tom Murphy         2         58         29.0         0           1954         Ollie Isaak         1         40         40.0         X           1953         Bud Bitcon         3         60         20         1           1951         Mahlon Kaylor         1         71         71.0         X	1961		4	26	6.5	X
1958     Max Huffman     3     42     14.0     X       1957     Tom Murphy     2     58     29.0     0       1954     Ollie Isaak     1     40     40.0     X       1953     Bud Bitcon     3     60     20     1       1951     Mahlon Kaylor     1     71     71.0     X	1960	Jerry Morgan			13.5	
1957         Tom Murphy         2         58         29.0         0           1954         Ollie Isaak         1         40         40.0         X           1953         Bud Bitcon         3         60         20         1           1951         Mahlon Kaylor         1         71         71.0         X						
1954         Ollie Isaak         1         40         40.0         X           1953         Bud Bitcon         3         60         20         1           1951         Mahlon Kaylor         1         71         71.0         X			3			
1953         Bud Bitcon         3         60         20         1           1951         Mahlon Kaylor         1         71         71.0         X	1957				29.0	
1951 Mahlon Kaylor 1 71 71.0 X		77,000,700,700,000				
1950 Homer Bienfang 148 48.0 ° 0						X
	1950	Homer Bienfang	148	48.0	. 0	

# ANNUAL





## ALL-PURPOSE YARDAGE (BY YARDS) (1950-1994)

Larry Skartvedt


YEAR	PLAYER	RUSH	REC	PR	ко	TOTAL
1994	Dedric Ward	0	1083	75	0	1158
1993	Jeff Stovall	1191	236	0	0	1427
1992	Kenny Shedd	0	978	508	389	1875
1991	Kenny Shedd	-1	662	310	481	1452
1990	Kenny Shedd	11	621	300	652	1584
1989	Milo Popovic	17	526	525	604	1672
1988	Wes Anderson	484	243	51	835	1613
1987	Carl Boyd	1223	814	0	169	2206
1986	Carl Boyd	715	893	0 -	0	1608
1985	Carl Boyd	1258	459	0	0	1717
1984	Steve Harris	1131	354	0	0	1485
1983	Chris Miliner	530	130	0	0	660
1982	Craig Nordlie	-8	339	119	269	719
1981	Ken Harvey	0	1161	0	0	1161
1980	Chris Miliner	899	162	0	0	1061
1979	Kelly Ellis	1093	49	9	251	1402
1978	Kelly Ellis	811	223	0	427	1461
1977	Kelly Ellis	853	214	0	505	1572
1976	Neal Moses	1010	34	0	0	1044
1975	Tom Scalissi	1104	84	0	24	1212
1974	Pat Batten	1013	104	0	0	1117
1973	Pat Batten	645	150	0	0	795
1972	Scott Swartzeno	lruber547	47	0	0	594
1971	Larry Skartvedt	9	469	1	67	546
1970	Dave Hodam	177	138	0	375	690
1969	Roger Jones	676	129	0	0	805
1968	Dennis Kettner	826	127	0	13	966
1967	Ralph Thomsen	776	143	0	0	919
1966	Terry Fox	620	439	2	95	1156
1965	Randy Schultz	909	55	87	178	1229
1964	Randy Schultz	1072	40	2	149	1263
1963	Randy Schultz	827	0	0	0	827
1962	Dan Boals	1039	40	X	33	1112
1961	Howard Becker	610	299	X	129	1038
1960	Warren hansen	602	0	X	0602	
1959	Max Huffman	489	0	X	162	651
1958	Bobby Hahn	261	202	157	360	980
1957	Lew Roberts	514	132	28	265	939
1956	Ron Brinkey	626	0	60	264	950
1955	Larry Bitcon	639	95	0	0	734
1954	Larry Bitcon	301	319	115	249	984
1953	Larry Bitcon	555	227	175	246	1203
1952	0	0	0	0	0	
1951	Leland Crew	418	198	X	82	698
1950	Bud Fisher	873	66	60	308	1307



### TACKLES (1975-1994)

Mel Campbell

YEAR	PLAYER	SOLO	ASST.	TOTAL
1994	Scott Durflinger	80	40	120
1993	Andre Allen	68	52	120
1992	Peter Burns	101	62	163
1991	Kevin Keith	64	33	97
1990	William Freeney	56	29	85
1989	Bryce Paup	84	31	115
1988	Mike Kolpin	53	49	102
1987	Chris Klieman	65	57	122
1986	Mark Farley	29	63	92
1985	Mark Farley	20	67	87
1984	Mark Farley	25	52	77
1983	Charles Jenkins	36	57	93
1982	Mark Wilson	33	86	119
1981	Joe Anderson	43	127	170
1980	Joe Anderson	24	70	94
1979	Matt Spanjers	32	95	127
1978	Reed Hunemuller	45	96	141
1977	Reed Hunemuller	34	83	117
1976	Mel Campbell	38	60	98
1975	Chuck Dickens	41	75	116



### ALL-TIME



### SCORES

	1895
	(1-2-0)
12	Coe
0	Upper lowa5
	No Coach Designated
	1007
	1896
5	(4-3-0) Coe10
22	Waterloo High School0
0	Lennox42
0	Coe17
12	Cedar Valley Seminary 0
28	Reinbeck High School10 Cedar Falls High School2
0	No Coach Designated
	1897
56	(5-1-0) Waterloo High School0
10	Ellsworth26
10	Coe
10	Upper Iowa 6
6	Waterloo High School 0
16	Leander Clark12 Coach-Fred Wolff
	Coach-Fred Wolff
	1898
	(4-0-1)
23	Waterloo YMCA0
40 18	Cornell
10	Upper lowa
11	lowa
	Coach-E.K. Leighton
	1899
	(1-3-2)
0	lowa22
6	Grinnel12
0	Cornell11
57	lowa State 0 Coe
0	South Dakota0
	Coach-Mr. Sweetland
	1900
	(3-4-1)
42	Waterloo High School0
0	lowa68
12	Cornell
6	Coe16
5	lowa State0
0	Simpson33
0	Drake50
	Coach-Fred Williams
	1901
	(3-4-1)
11	Cornell 6
0	lowa16
0	lowa State 0 Drake 32
6	Simpson
16	William Penn 0
72	Des Moines Univ 0
12	Woodbine6
0	Coe
6	lowa10 Coach-G.B. Affleck
	1902
8	(1-6-1)
12	lowa
5	Drake36
12	Coe18
6	William Penn 6
8	Light Guards16
5	lowa State52
3	Simpson17 Coach-Charles A. Pell

	1903
0	(4-3-1) lowa Training0
0	lowa29
55 28	Lennox
18	Cornell 5
33	Morningside 0
6	Coe28 Des Moines
8	Coach-Charles A. Pell
	1904
2.2	(5-3-1)
76 36	Iowa Training
0	lowa State17
17	Cornell10
5 75	lowa
6	William Penn 6
6	Drake26
6	Creighton
	1905
	(5-3-2)
23	Waterloo High School 6
23	Charles City 0 lowa State
12	lowa Training6
6	Cornell 0
5	lowa41 Coe
6	William Penn12
31	Ellsworth
	Coach-Charles A. Pell
	1906
	No Football
	1907
	No Football
	No Football 1908
54	No Football 1908 (5-0-0)
54 22	No Football  1908 (5-0-0) Fairbank High School
22 18	No Football  1908 (5-0-0) Fairbank High School
22	No Football  1908 (5-0-0) Fairbank High School
22 18 15	1908   (5-0-0)   Fairbank High School
22 18 15	No Football   1908   (5-0-0)   Fairbank High School   0   Lennox   0   Ellsworth   5   Ellsworth   0   Charles City   0
22 18 15 16	1908   (5-0-0)   Fairbank High School
22 18 15	1908   (5-0-0)   Fairbank High School
22 18 15 16 28 36 32	1908   (5-0-0)   Fairbank High School
22 18 15 16 28 36 32 24	1908   (5-0-0)   Fairbank High School
22 18 15 16 28 36 32	1908   (5-0-0)   Fairbank High School
22 18 15 16 28 36 32 24 5	1908   (5-0-0)   Fairbank High School
22 18 15 16 28 36 32 24 5	1908   (5-0-0)   Fairbank High School
22 18 15 16 28 36 32 24 5	1908   (5-0-0)   Fairbank High School
22 18 15 16 28 36 32 24 5 6	1908   (5-0-0)   Fairbank High School
22 18 15 16 28 36 32 24 5 6	1908   (5-0-0)   Fairbank High School
22 18 15 16 28 36 32 24 5 6	1908   (5-0-0)   Fairbank High School
22 18 15 16 28 36 32 24 5 6	1908   (5-0-0)   Fairbank High School
22 18 15 16 28 36 32 24 5 6	1908   (5-0-0)   Fairbank High School
22 18 15 16 28 36 32 24 5 6	1908   (5-0-0)   Fairbank High School
22 18 15 16 28 36 32 24 5 6	1908   (5-0-0)   Fairbank High School
22 18 15 16 28 36 32 24 5 6	1908   (5-0-0)   Fairbank High School
22 18 15 16 28 36 32 24 5 6	1908   (5-0-0)   Fairbank High School
22 18 15 16 28 36 32 24 5 6	1908   (5-0-0)   Fairbank High School
22 18 15 16 28 36 32 24 5 6	1908   (5-0-0)   Fairbank High School

	****
	1912 (5-2-1)
7	lowa35
7	Grinnell38
6	Coe0
0	Leander Clark0
7	Loras
17	Upper lowa
39	Waterloo High
	School 0
	Coach-H.F. Pasini
	1913
	(2-3-1)
3	lowa45
12	Ellsworth
0	Leander Clark
12	Upper lowa 0
0	Drake25
	Coach-Allen Berkstresser
	1914
	(2-5-1)
6	Des Moines 0
0	lowa
6	Dubuque
7	William Penn
0	Upper lowa12
13	lowa Wesleyan0
3	Drake14 Coach-Allen Berkstresser
	COUCH MICH DENSITESSET
	1915
7	(3-3-0) Dubuque25
10	Loras
61	Upper lowa
82	Wisconsin-Platteville 0
9	Morningside20
24	Ellsworth
	couch filler being tesser
	1916
0	(1-7-0) lowa State 12
7	lowa State
0	Upper lowa27
0	Cornell27
0	Dubuque20 Buena Vista
2	Dubuque30
	Ellsworth0
13	
13	Coach-Allen Berkstresser
13	Coach-Allen Berkstresser
13	
42	Coach-Allen Berkstresser  1917 (2-3-0) Iowa Wesleyan
42 0	Coach-Allen Berkstresser  1917 (2-3-0) Iowa Wesleyan
42 0 0	Coach-Allen Berkstresser  1917 (2-3-0)  Iowa Wesleyan
42 0	1917   (2-3-0)     1908   Wesleyan   0   0   0   0   0   0   0   0   0
42 0 0	Coach-Allen Berkstresser  1917 (2-3-0)  Iowa Wesleyan
42 0 0	Coach-Allen Berkstresser  1917 (2-3-0) Iowa Wesleyan 0 Camp Funston 32 Upper Iowa 7 Des Moines 0 William Penn 6 Coach-J.O. Perrine
42 0 0	1917   (2-3-0)     lowa Wesleyan
42 0 0	Coach-Allen Berkstresser  1917 (2-3-0) Iowa Wesleyan 0 Camp Funston 32 Upper Iowa 7 Des Moines 0 William Penn 6 Coach-J.O. Perrine
42 0 0 10 0	Coach-Allen Berkstresser  1917 (2-3-0)  lowa Wesleyan 0 Camp Funston 32 Upper lowa 7 Des Moines 0 William Penn 6 Coach-J.O. Perrine  1918 (1-3-0)  Morningside 28 Upper lowa 6
42 0 0 10 0	1917
42 0 0 10 0 0	Coach-Allen Berkstresser  1917 (2-3-0)  Iowa Wesleyan 0 Camp Funston 32 Upper Iowa 7 Des Moines 0 William Penn 6 Coach-J.O. Perrine  1918 (1-3-0) Morningside 28 Upper Iowa 66 Camp Dodge 0 Coe 52 Coach-Russell Glaesner
42 0 0 10 0	1917
42 0 0 10 0 0 0 10 0 0 7	1917
42 0 0 10 0 0 19 3	Coach-Allen Berkstresser  1917 (2-3-0)  Iowa Wesleyan 0 Camp Funston 32 Upper Iowa 7 Des Moines 0 William Penn 6 Coach-J.O. Perrine  1918 (1-3-0) Morningside 28 Upper Iowa 66 Camp Dodge 0 Coe 52 Coach-Russell Glaesner  1919 (2-4-1) Cornell 14 William Penn 0 Upper Iowa 19 Morningside 19 Morningside 19
42 0 0 0 0 0 0 0 0 0 0 0 0 7 7 7 2 5	1917
42 0 0 10 0 0 19 3	Coach-Allen Berkstresser  1917 (2-3-0)  Iowa Wesleyan 0 Camp Funston 32 Upper Iowa 7 Des Moines 0 William Penn 6 Coach-J.O. Perrine  1918 (1-3-0) Morningside 28 Upper Iowa 66 Camp Dodge 0 Coe 52 Coach-Russell Glaesner  1919 (2-4-1) Cornell 14 William Penn 0 Upper Iowa 19 Morningside 19 Morningside 19

	1920
0	(4-2-1) Coe10
14	Buena Vista0
21	William Penn 0
14	Parsons 0
38	Ellsworth0
14	Loras14
0	Des Moines 6 Coach-Ivan Doseff
	Coach-Ivan Dosen
	1921
7	(5-1-1)
66	Still 0
18	Buena Vista0
56	Ellsworth0
0	Upper Iowa 0
19	Parsons
14	William Penn 6 Coach-L.L. Mendenhall
	1922 (5-2-0)
3	Cornell0
0	Buena Vista3
7	Simpson6
20	Ellsworth3
0	Parsons 3
21	William Penn 0
14	Upper lowa12 Coach-L.L. Mendenhall
	1923 (3-3-1)
0	St. Ambrose
7	Dubuque17
7	lowa Wesleyan 0
35	Ellsworth0
0	Simpson13
7	Upper lowa 0 Western Union 6
2	Coach-L.L. Mendenhall
2	Coach-L.L. Mendenhall
2	Coach-L.L. Mendenhall
0	Coach-L.L. Mendenhall  1924 (2-5-0) St. Ambrose
0 54	Coach-L.L. Mendenhall  1924 (2-5-0) St. Ambrose
0 54 0	1924 (2-5-0) St. Ambrose 3 Iowa Wesleyan 6 Simpson 13
0 54 0 0	Coach-L.L. Mendenhall  1924 (2-5-0)  St. Ambrose 3 Iowa Wesleyan 6 Simpson 113 William Penn 3
0 54 0 0	1924   (2-5-0)
0 54 0 0	1924 (2-5-0)   St. Ambrose   3   3   3   3   3   3   3   3   3
0 54 0 0 0	1924   (2-5-0)
0 54 0 0 0	1924 (2-5-0)   St. Ambrose   3   3   3   3   3   3   3   3   3
0 54 0 0 0 0	Coach-L.L. Mendenhall  1924 (2-5-0)  St. Ambrose 3 Iowa Wesleyan 6 Simpson. 13 William Penn 3 Parsons 2 Upper Iowa 6 Dubuque 6 Coach-L.L. Mendenhall  1925 (5-1-2)
0 54 0 0 0 0 19	Coach-LL Mendenhall  1924 (2-5-0)  St. Ambrose 3 Iowa Wesleyan 6 Simpson 13 William Penn 3 Parsons 2 Upper Iowa 6 Dubuque 6 Coach-LL Mendenhall  1925 (5-1-2)  Flisworth 0
0 54 0 0 0 0	1924   (2-5-0)
0 54 0 0 0 0 19	Coach-LL Mendenhall  1924 (2-5-0)  St. Ambrose 3 Iowa Wesleyan 6 Simpson 13 William Penn 3 Parsons 2 Upper Iowa 6 Dubuque 6 Coach-LL Mendenhall  1925 (5-1-2)  Flisworth 0
0 54 0 0 0 0 0 19	1924   (2-5-0)
0 54 0 0 0 0 19	1924   (2-5-0)
0 54 0 0 0 0 19 30 21 0 20 0 14 16	1924
0 54 0 0 0 0 19	1924   (2-5-0)
0 54 0 0 0 0 19 30 21 0 20 0 14 16	1924
0 54 0 0 0 0 19 30 21 0 20 0 14 16	1924
0 54 0 0 0 0 19 30 21 0 20 0 14 16	1924   (2-5-0)
0 54 0 0 0 0 0 19 30 21 0 0 0 14 16 3	1924
0 54 0 0 0 0 19 30 21 0 20 0 14 16 3 3 4	1924   (2-5-0)
0 54 0 0 0 0 19 30 21 0 20 0 14 16 3 3 24 0	1924
0 54 0 0 0 0 19 30 21 0 20 0 14 16 3	1924
0 54 0 0 0 0 19 30 21 0 20 0 14 16 3 3 44 0 3 13	1924   (2-5-0)
0 54 0 0 0 0 19 30 21 0 20 0 14 16 3	1924
0 54 0 0 0 0 0 19 30 21 0 20 0 0 14 16 3 3 3 4 0 0 3 3 3 4 0 3 3 3 4 0 3 3 3 3	1924   (2-5-0)
0 54 0 0 0 0 0 19 30 21 0 20 0 0 14 16 3 3 3 4 0 0 3 3 3 4 0 3 3 3 4 0 3 3 3 3	1924
0 544 0 0 0 0 0 19 30 21 0 20 0 14 16 3 3 4 0 0 3 1 3 1 3 1 6 1 6 1 6 1 6 1 6 1 6 1 6 1	1924
0 54 0 0 0 0 0 19 30 21 0 0 14 16 3 3 4 0 0 3 3 4 0 0 1 3 1 3 1 3 1 6 1 6 1 6 1 6 1 6 1 6 1 6	1924
0 544 0 0 0 0 0 19 30 21 0 20 0 14 16 3 3 4 0 0 3 1 3 1 3 1 6 1 6 1 6 1 6 1 6 1 6 1 6 1	1924

41	Luther
20	Northern Illinois6
14	Upper Iowa6
32	Parsons 0
65	Coach-Paul Bender
	1928
	(5-1-3)
0	Coe32
34	lowa Wesleyan 0
40	William Penn 0
39	Northern Illinois0
13	Upper lowa13
0	Grinnell0
0	Parsons 0
12	Luther0
12	Des Moines 7
	Coach-Paul Bender
	1929
	(3-4-0)
0	Coe
7	Simpson 0
0	Northeast Missouri14
13	William Penn 7
6	Grinnell21
6	Luther7
19	Parsons 6
	Coach-Paul Bender
	1930
	(2-5-1)
6	Loras0
13	Luther0
2	Coe13
0	William Penn 0
0	Simpson 6
0	Western Michigan26
0	Eastern Michigan19
0	Grinnell12
	Coach-L.W. "Mon" Whitford
	1931
	(3-5-0)
19	Loras0
0	Grinnell12
12	William Penn 3
6	Luther13
9	Simpson12
0	Western Michigan14
0	Eastern Michigan32
6	Coe0
0	Coach-L.W. "Mon" Whitford
	1932
	(5-3-1)
7	Loras0
13	William Penn 0
13	Cornell 0
0	Luther
13	Western Michigan26
0	Western Michigan26
7	Simpson
12	Eastern Michigan6
7	Coe13
	Coach-L.W. "Mon" Whitford
	1933
	(3-6-0)
12	Loras0
7	Cornell
13	Grinnell
6	Western Michigan8
0	Coe
0	Morningside6
0	Simpson13
6	
25	Eastern Michigan
25	Coach-John Baker
	COUCH-JOHN DAKET
	1934
	(3-3-2)
18	Cornell 0
33	Eastern Michigan 0
0	Western Michigan7

### ALL-TIME



### SCORES

6	Simpson6
12	Grinnell
0	Luther0
	Coach-John Baker
	*025
	1935 (4-2-2)
0	Cornell 0
0	Eastern Michigan3
21	Western Michigan14
0	Coe18
32	Simpson7
7	Grinnell7
41	Morningside7
22	South Dakota State13
	Coach-Thomas Johnson
	1936
	(5-2-2)
0	lowa State
24	Grinnell0
0	North Dakota19
21	Coe0
12	Western Michigan6
21	Haskell 0
0	South Dakota State
7	Nebraska-Omaha7
1.	Coach-Clyde Starbeck
	coden ciyac starbeth
	1937
	(2-4-3)
12	lowa State14
20	Grinnell20
0	North Dakota21
0	Western Michigan7 Coe
33	South Dakota State0
0	South Dakota13
13	Nebraska-Omaha0
	Coach-Clyde Starbeck
	Coach-Clyde Starbeck
	1938
222	1938 (3-5-0)
10	1938 (3-5-0) Grinnell0
0	1938 (3-5-0) Grinnell
0 7	1938 (3-5-0) Grinnell
0 7 14	1938 (3-5-0) Grinnell
0 7	1938 (3-5-0) Grinnell
0 7 14 7	1938 (3-5-0) Grinnell
0 7 14 7 14	1938 (3-5-0)  Grinnell
0 7 14 7 14 2	1938 (3-5-0) Grinnell
0 7 14 7 14 2	1938 (3-5-0)  Grinnell
0 7 14 7 14 2	1938 (3-5-0)  Grinnell
0 7 14 7 14 2 6	1938 (3-5-0)  Grinnell
0 7 14 7 14 2	1938 (3-5-0)  Grinnell
0 7 14 7 14 2 6	1938 (3-5-0)  Grinnell
0 7 14 7 14 2 6 6 12 0 6 7 7 13 16 7 7 14 19 19 19 19 19 19 19 19 19 19 19 19 19	1938 (3-5-0)  Grinnell
0 7 14 7 14 2 6 6 12 0 6 7 13 16 7 14 19	1938 (3-5-0) Grinnell
0 7 14 7 14 2 6 6 12 0 6 6 7 13 16 7 14 19 0 0 0 15 16 17 19 19 19 19 19 19 19 19 19 19 19 19 19	1938 (3-5-0)  Grinnell
0 7 14 7 14 2 6 6 12 0 6 6 7 7 13 16 7 7 14 19 0 0 15 19 19 19 19 19 19 19 19 19 19 19 19 19	1938 (3-5-0) Grinnell
0 7 14 7 7 14 2 6 6 7 13 16 7 7 7 7 14 19	1938 (3-5-0)  Grinnell
0 7 14 7 14 2 6 6 12 0 6 6 7 7 13 16 7 7 14 19 0 0 15 19 19 19 19 19 19 19 19 19 19 19 19 19	1938 (3-5-0)  Grinnell
0 7 14 7 14 2 6 12 0 6 7 7 13 16 7 7 14 19 0 0 0 15 13 20 10 10 10 10 10 10 10 10 10 10 10 10 10	1938 (3-5-0)  Grinnell
0 7 14 7 14 2 6 6 7 13 16 7 14 19 0 0 0 15 13 20 13 20 13 21 22 27	1938 (3-5-0)  Grinnell
0 7 14 7 14 2 6 6 7 13 16 7 14 19 0 0 0 15 13 20 13 20 13 21 22 27	1938 (3-5-0)  Grinnell
0 7 14 7 14 2 6 6 7 13 16 7 14 19 0 0 0 15 13 20 13 20 13 21 22 27	1938 (3-5-0)  Grinnell
0 7 14 7 14 2 6 6 12 0 6 7 7 13 16 7 7 14 19 0 0 15 13 20 15 20 15 20 15 20 15 20 15 20 15 20 15 20 20 20 20 20 20 20 20 20 20 20 20 20	1938 (3-5-0)  Grinnell
0 7 14 7 14 2 6 6 12 0 6 7 7 13 16 7 7 14 19	1938 (3-5-0)  Grinnell
0 7 14 7 14 2 6 6 12 0 6 7 7 13 16 7 7 14 19 0 0 15 13 20 15 20 15 20 15 20 15 20 15 20 15 20 15 20 20 20 20 20 20 20 20 20 20 20 20 20	1938 (3-5-0)  Grinnell

7	Western Michigan28
6	Kansas State-Pitt
51	Drake13
34	Nebraska-Omaha13
	- Coach-Clyde Starbeck
	1942
20	(6-1-0) South Dakota State 0
38 27	North Dakota State19
6	Western Michigan14
26	Morningside 6
36 27	South Dakota 0 Drake
48	Nebraska-Omaha0
	Coach-Clyde Starbeck
	1943
	No Football (War Years)
	1944
	No Football (War Years)
	1945
38	(3-3-0) Central (IA)14
13	lowa State
19	Loras14
7 58	Hamline
6	Drake53
	Coach-Clyde Starbeck
	1946
6	(4-1-2) South Dakota State
18	lowa State20
46	Hamline 6
38	Western Michigan0 Morningside
21	North Dakota State
46	Drake 0
	Coach-Clyde Starbeck
	1947 (5-3-1)
14	lowa State31
21	NorthDakota 0
13	North Dakota State
0	Western Michigan14
31	Morningside13
6	Drake 6 Augustana 0
7	Bowling Green19
	Coach-Clyde Starbeck
	1948 (7-3-0)
7	lowa State27
32 6	Morningside 0  Drake 0
33	South Dakota State
13	Western Michigan6
26	North Dakota14
34	Augustana 0 Emporia State26
19	North Dakota State 0
7	Dayton33 Coach-Clyde Starbeck
	1949
	(5-2-0)
6	Western Michigan20
27 13	North Dakota State
40	North Dakota0
49	Augustana 0
30 21	Morningside10 SouthDakota14
41	Coach-Clyde Starbeck

	POOTBALL
	1950
	(4-4-0)
13	South Dakota State34
33 33	North Dakota21 North Dakota State25
8	lowa State26
18	Drake34
34	Augustana13
13	Morningside7
7	South Dakota14 Coach-Clyde Starbeck
	Coach-clyde Starbeck
	1951
0	(3-4-0)
6 49	South Dakota State48 North Dakota19
14	North Dakota State27
6	Drake39
67	Augustana 7
27	Morningside
7	South Dakota25 Coach-Clyde Starbeck
	coach ciyac starbeck
	1952
12	(6-2-0)
12 32	Drake14 North Dakota State0
27	Coe24
27	North Dakota14
47	Augustana 0
28	Morningside26
20 47	South Dakota34 South Dakota State34
47	Coach-Clyde Starbeck
	1953
20	(6-3-0) Central Michigan34
19	South Dakota State52
21	Coe7
34	North Dakota6
27	North Dakota State21
39 34	Augustana
34	South Dakota27
20	Drake27
	Coach-Clyde Starbeck
	1954
	(3-5-0)
21	Central Michigan42
39 12	North Dakota State 0 Drake
14	North Dakota13
50	Augustana 0
12	Morningside20
33	South Dakota34
20	South Dakota State41 Coach-Clyde Starbeck
	Coach-Clyde Statueck
	1955
	(8-1-0)
26 21	Hastings
21	Drake14
32	North Dakota State0
13	North Dakota7
28	Augustana 7
13	Morningside12 South Dakota26
33	Mankato State7
-	Coach-Clyde Starbeck
	1956
20	(2-5-1) Drake0
44	Northeast Missouri26
6	Augustana13
20	Morningside20
19	North Dakota20
19 27	South Dakota20 South Dakota State31
13	North Dakota State19
0.000	Coach-Clyde Starbeck

	1957
12	(5-3-0) Drake34
20	South Dakota State23
18	North Dakota State0
35	Northeast Missouri13
54	Augustana12
7 27	Morningside21 North Dakota20
27	South Dakota
	Coach-Clyde Starbeck
	50 DOC 57 TO 8 90 TO SOCIO CONTO
	1958 (4-5-0)
29	Bradley12
25	Mankato State 0
21	North Dakota State11
20	Drake16
15 18	Augustana26 Morningside26
0	North Dakota14
8	South Dakota State13
14	South Dakota38
	Coach-William Hammer
	1959
	(6-3-0)
22	Bradley15
21	Mankato State 0
22 14	North Dakota State32
6	Drake
22	Morningside14
14	North Dakota9
6	South Dakota27
14	South Dakota State12 Coach-William Hammer
	COACH-WIIIIAIII HAITIITIEI
	1960
7.2	(9-1-0)
41 19	Mankato State16 North Dakota State
14	Drake
27	Augustana 7
26	Morningside0
7	North Dakota 0
40 12	South Dakota 0 South Dakota State 0
21	Wheaton18
	eral Water Bowl
6	Hillsdale17
	Coach-Stan B. Sheriff 1961
	(7-2-0)
37	Bradley 6
19	Mankato State 0
33	North Dakota State
34	Augustana 6
43	Morningside14
25	North Dakota 0
27	South Dakota7
13	South Dakota State36 Coach-Stan B. Sheriff
	Coach-Stair B. Sheilii
	1962
-	(7-1-1)
27	Bradley 6 Mankato State 8
20 28	South Dakota 0
33	North Dakota State0
15	Drake21
21	Morningside18
13 13	North Dakota 8 South Dakota State
21	Augustana15
	Coach-Stan B. Sheriff
	1963 (5-3-1)
12	Northern Michigan11
14	Mankato State14
33	South Dakota6
12	North Dakota State21
12	Drake21

49	Morningside14
13	North Dakota
45	Augustana
73	Coach-Stan B. Sheriff
	1964
	(9-2-0)
14	Northern Michigan7
36	Mankato State 0
7	North Dakota State14
34	North Dakota 0
41	Drake14
24	Morningside14
49 23	Augustana 0 South Dakota State
13	South Dakota
9	Northern Illinois14
	an Bowl
19	Lamar Tech17
	Coach-Stan B. Sheriff
	1965
-	(4-5-0)
7	Northern Michigan10
16	Southern Illinois23
7	North Dakota State20
0	North Dakota34
7	Drake31
14	Morningside
27 41	Augustana21 South Dakota State
41	South Dakota State
41	Coach-Stan B. Sheriff
	1966
	(4-5-0)
0	Northern Michigan21
6	Drake 9
10	North Dakota23
28	Augustana 7
7	Southern Illinois30
2	Morningside
13	South Dakota State
14	South Dakota30
41	North Dakota State14 Coach-Stan B. Sheriff
	1967
-	(7-3-0)
3	Northern Michigan
12	Western Illinois
9	North Dakota State10
7	North Dakota
23	Augustana10
7	Drake10
29 17	Morningside19
	South Dakota State
15	Factorn Michigan
14	Eastern Michigan6 Coach-Stan B. Sheriff
	1968
	(5-5-0)
13	Northern Michigan24
33	Western Illinois6
14	North Dakota10
34	Augustana12
38	South Dakota State10
21	Drake19
13	Morningside14
7	South Dakota13
15	North Dakota State31
7	Eastern Michigan34
	Coach-Stan B. Sheriff
	1969 (5-5-0)
14	Northern Michigan24
10	Central Michigan28
10	Augustana21
24	South Dakota State14
23	Drake13
	Morningside 7

# ALL-TIME



### SCORES

14	South Dakota2
13	North Dakota State41
40	North Dakota10
14	Western Illinois23
177	
	Coach-Stan B. Sheriff
	1970
	(2-8-0)
0	Northern Michigan21
9	Central Michigan27
24	South Dakota State 8
17	South Dakota41
13	Drake 0
10	North Dakota State43
6	North Dakota41
10	Augustana20
7	Western Illinois29
	Coach-Stan B. Sheriff
	Coach Stail b. Sheilii
	APPROXIS
	1971
	(4-5-0)
0	Northeast Missouri22
9	Northeast Missouri22
7	Eastern Kentucky21
23	South Dakota State 0
8	South Dakota 0
0	Drake28
21	Morningside 0
11	North Dakota State23
10	North Dakota23
17	Augustana 0
	Coach-Stan B. Sheriff
	4073
	1972
	(4-6-0)
1988	WI-Stevens Point6
41	
14	Illinois State24
21	Mankato State 0
7	South Dakota21
0	North Dakota State42
14	Drake21
27	Morningside13
9	North Dakota 38
9	North Dakota38
9 32	North Dakota
	South Dakota State0
32	South Dakota State 0 Augustana20
32	South Dakota State0
32	South Dakota State
32	South Dakota State 0 Augustana20
32	South Dakota State
32 14	South Dakota State
32 14	South Dakota State
32 14	South Dakota State
32 14 13 20	South Dakota State         0           Augustana         20           Coach-Stan B. Sheriff         1973           (5-5-0)         (5-5-0)           Kansas State-Pitt         0           Western Illinois         14
32 14 13 20 7	South Dakota State         0           Augustana         20           Coach-Stan B. Sheriff         1973           (5-5-0)         (5-5-0)           Kansas State-Pitt         0           Western Illinois         14           Mankato State         28
32 14 13 20 7 7	South Dakota State         0           Augustana         20           Coach-Stan B. Sheriff           1973         (5-5-0)           Kansas State-Pitt         0           Western Illinois         14           Mankato State         28           South Dakota         19
32 14 13 20 7	South Dakota State         0           Augustana         20           Coach-Stan B. Sheriff           1973         (5-5-0)           Kansas State-Pitt         0           Western Illinois         14           Mankato State         28           South Dakota         19
32 14 13 20 7 7 0	South Dakota State         0           Augustana         20           Coach-Stan B. Sheriff           1973         (5-5-0)           Kansas State-Pitt         0           Western Illinois         14           Mankato State         228           South Dakota         19           North Dakota State         21
32 14 13 20 7 7 0 31	South Dakota State         0           Augustana         20           Coach-Stan B. Sheriff           1973         (5-5-0)           Kansas State-Pitt         0           Western Illinois         14           Mankato State         28           South Dakota         19           North Dakota State         21           Drake         3
32 14 13 20 7 7 0 31 28	South Dakota State         0           Augustana         20           Coach-Stan B. Sheriff           1973         (5-5-0)           Kansas State-Pitt         0           Western Illinois         14           Mankato State         228           South Dakota         19           North Dakota State         21
32 14 13 20 7 7 0 31 28	South Dakota State         0           Augustana         20           Coach-Stan B. Sheriff           1973         (5-5-0)           Kansas State-Pitt         0           Western Illinois         14           Mankato State         28           South Dakota         19           North Dakota State         21           Drake         3           Morningside         14
32 14 13 20 7 7 7 0 31 28 17	South Dakota State
32 14 13 20 7 7 0 31 28 17 0	South Dakota State         0           Augustana         20           Coach-Stan B. Sheriff           1973         (5-5-0)           Kansas State-Pitt         0           Western Illinois         14           Mankato State         28           South Dakota         19           North Dakota State         21           Drake         3           Morningside         14           Morth Dakota         14           South Dakota State         16
32 14 13 20 7 7 7 0 31 28 17	South Dakota State
32 14 13 20 7 7 0 31 28 17 0	South Dakota State
32 14 13 20 7 7 0 31 28 17 0	South Dakota State         0           Augustana         20           Coach-Stan B. Sheriff           1973         (5-5-0)           Kansas State-Pitt         0           Western Illinois         14           Mankato State         28           South Dakota         19           North Dakota State         21           Drake         3           Morningside         14           Morth Dakota         14           South Dakota State         16
32 14 13 20 7 7 0 31 28 17 0	South Dakota State         0           Augustana         20           Coach-Stan B. Sheriff           1973         (5-5-0)           Kansas State-Pitt         0           Western Illinois         14           Mankato State         28           South Dakota         19           North Dakota State         21           Drake         3           Morningside         14           South Dakota         14           South Dakota State         16           Augustana         36           Coach-Stan B. Sheriff
32 14 13 20 7 7 0 31 28 17 0	South Dakota State
32 14 13 20 7 7 0 31 28 17 0	South Dakota State         0           Augustana         20           Coach-Stan B. Sheriff           1973         (5-5-0)           Kansas State-Pitt         0           Western Illinois         14           Mankato State         28           South Dakota         19           North Dakota State         21           Drake         3           Morningside         14           South Dakota         14           South Dakota State         16           Augustana         36           Coach-Stan B. Sheriff
32 14 13 20 7 7 7 0 31 28 17 0 0	South Dakota State
32 14 13 20 7 7 7 0 31 128 17 0 0	South Dakota State
32 14 13 20 7 7 7 0 0 31 28 17 0 0	South Dakota State
32 14 13 20 7 7 7 0 31 28 17 0 0	South Dakota State
32 14 13 20 7 7 7 0 0 31 28 17 0 0	South Dakota State
32 14 13 20 7 7 7 0 0 31 128 17 0 0	South Dakota State
32 14 13 20 7 7 7 0 31 28 17 0 0 0	South Dakota State
32 14 13 20 7 7 7 0 0 31 128 17 0 0	South Dakota State
32 14 13 20 7 7 7 0 0 31 12 8 20 20 26 41 49 23	South Dakota State
32 14 13 20 7 7 7 0 0 31 128 17 0 0 0	South Dakota State
32 14 13 20 7 7 7 0 0 31 128 28 20 0 0 31 14 28 20 41 49 23 23 24 24 24 24 24 24 24 24 24 24 24 24 24	South Dakota State
32 14 13 20 7 7 7 0 0 31 28 20 0 0 0	South Dakota State
32 14 13 20 7 7 7 0 0 31 128 28 20 0 0	South Dakota State
32 14 13 20 7 7 7 0 0 31 28 17 0 0 0 3 14 4 2 2 2 6 4 1 4 9 2 1 4 4 9 2 1 1 4 4 9 2 1 1 1 4 4 9 2 1 1 1 1 4 4 9 2 1 1 1 1 1 1 1 1 1 1 1 1 1 1 1 1 1 1	South Dakota State
32 14 13 20 7 7 7 0 0 31 128 8 17 0 0 0 0 3 11 4 28 20 26 41 49 49 21 44 40 40 40 40 40 40 40 40 40 40 40 40	South Dakota State
32 14 13 20 7 7 7 0 0 31 28 20 26 6 41 49 23 22 24 49 23 35 22 24 49 24 24 24 24 24 24 24 24 24 24 24 24 24	South Dakota State
32 14 13 20 7 7 7 0 0 31 128 8 17 0 0 0 0 3 11 4 28 20 26 41 49 49 21 44 40 40 40 40 40 40 40 40 40 40 40 40	South Dakota State
32 14 13 20 7 7 7 0 0 31 28 17 0 0 0 0 14 49 23 22 24 49 23 22 24 40 40 40 40 40 40 40 40 40 40 40 40 40	South Dakota State
32 14 13 20 7 7 7 0 0 31 28 17 0 0 0 3 11 44 20 26 41 49 23 22 14 49 23 22 24 24 25 26 26 26 27 27 28 28 28 28 28 28 28 28 28 28 28 28 28	South Dakota State
32 14 13 20 7 7 7 0 0 31 28 20 0 0 31 14 28 20 20 21 41 49 23 32 22 14 40 60 60 60 60 60 60 60 60 60 60 60 60 60	South Dakota State
32 14 13 20 7 7 7 0 0 31 28 17 0 0 0 3 11 44 20 26 41 49 23 22 14 49 23 22 24 24 25 26 26 26 27 27 28 28 28 28 28 28 28 28 28 28 28 28 28	South Dakota State
32 14 13 20 7 7 7 0 0 31 28 20 0 0 31 14 28 20 20 21 41 49 23 32 22 14 40 60 60 60 60 60 60 60 60 60 60 60 60 60	South Dakota State

	14	South Dakota State
	45	South Dakota19
	49	Wisconsin-
	12	Whitewater 6 Western Kentucky
	*Incl	udes NCAA Div. II game
	with	Western Kentucky
		Coach-Stan B. Sheriff
		1976
	-	(8-3)
	7	Northern Michigan41 Nebraska-Omaha13
	1	at St. Cloud State 0
	7	at North Dakota22 at Augustana
	38	Wayne State 0
	37	Morningside 7
	13 14	South Dakota State16 at South Dakota7
į	9	North Dakota State10
	47	at WI-Whitewater20
		Coach-Stan B. Sheriff
		. 1977
		(6-5)
	21	Northeast Missouri31 at Northern Michigan41
	31	Eastern Illinois21
	0	at North Dakota State58
	9 27	North Dakota 6 Augustana
	17	Nebraska-Omaha19
	30	at Morningside13
	23 34	at South Dakota State12 South Dakota14
	27	St. Cloud State14
		Coach-Stan B. Sheriff
		1978
		(2-9)
	15	Wisconsin-Whitewater12
	14	Youngstown State31 at Eastern Illinois38
	0	at Weber State35
	14 35	at Nebraska-Omaha17 North Dakota17
	14	at North Dakota State42
	7	Western Illinois21
	9	South Dakota State10 Northern Michigan20
	28	at Akron39
		Coach-Stan B. Sheriff
		1979
		(6-5)
	0	Minnesota-Morris13 at Northern Michigan7
	21	North Dakota State10
	15	Nebraska-Omaha39
	20	at Youngstown State29 Akron17
	38	at Western Illinois25
	7	at South
	10	Dakota State14 Eastern Illinois7
	23	at South Dakota9
	17	Western Kentucky24
		Coach-Stan B. Sheriff
		1980
	8	(7-4) at Nebraska-
	0	Omaha32
	31	Weber State10
	49 16	Arkansas Tech10 at Northern
	10	Michigan20
		Western Illinois28
	35	
	30	Southeast Missouri 7
	30 41 38	Southeast Missouri
	30 41	Southeast Missouri

63	Evansville33
	Coach-Stan B. Sheriff
	1981
	(5-6)
30	Drake39
21 14	Grand Valley State20 at Idaho59
21	at Montana42
13	Northern Michigan17
14	at Western Illinois21
20	at Southwest Missouri17
38	Eastern Illinois
42	Nebraska-Omaha13
17	at South Dakota34
45	Youngstown State43 Coach-Stan B. Sheriff
	1982
	(4-6-1)
13	at Drake40
10	Southwest Missouri 0
10	Eastern Illinois
13	Idaho
17	at Southeast Missouri20
33	Northern Michigan14
0	at Nevada-Reno37
7	at North Dakota State12
41	South Dakota24
13	at Youngstown State25
	Coach-Stan B. Sheriff
	1983
34	(6-5-0) Drake10
0	at Indiana State26
13	at Southwest Missouri35
9	Southern Illinois52
32 41	at Western Illinois
0	at Eastern Illinois13
23	Youngstown State13
26	at Northern Michigan45
20 30	at Central Missouri
30	Northwest Missouri21 Coach-Darrell Mudra
	1984
	(9-2)
37	Winona State 0 at Drake
24	Southwest Missouri10
30	Western Illinois17
10	at Southern Illinois40
73	Wisconsin-Whitewater 7 at Youngstown State 6
16	Northern Michigan,24
17	at Eastern Illinois27
34	Central Missouri 0
48	Northwest Missouri10 Coach-Darrell Mudra
	1985
	(11-2)
9	at Drake24 at Kansas State
38	at Southwest
	Missouri17
37	Delaware State17
48	at Western Illinois14 Indiana State
50	Youngstown State26
15	at Illinois State3
21	Eastern Illinois20
49	Northwest Missouri0
41 17	Northeast Missouri24 Eastern Washington+14
33	Georgia Southern++,40
+N0	CAA 1-AA Quarterfinal
++	NCAA 1-AA Semifinal
	Coach-Darrell Mudra

	1986
	(7-3-1)
16	at Mankato State16
17	at Kansas State 0
45	Southwest Missouri 3
36	Arkansas-Pine Bluff 7
30	at Eastern Illinois31
24	at Southern Illinois27
32	Western Illinois30
25	at Montana State46
55	McNeese State38
45	Indiana State10
22	Illinois State13 Coach-Darrell Mudra
	1987
	(10-4)
34	at McNeese State31
7	at Minnesota24
53	Montana State
38	at Indiana State14
16	Montana33
38	at Iowa State39
52	at Western Illinois
19	Eastern Illinois17
17	at Southwest Missouri13 Southern Illinois
20	
48 31	Illinois State17
49	Youngstown State+28 Arkansas State+28
49	at NE Louisiana St+0T44
	AA 1AA Playoffs
+140	Coach-Darrell Mudra
	1988
10	(5-6)
10	at Pittsburgh59
59	Morgan State10
9	Southwest Missouri28
27	Western Illinois28
17	at Iowa State20
34	at Illinois State 7
17	at Eastern Illinois15
6	Indiana State24
12	at Northern Arizona25
77	Wayne State (NE) 0
24	at Southern Illinois21 Coach-Earle Bruce
	1989
	(8-3)
14	Mankato State22
10	at Kansas State 8
43	
22	Fort Hays State15
21	at Southwest Missouri37
21	at Southwest Missouri37 at Western Illinois10
24	at Southwest Missouri
	at Southwest Missouri37 at Western Illinois10
24	at Southwest Missouri
24 39	at Southwest Missouri
24 39 31	at Southwest Missouri
24 39 31 13	at Southwest Missouri
24 39 31 13 38	at Southwest Missouri
24 39 31 13 38	at Southwest Missouri
24 39 31 13 38 47	at Southwest Missouri
24 39 31 13 38 47	at Southwest Missouri
24 39 31 13 38 47	at Southwest Missouri
24 39 31 13 38 47 30 6 23	at Southwest Missouri
24 39 31 13 38 47 30 6 23 44	at Southwest Missouri
24 39 31 13 38 47 30 6 23	at Southwest Missouri
24 39 31 13 38 47 30 6 23 44	at Southwest Missouri
24 39 31 13 38 47 30 6 23 44 31 50 23	at Southwest Missouri 37 at Western Illinois 10 at Indiana State 21 ferris State 33 Eastern Illinois 28 at Illinois State 32 Southern Illinois 44 Eastern Washington 21 Coach-Terry Allen  1990 (8-4) Southern Illinois 99 at lowa State 35 at Oklahoma State 33 at Idaho State 10 Illinois State 00 Western Illinois 14 at Indiana State 33
24 39 31 13 38 47 30 6 23 44 31 50	at Southwest Missouri
24 39 31 13 38 47 30 6 23 44 31 50 23	at Southwest Missouri 37 at Western Illinois. 10 at Indiana State 11 Ferris State. 3 Eastern Illinois 28 at Illinois State. 32 Southern Illinois 14 Eastern Washington 21 Coach-Terry Allen  1990 (8-4) Southern Illinois 99 at lowa State 35 at Oklahoma State 35 at Oklahoma State 10 Illinois State 10 Illinois State 10 Western Illinois 14 at Indiana State 33 at Idaho State 10 Southern Illinois 14 at Indiana State 33 at Eastern Illinois 10 Southwest 10
24 39 31 13 38 47 30 6 23 44 31 50 23 16	at Southwest Missouri 37 at Western Illinois. 10 at Indiana State 17 erris State. 33 Eastern Illinois 28 at Illinois State. 32 Southern Illinois 14 Eastern Washington 21 Coach-Terry Allen  1990 (8-4) Southern Illinois 99 at lowa State. 35 at Oklahoma State 33 at Idaho State. 10 Illinois State. 00 Western Illinois. 44 at Indiana State. 33 at Eastern Illinois. 14 at Indiana State. 33 at Eastern Illinois. 14
24 39 31 13 38 47 30 6 23 44 31 50 23 16	at Southwest Missouri 37 at Western Illinois. 10 at Indiana State 11 Ferris State. 3 Eastern Illinois 28 at Illinois State. 32 Southern Illinois 14 Eastern Washington 21 Coach-Terry Allen  1990 (8-4) Southern Illinois 99 at lowa State 35 at Oklahoma State 35 at Oklahoma State 10 Illinois State 10 Illinois State 10 Western Illinois 14 at Indiana State 33 at Idaho State 10 Southern Illinois 14 at Indiana State 33 at Eastern Illinois 10 Southwest 10
24 39 31 13 38 47 30 6 23 44 31 50 23 16 20	at Southwest Missouri 37 at Western Illinois. 10 at Indiana State 21 Ferris State. 32 Eastern Illinois 28 at Illinois State 32 Couthern Illinois 14 Eastern Washington 21 Coach-Terry Allen  1990 (8-4) Southern Illinois 99 at lowa State 35 at Oklahoma State 33 at Idaho State 10 Illinois State 10 Illinois State 30 at Idaho State 35 at Oklahoma State 33 at Idaho State 35 at Oklahoma State 33 at Idaho State 10 Illinois State 10 Southwest 33 at Eastern Illinois 14 at Indiana State 33 at Eastern Illinois 10 Southwest 11 Missouri St. 17
24 39 31 13 38 47 30 6 23 44 31 50 23 16 20	at Southwest Missouri 37 at Western Illinois. 10 at Indiana State 21 Ferris State. 32 Eastern Illinois 28 at Illinois 5tate 32 Couthern Illinois 14 Eastern Washington 21 Coach-Terry Allen  1990 (8-4) Southern Illinois 9 at Iowa State 33 at Idaho State 10 Illinois 5tate. 10 Illinois 5tate. 10 Illinois 5tate. 10 Illinois 5tate. 33 at Idaho State 11 at Indiana State 33 at Eastern Illinois 14 At Indiana State 33 at Eastern Illinois 10 Southwest 17 Illinois 18 Il
24 39 31 13 38 47 30 6 23 44 31 50 23 16 20 52 36 3	at Southwest Missouri 37 at Western Illinois. 10 at Indiana State 17 Erris State. 33 Eastern Illinois 28 at Illinois 5tate. 32 Southern Illinois 14 Eastern Washington 21 Coach-Terry Allen  1990 (8-4) Southern Illinois 99 at lowa State. 35 at Oklahoma State 33 at Idaho State. 10 Illinois State. 00 Western Illinois. 44 at Indiana State 33 at Eastern Illinois. 14 at Indiana State 33 at Eastern Illinois. 14 Illinois State. 10 Southwest 11 Kissouri St. 17 Clarion University. 12 Northern Arizona. 16

20	McNeese State
30	**************************************
45	Augustana (SD)22
20	at Southern Illinois21
36	at Idaho14
-	Morgan State
56	
17	at Illinois State14
49	at Western Kentucky21
22	at Southwest
	Missouri St
49	Indiana State21
24	at Western Illinois17
18	Eastern Illinois17
38	Weber State+2
13	at Marshall+4
	AA 1-AA Playoffs
TIN	Coach-Terry Allen
	15 
	1992 (12-2)
21	at McNeese State18
49	Idaho State1
27	at Iowa State10
41	Illinois State14
34	Western Kentucky
	at Southern Illinois25
30	
27	Idaho26
34	at Indiana State1
15	at Eastern Illinois2
37	Western Illinois
37	Southwest
	Missouri State12
17	Eastern
	Washington+14
	** # # # # # # # # # # # # # # # # # #
29	McNeese State+
29	McNeese State+
7	McNeese State+ Youngstown State+
7	McNeese State+
7	McNeese State+ Youngstown State+
7	McNeese State+
7 +N0	McNeese State+
7 +NC	McNeese State+
7 +N0	McNeese State+
7 +NC	McNeese State+
7 +NO 10 42 35	McNeese State+
7 +NO 10 42 35 34	McNeese State+
7 +NO 10 42 35	McNeese State+
7 +NO 10 42 35 34 20	McNeese State+
7 +NO 10 42 35 34	McNeese State+
7 +NO 10 42 35 34 20	McNeese State+
7 +NC 10 42 35 34 20	McNeese State+
7 +NO 10 42 35 34 20 17 31 23	McNeese State+ Youngstown State+ 15 AA 1-AA Playoffs Coach-Terry Allen  1993 (8-4) at McNeese State
7 +NO 10 42 35 34 20 17 31 23 20	McNeese State+ Youngstown State+ 19 AA 1-AA Playoffs Coach-Terry Allen  1993 (8-4) at McNeese State 2: at Wyoming 4 Jacksonville State 1: Southwest Texas 1: at Southwest Missouri St. 1: Indiana State 1: Eastern Illinois 2: at Western Illinois 2: at Western Illinois 2: at Western Illinois 2: at Western Illinois 2:
7 +NO 10 42 35 34 20 17 31 23	McNeese State+ Youngstown State+ 19 AA 1-AA Playoffs Coach-Terry Allen  1993 (8-4) at McNeese State 2: at Wyoming 4 Jacksonville State 1: Southwest Texas 1: at Southwest Missouri St. 1: Indiana State 1: Eastern Illinois 2: at Western Illinois 2: at Western Illinois 2: at Western Illinois 2: at Western Illinois 2:
7 +NO 10 42 35 34 20 17 31 23 20	McNeese State+
7 +NO 10 42 35 34 20 17 31 23 20 48 49	McNeese State+ Youngstown State+ 19 AA 1-AA Playoffs Coach-Terry Allen  1993 (8-4) at McNeese State 22 at Wyoming 44 Jacksonville State 17 Southwest Texas 11 at Southwest Missouri St. 11 Indiana State 11 Eastern Illinois 22 at Western Illinois 22 at Illinois State 11 Moorhead State 11 Southers 11 Southers 12 Southers 13 Southers 14 Southers 15 Southers 15 Southers 15 Southers 15 Southers 16 Southers 16 Southers 17 Southers 17 Southers 18 Southers
7 +NO 10 42 35 34 20 17 31 23 20 48	McNeese State+
7 +NO 10 42 35 34 20 17 31 23 20 48 49 21	McNeese State+ Youngstown State+ 19 AA 1-AA Playoffs Coach-Terry Allen  1993 (8-4) at McNeese State 2: at Wyoming 4 Jacksonville State 1: Southwest Texas 1: at Southwest Missouri St. 1: Indiana State 1: Eastern Illinois 2: at Western Illinois 2: at Western Illinois 2: at Western Illinois 2: Southern Illinois 1: Southern Il
7 +NO 10 42 35 34 20 17 31 23 20 48 49 21	McNeese State+
7 +NO 10 42 35 34 20 17 31 23 20 48 49 21	McNeese State+
7 +NO 10 42 35 34 20 17 31 23 20 48 49 21	McNeese State+
7 +NO 10 42 35 34 20 17 31 23 20 48 49 21 +NO	McNeese State+
7 +NO 10 42 35 34 20 17 31 23 20 48 49 21 +NO	McNeese State+ Youngstown State+ 19 AA 1-AA Playoffs Coach-Terry Allen  1993 (8-4) at McNeese State
7 +NO 10 42 35 34 20 17 31 23 20 48 49 21 +NO	McNeese State+
7 +NO 10 42 35 34 20 17 31 23 20 48 49 21 +NO	McNeese State+
7 +NO 10 42 35 34 20 17 31 23 20 48 49 21 +NO	McNeese State+
7 +N0 10 42 35 34 20 17 31 23 20 48 49 21 +N0	McNeese State+ Youngstown State+ 19 AA 1-AA Playoffs Coach-Terry Allen  1993 (8-4)  at McNeese State 22  at Wyoming 44  Jacksonville State 1-1  Southwest Texas 11  Indiana State 11  Eastern Illinois 22  at Illinois State 11  Eastern Illinois 22  at Illinois State 11  Southwest 10  August 10  Augu
7 +N0 10 42 35 34 20 17 31 23 20 48 49 21 +N0	McNeese State+ Youngstown State+ 19 AA 1-AA Playoffs Coach-Terry Allen  1993 (8-4)  at McNeese State 22  at Wyoming 44  Jacksonville State 11  Southwest Texas 12  at Southwest Indiana State 11  Indiana State 11  Eastern Illinois 22  at Western Illinois 22  at Western Illinois 12  at Illinois State 11  Moorhead State 11  Southern Illinois 12  AA 1-AA Playoffs Coach-Terry Allen 1994  (8-4)  at Iowa State 11  at Southwest Missouri 11  McNeese State 3  at Indiana State 11
7 +N0 10 42 35 34 20 17 31 23 20 48 49 21 +N0 28 19 12 24 11 19	McNeese State+ Youngstown State+ 19 AA 1-AA Playoffs Coach-Terry Allen  1993 (8-4) at McNeese State 22 at Wyoming 44 Jacksonville State 11 Southwest Texas 11 at Southwest Texas 12 at Southwest Illinois 22 at Western Illinois 22 at Illinois State 11 Boston 12 CAA 1-AA Playoffs Coach-Terry Allen  1994 (8-4) at lowa State 14 at Southwest Texas 22 Southwest Missouri McNeese State 3- at Indiana State 11 at Eastern Illinois 23 Southwest Missouri 32 Southwest Missouri 33 McNeese State 3- at Indiana State 11 at Eastern Illinois 31
7 +N0 10 42 35 34 20 17 31 23 20 48 49 21 +N0	McNeese State+
7 +N0 10 42 35 34 20 17 31 23 20 48 49 21 +N0 28 19 12 24 11 19	McNeese State+
7 +NO 10 42 35 34 20 17 31 23 20 48 49 21 +NO 28 19 12 24 11 19 24 36	McNeese State+
7 +NC 10 42 35 34 20 17 31 223 220 48 49 21 +NC 28 19 12 24 11 11 19 24 36 12	McNeese State+
7 +NC 10 42 35 34 20 17 31 23 20 48 49 21 +NC 28 19 12 24 11 11 19 24 36 12 39	McNeese State+
7 +NC 10 42 35 34 20 17 31 23 20 48 49 21 +NC 28 19 12 24 11 11 19 24 36 12 37 37 37 37 37 37 37 37 37 37 37 37 37	McNeese State+
7 +NC 10 42 35 34 20 17 31 23 20 48 49 21 +NC 28 19 12 24 11 11 19 24 36 12 39	McNeese State+
7 +NC 10 42 35 34 20 17 31 23 20 48 49 21 +NC 28 19 12 24 11 11 19 24 24 27 20 20 20 20 20 20 20 20 20 20 20 20 20	McNeese State+

1991

### YEAR BY YEAR



### RESULTS

YEAR	GMS	WON	LOST	TIED	PCT.	UNI PTS.	OPP. PTS.	COACH
				0	.333	16	27	No Coach
1895	3 7	1	2			73	81	
1896				0	.571	108		No Coach Fred Wolff
1897	6	5	1	0	.833		52	
1898	5	4	0	1	.900	92	5	E.K. Leighton
1899	6	1	3	2	.333	63	45	Mr. Sweetland
1900	8	3	4	1	.438	71	178	Fred Williams
1901	10	5	3	2	.600	135	78	G.B. Affleck
1902	8	1	6	1	.188	53	219	Charles A. Pell
1903	8	4	3	1	.563	145	79	Charles A. Pell
1904	9	5	3	. 1	.611	227	75	Charles A. Pell
1905	10	5	3	2	.600	112	74	Charles A. Pell
1906-1907		FOOTBAL	.L		1			
1908	5	5	0	0	1.000	125	100	Clayton Simmons
1909	6	6	0	0	1.000	131	22	Clayton Simmons
1910	6	1	4	1	.250	78	64	J.O. Perrine
1911	6	3	2	1	.583	61	48	H.F. Pasini
1912	8	5	2	1	.688	85	81	H.F. Pasini
1913	6	2	3	1	.417	27	76	A. Berkstresser
1914	8	2	5	1	.313	35	172	A. Berkstresser
1915	6	3	3	0	.500	193	77	A. Berkstresser
1916	8	1	7	0	.125	25	161	A. Berkstresser
1917	5	2	3 `	. 0	.400	52	45	J.O. Perrine
1918	4	1	3	0	.250	22	86	Russell Glaesner
1919	7	2	4	1	.357	131	80	Ivan Doseff
1920	7	4	2	1	.643	101	30	Ivan Doseff
1921	7	5	1	1	.786	180	26	L.L. Mendenhall
1922	7	5	2	0	.714	65	27	L.L. Mendenhall
1923	7	3	3	1	.500	58	36	L.L. Mendenhall
1924	7	2	5	0	.286	73	39	L.L. Mendenhall
1925	8	5	1	2	.750	104	45	Paul Bender
1926	8	5	3	0	.625	100	52	Paul Bender
1927*	8	7	0	1	.938	140	32	Paul Bender
1928*	9	5	1	3	.813	150	52	Paul Bender
1929	7	3	4	0	.429	51	62	Paul Bender
1930	8	2	5	1	.313	21	76	L.W. Whitford
1931	8	3	5	0	.375	52	86	L.W. Whitford
1932	9	5	3	1	.611	72	65	L.W. Whitford
1932	9	3	6	0	.333	69	97	John Baker
1934		3			.500	101	41	John Baker
	8		3	2				
1935	8	4	2	2	.625	123	69	Thomas Johnson
1936	9		2	2	.667	91	45	Clyde Starbeck
1937	9	2	4	3	.389	97	94	Clyde Starbeck
1938	8	3	5	0	.375	60	99	Clyde Starbeck
1939	9	5	3	1	.611	94	92	Clyde Starbeck
1940#	9	8	1	0	.889	165	68	Clyde Starbeck
1941	8	5	3	0	.625	164	82	Clyde Starbeck
1942##	7	6	1	0	.857	208	51	Clyde Starbeck
1943-194	4 NO	FOOTBA						
1945	6	3	3	0	.500	141	163	Clyde Starbeck
1946#	7	4	1	2	.714	175	32	Clyde Starbeck
1947##	9	5	3	1	.611	164	101	Clyde Starbeck

YEAR	GMS	WON	LOST	TIED	PCT.	UNI PTS.	OPP. PTS.	COACH
1948#	10	7	3	0	.700	177	113	Clyde Starbeck
1949##	7	5	2	0	.714	186	64	Clyde Starbeck
1950	8	4	. 4	0	.500	159	174	Clyde Starbeck
1951	7	3	, 4	0	.429	176	172	Clyde Starbeck
1952#	8	6	2	0	.750	240	146	Clyde Starbeck
1953	9	6	3	0	.667	248	207	Clyde Starbeck
1954	8	3	5	0	.375	201	164	Clyde Starbeck
1955	9	8	1	0	.889	220	114	Clyde Starbeck
1956	8	2	5	1	.313	168	149	Clyde Starbeck
1957	8	5	3	0	.625	200	130	Clyde Starbeck
1958	9	4	5	0	.444	150	156	William Hammer
1959	9	6	3	0	.667	141	122	William Hammer
1960#	10	9	1	0	.900	213	71	Stan B. Sheriff
1961##	9	7	2	0	.778	237	118	Stan B. Sheriff
1962##	9	7	1	-1	.833	191	89	Stan B. Sheriff
1963	9	5	3	1	.611	187	120	Stan B. Sheriff
1964##	11	9	2	0	.818	269	100	Stan B. Sheriff
1965	9	4	5	0	.444	160	146	Stan B. Sheriff
1966	9	4	5	0	.444	121	141	Stan B. Sheriff
1967	10	7	3	0	.700	136	85	Stan B. Sheriff
1968	10	5	5	0	.500	195	173	Stan B. Sheriff
1969	10	5	5	0	.500	192	183	Stan B. Sheriff
1970	10	2	8	0	.200	103	249	Stan B. Sheriff
1971	9	4	5	0	.444	106	117	Stan B. Sheriff
1972	10	4	6	0	.400	178	185	Stan B. Sheriff
1973	10	5	5	0	.500	132	165	Stan B. Sheriff
1974	10	5	4	1	.550	268	248	Stan B. Sheriff
1975	12	9	3	0	.750	310	193	Stan B. Sheriff
1976	11	8	3	0	.727	231	139	Stan B. Sheriff
1977	11	6	5	0	.545	232	269	Stan B. Sheriff
1978	11	2	9	0	.188	185	282	Stan B. Sheriff
1979	11	6	5	0	.545	162	194	Stan B. Sheriff
1980	11	7	4	0	.636	334	187	Stan B. Sheriff
1981+	11	5	6	0	.455	275	322	Stan B. Sheriff
1982+	11	4	6	1	.409	178	229	Stan B. Sheriff
1983	11	6	5	0	.545	228	248	Darrell Mudra
1984+	11	9	2	0	.818	366	169	Darrell Mudra
1985++	13	11	2	0	.846	392	212	Darrell Mudra
1986	11	7	3	1	.682	347	221	Darrell Mudra
1987++		10	4	0	.714	463	261	Darrell Mudra
1988	11	5	6	0	.455	292	239	Earle Bruce
1989	11	8	3	0	.727	302	241	Terry Allen
1990++	12	8	4	0	.667	334	209	Terry Allen
1991++		11	2	0	.846	417	220	Terry Allen
1992++	14	12	2	0	.857	405	202	Terry Allen
1993++		8	4	0	.667	350	238	Terry Allen
1994++	12	8	4	0	.667	271	204	Terry Allen
		-		()				

1895-

1994 840 472 321 47 .590

\*lowa Conf. Title

++Gateway Conf. Title

##Shared North Central Conf. Title

+Shared Mid-Continent Conf. Title

#North Central Conf. Title

# YEAR BY YEAR

1924

1925



St. Ambrose

Ellsworth

0-3

30-0

### RESULTS

1960

1961

41-16

37-6

Mankato State

Bradley

# SEASON-OPENER RESULTS

			1925	30-0	Elisworth	1901	37-6	Bradley
DE	CILL TO	-	1926	20-0	St. Thomas	1962	27-6	Bradley
KE	SULTS	•	1927	6-6	St. Thomas	1963	12-11	Northern Michigan
			1928	0-32	Coe	1964	14-7	Northern Michigan
(47-42-	(47-42-7)		1929	0-7	Coe	1965	7-10	Northern Michigan
Year	Score	Opponent	1930	6-0	Loras	1966	0-21	Northern Michigan
1895	12-10	Coe	1931	19-0	Loras	1967	3-7	Northern Michigan
1896	5-10	Coe	1932	7-0	Loras	1968	13-24	Northern Michigan
1897	56-0	Waterloo High School	1933	12-0	Loras	1969	14-24	Northern Michigan
1898	23-0	Waterloo YMCA	1934	18-0	Cornell	1970	0-21	Northern Michigan
1899	0-22	Iowa	1935	0-0	Cornell	1971	9-22	Northeast Missouri State
1900	42-0	Waterloo High School	1936	0-0	Iowa State	1972	41-6	Wisconsin-Stevens Point
1901	11-6	Cornell	1937	12-14	Iowa State	1973	13-0	Pittsburg State
1902	5-63	Iowa	1938	10-0	Grinnell	1974	31-22	Pittsburg State
1903	0-0	Iowa Training	1939	12-0	Northeast Missouri State	1975	14-8	Eastern illinois
1904	76-5	Iowa Training	1940	0-20	Creighton	1976	7-41	Northern Michigan
1905	23-6	Waterloo High School	1941	21-0	South Dakota State	1977	21-31	Northeast Missouri State
1906	No Football	3	1942	38-0	South Dakota State	1978	15-12	Wisconsin-Whitewater
1907	No Football		1943	No Football		1979	0-13	Minnesota-Morris
1908	54-0	Fairbank High School	1944	No Football		1980	8-32	Nebraska-Omaha
1909	28-0	Charles City	1945	38-14	Central	1981	30-39	Drake
1910	63-0	Lennox	1946	6-6	South Dakota State	1982	13-40	Drake
1911	27-0	Waterloo High School	1947	14-31	Iowa State	1983	34-10	Drake
1912	7-35	Iowa	1948	7-27	Iowa State	1984	37-0	Winona State
1913	3-45	Iowa	1949	6-20	Western Michigan	1985	9-24	Drake
1914	6-0	Des Moines	1950	13-34	South Dakota State	1986	16-16	Mankato State
1915	7-25	Dubuque	1951	6-48	South Dakota State	1987	34-31	McNeese State
1916	0-12	Iowa State	1952	12-14	Drake	1988	10-59	Pittsburgh
1917	42-0	Iowa Wesleyan	1953	20-34	Central Michigan	1989	14-22	Mankato State
1918	0-28	Morningside	1954	21-42	Central Michigan	1990	30-9	Southern Illinois
1919	0-14	Cornell	1955	26-7	Hastings	1991	30-5	McNeese State
1920	0-10	Coe	1956	20-0	Drake	1992	21-18	McNeese State
1921	7-13	Coe	1957	12-34	Drake	1993	10-27	McNeese State
1922	3-0	Cornell	1958	29-12	Bradley	1994	28-14	Iowa State
1923	0-0	St. Ambrose	1959	22-15	Bradley			

#### **UNI COACHING HISTORY**

W17777947			_	*****	
Coach	W	L	T	Years	Titles
No Coach	5	5	0	1895-96	0
Fred Wolff	5	1	0	1897	0
E.K. Leighton	4	0	1	1898	0
Sweetland	1	3	2	1899	0
Fred Williams	3	4	1	1900	0
G.B. Affleck	5	3	2	1901	0
Charles Pell	15	15	5	1902-05	0
No Football				1906-07	
C.B. Simmons	11	0	0	1908-09	0
J.O. Berrine	3	7	1	1910, '17	0
H.F. Pasini	8	4	2	1911-12	0
A. Berkstresser	8	18	2	1913-16	0
Russell Glaesner	1	3	0	1918	0
Ivan Doseff	6	6	2	1919-20	0

Totals	472	321	47	1895-1994	23
Terry Allen	55	19	0	1989-94	4 1/2+
Earle Bruce	5	6	0	1988	0
Darrell Mudra	43	16	1	1983-87	2 1/2+
Stan Sheriff	129	101	4	1960-82	4*, 2#
William Hammer	10	8	0	1958-59	0
No Football				1943-44	
Clyde Starbeck	95	58	10	1936-42, '45-57	8*
Thomas Johnson	4	2	2	1935	0
John Baker	6	9	2	1933-34	0
L.W. Whitford	10	13	2	1930-32	0
Paul Bender	25	9	6	1925-29	2
L.L. Mendenhall	15	11	2	1921-24	0

\*lowa Conference Title #North Central Conference Title +Gateway Conference Title





Stan Sheriff



Clyde Starbeck



Paul Bender

### FOOTBALL



### TRADITION

# NORTHERN IOWA POST-SEASON APPEARANCES

1994 DIVISION 1-AA FIRST ROUND November 28, 1994, at Missoula, MT (Attend. 7,958)

Northern Iowa 7 6 0 7 — 20 Montana 7 10 0 6 — 23

HIGHLIGHTS: UNI's fifth straight playoff appearance ended for the second year in a row in a first-round loss. The Panthers had chances to tie the game or go for the win on its last series, but Jeff Stovall was stopped for a loss of three yards on the Grizzlie 16 on a third-and-one play, and Matt Waller's 36-yard field goal attempt failed with 1:34 left in the game. Sylvester Brown rushed for a game-high 147 yards on 13 carries and Dedric Ward caught two passes for 77 yards, but UNI could not contain UM's Dave Dickenson, who completed 38-of-50 passes for 436 yards and two TDs. His leading receiver was Shalon Baker with eight catches for 145 yards.

1993 DIVISION 1-AA FIRST ROUND November 27, 1993, at Boston, MA (Attend. 6,882)

Northern lowa. 3 9 9 , 0 0 0 — 21 Boston University 0 6 7 8 0 6 — 27

**Highlights:** UNI, ranked 13th in the final Sports Network poll, traveled to sixth-ranked and fourth-seeded Boston University for the first round. After leading 12-6 at halftime and seemingly having the game under control with a 21-6 lead with 11:07 remaining in the third quarter, the Terriers began their comback bid following a 48-yard fumble recovery return with 6:48 left in the third. Boston tied the game at 21-all with 3:14 left in the game.

In the first overtime, UNI's Todd Harrington intercepted a BU pass on the one-yard line and Scott Obermeier's 20-yard field goal attempt hit the right upright. Obermeier miss a 32-yard attempt in the second overtime. After BU's 33-yard field goal attempt was blocked by Myron Glass, Andre Allen was flagged for a questionable facemask penalty and the Terriers got the ball back on the eight yardline. Two plays later, BU's Zack Burwell scored from four yards out to advance to the quarterfinal round.

UNI gained 362 yards, 263 passing, to Boston's 346, 300 passing. Jeff Stovall rushed 35 times for 122 yards, while Kurt Warner completed 15-of-28 passes with one interception and one TD.

1992 DIVISION 1-AA FIRST ROUND November 28, 1992, at Cedar Falls, IA (Attend. 13,149)

Eastern

Washington 0 7 0 7 — 14 Northern Iowa 0 17 0 0 — 17

**Highlights:** UNI, ranked third in the final NCAA poll, hosted 14th ranked Eastern Washington in the first round and advanced to the quarterfinal round with the 17-14 win. EWU's Alex Lacson missed a 49-yard field goal with four seconds left in the game to preserve UNI's win. The Panthers led 17-7 at halftime on a 41-yard field goal by Scott Obermeier, a 17-yard pass from Jay Johnson to Tim Mosley and a 19-yard pass from Johnson to Kenny Shedd. EWU scored on a one-yard run with 3:02 left in the half. It made the game close when Lavon Major returned a blocked Obermeier field goal attempt 89 yards for the score with 11:59

left in the game, but UNI's defense knuckled under, holding the Eagles to only 186 yards in total offense, including 35 rushing. UNI gained 253 yards, only 29 on the ground.

1992 DIVISION 1-AA QUARTERFINALS December 5, 1992, at Cedar Falls, IA (Attend. 13,375)

McNeese State 0 0 7 0 — 7 Northern Iowa. 7 15 7 0 — 29

Highlights: UNI took advantage of seven McNeese State turnovers to advance to the semifinal round. UNI scored on TD passes of 31, 11 and 12 yards by Jay Johnson, including two to Tim Mosley, on a safety blocked out of the endzone by Willie Beamon and on a one-yard run by linebacker William Freeney. Johnson's other TD pass was an 11-yarder to all-American Kenny Shedd, who missed the second half after running into the wall. MSU's only score of the game came on a 100-yard kickoff return which opened the second half, setting a school and 1-AA playoff record. The Cowboys' seven turnovers were more than they had given up in all of its previous three games. Freshman Kerry Joseph was intercepted four times and he had only four total heading into the game. MSU's running game, a strength all season, was limited to 62 yards, with freshman Henry Fields gaining a game-high 91 yards. Joseph completed nine-of-24 passes for 102 yards. UNI gained 96 yards rushing and Johnson completed 19-of-39 passes with one interception for 222 yards.

1992 1-AA SEMIFINALS December 12, 1992, at Cedar Falls, IA (Attend. 14,682)

Youngstown State 7 6 0 6 — 19 Northern Iowa 0 0 7 0 — 7

**Highlights:** UNI hosted seventh-ranked and defending national champion Youngstown State. Despite holding YSU to 253 yards, over 100 yards below its average, and containing rushing threat Tamron Smith to 98 yards, the Panthers couldn't overcome three lost fumbles, an interception, the fact that all-American Kenny Shedd played only in the first half with a hip pointer, and a 71-yard punt return for a TD on YSU's first possession to put the Penguins up 7-0. The loss broke UNI's 25-game home winning streak. UNI's only score was a one-yard run by Jay Johnson with eight seconds left in the third quarter. YSU scored on the punt return and four field goals, the longest being 54 yards. UNI compiled 319 yards.

1991 DIVISION 1-AA FIRST ROUND November 30, 1991, at Cedar Falls, IA (Attend. 8.723)

Weber State 0 7 14 0 — 21 Northern Iowa 14 10 7 7 — 38

**Highlights:** UNI advanced to the quarterfinal game with its win over 13th-ranked Weber State in the UNI-Dome. UNI held the potent Wildcat offense to 383 yards in total offense, including only 71 rushing yards. The Panthers gained a season-high 486 yards, including 266 on the ground, half of that coming from Tank Corner who carried the ball 26 times for 137 yards. UNI quarterback Jay Johnson completed 14-25 passes for 220 yards and three TDs.



1991 DIVISION 1-AA QUARTERFINALS December 7, 1991, at Huntington, WV (Attend. 16,889)

Northern Iowa 10 3 0 0 — 13 Marshall 1 14 3 3 — 41

**Highlights:** The fourth-ranked Panthers couldn't contain the nation's no. 1 passer and his contingent at Marshall University. UNI was held to 295 yards in total offense, including only 66 on the ground, while the Thundering Herd compiled 509 yards, including 344 through the air. The Panthers trailed 35-13 at the half and failed to score in the last two quarters, but did pick up the defense and held Marshall to only six points in the second half.

1990 DIVISION 1-AA FIRST ROUND November 24, 1990, at Boise, ID (Attend. 11,691)

Northern lowa 0 3 0 0 — 3 Boise State 6 0 7 7 — 20

**Highlights:** UNI, ranked 11th in the nation, lost to 10th-ranked Boise State. The Panthers obviously struggled offensively, compiling only 156 yards in total offense to the Broncos' 260 yards. UNI could manage only a minus-five yards rushing. Sophomore quarterback Jay Johnson, who led the Gateway Conference in passing efficiency, completed only 13 of 45 passes for 161 yards and had six interceptions, only one less than he had thrown during the entire regular season. UNI's only scoring came on a 29-yard field goal by all-American Brian Mitchell.

1987 DIVISION 1-AA SEMIFINALS December 12, 1987, at Monroe, LA (Attend. 14,443)

Northern Iowa 0 14 7 20 0 — 41 Northeast

Louisiana 7 28 0 6 3 — 44

**Highlights:** UNI played without the services of Kodak All-American running back Carl Boyd, who broke his leg the week before against Arkansas State. The Panthers, ranked fourth, trailed 35-14 at the half but they came back to score seven unanswered points in the third period. In the fourth, they scored 20 more and tied the game with seven seconds left in regulation on a five-yard pass from Mike Smith to Sherrod Howard. The two-point conversion pass to Woody Wright sent the game into overtime. UNI's Errol Peebles fumbled on LUI's three in the first overtime possession. NLU's Teddy Garcia missed a 41 yard field goal on the Indians' first play, but he connected on his next 41 yard attempt to give NLU the lead. UNI's Danny Helmer missed a 38 yard field goal to give NLU the victory. Wright, replacing the injured Boyd in his first start, rushed for 112 yards on 20 carries. Smith's six TD passes set a playoff record.

### FOOTBALL



### TRADITION

#### 1987 DIVISION 1-AA QUARTERFINALS December 5, 1987, at Cedar Falls, IA (Attend. 6,100)

Arkansas State 7 7 14 0 — 28 Northern Iowa 6 15 7 21 — 49

Highlights: The Panthers defeated 12th ranked and 1986's national runner-up to advance to the semifinals. The Panthers took advantage of three Arkansas State fumbles in the fourth quarter to stretch the margin. UNI compiled 530 yards to ASU's 363. Kodak All-American Carl Boyd rushed for 124 yards before breaking his leg late in the game, while Wes Anderson caught five passes for 121 yards.

#### 1987 DIVISION 1-AA FIRST ROUND November 28, 1987, at Cedar Falls, IA (Attend. 3,887)

Youngstown State 7 7 7 7 — 28 Northern Iowa 7 10 14 0 — 31

Highlights: UNI foiled a Youngstown State attempt at a comeback, intercepting a Penguin pass and holding YSU on two consecutive fourth down conversions in the fourth quarter. YSU scored its last TD with only 8:51 left in the game, necessitating the Panthers' heroics to preserve the win. Even with the interception and fourth down saves, UNI's Carl Boyd fumbled the ball at Youngstown's 20 with just over a minute to play. The Penguins drove to UNI's 23, but missed a 40 yard field goal with seconds left. Boyd rushed for 126 yards on 23 carries.

#### 1985 DIVISION 1-AA SEMIFINALS December 14, 1985, at Cedar Falls, IA (Attend. 12,300)

Georgia Southern 14 3 7 16 — 40 Northern Iowa. 14 6 3 10 — 33

**Highlights:** Georgia Southern brought its "Hambone" offense to the UNI-Dome. The Eagles scored their last TD with only 34 seconds left in the game after UNI had tied the contest at the 2:44 mark. The game see-sawed back and forth until it came down to which team had last possession, or at least enough time to make a score possible. The game was tied four times.

#### 1985 DIVISION 1-AA QUARTERFINALS December 7, 1985, at Cedar Falls, IA (Attend. 6,220)

Eastern

Washington 0 0 7 7 — 14 Northern Iowa 10 7 0 0 — 17

**Highlights:** UNI took a 10-0 first quarter lead on a 32 yard field goal by Kevin Mote and a 13 yard pass from Mike Smith to Brian Baker, who later broke his hand. The Panthers had a 17-0 halftime advantage but didn't score again, while EWU pulled to within 10 points in the third period and scored its last TD with 12:47 left in the game on an 84 yard punt return. The Eagles got as far as their own 44 with time running out on the clock, but the quarterback was sacked for a loss of four on a fourth down play. Errol Peebles rushed for 129 yards on 26 carries, his fifth 100-plus game of the year.

#### 1975 DIVISION II PLAYOFFS

(First Round)

November 29, 1975, at Cedar Falls, IA

(Attend. 2,500)

Western Kentucky 0 7 7 0 — 14 Northern Iowa 6 0 0 6 — 12

Highlights: In what has since been dubbed the "Mud Bowl", UNI struggled with Western Kentucky in heavy rain, 42-degree

temperatures and a 16 mph wind in the last game to be played in 0.R. Latham Stadium. The Panthers closed to within two points when they rallied with 12:25 left in the game. The last TD was set up when Jim Fransen put WKU in a hole by booting a 64 yard punt to its one yard line. UNI had two chances to cash in in the final period but two errant field goals by Fransen buried the Panthers' chances deep into the muddy field. Fransen missed from 38 and 27 yards.

#### 1964 PECAN BOWL

December 12, 1964, at Abilene, TX

State College

of lowa 7 6 6 0 — 19 Lamar Tech 3 0 7 7 — 17 **Highlights:** In the first NCAA-sanctioned Pecan Bowl, UNI scored an impressive victory over Lamar Tech behind a sensational performance by two-time All-American fullback Randy Schultz. Schultz ran for 160 yards on 38 carries and scored two TDs. He was named outstanding back of the game and teammate Loren Buser received the outstanding lineman award.

#### 1960 MINERAL WATER BOWL

November 26, 1960, at Excelsior Springs, MO

**Highlights:** Iowa State Teachers College ran into a bulldozer from Hillsdale College (MI) which won the contest 17-6. The Panthers never really got going after finishing the season with a fine 9-0 record and winning the North Central Conference title.

#### PLAYOFF RECORDS

#### INDIVIDUAL

#### Rushing

TDs:

Game: 160, Randy Schultz (Pecan Bowl), 1964
Longest Run: 68, Sylvester Brown (vs. Montana), 1994
Passing

Attempted: 62, Mike Smith (vs. Northeast Louisiana),

Completed: 37, Mike Smith (vs. Northeast Louisiana), 1987

Intercepted: 6, Jay Johnson (vs. Boise State), 1990
Yardage: 418, Mike Smith (vs. Northeast Louisiana),
1987

6, Mike Smith (vs. Northeast Louisiana), 1987

Longest Completion: 78, Mike Smith (vs. Arkansas State), 1987

Receiving 78, Mike Smith (vs. Arkansas State), 1987

Caught: 12, Wes Anderson (vs. Northeast Louisiana), 1987

Longest: 78, Wes Anderson (vs. Arkansas State), 1987

Longest TD: 78, Wes Anderson (vs. Arkansas State), 1987

Most Yardage: 143, Scott Francke (vs. Georgia Southern), 1985

TD Catches: 3, Sherrod Howard (vs. Northeast Louisiana), 1987

Scoring TDs:

 Sherrod Howard (vs. Northeast Louisiana), 1987; Mike Schulte (vs. Weber State), 1991

PAT Attempts: 5, Danny Helmer (vs. Arkansas State), 1987; Brian Mitchell (vs. Weber State), 1991 PATs Made: 5, Danny Helmer (vs. Arkansas State), 1987; Brian Mitchell (vs. Weber State), 1991

**Total Offense** 

Yards: 410, Mike Smith (vs. Northeast Louisiana), 1987

Miscellaneous

Longest

Longest KO Return: 50, Jason McCle Longest Punt Return: 31, Myron Glas:

50, Jason McCleary (vs. Weber State), 1991 31, Myron Glass (vs. Boston University), 1993

Passes Intercepted: 2, Bruce Montgomery (Pecan Bowl), 1964; Todd Harrington (vs. Boston University),

Interception Return: 39, Bruce Montgomery (Pecan Bowl), 1964

#### TEAM

#### Rushing

No.: 71 (Pecan Bowl), 1964 Yards: 266 (vs. Weber State), 1991

Passing

Attempts: 62 (vs. Northeast Louisiana), 1987
Completions: 37 (vs. Northeast Louisiana), 1987
Interceptions: 6 (vs. Boise State), 1990
Yards: 418 (vs. Northeast Louisiana), 1987

6 (vs. Northeast Louisiana), 1987

**Total Offense** 

Plays: 107 (vs. Northeast Louisiana), 1987 Yards: 552 (vs. Georgia Southern), 1985

#### **DEFENSIVE RECORDS**

#### Rushing by an Opponent

 Plays:
 57 (Mineral Water Bowl), 1960

 Yards:
 415 (Georgia Southern), 1985

 TDs:
 4 (Georgia Southern), 1985

 Longest TD:
 70 (Georgia Southern), 1985

#### Passing by an Opponent

 Attempts:
 51 (Montana), 1994

 Completions:
 38 (Montana), 1994

 Interceptions:
 4 (McNeese State), 1992

 Yards:
 436 (Montana), 1994

TDs: 3 (Northeast Louisiana), 1987; (Marshall),

1991

Longest TD: 80 (Pecan Bowl), 1964

**Total Offense** 

Plays: 88 (Boston University), 1993 Yards: 509 (Marshall), 1991

#### Rushing — Least Against UNI

Plays: 23 (Eastern Washington), 1985 Yards: 18 (Montana), 1994

#### Passing — Least Against UNI

Attempts: 6 (Georgia Southern), 1985
Completions: 2 (Georgia Southern), 1985
Interceptions: 0 (Several)
TDs: 0 (Several)

#### Total Offense — Least Against UNI

Plays: 50 (Pecan Bowl), 1964 Yards: 164 (Western Kentucky), 1975

#### Scoring

Most Points: 44 (Northeast Louisiana), 1987 Least Points: 7 (McNeese State), 1992

# OOTBALL



# RADITION

#### **UNI IN THE 1-AA POLLS**

#### 1984

- Alcorn State 1.
- Montana State 2.
- Rhode Island 3.
- **Boston University** 4.
- Indiana State
- 6. Mississippi Valley State
- Middle Tennessee State
- Eastern Kentucky 8.
- Louisiana Tech
- 10. Arkansas State
- 11. New Hampshire
- Richmond 12.
- Murray State 13.
- Western Carolina 14.
- Holy Cross 15.
- Furman
- Tennessee-Chattanooga 17.
- 18. Northern Iowa
- Delaware 19
- 20. McNeese State

#### 1985

- Middle Tennessee State 1.
- 2. Furman
- 3. Nevada-Reno
- 4. Northern Iowa
- 5. Idaho
- Arkansas State 6.
- Rhode Island
- 7. Grambling

8

- 9. Georgia Southern
- 10. Akron
- Eastern Washington
- Appalachian State 12.
- 13. Delaware State
- Louisiana Tech 14.
- 15. Jackson State
- 16. William & Mary
- Murray State 17. 18.
- Richmond
- Eastern Kentucky 19.
- 20. Alcorn State

#### 1987

- Holy Cross 1.
- 2. Appalachian State
- Northeast Louisiana 3.
- 4. Northern Iowa
- 5. Idaho
- Georgia Southern 6.
- 7. Eastern Kentucky
- James Madison 8.
- Jackson State
- Weber State 10.
- Western Kentucky
- Arkansas State 12
- Maine
- Marshall 14.
- 15. Youngstown State
- North Texas State 16.
- 17. Richmond
- 18. Howard
- 19. Sam Houston State
- Delaware State

#### 1989

- 1. Georgia Southern
- 2. Furman
- Stephen F. Austin 3.
- Holy Cross 4.
- Idaho 5.
- 6. Montana
- Appalachian State
- 8. Maine
- 9. Southwest Missouri
- 10. Middle Tennessee State
- 11. William & Mary
- Eastern Kentucky 12.
- Grambling 13.
- Youngstown State 14
- Eastern Illinois 15.
- Villanova
- Jackson State 17.
- 18. Connecticut
- Nevada-Reno 19
- 20. Northern Iowa

#### 1990

- Middle Tennessee State
- 2. Youngstown State
- 3. Georgia Southern
- 4. Nevada
- 5. Eastern Kentucky
- Southwest Missouri 6.
- 7. William & Mary
- Holy Cross
- Massachusetts 9.
- **Boise State**
- Northern Iowa 11
- Furman
- Idaho 13.
- 14. Northeast Louisiana
- The Citadel 15.
- 16. Jackson State
- 17. Dartmouth
- 18. Central Florida
- **New Hampshire** 19. North Carolina A&T 20.
- 1991
- Nevada 1.
- 2. Eastern Kentucky
- 3. Holy Cross
- 4. Northern Iowa
- 5. Alabama State
- 6. Delaware
- 7. Villanova 8. Marshall
- Middle Tennessee State 9.
- Samford
- New Hampshire 11.
- Sam Houston State
- Youngstown State 13.
- Western Illinois 14.
- Weber State 15.
- James Madison
- Appalachian State 17.
- 18. Northeast Louisiana McNeese State
- 20. The Citadel Furman

#### 1992

- 1. The Citadel
- Northeast Louisiana 2.
- 3. Northern Iowa
- 4. Middle Tennessee State
- 5. Idaho
- Marshall 6.
- 7. Youngstown State
- 8. Delaware
- Samford 9.
- 10 Villanova
- McNeese State
- 12. Eastern Kentucky
- William & Mary 13
- 14. Eastern Washington
- Florida A&M 15.
- Appalachian State 16.
- North Carolina A&T 17
- 18. Alcorn State
- Liberty 20. Western Illinois

#### 1993

#### (SPORTS NETWORK)

- Troy State
- 1. 2 Georgia Southern
- 3. Montana
- Northeast Louisiana 4.
- 5. McNeese State
- **Boston University**
- 7. Youngstown State
- 8. Howard
- 9. Marshall William & Mary
- 10.
- Idaho 11.
- Central Florida 12. Northern Iowa 13.
- 14. Stephen F. Austin
- 15. Southern University
- Pennsylvania 16. 17.
- Eastern Kentucky 18. Delaware
- Western Kentucky 19.
- Eastern Washington 20. North Carolina A&T 21.
- 22. Tennessee Tech
- 23. Alcorn State
- 24 Towson State 25. Massachusetts

- 1994 Youngstown State
- 2. Boise State
- Marshall 3
- 4. Montana
- Eastern Kentucky 6. McNeese State
- 7. James Madison
- 8. Idaho
- Appalachian State
- 10. **Boston University**
- Northern Iowa 11.
- 12. Troy State **New Hampshire** 13.
- Pennsylvania 14. North Texas 15.
- 16. Middle Tennessee
- 17. Grambling State Alcorn State 18.
- 19. William & Mary
- Stephen F. Austin 21. 22 Hofstra

20.

South Carolina State 23.

Central Florida

- Western Illinois
- Northern Arizona

### MOST TIMES IN 1-AA PLAYOFFS

1.	Eastern Kentucky15
2	Idaho10
3.	Jackson State9
4.	Delaware7
	Furman7
	Georgia Southern7
	Middle Tennessee7
	Nevada7
	Northern Iowa7

Youngstown State .....7

### **DIVISION 1-AA** ALL-TIME WON-LOST RECORDS BY VICTORIES

Includes records as a senior college only, minimum of 20 seasons of competition. Bowl and playoff games are included and each tie game is computed as half won

and half lost.

Team	Wins
Yale	778
Princeton	713
Harvard	705
Pennsylvania	703
Fordham	671
Dartmouth	595
Lafayette	569
Cornell	554
Holy Cross	525
Delaware	
Lehigh	514
Dayton	
Colgate	483
Brown	482
Bucknell	481
Butler	
Northern Iowa	472
Drake	451
Villanova	447
Furman	
Middle Tennessee	436
Massachusetts	433
William & Mary	432
Eastern Kentucky	428
Tennessee St	428
Florida A&M	426
Southern-Baton Rouge	420
Tennessee-Chattanooga	
Virginia Military	419

North Texas .....



1967-

#### PANTHER ALL-AMERICANS

#### First Toom Salastians

1	First Tea	im Selections	
1	1937—	Paul Jones, End*	
	1949-	Paul DeVan, Halfback**	
1	1952-	Lou Bohnsack, Center**	
ì	1955-	LeRoy Dunn, Tackle*	
ì	1956-	Dick Formanek, Tackle*	
	1960-	Jerry Morgan, Quarterback*	
		George Asleson, Guard**	
ì	1961-	Wendell Williams, Guard**	
	1962-	Dan Boals, Fullback*	
	1964—	Randy Schultz, Fullback**	
	1967—	Ray Pedersen, Guard**	
	1975—	Mike Timmermans, Tackle**	
	1985-	Joe Fuller, Defensive Back+	
	1987—	Carl Boyd, Running Back+	

Brian Mitchell, Placekicker\*\*+&\$ 1990-Brian Mitchell, Placekicker\*\*+&\$% 1991-Kenny Shedd, Wide Receiver+ 1992-Kenny Shedd, All-Purpose\*\*&%

	William Freeney, Linebacker+\$**8
1993-	Andre Allen, Linebacker+
1994—	Andre Allen, Linebacker@**&
Second	Team Selections
1948-	Jason Loving, Tackle**
1959-	Dennis Remmert, Tackle*
1961-	Wendell Williams, Guard*
1973-	Mike Woodley, Free Safety**
1984-	Joe O'Brien, Tackle**
1986-	Carl Boyd, Running Back#
1987-	Carl Boyd, Running Back**
	Jeff Bealles, End#
1989-	David Campbell, Guard&**
	Bryce Paup, Linebacker&
1990-	Seth Bonnette, Tackle&
	Kenny Shedd, Returns**
1991-	Kenny Shedd, Return**%
	William Freeney, Linebacker%
1992-	Scott Obermeier, Placekicker**
1993-	Andre Allen, Linebacker**&%!

#### **Third Team Selections**

1946-	Pudge Camarata, Halfback**
1960-	Jerry Morgan, Quarterback**
1962-	Dan Boals, Fullback**
1975-	Bill Salmon, Quarterback**
1976-	Nick Maragos, Free Safety**
1981-	Ken Harvey, Split End**
1987—	Mark Hanssen, Center** Jeff Bealles, End**
1988-	Sherrod Howard, Tight End**
1989-	Bryce Paup, Linebacker**
1992-	Peter Burns, Linebacker%
1993-	Tim Mosley, Wide Receiver/P&
1994-	Jason McCleary, Defensive Back

Honoral	ble Mention Selections
1939-	Wendlen Burckhard, Halfback
	Leo Kagan, Center*
1940-	Jim Podemski, Tackle*
	Hugh Roberts, Guard*
1945-	George Dutcher, Halfback*
1946-	
1947—	
	Bob Williams, Halfback**
1951-	Lou Bohnsack, Center**
1952-	Maholon Kaylor, End**
1954-	Ralph Capitani, Quarterback**
1956-	Ron Brinkley, Fullback*
1959-	Dennis Remmert, Tackle**
	Bob Hahn, Halfback**
1960-	George Asleson, Guard*
	Warren Hansen, Halfback*
1961-	John Raffensberger, End*
	Al Sonnenberg, Tackle*
	Howie Becker, halfback*
	Dan Boals, Fullback***

Larry Thompson, Halfback\* Phil Minnick, Guard\* Randy Schultz, Fullback\* 1964-Phil Minnick, Guard\*\* Doug Kover, Center\*\* 1965-

1962-

1963-

Ted Minnick, Tackle\*

Jim Jackson, Guard\*\*

Bill Smith, Def. Halfback\*\* 1968— Tom Barbatti, Def. Guard\*\* 1969-John Williams, Linebacker\*\* Jim Rudd, Middle Guard\*\* 1972-Mike Woodley, Free Safety\*\* Owen Dockter, Tackle\*\* 1979-Danny Todd, Defensive Back\*\* 1980-Chris Miliner, Running Back\*\* 1985-Mike Smith, Quarterback\*\* Edward Grimes, End\*\* Terry Orth, Tackle\*\* Mark Farley, Linebacker\*\* Moses Aimable, Defensive Back\*\* Joe Fuller, Defensive Back\*\* 1986-Brian Baker, Tight End\*\* Mike Smith, Quarterback\*\*+ Carl Boyd, Running Back\*\* Jeff Bealles, End\*\* Mark Farley, Linebacker\*\*+ Clay Netusil, Punter\*\* Mike Smith, Quarterback\*\* Louis Cox, Guard\*\* Sherrod Howard, Tight End\*\* Kevin Anderson, Cornerback\*\* 1988-Sherrod Howard, Tight End% 1990-Mike Fontana, Center& 1991-Kenny Shedd, Returns&, Receiver%

Kenny Shedd, Wide Receiver& 1992-Jason McCleary, Defensive Back& 1993-1994-Dedric Ward, Flanker&% Matt Harken, Tight End&% D.J. Mumma, Center&% Matt Waller, Kicker&% Jason McCleary, Defensive Back& Dan Bower, Offensive Line% Brian Moretz, Nose Tackle% Myron Glass, Defensive Back%

\*Williamson Ratings \*\*Associated Press +Kodak 1-AA #Football News 1-AA %Football Gazette &Sports Network \$Walter Camp !College Football @AFCA

#### UNI ATHLETICS HALL OF

1994— Andre Allen, Linebacker%

FAME	FOOTBALL INDUCTEE
1985—	Clyde "Buck" Starbeck
	L.L. Mendenhall
1986—	Stan Sheriff
	Dick Beetsch
1987—	Randy Schultz
	Duane Josephson
1988—	Loren Buser
	George Dutcher
1989—	Dan Boals
1990—	Jerry Morgan
	Charlie Pastorino
1991—	August "Pudge" Camarata
	Dennis Remmert
1992—	George Asleson
	Kelly Ellis
1993—	Burl Berry
	Paul DeVan
1994—	James Fox
	Curly Steinkamp

Jim Harmon



William Freeney



Kenny Shedd



Andre Allen



Brian Mitchell



### TRADITION

#### **PANTHERS IN THE PROS**

Active

#### JOE FULLER



Without waiting for the NFL draft, defensive back **Joe Fuller** signed with the Saskatchewan Rough Riders in 1985, where he played four years. He then played briefly with the Minnesota Vikings, the San Diego Chargers, the Green Bay Packers, the Ottawa Roughriders in the CFL and last year, signed a contract with

the Shreveport Pirates of the CFL.

#### **JAMES JONES**



Drafted in 1991, **James Jones** was selected by the Cleveland Browns in the third round. He moved over to the Denver Broncos this season.

#### BRYCE PAUP



**Bryce Paup**, a linebacker at UNI, was picked up by the Green Bay Packers in the sixth round of the 1990 draft. He signed with the Buffalo Bills this season.

#### KENNY SHEDD



Wide receiver and return specialist **Kenny Shedd** was drafted by the New York Jets in the fifth round of the 1993 draft. He signed with the Chicago Bears in 1994.

#### WILLIAM FREENEY



Linebacker **William Freeney** signed with the Hamilton Tigercats of the Canadian Football League in 1993. He signed a contract with the Saskatchewan Rough Riders in 1994 and this year, played with the Iowa Barnstormers of the Arena League until a shoulder injury sidelined him.

#### WILLIE BEAMON



Defensive back **Willie Beamon** signed a free agent contract in 1993 with the New York Giants.

#### **TODD HARRINGTON**



Defensive back **Todd Harrington**, who played for the Panthers from 1991-94, signed with the lowa Barnstormers of Arena Ball this year.

#### KURT WARNER



1994 Northern lowa starting quarterback **Kurt Warner** signed with the lowa Barnstormers of the Arena League this year.

#### ANDRE ALLEN



Two-time all-American linebacker and Gateway Conference Defensive Player of the Year **Andre Allen** signed a free agent contract this spring with the Philadelphia Eagles.

#### MYRON GLASS



1994 starting cornerback **Myron Glass** signed a free agent contract with the Buffalo Bills this spring.

#### **FREE AGENTS**

1974 Kansas City Chiefs Tom Jones Larry Skartveedt-1974 Minnesota Vikings Tom Jones 1975 Los Angeles Rams Charlie Frisk 1976 Atlanta Falcons 1977 New York lets Kevin Barz Steve Wright -1981 Dallas Cowboys Ken Harvey 1982 Minnesota Vikings, 1983 San Diego Chargers 1983 Winnipeg Blue Bombers 1983 Seattle Seahawks Mike Daniels -Steve Ingalls Jim Lanning 1983 Dallas Cowboys 1983 Arizona Wranglers Terry Szopinski — Scott Etzel 1984 Kansas City Chiefs Joe O'Brien 1984 Denver Broncos Steve Schonert -1984 Chicago Bears Bill Bealles 1986 New Orleans Saints 1986 Minnesota Vikings Steve Harris Frank Ori 1986 Minnesota Vikings Troy Thomas — 1986 Washington Redskins 1987 Saskatchewan Roughriders Allen Donnell Ken Knapczyk — 1987 Chicago Bears (players' strike),

Cincinnati Bengals

1995 Buffalo Bills

1993 New York Giants

1994 Denver Broncos,

1995 Memphis Mad Dogs

1994 Green Bay Packers 1995 Philadelphia Eagles

Willie Beamon -

Tim Mosley

Kurt Warner

Andre Allen Myron Glass unning back **Randy Schultz** played football for the State College of lowa from 1963-65. He became the first SCI player to be drafted by the pros, going in the fifth round to the

Cleveland Browns. He played for the Browns from 1966-67 and the New Orleans Saints two more seasons.

Phil Minnick played for the Panthers from 1961-64 at linebacker, fullback and guard. Upon graduation, he played linebacker for five years with the Winnipeg Blue Bombers in the Canadian league. A captain, he was named to the Canadian All-Star teams in 1966 and 1969. Knee surgery forced the early end to his career.

**Loren Buser** played for SCI from 1963-65. He was drafted by the Montreal Alouettes of the Canadian league, where he played two seasons.

Current assistant coach **Bill Salmon** was drafted in the 10th round by the Minnesota Vikings in 1976 but an off-season knee injury eventually led to the end of his playing career.

All-American offensive guard **Mike Timmermans** was drafted in the 17th round by the Green Bay Packers in 1976.

Quarterback **Steve Sandon** was drafted by the New England Patriots in the 11th round in 1982.

Linebacker **Peter Burns** played one year with the Cleveland Thunderbolts of Arena Football in 1993.

Despite an abundance of offensive line talent, the Dallas Cowboys kept free agent **Steve Wright** as one of 18 athletes who made the Rookie Class of 1981 because of "the potential he displayed in training camp." He was traded to Baltimore in 1983 and became their starting right guard. He signed with the Michigan Panthers in December of 1984, with his contract assigned to the Invaders following consolidation. In the spring of 1987, he was picked up by the Los Angeles Raiders. He announced his retirement in June of 1994. He played tight end and tackle at UNI.

All-American placekicker **Brian Mitchell** signed his first professional contract in 1994 with the Shreveport Pirates of the CFL after graduating in 1992, but was released during preseason camp. He played with the St. Louis franchise of Arena Ball this summer.

# FOOTBALL



### TRADITION

### **UNI ALL-CONFERENCE SELECTIONS (FROM 1936)**

#### 1936

Paul Jones, E Melvin Nelson, C Bernard Schmidt, T

#### 1937

Paul Jones, E John Magovich, HB

#### 1938

George Dutcher, HB Leo Kagan, G

#### 1939

Wendlen Burckhard, FB Leo Kagan, G James Podemski, T Hugh Roberts, G

#### 1940

Wendlen Burckhard, FB Milo Jensen, T Benny McCabe, HB Harland Riebe, E Bill Wright, G

#### 1941

Don Barnhart, T Cy Bellock, HB Bob Hunt, E Aaron Linn, G Leon Martin, T Charles Pastorino, HB

#### 1946

Nick Avelchas, E Cy Bellock, E Pudge Camarata, HB Jason Loving, T Paul Salzman, G Bob Williams, HB

#### 1947

Paul DeVan, HB Bob Williams, HB

#### 1948

Paul DeVan, HB Elvin Goodvin, HB Jason Loving, T Lee Wachenheim, T Harvey Wissler, G

#### 1949

Don Abney, C Stanley Brown, T Chuck Cacek, HB Paul DeVan, HB Bob Miller, G Robert Ogren, T Lee Wachenheim, T

#### 1950

Home Bienfang, HB Bud Fisher, HB Hans Sorenson, G Lee Wachenheim, E

#### 1951

Lou Bohnsack, C Leland Crew, HB Mahlon Kaylor, E

#### 1952

Lou Bohnsack, C John Corey, FB Mahlon Kaylor, E Bill Olson, HB Karl Raush, G Bud Rowray, T

#### 1953

Dick Beetsch, E Ralph Capitani, HB LeRoy Dunn, T Art Landau, HB Jim Wachenheim, G

#### 1954

Dick Beetsch, E LeRoy Dunn, T

#### 1955

LeRoy Dunn, T (MVP) Dick Formanek, G Jim Rosien, E

#### 1956

Dick Formanek, G

#### 1957

Bob Knock, C Tom Murphy, HB Morris Smith, G Lou Roberts, HB

#### 1958

Bob Hahn, HB Dennis Remmert, T

#### 1959

Warren Hansen, HB Dennis Remmert, T John Sullivan, G

#### 1960

George Asleson, G Jerry Morgan, QB (MVB) Mace Reyerson, E Charles Schulte, C Wendell Williams, G

#### 1961

Dan Boals, FB (MVB) Al Sonnenberg, T Wendell Williams, G

#### 1962

Dan Boals, FB (MVB) Ted Minnick, T

#### 1963

Jim Jackson, G Randy Schultz, FB Larry Thompson, HB

#### 1964

Merele Masonholder, T Phil Minnick, G (MVL) Randy Schultz, FB (MVB)

#### 1965

Loren Buser, LB Merle Masonholder, T Ray Pedersen, G Randy Schultz, FB (MVB)

#### 1966

Terry Fox, HB Ray Pedersen, G Rick Price, E

#### 1967

Larry Clement, LB Ray Pedersen, DT (MVP) Bill Smith, DHB

#### 1968

Dan Goddard, OG Tom Pinkham, DHB John Williams, LB Warren Woepking, C

#### 1969

Larry Green, DE Jim Luhring, DHB James Rudd, DG John Williams, LB

#### 1970

Doug Walter, MG

#### 1971

Mike Allen, DE Bob Lee, LB Larry Skartvedt, SE Mike Woodley, FS

#### 1972

Tom Jones, OT Mike Woodley, FS

#### 1973

Steve Lounsberry, C Mike Woodley, FS

#### 1974

Pat Batten, RB Charles Frisk, OG Nick Maragos, DB Dave Schooley, SE

#### 1975

Randy Erion, DT Nick Maragos, DB Bill Salmon, QB Dave Schooley, WR Mike Timmermans, OT

#### 1976

Mel Campbell, DT Dallas Deike, OT Nick Maragos, FS Neal Moses, RB Marty Stratton, DE

#### 1977

Kevin Barz, OT Kelly Ellis, RB Jim Spahn, C

#### 1978

First Team: Paul Christensen, OT

#### 1979

First Team: Kelly Ellis, TB
Owen Dockter, DT
Danny Todd, DB
Second Team: Dave Ehrig, OT
Terry Lang, K
Ed Stratton, DE
Dave Ramthun, DT
Matt Spanjers, LB

#### 1980

First Team: Steve Schonert, K Owen Dockter, DT Danny Todd, SS Second Team: Ken Harvey, SE Skip Eckhardt, OG Steve Sandon, QB Chris Miliner, TB Ed Stratton, DE Dave Ramthun, DT Larry Formanek, LB John Root, WS

#### 1981

First Team: Ken Harvey, SE Roger Schultz, OT Steve Sandon, QB Steve Schonert, K John Root, WS Second Team: Kirk Hobbs, WR Scott Hamilton, OG Jerry Griffith, DE Joe Anderson, LB Player of Year: Steve Sandon, QB

#### 1982

First Team: Steve Ingalls, OL Steve Schonert, K Craig Nordlie, Ret. Spec. Mark Salz, NG John Root, DB Second Team: Darryl Goree, SE Kevin Webster, OL Mark Wilson, LB Joe Anderson, LB Tom Jones, DB

#### 1983

First Team: James Hutchings, TE Darryl Goree, WR
John Waskosky, OL
Larry Miller, QB
Joe Fuller, DB
Mike Johnson, P
Second Team: Scott Etzel, OL
Chris Miliner, RB
Mike Molstead, K
Joe O'Brien, DL
Mark Holmes, LB
James McFadden, LB

#### 1984

First Team: Marty Bruder, TE Ralph Clark, OL Steve Harris, RB Mike Molstead, K Joe O'Brien, DL Mark Farley, LB Joe Fuller, DB Clay Netusil, P Second Team: Bill Bealles, OL Dwayne Price, DL Henry Saxon, LB Charles Jenkins. DB

#### 1985

First Team: Edward Grimes, DE Terry Orth, DT Mark Farley, ILB Joe Fuller, CB Moses Aimable, CB Second Team: Mike Smith, QB Carl Boyd, HB Scott Francke, SE Al Speicher, OT Bill Bealles, OT Frank Ori, OG Mark Caballero, OG Jeff Bealles, DE Henry Saxon, OLB

#### 1986

First Team: Carl Boyd, RB
Brian Baker, TE
Jeff Bealles, DE
Mark Farley, ILB
Clay Netusil, P
Second Team: Mike Smith, QB
Scott Francke, WR
Mark Hanssen, OC
Terry Orth, DT
Dave McCorvey, DB
Honorable Mention: Louis Cox, OG
Art Stelken, DE
Spencer Cowan, OLB
Chris Klieman, DB

## FOOTBALL



## TRADITION

#### 1987

First Team: Jeff Bealles, DE
Carl Boyd, RB
Louis Cox, OG
Kevin Anderson, DB
Mark Hanssen, C
Sherrod Howard, TE
Mike Smith, QB
Second Team: Wes Anderson, WR
Ken Kolthoff, OT
Bryce Paup, LB
Honorable Mention: John Hill, LB
Chris Klieman, S

#### 1988

First Team: Sherrod Howard, TE
Doug Jackson, P-K
Second Team: George Crouch, C
Mark Botkin, OT
Russ Rubie, OG
Tim Peterson, DE
Mike Kolpin, LB
Mark Hein, OLB
Honorable Mention: Errol Peebles, RB
Wes Anderson, FL
James Jones, DE
Mike Campbell, DT
Bryce Paup, OLB

#### 1989

First Team: Milo Popovic, WR Brian Mitchell, K James Jones, DT Bryce Paup, LB Second Team: David Campbell, OG Mark Hein, S

### 1990

First Team: Mike Fontana, C
Brian Mitchell, PK
James Jones, LB
Willie Beamon, DB
Second Team: Jay Johnson, QB
Chris Nuss, TE
Kenny Shedd, WR
Seth Bonnette, OT
Todd Eagen, DE
Matt Brinkman, LB
Chris Klieman, DB
Honorable Mention: Rory Feddersen, WR
William Freeney, LB
Dan Rush, P

### 1991

First Team: Jay Johnson, QB Chris Nuss, TE Kenny Shedd, WR Steve Dhaemers, OT Brian Mitchell, PK William Freeney, LB Second Team: Pat Williams, OG Kevin Keith, LB
Duane Petersen, DB
Tim Mosley, P
Honorable Mention: Charles Lister, RB
Casey Smith, DL
Simon Nelson, DB
Defensive Player of Year: William
Freeney
Bruce Craddock Gateway Coach of the
Year: Terry Allen

### 1992

First Team: Willie Beamon, DB Peter Burns, LB William Freeney, LB John Herrin, OT Tim Mosley, P Chris Nuss, TE Scott Obermeier, PK Kenny Shedd, WR Casev Smith, DL Second Team: Tank Corner, RB. Jay Johnson, QB Jason McCleary, DB Joseph Wallace, DB Honorable Mention: Andre Allen, LB Tony Monroe, DL Donald Mumma, C Defensive Player of Year: William Bruce Craddock Gateway Coach of the Year: Terry Allen

### 1993

First Team: Andre Allen, LB Dan Bower, OT Myron Glass, DB Matt Harken, TE Jason McCleary, DB Brian Moretz, NT Donald Mumma, OC Matt Waller, PK Dedric Ward, WR Second Team: Scott Durflinger, LB Todd Harrington, DB Brett O'Donnell, OB Jeff Stovall, RB Paul Wolf, LB Honorable Mention: Ryan Behr, DL Kevin Hammond, LB Jacob Kothe, WR Jason McCleary, Ret. Spec. Defensive Player of Year: Andre Allen Bruce Craddock Gateway Coach of the Year: Terry Allen

## **CAPTAINS (1960-94)**

### 1960

George Asleson, G Warren Hansen, HB Jerry Morgan, QB Charlie Schulte, C

### 1961

Dan Boals, FB Carl Bowman, E Bruce Wiegmann, HB Wendell Williams, G

### 1962

Dan Boals, FB Ted Minnick, T Duane Waters, C Bruce Wiegmann, HB

### 1963

Jim Jackson, G Phil Minnick, FB Larry Thompson, HB Larry VanOort, C

#### 1964

Ken Beverlin, G Jim Jackson, G Phil Minnick, G Kent Stephenson, C

### 1965

Ken Beverlin, G Loren Buser, FB Del Hammond, E Randy Schultz, FB

### 1966

James Bosye, T Rick Price, E Phil Roberts, T Ralph Thomsen, FB

### 1967

Terry Fox, HB Ray Pedersen, G/DT

### 1968

Robert Hampton, T Thomas Pinkham, DB Phil Schooley, QB John Williams, LB

#### 1969

Jim Rudd, DG John Williams, LB

### 1970

Mike Filer, SE Jim Luhring, DB Randy Ruisch, SE Gary Weber, QB

### 1971

Mike Allen, DT Gene Dietrich, OT Jim Gorsch, FB Larry Skartvedt, FL

### 1972

Walt Fieseler, CB Jerry Roling, DE Ken Rosenkrans, G Nelson White, DT Mike Woodley, FS

### 1973

Steve Lounsberry, C Mike Woodley, FS

## 1974

Pat Batten, HB Ed Brown, DT Charles Frisk, G Larry Norman, SS

## 1975

Randy Erion, DT Bill Salmon, QB Jim Thomas, CB Michael Timmermans, G

## 1976

Mel Campbell, NG Dalas Dieke, OT Nick Maragos, FS Tom Scalissi, RB

### 1977

Kevin Batz, OT William Clark, LB Bob Klavas, TE Neil Phipps, DT

### 1978

Terry Allen, QB William Clark, LB David Erstad, FS Jim Pitlik, OG

### 1979

Ed Arnold, LB Dana Deines, QB Kelly Ellis, TB Dave Erstad, FS

#### 1980

Owen Dockter, DT Skip Eckhardt, OG Kelly Ellis, TB Danny Todd, SS

#### 1981

Joe Anderson, LB Kelly Ellis, RB Jerry Griffith, DE Ken Harvey, SE John Root, S Steve Sandon, QB

## 1982

Joe Anderson, LB Steve Ingalls, OT John Root, S Mike Tatoian, G

## 1983

Scott Etzel, C James McFadden, LB Joe O'Brien, NT Marion Sanders, FL

### 1984

Charles Jenkins, S Larry Miller, QB Joe O'Brien, DT Troy Thomas, OT

### 1985

Bill Bealles, OT Mark Farley, LB Joe Fuller, DB

## 1986

Carl Boyd, RB Spencer Cowan, LB Mark Farley, LB Mark Hanssen, C Mike Smith, QB

#### 1987

Jeff Bealles, DE Carl Boyd, RB Mark Hanssen, C John Hill, LB

### 1988

Chris Klieman, DB Bryce Paup, LB Russ Rubie, OG Steve Spoden, OT

#### 1989

David Campbell, OL Mark Hein, LB James Jones, LB Bryce Paup, LB

### 1990

Mike Brinkman, DL Todd Eagen, DL Mike Fontana, OL James Jones, LB

### 1991

Brad Baumler, LB Steve Dhaemers, OT Kevin Keith, LB Duane Petersen, DB Pat Williams, OG

## 1992

Peter Burns, LB William Freeney, LB Jay Johnson, QB Chris Nuss, TE Kenny Shedd, WR

### 1993

Mike Hudnutt, OG Tim Mosley, SE/P Casey Smith, DE Joseph Wallace, S Kurt Warner, QB

## 1994

Andre Allen, LB Jason McCleary, S Donald Mumma, C Brett O'Donnell, QB Paul Wolf, LB

#### B 0 0



## 

1070 70

## **ALL-TIME LETTERMEN (SINCE 1937)**

<i>p</i>	
Abel, Jason	1989
Abney, Don	1947, 48, 49
Abrahamson, Dick	1958
Agnew, Dan	1965
Aimable, Moses	1984,85
Aldrich, Charles	1974
Aldrich, John	1973,74
Alexander, Troy	1990, 91
Allen, Andre	1991, 92, 93, 94
Allen, Terry	1975, 76, 77, 78
Alston, Barry	1973
Anderson, Jeff	1994
Anderson, Joe	1979, 80, 81, 82
Anderson, Kevin	1986, 87, 88, 89
Anderson, Mike	1991, 92, 93, 94
Anderson, Wes	1987, 88
Angell, Mike	1985, 86
Arnold, Ed	1976, 77, 78
Armstrong, Terry	1985.86

1980

1959

1992 93

1941, 42

Arvidson, Tim

Asleson, George

Austin Brendan

Avelchas, Nick

В	}
Bahr, Dennis	1962, 63
Baker, Brian	1984, 85, 86, 87
Barbatti, Thomas	1966, 67
Barney, Willie	1993, 94
Barnhart, Don	1940, 41
Barz, Kevin	1976, 77
Basye, James	1965
Batten, Pat	1972, 73
Baumler, Brad	1988, 89, 90, 91
Bayevsky, Jesse	1939
Beach, John	1949, 50
Bealles, Bill	1983, 84, 85
Bealles, Jeff	1984, 85, 86, 87
Beamon, Willie	1989, 90, 92
Beard, Steven	1993, 94
Becker, Howard	1960
Beetsch, Richard	1953, 54
Behr, Ryan	1992, 93, 94
Bellock, Cyril	1940, 41, 42
Bellock, Vincent	1967
Berg, Chris	1994
Bergstrom, Richard	1967
Berry, Nelson	1979
Beverlin, Ken	1963, 64
Bice, Greg	1958
Bienfang, Homer	1947, 48, 49, 50
Bitcon, Lawrence	1953, 54
Blaha, Dale	1974
Blankenberg, Steve	1973
Boals, Dan	1960, 61
Bock, Michael	1966
Bohnsack, Lou	1950, 51
Boland, Art	1938, 39
Bonnette, Seth	1989, 90
Bonsall, Duane	1957, 58
Borland, Glen	1957
Borman, Eric	1990
Bormann, Eric	1992
Bostic, Alan	1987, 88
Botkin, Mark Bowen, Dick	1985, 86, 87, 88
Bower, Dan	1941, 42
Bowman, Carl	1992, 93, 94 1960
Boyd, Carl	1985, 86, 87
Bratschie, Jeff	1982
Braunschweig, R.	1950
Bray, Carter	1981

Breitbach, Louis

Brinkley, Ronald

1937

1954, 55

Brinkman, Matt	1989, 90
Brinkman, Mike	1988, 89
Brown, Ed	1972, 73
Brown, Jim	1949, 50
Brown, Mike	1979, 80
Brown, Stanley	1947, 48, 49
Brown, Sylvester	1990, 92, 93, 94
Brown, Ted	1977
Bruder, Marty	1984
Bryan, Fred	1980, 81, 82
Buchwald, Randall	1974, 75, 76
Buck, Don	1958
Bumgardner, Mark	1950, 51
Burckhard, Wendlen	1938, 39
Burkle, Cory	1993, 94
Burns, Peter	1989, 90, 91, 92
Burdick, Harold	1949
Buser, Loren	1963, 64
Bush, Delond	1993, 94
Buss, Jeff1	1982, 83, 84
Bute, Gordon	1937
Butler, Doug	1951, 53, 54
Button, Dennis	1962
Byrnes, Ray	1948, 49

Caballero, Mark 1984, 85 Cacek, Charles 1948 Cade, Renaldo 1981 Camarata, Lavene 1942 1986, 87, 88, 89 Campbell, Dave Campbell, Jim 1972,73 1974.75.76 Campbell, Melvin Campbell, Mike 1985, 86, 87, 88 Canitani Ralph 1951, 53, 54 Cappaert, Jim 1982 1974, 75, 76 Carlo, Douglas Carlson, Luke 1986, 87, 88 Carson, Tim 1973, 74 Case, Walter 1947, 48 Chambers, Bill 1945 Chambers, Jeff 1985, 86, 87, 88 Christensen, Paul 1977, 78 Christianson, W. 1940 Church, Kenneth 1942 Clapp, Chris 1994 Clarahan, Rick 1979 Clark, Ralph 1982, 83, 84 Clark, William 1974, 76, 77 Clayton, Alonzo 1994 Clement, Larry 1966 Clemmenson, Harvey 1945 Cochrane, Clark 1956 Cook, Carroll 1937 Cook, Ray 1982, 84, 85 Corner, Tank 1991, 92 Cory, Mark Coughlin, Kevin 1977 Cowan, Spencer 1983, 84, 85, 86 Cox, Dave 1960, 61 Cox, Louis 1986, 87 Cramer, Dean 1953 Crane, Bob 1959.60 Crew, Leland 1949.50 Cribbs, William 1947 Crouch, George 1987, 88 Curry, Mike 1977.78

D

1941

Cutshall, Bob

Damron, Jim	1958	
Daniels, Clarence	1973	
Daniels, Mike	1982, 83	
Davis, Carl	1975, 76	
Davis, Clee	1974	

Davis, Damian	1988, 89
Davis, Parnell	1989
Day, Pat	1988, 89, 90
Deike, Dallas	1973, 74, 75, 76
Deines, Dana	1976, 77, 78, 79
Delaere, Marc	1992, 93, 94
Derhammer, David	1966
DeVan, Paul	1945, 47, 48
Dhaemers, Steve	1989, 90, 91
Dickens, Charles	1974, 75
Dillavou, Darrell	1947
Dockter, Owen	1977, 78, 79, 80
Dodd, Ron	1972, 73, 74
Donnel, Allen	1987
Donovan, Scott	1973
Dooley, Troy	1994
Dunn, LeRoy	1953, 54
Dunnigan, Charlie	1959
Durflinger, Scott	1991, 92, 93, 94
Dutcher, George	1937, 38
	7

Eagen, Todd	1986, 88, 89, 90
Easter, Marcus	1994
Eastman, Dale	1976
Eckhardt, Skip	1978, 79, 80
Ehrig, Dave	1978, 79
Eichelberger, Don	1961
Eilander, Darrin	1986, 87, 88, 89
Eisenlauer, Richard	1950
Eisenmenger, Pat	1973, 74, 75
Ellingson, Rick	1977, 78
Elliot, Richard	1978, 80
Ellis, Kelly	1977, 78, 79, 81
Elsbernd, Ryan	1992, 93, 94
Erion, Randy	1974
Erstad, David	1976, 77, 78
Etzel, Scott	981, 82, 83
Evans, Dave	1980
_	- 2
F	W
Farley, Mark	1983 84 85 86

Feddersen, Rory 1987, 88, 89, 90 Fertig, Robert 1975, 76, 77 Fiacco, Ron 1975, 76 Finn, Howard 1939 Fisher, Bud 1948, 49, 50 Fisher, Donald 1953, 54 Fisk, Jack 1950 1986, 87, 88 Flynn, Paul Fontana, Mike 1989.90 Formanek, Larry 1979.80 Formanek, Richard 1954, 55 Foster, Jerry 1953, 55 Foster, Jerry 1959 1965, 66 Fox, Terry Francke, Scott 1985, 86 Fransen, Jim 1973, 74 Fredericks, Chris 1991, 92 Freebolin, Fred 1981, 82, 83, 84 Freeman, Roger 1955, 56 Freeney, William 1990, 91, 92 Friess, Doug 1982, 83 Friess, Keith 1987 1972, 73 Frisk Charles Fullbright, Mark 1978, 79, 80 Fuller, Joe 1982, 83, 84, 85 Fulton, Derrick 1994

G

Gant, Richard	1947
Gardner, Scott	1984, 85
Gau, Mike	1979, 80
Gehrke, Brad	1989, 90

Geise, Doran	1978, 79
Gentzler, Dave	1978, 80
Ginn, Bryan	1976, 77
Gipper, Tim	1981
Girdner, Jeff	1979, 80
Glass, Myron	1991, 92, 93, 9
Goff, Mark	1982
Golly, Tracy	1987
Gonzalez, Luis	1985, 86
Goodvin, Elvin	1946, 47
Goodwille, Gene	1941
Goree, Darryl	1982, 83
Gougis, Jeff	1986
Graham, Kevin	1981
Gray, Rodney	1990, 91, 92
Green, Larry	1967
Green, Troy	1989
Gregory, John	1959
Griffin, Kenneth	1942, 46
Griffith, Donald	1939
Griffith, Jerry	1979, 80, 81
Griffin, Anthony	1993
Grimes, Edward	1984, 85
Grove, Don	1954, 56
Grover, Judd	1990
Grundy, Randy	1982
Gulick, Bruce	1966, 67

н

Haberman, Wayne	1977
Hadennfeldt, Bob	1941, 45
Hadley, Ron	1978
Hagge, Lauren	1945
Hahn, Bobby	1956, 57
Hall, Pat	1975, 76
Halligan, Pat	1955, 56
Hamilton, Jeff	1976, 77
Hamilton, Scott	1979, 80, 81
Hammar, Greg	1993
Hammond, Del	1964
Hammond, Kevin	1992, 93, 94
Hampton, Robert	1967
Hamrock, Jason	1992, 93, 94
Haning, Thomas	1974, 75, 76
Hanley, Hurley	1959, 60
Hansen, Bryce	1966
Hansen, Denny	1986, 87
Hansen, Pat	1986, 89
Hansen, Warren	1958, 59
Hanssen, Mark	1984, 85, 86, 87
Harken, Matt	1992, 93, 94
Harms, Dennis	1972, 73
Harnack, Don	1987, 88
Harrington, Todd	1991, 92, 93, 94
Harris, Steve	1981, 82, 83, 84
Hartema, Ron	1964
Hartman, Dean	1959
Hartung, Dan	1978, 79
Harvey, Ken	1980, 81
Hawthorne, Greg	1994
Hayes, Brad	1979, 80, 81, 82
Healy, Dennis	1966
Heimsoth, Jay	1994
Hein, Mark	1986, 87, 88, 89
Helgeson, Jeff	1993, 94
Helmer, Danny	1987
Hendrickson, Mark	1976, 77, 78, 79
Herdliska, Mike	1989
Herrin, John	1990, 91, 92, 93
Hershberger, James	1954, 55
Hill, Cedric	1983, 84
Hill, Charlie	1961
Hill, Eric	1981
Hill, John	1984, 85, 86, 87
Hillman, Mike	1973
Hines, Jerry	1987, 88
Hoagland, Rodney	1953, 54
Hobbs, Kirk	1980, 81, 82
Hodam, Rick	1967
Hoffa, Randy	1975, 76, 77

Holcomb, Randy

1983, 84

Holmes, Mark	1981, 82, 83
Holt, Greg	1980
Honsbruch, Merlyn	1941
Hougom, Steve	1988, 89
Houser, Steven	1975
Howard, Sherrod	1985, 86, 87, 88
Hudnutt, Michael	1990, 91, 92, 93
Huffman, Max	1956, 57, 58
Hull, Chris	1990
Hunemuller, Reed	1975, 76, 77, 78
Hunt, Bob	1941
Hutchings, James	1983, 84
1	*
	1041 43

Indvik, Bob 1941.42 1980, 81, 82 Ingalls, Steve Isaacson, Mike 1991.92 Issak, Oliver 1954

Jackson, Carly 1981, 82 Jackson, Doug 1987,88 Jackson, Jim 1962, 63 James, Paul 1972, 73, 74 Jenkins, Charles 1983.84 Jensen, Milo 1939 Johansen, Norman 1941 1974 Johnson, Doug 1989, 90, 91, 92 Johnson, Jay Johnson, lim 1979, 80, 81, 82 Johnson, Marvin 1967 Johnson, Mike 1979, 81, 82, 83 Johnson, Steve 1991, 92 Jones, Doug 1973,74 Jones, James 1987, 88, 89, 90 Jones, Marvin 1937 Jones, Scott 1991 Jones, Tom 1981, 82, 83 Judge, Joe 1991, 92 Junkman, Charles 1983, 84 Junkman, Randy 1970, 71

1937, 38 Kagan, Leo Kalis, Ed 1950 Kane, Allen 1937 Kanne, Todd 1985 Kaylor, Mahlon 1950, 51 Keith, Kevin 1990, 91 Kelley, Matt 1994 Kettner, Dennis 1967 Key, Thelonious 1985, 86, 87, 88 Killins, Pete 1982 King, Lynn 1965, 66 King, Ron 1981, 83 Klahn, Scott 1991.93 Klavas, Bob 1976.77 Klieman, Chris 1986, 87, 89, 90 Klostermann, Barry 1986.87 Knapcyzk, Ken 1984 Knock, Bob 1955, 56 Koch, Les 1963, 64 Kolpin, Mike 1985, 86, 87, 88 Kolsrud, Don Kolthoff, Ken 1984, 86, 87 Koos, Dave 1956 Kortemeter, Karl 1974 Korver, Doug 1963, 64 Kothe, Jacob 1992, 93, 94 Kovacevich, Bill 1965.66 Krapfl, Mike 1989, 90 Kratky, Robert 1953 1975, 76 Krebs, Walt

Lafollette, Andy 1994 Lakin, Jeffrey 1974, 75, 76

Kroemer, Ken

1959.60

## FOOTBALL



## TRADITION

M	
Lyons, Eric	1994
Lyons, Edward	1939
Lyons, Darryl	1981, 82
Lynch, Pat	1976, 77, 78
Loving, Jason	1946, 47
Lounsberry, Steve	1971, 72, 73
Long, Troy	1982
Lister, Charles	1990, 91
Lippman, Matt	1994
Linsenmeyer, Jeremy	1993, 94
Linn, Aaron	1940, 41
Lewis, Jim	1981, 82
Lewis, Davey	1981
Leonardelli, Todd	1977, 78
Leonardelli, Terry	1975, 76
Lee, Terry	1989
Lee, John P.	1990, 91, 92, 93
Lee, John E.	1992, 92, 93, 94
Lee, Bob	1946, 47, 48, 49
Larimore, Don	1948
Lappe, Graydon	1947
	1981, 82
Lange, Dick	1962
	1978, 79
Landau, Arthur	1953, 54
Lancaster, Aaron	1991
Lanaghan, Richard	1953, 54

## M

14	•
Maas, Jim	1940, 41
MacAllister, Jack	1946
MacDonald, Joel	1992
Macklin, Ken	1988, 89
Magrane, Jerry	1951
Mailander, Chris	1987
Manigault, Joe	1975, 76, 77
Maragos, Nicholas	1974, 75, 76
Marbles, Derrick	1991, 92, 93, 94
Martin, Scott	1992
Marsden, Clement	1939
Martin, Dale	1942
Martin, Leon	1940, 41
Martin, Ralph	1950
Matthews, Dave	1965
Masonholder, Merle	1963, 64
McCabe, Ben	1938, 39
McCleary, Garland	1985
McCleary, Jason	1991, 92, 93, 94
McComas, Rob	1989, 90, 91, 92
McCorvey, Dave	1985, 86, 87
McDermott, Don	1946, 47, 48
McFadden, James	1982, 83
McFarland, Scott	1990
McKenizie, Ray	1955
McMahon, Brad	1976
McNeail, Kenny	1980
McNeal, Stephn	1982, 83
McPherson, Ted	1963, 64
Mehrl, Randy	1989, 90
Melchert, Jeff	1983, 84, 85
Messingham, Court.	1986, 88, 89
Meyer, Dave	1982
Micho, Jim	1990
Mikesh, Marvin	1955
Miliner, Chris	1980, 81, 82, 83
Miller, Dick	1965
Miller, Jim	1950, 51
Miller, Larry	1982, 83, 84
Miller, Lloyd	1941
Miller, Richard	1966
Miller, Robert	1947, 48, 49
Miller, Tim	1993, 94
Minnick, Phil	1962, 63
Minnick, Ted	1960, 61
Minnieweather, D.	1993
Mitchell, Brian	1989, 90, 91
Mitchell, Pat	1959, 60, 61
Mohling, Paul	1947
Mohr, Bruce	1965, 66
Molstead, Mike	1983, 84
Monroe, Tony	1990, 91, 92, 93

Mote, Kevin Mulholland, Ed	1985, 86, 87 1966
Moses, Tim Mosley, Tim	1984, 85 1990, 91, 92, 93
Moses, Neal	1976
Morrison, Mike	1994
Morrison, Greg Morrison, Ken	1983, 85
Morrison, Dick	1984 1985
Morgan, Jerry	1959
Moretz, Brian	1992, 93, 94
Moore, Randy	1977
Montgomery, Norm	1977, 78
Monson, Chad Montgomery, Bruce	1990, 91, 92 1962, 63

## N

Nelson, Rick	1982, 83
Nelson, Simon	1990, 91, 92
Nelson, Walter	1994
Nepote, Rick	1979
Netusil, Clay	1984, 85, 86
Neuwohner, Jon	1979, 80
Nixon, Tom	1976
Nordlie, Craig	1980, 81, 82
Norenberg, Stan	1955
Norman, Larry	1972, 73, 74
Norris, Jeremy	1992
Nuss, Chris	1989, 90, 91, 92

## 0

Obermeier, Scott	1992, 93
O'Brien, Joe	1981, 82, 83, 84
Oden, Markel	1981, 82, 83, 84
Oddo, Pat	1980
O'Donnell, Brett	1991, 92, 93, 94
O'Donnell, Jim	1972, 73
Ogren, Bob	1948, 49
Olin, Dick	1965
Olinyk, Mike	1977
Oliphant, Rich	1962, 63
Ori, Frank	1984, 85
Orth, Terry	1984, 85, 86
Otto, Nick	1977, 78
Owen, Ron	1965
Owens, Scott	1982, 83, 84, 85

	F
Page, Earl	1947
Panasci, Frank	1941
Parson, Merritt	1947
Pastorino, Char	les 1939, 40, 41
Pattee, Andy	1994
Paulsen, Arnold	1951
Paulsen, Willian	m 1950, 51
Paup, Bryce	1986, 87, 88, 89
Pedersen, Ray	1965, 66
Peebles, Errol	1985, 86, 87, 88
Peitler, Steve	1988, 89
Pena, Javier	1990, 91, 92, 93
Penelton, Jame	1994
Petersen, Duan	e 1988, 89, 90, 91
Peterson, Scott	1975, 77, 78
Peterson, Tim	1987, 88, 89, 90
Phipps, Neil	1976, 77
Pilcher, Jon	1992, 93, 94
Pinkham, Thom	nas 1966, 67
Pippett, Mark	1987
Pitlik, James	1975, 76, 77, 78
Podemski, Jam	es 1938
Popovic, Milo	1988, 89
Porter, James	1994
Pratt, David	1989
Price, Anthony	1985, 86, 87, 88
Price, Dwayne	1982, 83, 84, 85
Price, Rick	1964, 65
Prior, Don	1949, 50

## Q

Quirarte, Tony 1980

## R

	<b>X</b>
Rabey, Howard	1937, 38
Raffensperger, John	1959, 60
Rainbow, Bud	1949, 50
Ramthum, David	1977, 78, 79, 80
Ranum, Brad	1990
Rater, Larry	1967
Rauch, Karl	1951, 53
Reading, Jason	1990, 91, 92, 93
Reimer, Rick	1980
Reinhardt, Eldon	1960, 61
Remmert, Brad	1993, 94
Remmert, Chad	1990
Remmert, Dennis	1956, 58
Reyerson, Mace	1958, 59
Reynolds, Jerry	1953, 54
Rial, Tim	1990, 91, 92
Riebe, Harland	1938, 39
Roberts, Hugh	1938
Roberts, Keelan	1977, 78, 80
Roberts, Lew	1956
Roberts, Phil	1963, 64, 65
Roberts, Tom	1981, 82, 83
Robinson, Daniel	1984, 85
Roby, Bill	1981
Roby, Kelson	1979
Roderick, Ron	1957
Rogers, Larry	1976
Rohlfsen, LaVerne	1948, 50, 53
Rokes, Tracy	1982, 83
Roloff, Harlan	1947, 48, 49
Root, John	1980, 81, 82
Rosene, Vernon	1953, 54
Rosien, James	1953, 54
Ross, Phil	1973, 74
Rowray, Richard	1951
Rubie, Russ	1985, 86, 87, 88
Rush, Dan	1987, 88, 89, 90
	~

## S

1956

Sabus, Larry

Safly, Jason	1990
Salinas, Steve	1994
Salmon, Bill	1973, 74
Salmon, Marc	1993, 94
Salz, Mark	1979, 80, 81, 82
Sanders, Al	1980
Sanders, Mario	1983, 84
Sandifer, Brian	1989
Sandon, Steve	1979, 80, 81
Sanford, Darnell	1961
Santee, Claude	1939
Saxon, Henry	1984, 85
Scalissi, Tom	1973, 74, 75, 76
Schipper, Travis	1994
Schmitt, Al	1984
Schoenenberger, J.	1978
Schonert, Steve	1980, 81, 82
Schooley, Dave	1973, 74
Schooley, Phil	1967
Schramm, Earl	1942
Schuler, Doug	1970, 71
Schulte, Charles	1958, 59
Schulte, Mike	1988, 89, 90, 91
Schultz, Randy	1963, 64
Schultz, Roger	1980, 81
Schwartz, Bill	1960, 61
Schwartz, Ken	1973, 74
Scott, Randy	1973, 74
Scriven, Lon	1966
Seiple, Larry	1982
Shafrath, Jerry	1981, 82
Sharar, Lincoln	1993, 94
Shaw, Mike	1976, 77, 79
Shedd, Kenny	1989, 90, 91, 92

Shelton, Chris	1990, 91, 92, 93
Sherman, Walt	1949
Shimp, Martin	1941
Shirk, Clifford	1939
Sickles, Sid	1963
Siddens, Robert	1947
Simkus, Tony	1950
Simpson, Bill	1954
Sims, Marvin	1994
Skain, Dick	1949
Skibsted, Dave	1973
Sloan, Marvin	1955, 56
Smallwood, Scott	1986, 87
Smiley, Mike	1980
Smith, Bill	1966
Smith, Casey	1990, 91, 92, 93
Smith, Jack	1958
Smith, Jason E.	1992
Smith, Jason L.	1991
Smith, Kriss	1973
Smith, Mike	1984, 85, 86, 87
Smith, Morris	1956
Smith, Lyle	1953
Smith, Robert	1966
Smith, Tom	1973
Soli, Terry	1976
Sonnenberg, Al	1960
Sorensen, Hans	1948, 49, 50
Sovereign, George	1949
Sovich, Frank	1955, 56
Spahn, Jim	1976, 77
Spani, Jim	1982
Spanjers, Matt	1977, 78
Speicher, Al	1983, 85
Spoden, Steve	1985, 86, 87, 88
Squire, Rick	1977, 78, 79, 80
Squiers, Curt	1959
Stegall, Rod	1977, 78
Steines, Mark	1983, 84
Steinkamp, Gene	1940, 41
Stelk, Jeff	1982
Stelken, Art	1983, 85, 86
Stephenson, Kent	1962, 63
Stevens, Bob	1960, 61
Stewart, Don	1980, 81, 82
Stolz, Todd	1989, 90
Carl D. L. D. L.	1001 05 06

### Т

1984, 85, 86

1978, 79, 80

1973, 74, 75, 76

1993, 94

1994

1994

1965

1958

1980

1976, 77

1981, 82, 83

Storbeck, Bob

Stovall, Jeff

Stratton, Ed

Stratton, Marty

Streets, Scott

Strickland, Maceo

Sutherland, Kerry

Strottman, Bill

Sullivan, John

Swisher, Kurt

Szopinski, Terry

Tatoian, Mike	<b>1</b> 980, 81, 82
Taylor, Anthony	1992, 93, 94
Taylor, Bryan	1983
Tegeler, Rod	1977, 78
Tenpenny, Tracy	1988, 89, 90, 91
Thomas, Clayton	1955, 56
Thomas, Jim	1973, 74
Thomas, Troy	1982, 83, 84
Thomsen, Ralph	1965, 66
Thompson, Brett	1990
Thompson, Larry	1961, 62
Thorne, Brian	1981
Thorp, Kevin	1979, 80
Threatt, Ed	1990, 91, 92, 93
Timmermans, Mike	1973, 74
Toben, Josh	1992, 93, 94
Todd, Danny	1979, 80
Tollefson, David	1953, 54
Toom, Michael	1966
Trosky, Gregg	1978

## U

Ursini, Mike 1982

 VanOort, Larry
 1961, 62

 Vaughn, James
 1982, 83

 Vice, Jason
 1993

 Voggessor, Roy
 1953, 54

## W

1953 1947, 49, 50, 51

1989 1953, 54 1988, 89, 90

1990, 91, 92, 93 1993, 94

1993, 94 1983, 84 1990, 91, 92, 93 1978 1983 1960, 61 1981

1980, 81, 82

1947 1982 1990, 91 1975, 76, 77 1985, 86, 87

1963

1949 1976, 77, 78 1960, 61

1959, 60 1983, 85, 86, 87

1946, 47 1993, 94

1983, 84, 85

1959, 60

1976, 79

1984, 85

1947

1946

1941

1958

1975 1987, 88, 89 1970, 71, 72, 73 1951 1962 1977, 78, 79, 80 1938, 39 1987, 88

1966, 67

1979, 80, 81, 82

1991, 92, 93, 94

1949 1967 1983, 84, 85, 86 1988, 89, 90, 91

**
Wachenheim, James
Wachenheim, Lee
Waite, Mike
Walker, Thomas
Wallace, Greg
Wallace, Joseph
Waller, Matt
Ward, Dedric
Ware, Doug
Warner, Kurt
Washington, Maurice
Waskosky, John
Waters, Duane
Watson, Eric
Webster, Kevin
Weed, Gerald
Weissenburger, Tom
Wellbrock, Richard
Wentzel, Bob
White, Eric
White, Gary
Whiteley, Frank
Whitver, Mark
Wiegmann, Bruce
Wilcox, Gary
Willard, Kevin
Williams, Bob
Williams, Glenn
Williams, John
Williams, John
Williams, Pat
Williams, Pat
Williams, Robert
Williams, Wendell
Willett, Mike
Wilson, Darren
Wilson, Mark
Wissler, Harvey
Wistey, Glenn
Wittman, Ed
Woepking, Warren
Wohlers, Bill
Wolf, Paul
Wolter, Greg
Womochil, Jim
Woodley, Mike
Woolhiser, Eugene
Wright, Dennis
Wright, Steve
Wright, William
Wright, Woody
Y

Y

Yancey, Franchot York, Bill Young, Charles Yount, Dave

1990, 91 1982

1982 1950

\_

Zabloudil, Bob 1946 Zumbach, Brad 1980



## THE UNIVERSITY OF NORTHERN IOWA

The University of Northern lowa emphasizes outstanding undergraduate education, with complementary graduate programs at the master's, specialist's and doctoral levels. Building on its historic strength in teacher education, the University has developed a number of outstanding programs in its various Colleges. UNI also participates in the bachelor of liberal studies program offered by the Regents Universities, and its Division of Continuing Education and Special Programs sponsors classes off-campus in centers throughout the state.

Enrollment on its 860-acre campus stands at about 13,000 students from every county in lowa, 40 states and 48 foreign countries.

UNI's heritage and philosophy place great value on providing a student-centered educational experience. The University nurtures a premiere learning environment — it is small enough to offer its students individualized attention, yet large enough to provide a variety of resources and opportunities as well as distinguished faculty. The University prides itself on being a great teaching university, and most courses are taught by full-time faculty members (over 600) who are committed to helping students grow intellectually and personally.

UNI was founded in 1876 as the lowa State Normal School. In 1909, it became lowa State Teachers College. In 1961, the name was changed to State College of lowa, and in 1967, the lowa Legislature acted to change the status of the institution to that of a university under its present title.

While maintaining its primary emphasis on teacher education, the University has continued its metamorphosis toward a multi-purpose institution, with nationally acclaimed programs in many disciplines. UNI's accounting program continues to be ranked among the best in the nation. UNI student groups ranging from chemistry to conservation to public relations have been recognized by their respective national groups for the excellence of their programs.

UNI's outreach also extends to the Iowa business community through programs of the External Services Division of the College of Business Administration, including the Institute for Decision Making, Small Business Development Center, Small



Business Institute, Management & Professional
Development Center, Market Development Program
and Industrial Site Location Program. The Iowa
Waste Reduction Center provides free, nonregulatory consulting services on waste
management to the state's small and medium-sized
companies. The Iowa Plastics Technology Center
and the Center for Applied Research in Metal Casting
are among UNI's newest service programs designed

to diversify, expand and strengthen lowa's economy.

UNI offers a wide variety of cultural programs, lectures and conferences. The Continuing Education division, often in conjunction with the University's Office of Conference and Visitor Services, also cooperates with business and industry in programs of study and development on the campus.

here are many reasons why a student-athlete should make UNI his choice. One reason is that we compete in one of the most successful 1-AA conferences in the nation — the Gateway. Another reason is UNI's academic reputation. But the process needs to work both ways. The student-athlete has to fit in with our football program and aspire to the same personal and team goals which we feel will benefit him. However, UNI also has to be a fit for the student in terms of his educational and career goals.

"The fact is that at UNI, our student-athletes can get that higher degree at one of the best public institutions in the Midwest, if not the nation, and still have a great opportunity to play football for a winning program. You can't find a better staff at the 1-AA level, or play in a better facility, or compete in a more exciting offense and defense than here at UNI.

"I'm concerned, and the entire athletic department staff is concerned, about graduating our studentathletes. We take the time to make sure the 'fit' works both ways. That way, the student is not only prepared for the academic challenge, but the football challenge, as well."

> Terry Allen Football Coach

## FACTS ABOUT



## NORTHERN IOWA

## UNI FACILITIES: AMONG 1-AA'S BEST

Facilities play an important role in helping UNI's student-athletes make the most of his or her collegiate career. The Panther football facilities are among the nation's finest at the 1-AA level.



## NO PLACE LIKE DOME

The UNI-Dome, a unique, multi-purpose athletic facility built in 1976, has gained a reputation as one of the finest collegiate facilities in America. The Dome combines the features of a fieldhouse, football stadium and large auditorium. It contains accommodations for a variety of events, such as concerts, exhibitions, trade shows and convocations, in addition to football, basketball, softball, wrestling and track events. It has been host to the NCAA football playoffs, gymnastics and wrestling championships, high school football and basketball, the lowa high school football playoffs, and will be the site of the 1997 NCAA national wrestling championships.

The Dome's versatility allows for football and basketball games or track meets to be held the same day. Underneath the artificial football turf, on a synthetic floor area, are basketball and tennis courts and an eight-lane, 220-yard oval running track.

The turf was replaced three years ago with a new AstroTurf manufactured by Balsam Corporation, the same material that lasted 16 years prior to the installation of the new. It's a premier surface utilized by every Dome facility in North America with the exception of one, and offers the best durability and playability of any material on the market

Approximately 16,400 spectators can be seated for football games and track meets and, although normal capacity is 10,000 for basketball, seating can be expanded to over 20,000. For stage productions such as concerts, total capacity can reach 25,000.

## UNI-DOME AND SHERIFF FIELD FACTS

- · Opened: February, 1976
- First Event: UNI vs. lowa Wrestling meet
- First FB Game: 1976, vs. Northern Michigan (7-41)
- First UNI Victory: 1976, vs. Nebraska-Omaha (34-13)
- First Televised Football Game: Sept. 9, 1978.
- UNI vs. Youngstown State (Mid-Continent Conference debut and first-ever televised Panther football game)
- Largest Home Crowd (Sellouts): 16,324, (1990) vs.
   Southwest Missouri State (20-17); (1992) vs. Idaho (27-26) and Southwest Missouri State (37-12); (1993) vs. Southern Illinois (49-17); (1994) McNeese State (24-34) and Illinois State (24-17)
- UNI Record in the Dome: 93-26-1, .779
- Undefeated Seasons: 4, 1984, 1986, 1990, 1993 (including post-season)
- Most UNI-Dome Points: 77 (UNI 77, Wayne State (NE) 0, 1988)
- Most Opponent Points: 52 (Southern Illinois 52, UNI 9, 1983)
- . Most UNI-Dome Wins in a Season: 8 (1992)
- Most UNI-Dome Losses in a Season: 4 (1978)
- Longest UNI-Dome Winning Streak: 29 (Regular season, 1989-94)
- Longest Losing Streak: 4 (1978-79, 1988)
- Consecutive Winning Seasons: 6 (1983-87, 1989-94)
- Consecutive Losing Seasons: 2 (1981-82)

## STADIUM RECORDS

Pass Attempts: 59, Chris Hegg (Northeast Missouri State) 1985
Pass Completions: 34, Chris Hegg (Northeast Missouri State) 1985
Passing Yards: 429, Chris Hegg (Northeast Missouri State) 1985
Longest Pass: 96, Rick Fahnestock to Albert Brown (Western Illinois) 1986
Touchdown Passes: 6, Mike Smith vs. McNeese State, 1986
Interceptions: 5, Steve Sandon vs. Grand Valley State, 1981; Steve
Michuta (Grand Valley State) 1981

Rushing Attempts: 48, Willie High (Eastern Illinois) 1993
Rushing Yards: 275, Steve Harris vs. Northwest Missouri State, 1984
Longest Running Play: 95, George Works (Northern Michigan) 1981
Average Rushing Yards Per Play: 12.8, Wes Anderson vs. Wayne State
(17-219) 1988

Rushing TDs: 5, Paris Wicks (Youngstown State) 1981

Receptions: 11, Dan Leikoold (South Dakota) 1982; Steve Hansley (Northwest Missouri State) 1983

Receiving Yards: 189, Ken Harvey vs. Nebraska-Omaha, 1981
Receiving TDs: 3, Ken Harvey vs. Youngstown State, 1981; Brian Baker vs.
Indiana State, 1986; Tim Mosley vs. Southern Illinois, 1993; Dedric
Ward vs. Eastern Illinois, 1993

Most Points: 30, Paris Wicks (Youngstown State) 1981 Most TDs: 5, Paris Wicks (Youngstwon State) 1981

Total Offense: 448, Mike Smith vs. McNeese State, 1986

Most Field Goals Made: 4, Several (Most recent Matt Waller vs. Southwest Missouri State, 1994)

Most Field Goals Attempted: 5, Paul McFadden (Youngstwon State) 1983; Mike Molstead vs. Central Missouri State, 1984; Mike Hollis (Idaho) 1992

Longest Field Goal: 54, Eric Roberts (McNeese State) 1991; Jeff Wilkins (Youngstown State) 1992

Most PATs: 11, Doug Jackson vs. Wayne State, 1988 Most PATs Attempted: 11, Doug Jackson vs. Wayne State, 1988

Most Interceptions: 3, Mike Smiley vs. Eastern Illinois, 1979 Most Interception Yards: 110, Willie Beamon vs. Eastern Illinois, 1989 Longest Interception: 90, George Brown (Mankato State) 1989

Most Tackles: 20, Joe Anderson vs. Drake, 1981; Joe Anderson vs.
Youngstown State, 1981; Steve Savard (Northwest Missouri State)
1984; Tim Lance (Eastern Illinois) 1987

Sacks: Several (Most recent Malcolm Everette of Youngstwon State, 1992)

Most Punt Returns: 7, Milo Popovic vs. Wayne State, 1988; Jackie Kellogg (Eastern Washington) 1992; Kenny Shedd vs. McNeese State, 1991 Most Punt Return Yards: 145, Joe Fuller vs. Wisconsin-Whitewater, 1984 Longest Punt Return: 93, Joe Fuller vs. Wisconsin-Whitewater, 1984

Most Kickoff Returns: 9, Flip Johnson (McNeese State) 1986 Most Kickoff Return Yards: 233, Flip Johnson (McNeese State) 1986 Longest Kickoff Return: 100, Craig Nordlie vs. Drake, 1981; Chris Fontenette (McNeese State) 1992

Longest Fumble Return: 83, Patrick Hunter (McNeese State) 1994 Longest Blocked Kick Return: 89, Lavon Major (Eastern Washington)

Most Punts: 13, Dan Lowney (Wisconsin-LaCrosse) 1983; Michael Andrews (Morgan State) 1991


Longest Punt: 73, Tim Mosley vs. McNeese State, 1991

## FACTS ABOUT



## NORTHERN IOWA









State of the art training facilities.



Remodeled weight room.



Film room.

## FACTS ABOUT



## NORTHERN IOWA

## ATHLETIC DIRECTOR CHRIS RITRIEVI



Christopher Ritrievi is in his fourth year as Northern Iowa Director of Athletics.

Prior to his appointment at UNI, Ritrievi had been Associate Athletic Director at Stanford University. He has served in athletic fundraising capacities at Pennsylvania and Princeton, where he also was an assistant wrestling coach, and at Bowling Green State.

During his tenure at UNI, the intercollegiate athletic program has celebrated its first Missouri Valley Conference championship teams, five straight Gateway Football Conference titles, the three highest football attendance figures in history, including the first advance football sellout; hosted its first NCAA post-season volleyball match, and will host the 1997 NCAA Division I wrestling tournament.

The department continues to operate on a balanced budget, no easy task in today's world, and its student-athlete graduation rates continue to meet or exceed those rates of the student body as a whole.

Ritrievi is serving as vice president for the Missouri Valley Conference athletic directors this year and is a member of the MVC long-range planning committee and the financial committee for the Gateway Football Conference.

The 39-year-old native of Levittown, PA, is a 1979 graduate of Princeton with a degree in economics. He received his masters in business administration from Lehigh University in 1983. He earned three letters in wrestling at Princeton.

Ritrievi is married to the former Stephanie Homeyer, who grew up in Wellsburg, IA.

## UNI ATHLETIC STAFF DIRECTORY (AC 319)

Iradge Ahrabi-Fard, Volleyball	273-6480
Terry Allen, Football	273-6175
Wes Anderson, Asst Football	273-6175
Micki Austin, Asst Trainer	273-6108
Meredith Bakley, Softball	273-2520
Joyce Barbatti, Prog Assoc/Acct Man	273-6133
Gary Barta, Asst AD/Development	273-6078
Jan Bittner, Asst Volleyball	273-6480
Kevin Boyle, Asst Men's Basketball	273-6175
Don Briggs, Wrestling	273-6473
Julie Bright, Business Man	273-2475
Gene Bruhn, Asst Softball	273-2520
Chris Bucknam, Men's Track	273-6481
Kevin Buisman, Accts Man	273-6050
Kay Bukatz, UNI-Dome Secretary	273-6050
Nancy Clark, Men's/Women's Tennis	273-5874
Jonathan Cox, Asst Men's Basketball	273-6175
Joan Craig, AD Secretary	273-2470
Jim Egli, Asst AD-Facilities	273-6050
Mark Farley, Asst Football	273-6471
Joel Greenlee, Asst Wrestling	273-6341
Jim Hall, Men's & Women's Swimming	273-2503
Colleen Heimstead, Asst Women's	
Basketball	273-6338
John Jermier, Assoc AD	273-3097
Nancy Justis, Dir of Sports Infor	273-6354
Kevin Kane, Asst Dir of Sports Infor/	273-3642
Women's Golf Coach	



Barta



Bright



Egli



Jermier

Doug Kangas, Ticket Manager	273-613
Bob Kincaid, Academic Adv	273-632
Walt Klinker, Asst Football	273-6436
Dave Kohrs, Facilities Coord	273-286
Ferri Lasswell, Women's Basketball	273-644
Bill Lawson, Asst Men's Track	273-648
Eldon Miller, Men's Basketball	273-617
Ken Misfeldt, Asst Baseball	273-632
Dick Moseley, Asst Football	273-647
leff Noble, Diving	273-2406
Ferry Noonan, Trainer	273-6369
Steve Nurse, Equipment Manager	273-2459
Dianne Poquette, Asst Women's Basketball	273-6987
Chris Ritrievi, Ath Dir	273-2470
Bill Salmon, Asst Football	273-672
Dave Schrage, Baseball	273-632
.ea Ann Shaddox, Women's Track	273-615
SI FAX	273-3602
Samuel Skarich, Asst Men's Basketball	273-617
Ferri Soldan, Asst Women's Track	273-615
Caroline Thomson, Men's Basketball,	
Foot ball Secretary	273-617
Renee Wiebe, Marketing/Promotions	273-694
Ardell Wiegandt, Asst Football	273-679
Linga Wiges, SI Secretary	273-310
Or Jack Wilkinson, NCAA Faculty Rep	273-251
Sandra Williamson, Assoc AD	273-603



Kangas



Wiebe



Wilkinson



Williamson

## THE GATEWAY



## CONFERENCE

The Gateway Football Conference enters its second decade of football competition this season after celebrating a decade of excellence with the conclusion of the 1994 football campaign.

The original Gateway Conference was founded as a women's athletic organization in 1982 following the dissolution of the Association of Intercollegiate Athletics for Women (AIAW). In

September of that year, Patty Viverito was named the first commissioner of the newlyfounded conference, a position she maintains today. Before moving to its permanent headquarters in St. Louis, the Gateway spent three organizational months on the campus of Eastern Illinois, the original president institution of the league, a role that will be filled this season by Northern Iowa.

In July of 1992, the 10-team Gateway Conference disbanded when its women's programs realigned with their men's teams in their respective conferences. The league assumed its new name on July 1 of '92, becoming the Gateway Football Conference, an NCAA 1-AA football league comprised of seven Midwest schools.

On August 21, 1985, the Gateway Conference Presidents' Council voted to add a 1-AA football division for six of its members to the previously all-women's athletics organization. Founding members of the football division were Eastern Illinois, Illinois State, Northern Iowa, Southern Illinois, Southwest Missouri State and Western Illinois. The creation of Gateway football marked the first time in college annals that football was added to a women's conference. In June of 1986, Indiana State became the seventh member of the Gateway Conference football division.

Gateway football quickly became a national force on the NCAA 1-AA scene. The strength of the fledgling league was confirmed in July of 1986 when the NCAA 1-AA Football Committee voted to waive the league's twoyear waiting period and grant the Gateway an automatic bid to the national championship playoffs after just one season of play.

The first 10 seasons of Gateway football have been marked by continual successes. Last season, Northern lowa represented the league in the playoffs, losing at Montana in a first-round game, while Western Illinois also won eight games and finished among the nation's top 25 teams. UNI advanced to the 1-AA semifinals in 1985, 1987 and 1992, falling by a touchdown or less to the eventual national champion in '85 and '87. Eastern Illinois



1994 FINAL GATEWAY STANDINGS

Conference Games					All Games					
	W	L	T	Pct.	Pts	W	L	T	Pct.	Pts
Northern Iowa	6	0	0	1.000	141	8	4	0	.667	271
Western Illinois	4	2	0	.667	142	8	3	0	.727	361
Eastern Illinois	4	2	0	.667	128	6	5	0	.545	253
Illinois State	3	3	0	.500	120	5	5	1	.500	244
Indiana State	2	4	0	.333	94	5	6	0	.455	246
Southwest Missouri	2	4	0	.333	109	4	7	0	.364	217
Southern Illinois	0	6	0	.000	89	1	10	0	.091	156

has reached the guarterfinals twice and Southwest Missouri State has done it once. Six of the seven league schools have been to the playoffs since 1982.

The Gateway continues to be one of the best 1-AA conferences in the nation as it plays one of the most difficult non-league slates in the country. After a slow start start last season, the league compiled a 16-19-1 non-conference record, but eight of those games were against 1-A schools on the road. For the second time in four seasons, UNI defeated lowa State in Ames. Southern Illinois' lone win was against No. 16 Western Kentucky in Bowling Green, while Illinois Stte played four teams ranked in the top 20 and posted a tied against 17thranked Middle Tennessee in the season finale.

Historically, the Gateway has been among the elite in 1-AA. In 1991, the Gateway Conference was perhaps at its greatest as, for the third straight year, two Gateway teams advanced to the playoffs. And the league compiled the best non-conference record in all of 1-AA football at 24-12-2 — the second-best in Gateway history, trailing only a 24-12-1 slate in its first year in 1985.

In addition, the Gateway has been well represented in national polls in each of its 10 years. In 1992, UNI achieved the Gateway's first No. 1 national ranking, as the Panthers were ranked No. 1 by the NCAA and the Sports Network for five straight weeks. They ended the year ranked No. 3 and Western Illinois appeared in the final NCAA poll at No. 20.

In 1991, the Sept. 23 NCAA poll had four conference teams in the Top 20 — Illinois State, UNI, Southern Illinois and Southwest Missouri. It was the first time in league history that four Gateway teams were in the Top 20 the same week. Six of seven league teams were either in the Top 20 or among schools earning mention at one time or another during the year.

The final poll in five of the past six years has had at least two Gateway members among its Top 25. Last year, UNI finished 11th and WIU 24th in the Sports Network poll.

Besides the Gateway, five other conferences receive automatic bids to the 1-AA playoffs, including the Big Sky,

> the Ohio Valley, the Southern, the Southland and the Yankee Conferences. The Gateway and the Yankee Conferences are the only two leagues now that sponsor 1-AA football as its only sport.

> The 10 founding schools now belong to two different conferences. Eight members have joined their men's programs in the Missouri Valley Conference, including Bradley, Drake, Illinois State, Indiana State, UNI, Southern

Illinois, Southwest Missouri State and Wichita State. Eastern Illinois and Western Illinois realigned their women's teams with their men's teams.

## LEAGUE PERSONNEL



The only commissioner to govern the Gateway Conference, Patty Viverito enters her 11th year directing Gateway football after guiding the league to national prominence in the 1980s. She also serves as senior associate

commissioner for the Missouri Valley Conference, entering her fourth season in that capacity this fall.

A nationally respected administrator, Viverito currently serves on the prestigious NCAA Executive Committee, is the chair of the NCAA Committee for Women's Athletics, is a member of the NCAA Basketball Officiating Committee and the NCAA Initial Eligibility Clearinghouse Committee.

The 43-year old Chicago native was selected following a nationwide search in 1982. She has an extensive background in athletic marketing and administration, formerly serving as an account executive for the Tidewater Tides minor league baseball team and as special projects director at the University of Texas from

Viverito earned her bachelor's degree from Northern Illinois and her master's degree in sports management from Massachusetts.

## THE GATEWAY



## CONFERENCE

Mike Kern joined the Gateway Conference staff as



Information Director in July of 1991 and was promoted to assistant commissioner in January of 1994. He is responsible for conference publicity and the dispersal of statistics and media information materials. He also serves in a dual role as public

relations director for the Missouri Valley Conference.

Kern, 28, earned a bachelor's degree in journalism from Missouri in 1988 and a master's in communications management from conference member Southwest Missouri State in 1990. A St. Louis native, he served as a sports information graduate assistant at SMS two years and as a student assistant at Missouri as an undergraduate.

Kern's publications and features have earned numerous College Sports Information Directors of America (CoSIDA) awards. He is a member of CoSIDA, ConSIDA (Conference Sports Information Directors of America), the Football Writers Association of America and the United States Basketball Writers Association.

Ed Tschannen, a past president of the Big Eight



Conference Officials Association, enters his 10th year with the Gateway.

The quality of officiating in the conference has gained national recognition as a Gateway crew officiated the 1989 and 1993 NCAA 1-AA

Championships, in addition to numerous 1-AA playoff games since Tschannen's arrival.

A former Big Eight official, Tschannen served as athletic director at St. Louis' McCluer High School from 1957-81. During his tenure, in addition to high school games, he officiated contests for the Missouri Intercollegiate Athletic Association form 1959-67 and games in the Big Eight from 1969-81.

He has worked eight postseason college games, including two Sugar Bowls, five playoff games and the 1977 Grantland Rice Bowl. In addition, he has worked numerous state championships in 20 years of prep officiating. From 1981-86, he served as an observer for the Big Eight Conference. He owns and operates the T-Shots golf driving range in North St. Louis County.

Tschannen, 69, earned his bachelor's degree in education from Southeast Missouri State and his master's from Washington University.

## **GATEWAY FOOTBALL**

## CONFERENCE

Address	1000 Union
Station, Suite 333, St. Lo	uis, M0 63103
Founded	1985
Affiliation	NCAA 1-AA
Membership	Eastern Illinois,
Illinois State, Indiana Sta	te, Northern Iowa, Southern
Illinois, Southwest Misso	uri State, Western Illinois
1994 Playoff Contender	UNI (0-1)
Phone	314-421-2268
FAX	314-421-3505
Scoreboard	314-569-5636
Kern at home	314-861-1859



## 1994 ALL-CONFERENCE TEAMS

### FIRST TEAM OFFENSE

- QB Rob St. Sauver, Western Illinois, Sr.
- RB Willie High, Eastern Illinois, Jr.
  Kendall McDonald, Western Illinois, Sr.
- TE Matt Harken, Northern Iowa, Jr.
- WR Gunnard Twyner, Western Illinois, Jr.
  Dedric Ward, Northern Iowa, So.
- OL Dan Bower, Northern Iowa, Jr.
  Jeff Gill, Southern Illinois, Sr.
  Richard Huddleston, Western Illinois, Sr.
  Donald Mumma, Northern Iowa, Sr.
- OL Andy Ziebarth, Illinois State, So.
- PK Matt Waller, Northern Iowa, So.

## FIRST TEAM DEFENSE

- DL Dan Brandenburg, Indiana State, Jr. **Brian Moretz, Northern Iowa, Jr.**Dustin Rusch, Indiana State, Sr.

  Kevin Zeng, Eastern Illinois, Sr.
- LB Andre Allen, Northern Iowa, Sr. Tim Carver, Eastern Illinois, Jr. Jason Vasconez, Western Illinois, Sr.
- DB Duane Butler, Illinois State, So.

  Myron Glass, Northern Iowa, Sr.

  Jason McCleary, Northern Iowa, Sr.

  Ray McElroy, Eastern Illinois, Sr.
- P Ross Schulte, Western Illinois, Sr.
- RS Buck Phillips, Western Illinois, Jr.

Offensive Player of the Year: QB Rob St. Sauver, Western

Defensive Player of the Year: LB Andre Allen, Northern Iowa

Bruce Craddock Gateway Coach of the Year: Terry Allen, Northern Iowa

Newcomer of Year: DB Buck Phillips, Western Illinois

## SECOND TEAM OFFENSE

- QB Brett O'Donnell, Northern Iowa, Sr.
- RB Jeff Stovall, Northern Iowa, So. David Wright, Indiana State, Jr.
- TE Damon Jones, Southern Illinois, So.
- WR Kevin Dixson, Illinois, Sr. Greg Jensik, Eastern Illinois, Sr.

OL — Dave Connell, Illinois State, Sr. Luke Hake, Southwest Missouri, Jr. Brad Kubik, Southwest Missouri, Fr. Adam Love, Western Illinois, Jr. Mike Richart, Eastern Illinois, Sr.

PK — Keith Jones, Western Illinois, Fr.

### SECOND TEAM DEFENSE

- DL Matt Egloff, Indiana State, Sr. Armandos Fisher, Illinois State, Sr. Tom Procter, Southwest Missouri, So. Damon Turner, Illinois State, Sr.
- LB Scott Durflinger, Northern Iowa, Sr. DeLaun Fowler, Southwest Missouri, Jr. Paul Wolf, Northern Iowa, Sr.
- DB Todd Harrington, Northern Iowa, Sr.
  Willie Parks, Southwest Missouri, Jr.
  Frank Spraggins, Western Illinois, Fr.
  Franky West, Illinois State, Sr.
- P Mark Gagliano, Southern Illinois So.
- RS Deon McDaniel, Illinois State, So.

Honorable Mention — QB Pete Mauch (EIU), RB Dee Debro (SMS), TE Tim Achterberg (ILSU), TE Larry Gauer (INSU), WR Fabien Bownes (WIU), WR Reggie Fowler (SIU), WR Jake Kothe (UNI), WR Kyle Robinson (ILSU), OL Tim Herrin (INSU), OL Gil Plasencia (WIU), PK Wayne Boyer (SMS), DL Ryan Behr (UNI), DL Harvie Herringotn (WIU), DL Chris Wilkerson (EIU), LB Tommy Anderson (SIU), LB Kevin Hammond (UNI), LB Mike Miller (EIU), LB Mike Nelson (INSU), LB Chris Stevens (ILSU), DB Darnell Hendricks (SIU), P chris Hurst (SMS), RS Jason McCleary (UNI)

### **ALL-NEWCOMER TEAM**

OG Ryan Bravo (SMS), QB Jeremy Hoog (SMS), TE Damon Jones (SIU), PK Keith Jones (WIU), OT Brad Kubik (SMS), **OT Andy Pattee (UNI)**, OT Gil Plasencia (WIU), WR Kyle Robinson (ILSU), WR chris Sabino (WIU), OC Brad Schwing (INSU), **RB Marvin Sims (UNI)**, DB Duane Butler (ILSU), DE Armandos Fisher (ILSU), DB Darnell Hendricks (SIU), DB Robert High (INSU), P Chris Hurst (SMS), LB Chris Libaire (INSI), LB Kevin Lightburn (SMS), DB Buck Phillips (WIU), DE Arglista Scott (SIU), DB Frank Spraggins (WIU), **DB Maceo Strickland (UNI)**, DT Charles Williams (ILSU)

## THE GATEWA



## 1994 GATEWAY STATISTICS (NATIONAL RANKING IN PARENTHESES)

Rushing	a	G	Car	Yds	Avg	TD	YPG	
Kendall McDonald, WIU (18)	Sr	9	189	1015	5.4	10	112.78	
Willie High, EIU (28)	Jr	11	297	1154	3.9	11	104.91	
Jeff Stovall, UNI	So	10	155	756	4.9	8	75.60	
David Wright, INSU	Jr	9	152	677	4.5	3	75.22	
Dee Debro, SMS	So	11	126	600	4.8	5	54.55	
Matt Hosey, SMS	Jr	11	135	585	4.3	2	53.18	
Tim Ardis, WIU	Sr	11	131	578	4.4	7	52.55	
William Tolen, SIU	Jr	11	130	555	4.3	3	50.45	
Will Hill, ILSU	Jr	11	113	552	4.9	5	50.18	
Melvin Dukes, SIU	So	10	104	448	4.3	1	44.80	
Passing Efficiency	CI	G	Att-Com	Pct	Int	Yds	TD	Pts
Rob St. Sauver, WIU (17)	Sr	11	298-173	58.05	9	2361	21	141.8
Pete Mauch, EIU (25)	Jr	11	182-98	53.85	7	1610	8	135.0
Joel Bosman, ILSU (34)	Sr	10	197-115	58.38	11	1483	11	128.9
Brett O'Donnell, UNI	Sr	11	303-165	54.46	11	2204	10	119.2
Jeremy Hoog, SMS	Fr	11	227-135	59.47	13	1391	9	112.6
Kyle Geller, SMS	Jr	9	48-23	47.92	1	391	0	112.2
Danny Barnett, ILSU	Sr	9	80-44	55.00	3	468	2	104.9
David Pierson, SIU	Sr	11	319-157	49.22	8	1729	13	103.2
Tom Cerasani, INSU	Sr	11	174-86	49.43	8	918	5	94.0
Receiving	CI	G	Ct	Yds	TD	C/G	Avg	
Dedric Ward, UNI (31)	So	11	58	1006	7	5.27	17.34	
Gunnard Twyner, WIU	Jr	11	48	852	9	4.36	17.75	
Kevin Dixson, ILSU	Sr	11	42	587	1	3.82	13.98	
Larry Brown, INSU	So	11	42	401	2	3.82	9.55	
Tim Ardis, WIU	Sr	11	42	333	2	3.82	7.93	
Kyle Robinson, ILSU	Jr	11	40	599	5	3.64	14.98	
Greg Jensik, EIU	Sr	11	38	692	3	3.45	18.21	
Reggie Fowler, SIU	Fr	11	33	330	1	3.00	10.00	
Scoring	CI	G	TD	XP	FG	Pts	Avg	
Scoring								
Kendall McDonald, WIU (33)	Sr	9	10	4	0	64	7.11	
	Sr Fr	9	10 0	4 36	0	64 63	100000000000000000000000000000000000000	
Kendall McDonald, WIU (33) Keith Jones, WIU (39)	3.75						7.11	
Kendall McDonald, WIU (33) Keith Jones, WIU (39) Matt Waller, UNI (45)	Fr	9	0	36	9	63	7.11 7.00	
Kendall McDonald, WIU (33) Keith Jones, WIU (39) Matt Waller, UNI (45) Willie High, EIU	Fr So	9 11	0	36 0	9	63 6	7.11 7.00 6.64	
Kendall McDonald, WIU (33) Keith Jones, WIU (39) Matt Waller, UNI (45) Willie High, EIU Todd Kurz, ILSU	Fr So Jr	9 11 11	0 0 11	36 0 0 28	9 6 0	63 6 66	7.11 7.00 6.64 6.00 5.82	
Kendall McDonald, WIU (33) Keith Jones, WIU (39) Matt Waller, UNI (45) Willie High, EIU Todd Kurz, ILSU Tom Allison, INSU	Fr So Jr So Jr	9 11 11 11 11	0 0 11 0	36 0 0 28 29	9 6 0 12 11	63 6 66 64 62	7.11 7.00 6.64 6.00 5.82 5.64	
Kendall McDonald, WIU (33) Keith Jones, WIU (39) Matt Waller, UNI (45) Willie High, EIU Todd Kurz, ILSU Tom Allison, INSU Steve Largent, EIU	Fr So Jr So Jr Jr	9 11 11 11 11 11	0 0 11 0 0	36 0 0 28 29 27	9 6 0 12 11 10	63 6 66 64 62 57	7.11 7.00 6.64 6.00 5.82 5.64 5.18	
Kendall McDonald, WIU (33) Keith Jones, WIU (39) Matt Waller, UNI (45) Willie High, EIU Todd Kurz, ILSU Tom Allison, INSU Steve Largent, EIU Tim Ardis, WIU	Fr So Jr So Jr Jr Sr	9 11 11 11 11 11	0 0 11 0 0 0	36 0 0 28 29 27 0	9 6 0 12 11 10 0	63 6 66 64 62 57 54	7.11 7.00 6.64 6.00 5.82 5.64 5.18 4.91	
Kendall McDonald, WIU (33) Keith Jones, WIU (39) Matt Waller, UNI (45) Willie High, EIU Todd Kurz, ILSU Tom Allison, INSU Steve Largent, EIU	Fr So Jr So Jr Jr	9 11 11 11 11 11	0 0 11 0 0	36 0 0 28 29 27	9 6 0 12 11 10	63 6 66 64 62 57	7.11 7.00 6.64 6.00 5.82 5.64 5.18	
Kendall McDonald, WIU (33) Keith Jones, WIU (39) Matt Waller, UNI (45) Willie High, EIU Todd Kurz, ILSU Tom Allison, INSU Steve Largent, EIU Tim Ardis, WIU Gunnard Twyner, WIU	Fr So Jr So Jr Jr Sr Jr So	9 11 11 11 11 11 11 11	0 0 11 0 0 0 9 9	36 0 0 28 29 27 0 0	9 6 0 12 11 10 0 0	63 6 66 64 62 57 54 54	7.11 7.00 6.64 6.00 5.82 5.64 5.18 4.91 4.91	
Kendall McDonald, WIU (33) Keith Jones, WIU (39) Matt Waller, UNI (45) Willie High, EIU Todd Kurz, ILSU Tom Allison, INSU Steve Largent, EIU Tim Ardis, WIU Gunnard Twyner, WIU Jeff Stovall, UNI Field Goals	Fr So Jr So Jr Sr Jr So	9 11 11 11 11 11 11 10 <b>G</b>	0 0 11 0 0 0 9 9 8	36 0 0 28 29 27 0 0 0	9 6 0 12 11 10 0 0	63 66 64 62 57 54 54 48 <b>Avg</b>	7.11 7.00 6.64 6.00 5.82 5.64 5.18 4.91 4.91	
Kendall McDonald, WIU (33) Keith Jones, WIU (39) Matt Waller, UNI (45) Willie High, EIU Todd Kurz, ILSU Tom Allison, INSU Steve Largent, EIU Tim Ardis, WIU Gunnard Twyner, WIU Jeff Stovall, UNI Field Goals Matt Waller, UNI (2)	Fr So Jr So Jr Jr Sr Jr So Cl	9 11 11 11 11 11 11 10 <b>G</b>	0 0 11 0 0 0 9 9 8 <b>FGA</b>	36 0 0 28 29 27 0 0 0	9 6 0 12 11 10 0 0 0 Pct	63 66 64 62 57 54 54 48 <b>Avg</b> 1.55	7.11 7.00 6.64 6.00 5.82 5.64 5.18 4.91 4.91	
Kendall McDonald, WIU (33) Keith Jones, WIU (39) Matt Waller, UNI (45) Willie High, EIU Todd Kurz, ILSU Tom Allison, INSU Steve Largent, EIU Tim Ardis, WIU Gunnard Twyner, WIU Jeff Stovall, UNI Field Goals Matt Waller, UNI (2) Todd Kurz, ILSU (17)	Fr So Jr So Jr Jr Sr Jr So Cl So So	9 11 11 11 11 11 11 10 <b>G</b>	0 0 111 0 0 0 9 9 8 <b>FGA</b> 26 20	36 0 0 28 29 27 0 0 0 0 <b>FG</b>	9 6 0 12 11 10 0 0 0 Pct .654	63 66 64 62 57 54 54 48 <b>Avg</b> 1.55 1.09	7.11 7.00 6.64 6.00 5.82 5.64 5.18 4.91 4.91	
Kendall McDonald, WIU (33) Keith Jones, WIU (39) Matt Waller, UNI (45) Willie High, EIU Todd Kurz, ILSU Tom Allison, INSU Steve Largent, EIU Tim Ardis, WIU Gunnard Twyner, WIU Jeff Stovall, UNI Field Goals Matt Waller, UNI (2) Todd Kurz, ILSU (17) Keith Jones, WIU (19)	Fr So Jr So Jr So G So Fr	9 11 11 11 11 11 11 10 <b>G</b> 11 11	0 0 11 0 0 0 9 9 8 <b>FGA</b> 26 20	36 0 0 28 29 27 0 0 0 <b>FG</b> 17 12	9 6 0 12 11 10 0 0 0 Pct .654 .600	63 66 64 62 57 54 54 48 <b>Avg</b> 1.55 1.09	7.11 7.00 6.64 6.00 5.82 5.64 5.18 4.91 4.91	
Kendall McDonald, WIU (33) Keith Jones, WIU (39) Matt Waller, UNI (45) Willie High, EIU Todd Kurz, ILSU Tom Allison, INSU Steve Largent, EIU Tim Ardis, WIU Gunnard Twyner, WIU Jeff Stovall, UNI Field Goals Matt Waller, UNI (2) Todd Kurz, ILSU (17) Keith Jones, WIU (19) Tom Allison, INSU (19)	Fr So Jr So Jr Sr Jr So Cl So So Fr Jr	9 11 11 11 11 11 11 10 <b>G</b> 11 11 9	0 0 111 0 0 0 9 9 8 <b>FGA</b> 26 20 15	36 0 0 28 29 27 0 0 0 <b>FG</b> 17 12 9	9 6 0 12 11 10 0 0 0 <b>Pct</b> .654 .600	63 66 64 62 57 54 54 48 <b>Avg</b> 1.55 1.09 1.00	7.11 7.00 6.64 6.00 5.82 5.64 5.18 4.91 4.91	
Kendall McDonald, WIU (33) Keith Jones, WIU (39) Matt Waller, UNI (45) Willie High, EIU Todd Kurz, ILSU Tom Allison, INSU Steve Largent, EIU Tim Ardis, WIU Gunnard Twyner, WIU Jeff Stovall, UNI Field Goals Matt Waller, UNI (2) Todd Kurz, ILSU (17) Keith Jones, WIU (19) Tom Allison, INSU (19) Steve Largent, EIU (30)	Fr So Jr So Jr Sr Jr So Cl So So Fr Jr Jr	9 11 11 11 11 11 11 10 <b>G</b> 11 11 9 11	0 0 111 0 0 0 9 9 8 <b>FGA</b> 26 20 15 19	36 0 0 28 29 27 0 0 0 0 <b>FG</b> 17 12 9	9 6 0 12 11 10 0 0 0 <b>Pct</b> .654 .600 .600	63 66 64 62 57 54 54 48 <b>Avg</b> 1.55 1.09 1.00 1.00	7.11 7.00 6.64 6.00 5.82 5.64 5.18 4.91 4.91	
Kendall McDonald, WIU (33) Keith Jones, WIU (39) Matt Waller, UNI (45) Willie High, EIU Todd Kurz, ILSU Tom Allison, INSU Steve Largent, EIU Tim Ardis, WIU Gunnard Twyner, WIU Jeff Stovall, UNI Field Goals Matt Waller, UNI (2) Todd Kurz, ILSU (17) Keith Jones, WIU (19) Tom Allison, INSU (19)	Fr So Jr So Jr Sr Jr So Cl So So Fr Jr	9 11 11 11 11 11 11 10 <b>G</b> 11 11 9	0 0 111 0 0 0 9 9 8 <b>FGA</b> 26 20 15	36 0 0 28 29 27 0 0 0 <b>FG</b> 17 12 9	9 6 0 12 11 10 0 0 0 <b>Pct</b> .654 .600	63 66 64 62 57 54 54 48 <b>Avg</b> 1.55 1.09 1.00	7.11 7.00 6.64 6.00 5.82 5.64 5.18 4.91 4.91	
Kendall McDonald, WIU (33) Keith Jones, WIU (39) Matt Waller, UNI (45) Willie High, EIU Todd Kurz, ILSU Tom Allison, INSU Steve Largent, EIU Tim Ardis, WIU Gunnard Twyner, WIU Jeff Stovall, UNI Field Goals Matt Waller, UNI (2) Todd Kurz, ILSU (17) Keith Jones, WIU (19) Tom Allison, INSU (19) Steve Largent, EIU (30) Ryan Given, SIU (47) Wayne Boyer, SMS	Fr So Jr Jr So So CI Sc So Fr Jr Jr So	9 11 11 11 11 11 11 10 <b>G</b> 11 11 11 11 9	0 0 111 0 0 0 9 9 8 <b>FGA</b> 26 20 15 19 18	36 0 0 28 29 27 0 0 0 <b>FG</b> 17 12 9 11 10 8 3	9 6 0 12 11 10 0 0 0 <b>Pct</b> .654 .600 .579 .556 .667	63 66 64 62 57 54 54 48 <b>Avg</b> 1.55 1.09 1.00 1.00	7.11 7.00 6.64 6.00 5.82 5.64 5.18 4.91 4.91	
Kendall McDonald, WIU (33) Keith Jones, WIU (39) Matt Waller, UNI (45) Willie High, EIU Todd Kurz, ILSU Tom Allison, INSU Steve Largent, EIU Tim Ardis, WIU Gunnard Twyner, WIU Jeff Stovall, UNI Field Goals Matt Waller, UNI (2) Todd Kurz, ILSU (17) Keith Jones, WIU (19) Tom Allison, INSU (19) Steve Largent, EIU (30) Ryan Given, SIU (47) Wayne Boyer, SMS Kickoff Returns	Fr So Jr So G So Fr Jr Jr So G	9 11 11 11 11 11 11 10 <b>G</b> 11 11 11 11 11 9 11 11 11 9	0 0 111 0 0 0 9 9 8 <b>FGA</b> 26 20 15 19 18 12 6	36 0 0 28 29 27 0 0 0 0 <b>FG</b> 17 12 9 11 10 8 3	9 6 0 12 11 10 0 0 0 <b>Pct</b> .654 .600 .579 .556 .667	63 66 64 62 57 54 48 <b>Avg</b> 1.55 1.09 1.00 1.00 .91 .73 .33	7.11 7.00 6.64 6.00 5.82 5.64 5.18 4.91 4.91	
Kendall McDonald, WIU (33) Keith Jones, WIU (39) Matt Waller, UNI (45) Willie High, EIU Todd Kurz, ILSU Tom Allison, INSU Steve Largent, EIU Tim Ardis, WIU Gunnard Twyner, WIU Jeff Stovall, UNI Field Goals Matt Waller, UNI (2) Todd Kurz, ILSU (17) Keith Jones, WIU (19) Tom Allison, INSU (19) Steve Largent, EIU (30) Ryan Given, SIU (47) Wayne Boyer, SMS Kickoff Returns Melvin Dukes, SIU (21)	Fr So Jr So G G So G G So So G G So So G G So So G G So G So G G So So G G So So G G So So So So G So So So So So G So So So So So So So G G So	9 11 11 11 11 11 11 10 <b>G</b> 11 11 11 11 9 11 11 11 9 <b>G</b>	0 0 111 0 0 0 9 9 8 <b>FGA</b> 26 20 15 19 18 12 6 <b>No</b>	36 0 0 28 29 27 0 0 0 0 <b>FG</b> 17 12 9 11 10 8 3	9 6 0 12 11 10 0 0 0 0 <b>Pct</b> .654 .600 .579 .556 .667 .500	63 6 66 64 62 57 54 54 48 <b>Avg</b> 1.55 1.09 1.00 1.00 .91 .73 .33 <b>Avg</b> 26.00	7.11 7.00 6.64 6.00 5.82 5.64 5.18 4.91 4.91	
Kendall McDonald, WIU (33) Keith Jones, WIU (39) Matt Waller, UNI (45) Willie High, EIU Todd Kurz, ILSU Tom Allison, INSU Steve Largent, EIU Tim Ardis, WIU Gunnard Twyner, WIU Jeff Stovall, UNI Field Goals Matt Waller, UNI (2) Todd Kurz, ILSU (17) Keith Jones, WIU (19) Tom Allison, INSU (19) Steve Largent, EIU (30) Ryan Given, SIU (47) Wayne Boyer, SMS Kickoff Returns Melvin Dukes, SIU (21) Larry Brown, INSU (43)	Fr So Jr So G So Fr Jr Jr So G So	9 11 11 11 11 11 11 10 <b>G</b> 11 11 11 11 11 11 9 <b>G</b> 10 11	0 0 11 0 0 0 9 9 8 <b>FGA</b> 26 20 15 19 18 12 6 <b>No</b>	36 0 0 28 29 27 0 0 0 0 <b>FG</b> 17 12 9 11 10 8 3 <b>Yds</b>	9 6 0 12 11 10 0 0 0 0 <b>Pct</b> .654 .600 .579 .556 .667 .500	63 6 66 64 62 57 54 54 48 <b>Avg</b> 1.55 1.09 1.00 1.00 .91 .73 .33 <b>Avg</b> 26.00 23.31	7.11 7.00 6.64 6.00 5.82 5.64 5.18 4.91 4.91	
Kendall McDonald, WIU (33) Keith Jones, WIU (39) Matt Waller, UNI (45) Willie High, EIU Todd Kurz, ILSU Tom Allison, INSU Steve Largent, EIU Tim Ardis, WIU Gunnard Twyner, WIU Jeff Stovall, UNI Field Goals Matt Waller, UNI (2) Todd Kurz, ILSU (17) Keith Jones, WIU (19) Tom Allison, INSU (19) Steve Largent, EIU (30) Ryan Given, SIU (47) Wayne Boyer, SMS Kickoff Returns Melvin Dukes, SIU (21)	Fr So Jr So G G So G G So So G G So So G G So So G G So G So G G So So G G So So G G So So So So G So So So So So G So So So So So So So G G So	9 11 11 11 11 11 11 10 <b>G</b> 11 11 11 11 9 11 11 11 9 <b>G</b>	0 0 111 0 0 0 9 9 8 <b>FGA</b> 26 20 15 19 18 12 6 <b>No</b>	36 0 0 28 29 27 0 0 0 0 <b>FG</b> 17 12 9 11 10 8 3	9 6 0 12 11 10 0 0 0 0 <b>Pct</b> .654 .600 .579 .556 .667 .500	63 6 66 64 62 57 54 54 48 <b>Avg</b> 1.55 1.09 1.00 1.00 .91 .73 .33 <b>Avg</b> 26.00	7.11 7.00 6.64 6.00 5.82 5.64 5.18 4.91 4.91	
Kendall McDonald, WIU (33) Keith Jones, WIU (39) Matt Waller, UNI (45) Willie High, EIU Todd Kurz, ILSU Tom Allison, INSU Steve Largent, EIU Tim Ardis, WIU Gunnard Twyner, WIU Jeff Stovall, UNI Field Goals Matt Waller, UNI (2) Todd Kurz, ILSU (17) Keith Jones, WIU (19) Tom Allison, INSU (19) Steve Largent, EIU (30) Ryan Given, SIU (47) Wayne Boyer, SMS Kickoff Returns Melvin Dukes, SIU (21) Larry Brown, INSU (43) Buck Phillips, WIU Ray McElroy, EIU	Fr So Ir So Ir So G So Fr Ir Ir So G So So Fr So So So Fr So	9 11 11 11 11 11 11 10 <b>G</b> 11 11 11 11 9 <b>G</b> 10 11 11 11	0 0 111 0 0 0 9 9 8 <b>FGA</b> 26 20 15 19 18 12 6 <b>No</b> 16	36 0 0 28 29 27 0 0 0 0 <b>FG</b> 17 12 9 11 10 8 3 <b>Yds</b> 416 373 470 266	9 6 0 12 11 10 0 0 0 <b>Pct</b> .654 .600 .579 .556 .667 .500 <b>TD</b> 0	63 66 64 62 57 54 48 <b>Avg</b> 1.55 1.09 1.00 1.00 .91 .73 .33 <b>Avg</b> 26.00 23.31 20.43 19.00	7.11 7.00 6.64 6.00 5.82 5.64 5.18 4.91 4.91	
Kendall McDonald, WIU (33) Keith Jones, WIU (39) Matt Waller, UNI (45) Willie High, EIU Todd Kurz, ILSU Tom Allison, INSU Steve Largent, EIU Tim Ardis, WIU Gunnard Twyner, WIU Jeff Stovall, UNI Field Goals Matt Waller, UNI (2) Todd Kurz, ILSU (17) Keith Jones, WIU (19) Tom Allison, INSU (19) Steve Largent, EIU (30) Ryan Given, SIU (47) Wayne Boyer, SMS Kickoff Returns Melvin Dukes, SIU (21) Larry Brown, INSU (43) Buck Phillips, WIU Ray McElroy, EIU Punt Returns	Fr So Ir So Ir Sr Ir So G So Fr Ir Ir Ir So G So Fr Ir Ir Ir So G G So Fr Ir Ir Ir Ir So G G G G G G G G G G G G G G G G G G	9 11 11 11 11 11 11 10 <b>G</b> 11 11 11 11 9 <b>G</b> 10 11 11 11 11 11 6	0 0 0 111 0 0 0 9 9 8 <b>FGA</b> 26 20 15 19 18 12 6 <b>No</b> 16 16 16 23 14	36 0 0 28 29 27 0 0 0 0 <b>FG</b> 17 12 9 11 10 8 3 <b>Yds</b> 416 373 470 266 <b>Yds</b>	9 6 0 12 11 10 0 0 0 0 <b>Pct</b> .654 .600 .579 .556 .667 .500 <b>TD</b>	63 6 66 64 62 57 54 48 <b>Avg</b> 1.55 1.09 1.00 1.00 .91 .73 .33 <b>Avg</b> 26.00 23.31 20.43 19.00 <b>Avg</b>	7.11 7.00 6.64 6.00 5.82 5.64 5.18 4.91 4.91	
Kendall McDonald, WIU (33) Keith Jones, WIU (39) Matt Waller, UNI (45) Willie High, EIU Todd Kurz, ILSU Tom Allison, INSU Steve Largent, EIU Tim Ardis, WIU Gunnard Twyner, WIU Jeff Stovall, UNI Field Goals Matt Waller, UNI (2) Todd Kurz, ILSU (17) Keith Jones, WIU (19) Tom Allison, INSU (19) Steve Largent, EIU (30) Ryan Given, SIU (47) Wayne Boyer, SMS Kickoff Returns Melvin Dukes, SIU (21) Larry Brown, INSU (43) Buck Phillips, WIU Ray McElroy, EIU Punt Returns Buck Phillips, WIU (2)	Fr So Jr So Jr Jr So G So Fr Jr Jr So G Fr Fr Sr G Fr	9 11 11 11 11 11 11 10 <b>G</b> 11 11 11 11 9 10 11 11 11 11 11 11 11 11 11 11 11 11	0 0 0 111 0 0 0 9 9 8 <b>FGA</b> 26 20 15 19 18 12 6 <b>No</b> 16 16 23 14 <b>No</b> 24	36 0 0 28 29 27 0 0 0 0 <b>FG</b> 17 12 9 11 10 8 3 <b>Yds</b> 416 373 470 266 <b>Yds</b>	9 6 0 12 11 10 0 0 0 0 <b>Pct</b> .654 .600 .579 .556 .667 .500 <b>TD</b> 0	63 6 66 64 62 57 54 54 48 <b>Avg</b> 1.55 1.09 1.00 1.00 .91 .73 .33 <b>Avg</b> 26.00 23.31 20.43 19.00 <b>Avg</b>	7.11 7.00 6.64 6.00 5.82 5.64 5.18 4.91 4.91	
Kendall McDonald, WIU (33) Keith Jones, WIU (39) Matt Waller, UNI (45) Willie High, EIU Todd Kurz, ILSU Tom Allison, INSU Steve Largent, EIU Tim Ardis, WIU Gunnard Twyner, WIU Jeff Stovall, UNI Field Goals Matt Waller, UNI (2) Todd Kurz, ILSU (17) Keith Jones, WIU (19) Tom Allison, INSU (19) Steve Largent, EIU (30) Ryan Given, SIU (47) Wayne Boyer, SMS Kickoff Returns Melvin Dukes, SIU (21) Larry Brown, INSU (43) Buck Phillips, WIU Ray McElroy, EIU Punt Returns Buck Phillips, WIU (2) Deon McDaniel, ILSU (4)	Fr So Jr So Jr Jr So G So So Fr Jr Jr So G Fr So So So Fr Sr So So Fr Sr So G Fr So So So Fr Sr So G Fr So So So Fr Sr So G Fr So So So Fr Sr So So Fr Sr So So So Fr Sr	9 11 11 11 11 11 11 11 11 11 11 11 11 11	0 0 111 0 0 0 9 9 8 <b>FGA</b> 26 20 15 19 18 12 6 <b>No</b> 16 16 23 14 <b>No</b> 24 22	36 0 0 28 29 27 0 0 0 0 7 17 12 9 11 10 8 3 470 266 <b>Yds</b> 464 334	9 6 0 12 11 10 0 0 0 0 <b>Pct</b> .654 .600 .579 .556 .667 .500 <b>TD</b> 0	63 6 66 64 62 57 54 54 48 <b>Avg</b> 1.55 1.09 1.00 .91 .73 .33 <b>Avg</b> 26.00 23.31 20.43 19.00 <b>Avg</b> 19.30 15.18	7.11 7.00 6.64 6.00 5.82 5.64 5.18 4.91 4.91	
Kendall McDonald, WIU (33) Keith Jones, WIU (39) Matt Waller, UNI (45) Willie High, EIU Todd Kurz, ILSU Tom Allison, INSU Steve Largent, EIU Tim Ardis, WIU Gunnard Twyner, WIU Jeff Stovall, UNI Field Goals Matt Waller, UNI (2) Todd Kurz, ILSU (17) Keith Jones, WIU (19) Tom Allison, INSU (19) Tom Allison, INSU (19) Steve Largent, EIU (30) Ryan Given, SIU (47) Wayne Boyer, SMS Kickoff Returns Melvin Dukes, SIU (21) Larry Brown, INSU (43) Buck Phillips, WIU Ray McElroy, EIU Punt Returns Buck Phillips, WIU (2) Deon McDaniel, ILSU (4) Scott Crenshaw, INSU (38)	Fr So Jr So Jr Jr So G So Fr Jr Jr Jr So So Fr Sr Sr Sr Sr	9 11 11 11 11 11 11 11 11 11 11 11 11 11	0 0 0 111 0 0 0 9 9 8 <b>FGA</b> 26 20 15 19 18 12 6 <b>No</b> 16 16 23 14 <b>No</b> 24 22 27	36 0 0 28 29 27 0 0 0 0 7 17 12 9 11 10 8 3 7 <b>Yds</b> 416 373 470 266 <b>Yds</b> 464 334 263	9 6 0 12 11 10 0 0 0 <b>Pct</b> .650 .660 .579 .556 .667 .500 <b>TD</b> 0 0	63 6 66 64 62 57 54 54 48 <b>Avg</b> 1.55 1.09 1.00 .91 .73 .33 <b>Avg</b> 26.00 23.31 20.43 19.00 <b>Avg</b> 19.30 15.18 9.74	7.11 7.00 6.64 6.00 5.82 5.64 5.18 4.91 4.91	
Kendall McDonald, WIU (33) Keith Jones, WIU (39) Matt Waller, UNI (45) Willie High, EIU Todd Kurz, ILSU Tom Allison, INSU Steve Largent, EIU Tim Ardis, WIU Gunnard Twyner, WIU Jeff Stovall, UNI Field Goals Matt Waller, UNI (2) Todd Kurz, ILSU (17) Keith Jones, WIU (19) Tom Allison, INSU (19) Steve Largent, EIU (30) Ryan Given, SIU (47) Wayne Boyer, SMS Kickoff Returns Melvin Dukes, SIU (21) Larry Brown, INSU (43) Buck Phillips, WIU Ray McElroy, EIU Punt Returns Buck Phillips, WIU (2) Deon McDaniel, ILSU (4)	Fr So Jr So Jr Jr So G So So Fr Jr Jr So G Fr So So So Fr Sr So So Fr Sr So G Fr So So So Fr Sr So G Fr So So So Fr Sr So G Fr So So So Fr Sr Sr So So Fr Sr So So Fr Sr	9 11 11 11 11 11 11 11 11 11 11 11 11 11	0 0 111 0 0 0 9 9 8 <b>FGA</b> 26 20 15 19 18 12 6 <b>No</b> 16 16 23 14 <b>No</b> 24 22	36 0 0 28 29 27 0 0 0 0 7 17 12 9 11 10 8 3 470 266 <b>Yds</b> 464 334	9 6 0 12 11 10 0 0 0 0 <b>Pct</b> .654 .600 .579 .556 .667 .500 <b>TD</b> 0	63 6 66 64 62 57 54 54 48 <b>Avg</b> 1.55 1.09 1.00 .91 .73 .33 <b>Avg</b> 26.00 23.31 20.43 19.00 <b>Avg</b> 19.30 15.18	7.11 7.00 6.64 6.00 5.82 5.64 5.18 4.91 4.91	

Punting	a	G	No	Yds	Avg			
Ross Schulte, WIU (2	) Sr	11	43	1817	42.26			
Mark Gagliano, SIU (		11	79	3274	41.44			
Chris Hurst, SMS (6)	Jr	11	64	2645	41.33			
Todd Kurz, ILSU (20)	So	11	46	1821	39.59			
Ryan Elsbernd, UN	I (24) Sr.	11	55	2158	39.24			
Jay Gerth, INSU (36)	So	11	61	2357	38.64			
Steve Largent, EIU	Jr	11	53	1844	34.79			
All-Purpose Runne	ers CI	G	Rush	Rec	PR	KOR	Yds	Avg
Kendall McDonald, V		9	1015	151	0	90	1256	139.56
Willie High, EIU	Jr	11	1154	39	0	0	1193	108.45
Melvin Dukes, SIU	So	10	448	160	0	416	1024	102.40
Dedric Ward, UNI	So	11	0	1006	75	0	1081	98.27
David Wright, INSU	Jr	9	677	59	0	91	827	91.89
Dee Debro, SMSU	So	11	600	259	0	143	1002	91.09
Buck Phillips, WIU	Fr	11	0	0	464	470	995	90.45
Kevin Dixson, ILSU	Sr	11	42	587	44	318	991	90.09
Tim Ardis, WIU	Sr	11	578	333	0	40	951	86.45
William Tolen, SIU	Jr	11	555	134	0	239	928	84.36
Total Offense	a	G	Rush	Passing	PI	Yds	Avg	
Rob St. Sauver, WIU		11	-129	2361	332	2232	202.91	
Brett O'Donnell, U		11	-70	2204	358	2134	194.00	
Pete Mauch, EIU	Jr	11	171	1610	252	1781	161.91	
David Pierson, SIU	Sr	11	-41	1729	404	1688	153.45	
Joel Bosman, ILSU	Sr	10	-15	1483	240	1468	146.80	
Jeremy Hoog, SMS	Fr	11	23	1391	280	1414	128.55	
Kendall McDonald, V		9	1015	0	189	1015	112.78	
Willie High, EIU	Jr	11	1154	0	297	1154	104.91	
Tom Cerasani, INSU	Sr	11	-9	918	242	909	82.64	
Jeff Stovall, UNI	So	10	756	0	155	756	75.60	
Interceptions	a	G	No	Yds	TD	Avg		
Frank Spraggins, WI	U (12) Fr	11	7	60	0	.64		
Todd Harrington, I		11	4	95	0	.36		
Darnell Hendricks, S		11	4	71	0	.36		
Jason McCleary, UI		11	4	53	0	.36		
Marc Holler, WIU	Sr	11	4	40	0	.36		
Duane Butler, ILSU	So	11	4	22	0	.36		
Franky West, ILSU	Sr	11	4	7	0	.36		
Jason Vasconez, WIL	J Sr	10	3	24	0	.30		
Passing Offense	Att-Com	Int	Pct	Yds	Avg	TD	Avg/G	
WIU (27)	312-180	9	57.7	2458	7.9	22	223.5	
UNI (34)	324-175	13	54.0	2312	7.1	10	210.2	
EIU (58)	259-135	10	52.1	2045	7.9	11	185.9	
ILSU (63)	281-161	14	57.3	1962	7.0	13	178.4	
SMS (78)	277-160	14	57.8	1805	6.5	9	164.1	
SIU (81)	337-162	10	48.1	1774	5.3	14	161.3	
INSU (106)	250-130	9	52.0	1370	5.5	8	124.5	
Rushing Offense	Att-Yds	Avg	TD	Avg/G				
INSU (36)	492-1973	4.0	17	179.4				
EIU (43)	511-1894	3.7	20	172.2				
SMS (53)	497-1840	3.7	20	167.3				
WIU (55)	445-1813	4.1	20	164.8				
ILSU (62)	458-1776	3.9	17	161.5				
UNI (80)	434-1553	3.6	18	141.2				
SIU (107)	347-1092	3.1	4	99.3				
Total Offense	PI-Yds	Avg	TD	Avg/G				
WIU (32)	757-4271	5.6	42	388.27				
EIU (49(	770-3939	5.1	31	358.09				
UNI (57)	758-3865	5.1	28	351.36				
ILSU (70)	739-3738	5.1	30	339.82				
SMS (78)	774-3645	4.7	29	331.36				
INSU (95)	742-3343	4.5	25	303.91		0		
SIU (114)	684-2866	4.2	18	260.55				

## THE GATEWAY



## CONFERENCE

**DXPO**0
0

Scoring Offense	Pts	Avg	TD	KXP	OXP	DXPK	DXPO	FG	SF
WIU (17)	356	2.4	47	43	2	0	0	9	0
ILSU (61)	254 2	3.1	31	28	1	0	0	12	1
EIU (62)	253 2	3.0	32	27	2	0	0	10	0
UNI (68)	251 2	2.8	29	22	2	0	0	17	0
INSU (72)	246 2	2.4	30	29	1	0	0	11	1
SMS (90)	217 1	9.7	29	25	1	0	0	4	2
SIU (108)	156	4.2	19	18	0	0	0	8	0
Passing Defense	Att-Com	Yds		TD	Int	Pts			
WIU (20)	278-143	1676		7	19	96.7			
UNI (23)	302-159	1776		7	15	99.8			
ILSU (33)	255-135	1471		10	14	103.4			
EIU (47)	254-129	1622		10	11	108.8			
INSU (52)	262-135	1644		10	9	110.0			
SIU (94)	231-120	1745		16	8	131.3			
SMS (101)	293-154	2343		16	5	134.3			
Rushing Defense	Att-Yds	Avg		TD	Avg/G				
UNI (34)	442-1508	3.4		9	137.1				
INSU (39)	443-1576	3.6		11	143.3				
SMS (65)	472-1773	3.8		16	161.2				
EIU (81)	487-2006	4.1		16	182.4				
ILSU (90)	488-2088	4.3		12	189.8				Ψ.
WIU (96)	521-2183	4.2		20	198.5				
SIU (111)	606-2713	4.5		30	246.6				
Total Defense	Att-Yds	Avg		TD	Avg/G				
INSU (17)	705-3220	4.6		21	292.7				
UNI (25)	744-3284	4.4		16	298.5				
ILSU (44)743	3559	4.8		22	323.5				
EIU (46)	741-3628	4.9		26	329.8				
WIU (57)	799-3859	4.8		27	350.8				
SMS (77)	765-4116	5.4		32	374.2				

Scoring Defense	Pts	A	vq	TD	KXP	OXP	DXPK
INSU (13)	174	15	5.8	22	19	1	0
UNI (20)	181		5.5	21	15	4	0
ILSU (23)	188	17	7.1	22	20	0	0
WIU (44)	222	-20	).2	29	22	1	0
EIU (52)	232	21	1.1	28	26	0	0
SMS (65)	263	23	3.9	33	28	2	0
SIU (107)	351	31	1.9	46	43	1	0
Net Punting		No	Avg		Ret	Yds	Net
SMS (6)		64	41.2		22	217	37.9
SIU (13)		80	41.3		44	362	36.8
WIU (18)		43	42.3		23	280	35.7
INSU (32)		61	38.6		22	254	34.5
UNI (50)		58	37.2		25	223	33.4
ILSU (53)		48	38.7		24	257	33.3
EIU (92)		56	32.9		26	186	29.6
Punt Returns		No	Yds		TD	Avg	
WIU (3)		29	516		4	17.8	
ILSU (5)		28	405		0	14.5	
INSU (32)		32	331		1	10.3	
EIU (43)		20	197		0	9.9	
SMSU (61)		31	273		0	8.8	
SIU (65)		24	206		0	8.6	
UNI (70)		29	242		0	8.3	
Kickoff Returns		No	Yds		TD	Avg	
UNI (19)		26	596		0	22.9	
ILSU (31)		39	847		0	21.7	
INSU (36)		26	560		0	21.5	
WIU (55)		40	807		0	20.2	
SMS (71)		33	640		0	19.4	
EIU (96)		35	619		0	17.7	
SIU (47)			812		0	17.5	


## GATEWAY COMPOSITE STANDINGS (1985-94\*)

837-4458 5.3

School	Gateway	Pct.	Overall	Pct.
Northern Iowa	48-11-0	.814	88-34-1	.720
Western Illinois	35-24-0	.593	61-49-1	.554
Southwest Missouri	33-25-1	.568	61-48-2	.559
Eastern Illinois	29-29-1	.500	59-54-1	.522
Illinois State	19-38-2	.339	46-58-4	.444
Indiana State	18-36-0	.333	39-60-0	.394
Southern Illinois	19-40-0	.322	36-74-0	.327

<sup>\*</sup> Indiana Satate since 1986

SIU (101)






COACH
TERRY ALLEN
Gateway Conference
Bruce Craddock
Coach of the Year



RYAN BEHR Honorable Mention All-Gateway Conference




DAN BOWER
All-Gateway Conference



**KEVIN HAMMOND**Honorable Mention
All-Gateway Conference




MATT HARKEN All-Gateway Conference Sports Network All-America




JACOB KOTHE Honorable Mention All-Gateway Conference




BRIAN MORETZ All-Gateway Conference Football Gazette All-America




ANDY PATTEE All-Newcomer Gateway Conference




2nd Team All-Gateway Conference



MACEO STRICKLAND All-Newcomer Gateway Conference



MATT WALLER All-Gateway Conference Sports Network All-America Football Gazette All-America



All-Gateway Conference Sports Network All-America Football Gazette All-America

## 1995 NORTHERN IOWA SCHEDULE

September 2	at Stephen F. Austin7:00
September 9	at lowa
September 16	Lock Haven University6:30
September 30	
October 7	Eastern Illinois*
October 14	Indiana State* 6:30
October 21	Southern Illinois*6:30
October 28	at Southwest Missouri State* 2:00
November 4	at Illinois State*
November 11	
November 18	Winona State

\*Gateway Football Conference Games All Times Central



# GATEWAY FOOTBALL CONFERENCE CHAMPIONS

1985 • 1987 • 1990 1991 • 1992 • 1993 • 1994